

# Universal Registration Document

and Financial Report







INTERVIEW WITH THE CEO	2
PROFILE	4
STRATEGY	10
GOVERNANCE	12
BUSINESS MODEL	14
RISK MANAGEMENT	16
ESR COMMITMENTS	18

1	NA	TIXIS OVERVIEW	21
	1.1	History and links with BPCE	22
	1.2	Natixis business lines	24
and and the			
2	CO	RPORATE GOVERNANCE	29 🔵
	2.1	Natixis governance at February 8, 2023	30
	2.2		
		governance	59
	2.3	Compensation policy for corporate officers	83
3	RIS	SK FACTORS, RISK MANAGEMENT	93 🜒
		ID PILLAR III	
	3.1	Risk factors	95
	3.2	Risk Management	104
	3.3	Basel 3 Pillar III disclosures	156
4	со	MMENTS OF THE FISCAL YEAR	227 🜒
	4.1	Significant events in 2022	228
	4.2	Management report as of December 31, 2022	232
	4.3	Main investments and divestments	
		performed ouer the period	239
		Post-closing events	240
		Information about Natixis S.A.	240
		Outlook for Natixis	242
	4.7	Definitions and alternative performance indicators	243
		indicators	243
5	co	NSOLIDATED	245 🜒
		NANCIAL STATEMENTS	
	AT	DECEMBER 31, 2022	
	5.1	Consolidated financial statements and notes	247
	5.2	Statutory Auditors' report	
		on the consolidated financial statements	380
		Pro forma financial information	387
	5.4	Statutory Auditors' report on the pro forma financial information for the fiscal year	
		ended December 31, 2022	390

The items in the Annuel Financial Report are identified in the summary using the pictogram

6		DIVIDUAL FINANCIAL STATEMENTS DECEMBER 31, 2022	391 ●
	6.1		392
	6.2	Statutory Auditors' report on the parent company financial statements	424
7	EN	COUNTABILITY REPORT IVIRONMENTAL AND SOCIAL SPONSIBILITY 2022	431
	7.1		
	7.1	of the ESR policy	432
	7.2	Business line contributions to green and sustainable growth	439
	7.3	Managing environmental,	
	7 4	social and governance risks	454
	7.4 7.5		460
	1.5	and employee commitment	469
	7.6	Reporting frameworks and methodology	481
	7.7	Moderate assurance report by one of the Statutory Auditors on the verification of a selected social and environmental information as at December 31, 2022	485
8	LE	GAL AND GENERAL INFORMATION	489 ●
	8.1	Legal notices and practical information relating to Natixis	490
	8.2	Natixis bylaws	491
	8.3	Distribution and change in share capital and voting rights	496
	8.4	Statutory Auditors' special report on related-party agreements	502
	8.5	Combined General Shareholders' Meeting of 2023	509
	8.6	Person responsible for the universal registration document and the annual financial report	510
	8.7	Statement of responsibility for the universal registration document	510
	8.8	Documents available to the public	510
	8.9	Cross-reference table of the universal registration document	511
9	GL	OSSARY	515 ●



# 2022 UNIVERSAL REGISTRATION DOCUMENT

And Annual financial report

**Natixis** supports its clients in carrying out their projects throughout the world by offering innovative financing and investment solutions that contribute to the implementation of their environmental, technological and societal transitions.

### natixis.groupebpce.com



This universal registration document was filed with the French Financial Markets Authority (Autorité des Marchés Financiers – AMF) on March 23, 2023, as the competent authority designated under EU Regulation 2017/1129 without prior approval in accordance with Article 9 of said regulation.

Natixis' universal registration document may be used for the purposes of a public offer of securities or admission of securities for trade on a regulated market if supplemented by a securities note and, where applicable, a summary of all amendments to the universal registration document. All these are approved by the AMF in accordance with EU Regulation 2017/1129.

This document is a translation into English of the Annual Financial Report/Universal Registration Document of the Company issued in French and is available on the website of the Issuer.

The Universal Registration Document is a copy of the official version of the Universal Registration Document which has been prepared in XHTML format and is available on the Issuer's website.

# Stéphanie Paix,

# Chief Executive Officer of Natixis and member of the BPCE Senior Management Committee

Three months after her arrival as CEO of Natixis, Stéphanie Paix takes stock of the activity of Natixis' business lines in 2022, reviews the deployment of the strategic plan and discusses the challenges ahead in 2023

# What are your views on the macro-economic situation in 2022 and its consequences for Natixis' business lines and clients?

The year 2022 was marked by a sharp deterioration in economies around the world, very strong geopolitical tensions, a major energy crisis and a return of inflation that led central banks to raise their key rates and put an end to years of low or even negative interest rates. This change in context has had many impacts on our business lines, particularly those of asset management affected by declining equity and bond markets. In Corporate & Investment Banking, our clients had to deal with this profoundly changed environment, and we did our utmost to support them in the face of these multiple uncertainties. We focused on deciphering new market trends and offering them the financial solutions best suited to their needs.

#### How did the Natixis business lines perform in this difficult environment?

Overall, our two core business lines of Corporate & Investment Banking and Asset & Wealth Management demonstrated their strength, thanks to their commercial dynamism and their model based on the command and contribution of diversified expertise.

Now operating under the Natixis Corporate & Investment Banking brand, Corporate & Investment Banking continued to diversify its core industries and develop its client base. It achieved good financial performance thanks to very sustained commercial activity in all its regions. In a context of high market volatility, it recorded very good results in capital markets activities, marked by strong growth in volumes and flows. As far as financing is concerned, we ended 2022 almost stable compared with the previous year, thanks in particular to the performance achieved in the Global Trade business, by accompanying clients, while portfolio revenues were affected by the rise in interest rates.

For its part, Natixis Investment Managers continued to strengthen its multi-boutique model and to actively manage its portfolio of affiliates. The asset manager has certainly suffered from the poor market conditions that are impacting all players in its industry, resulting in a decline in the volume of assets under management and lower fund performance. The context was less favorable for growth strategies, long-term bonds and life insurance products. However, our global strategy and diversified model have proven their relevance: our funds are recognized for their performance, our commission rate on outstandings remains stable and the results of our clients surveys are very positive.



"The environmental, technological and societal transition of our clients remains more than ever a priority"

#### How far along are you in implementing your strategic ambitions for 2024?

Our objectives, which are in line with the BPCE 2024 strategic plan, are very ambitious: to make Natixis Corporate & Investment Banking the benchmark bank in its selective and diversified areas of expertise and to establish Natixis Investment Managers as a global leader in asset management.

Since its launch in July 2021, our strategic plan has enabled us to strengthen and continue our development in a changing context. Its three pillars, Diversify, Commit and

leader subjects are at the forefront of the expectations of our clients and, more broadly, of society. I, our d us I am very satisfied with the progress made under the plan, whether it be the

made under the plan, whether it be the diversification and strengthening of our differentiating expertise, the deployment

Transform, continue to guide our daily

actions. In particular, we have placed

support for the environmental transition

and technological issues at the heart

of this plan: current events constantly

demonstrate the extent to which these

of ESG financing and investment solutions for our clients, or the profound transformation of our ways of working in order to increasingly promote collective intelligence and strengthen our operational efficiency.

These successes are obviously due to the efforts of our teams, who have successfully transformed our business lines despite the successive crises we have experienced.

#### What are your priorities for 2023?

Global growth forecasts for 2023 are down, in particular due to the most serious energy crisis since the 1970s. We are also seeing aggressive monetary policies to control inflation, while the geopolitical environment remains unstable. Faced with these many uncertainties, our priority is to be close to our clients. Our mission is to support them as closely as possible, by sharing the analyses of our experts and providing them with solutions that best meet their needs. In particular, while other imperatives may emerge, the environmental, technological and societal transition of our clients remains more than ever a priority. This is an objective that is also a sincere conviction shared by Groupe BPCE as a whole. We are expected to address these issues, and we must do our part as a responsible and committed banker and asset manager to help build low-carbon economies. Our challenge is also to maintain our winning momentum, our strategic agility and our capacity for innovation, while remaining very attentive to the management of our risks and the evolution of our costs.

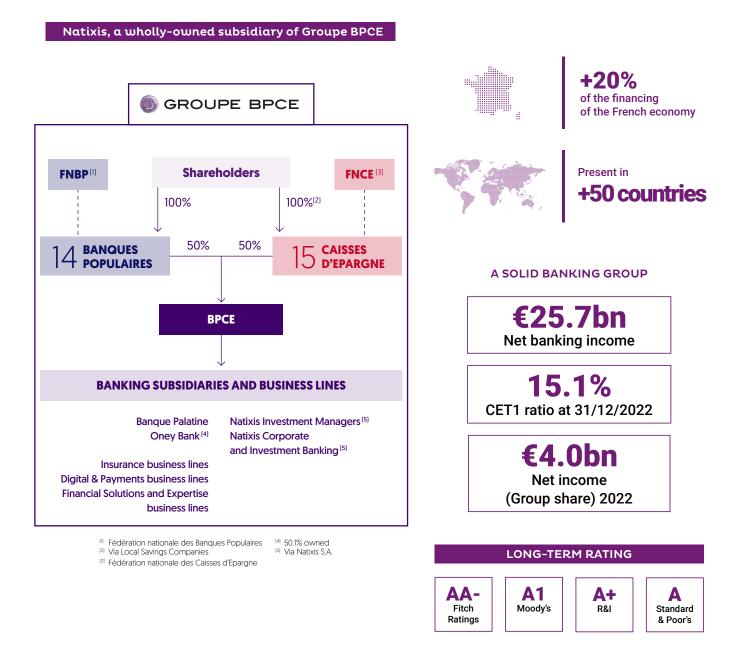
Finally, to overcome these challenges and support our clients, we need the tremendous energy and innovation of our employees. Their individual talents and collective intelligence are the key to our development and that of our clients. I would like to thank them all warmly for their daily commitment.

# **Groupe BPCE**

Groupe BPCE is the second-largest banking group in France. With 100,000 employees, it serves 35 million clients worldwide, including individuals, professionals, companies, investors and local authorities. It is present in retail banking and insurance in France with its two major networks Banque Populaire and Caisse d'Epargne as well as Banque Palatine and Oney.

It also deploys the Asset & Wealth Management business lines worldwide with Natixis Investments Managers and Natixis Wealth Management, and Corporate & Investment Banking with Natixis Corporate & Investment Banking, both of which are grouped within Natixis.

### Organization at December 31, 2022



# Natixis

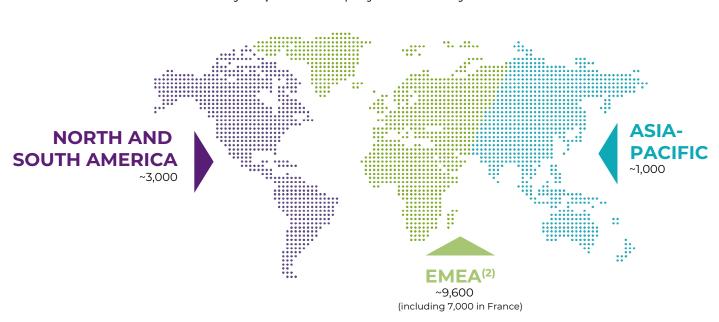
Natixis is a French financial institution specializing in Asset & Wealth Management and Corporate & Investment Banking





Natixis supports companies, banks, institutions and clients of the Banque Populaire and Caisse d'Epargne networks in the realization of their projects, all over the world, and designs customized financial solutions for them. Natixis builds a sustainable business model with its clients thanks to its proximity, the quality of its strategic dialogue and the combination of its expertise.

### Natixis: a worldwide presence



With nearly **13,600**<sup>(1)</sup> employees in nearly 40 countries

(1) On permanent and fixed-term contracts.

(2) EMEA: Europe, Middle East, Africa (headcount as at December 31, 2022) excluding financial investments.

#### PROFILE

# Natixis

## Asset & Wealth Management

Ranked among the leaders in asset management worldwide, Natixis Investment Managers offers a range of diversified solutions covering different asset classes, management styles and vehicles, including strategies and products dedicated to the development of sustainable finance. We work in partnership with our clients to better understand their objectives and offer them a wide range of investment strategies adapted to their long-term challenges.



#### The expertise of a private bank

With Natixis Wealth Management, we offer tailor-made wealth and financial solutions in France and Luxembourg to business owners, senior executives and holders of family capital to support them over the long term. They benefit from extensive offers and services, powered by the know-how of three subsidiaries: Vega Investment Managers, Teora by Natixis Wealth Management and Massena Partners.

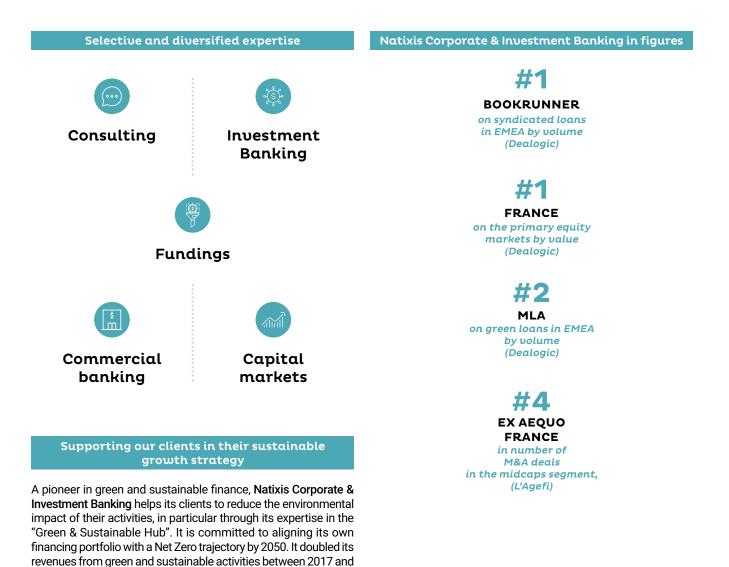
#### Employee savings schemes and retirement solutions

With **Natixis Interépargne**, we have been supporting savers and companies of all sizes for more than fifty years by designing simple and innovative employee savings schemes and retirement products.



### **Corporate & Investment Banking**

A major player in international finance, Natixis Corporate & Investment Banking advises its clients on their strategy and supports them in the development and transformation of their activities while maximizing their positive impact. Its objective is to develop a long-term strategic dialogue and to maintain a close relationship with its clients thanks to a strong presence in France and abroad.



2020, and aims to multiply them by 1.7 between 2020 and 2024.

#### PROFILE

# Key figures 2022

In 2022, Natixis posted positive net income of €1,800 million, demonstrating the resilience of its revenues thanks to the diversification of business lines and in particular to a strong commercial activity despite the macro-economic and financial context.



Including proceeds from the disposal of the Insurance and Payments businesses to BPCE.

### Non-financial results



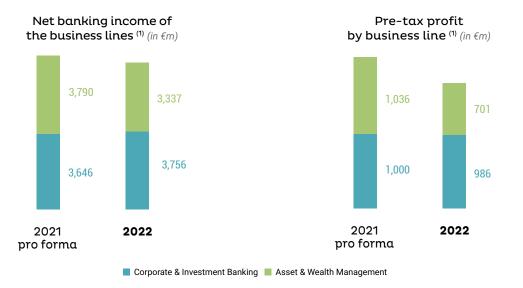
### **Financial results**

(in millions of euros)	2022	2021 <sup>(1)</sup> Pro forma	2020
Net banking income	7,114	7,497	7,306
Gross operating income	1,516	1,761	1,478
Pre-tax profit	1,256	1,579	579
NET INCOME (GROUP SHARE)	<b>1,800</b> <sup>(2)</sup>	1,403	101

(1) The presentation of the income statement of Natixis has changed following the disposal of the Insurance and Payments businesses carried out on March 22, 2022 and of Natixis Immobilier Exploitation on March 1, 2022 and the transfer of part of the support functions to BPCE S.A.

(2) Including proceeds from the disposal of the Insurance and Payments businesses to BPCE S.A.

### **Business lines**

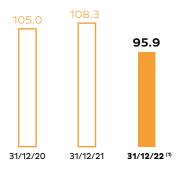


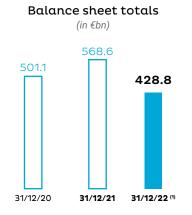
 Net banking income (NBI) and Pre-tax profit (PTP) generated by the main business lines excluding the contributions to NBI of the Insurance and Payments business lines, reclassified as "income from discontinued operations" in the consolidated financial statements at December 31, 2021.

### Financial structure



Risk-weighted assets Basel 3 (phased in) (in €bn)





(1) Following the disposal of Insurance and Payments businesses.

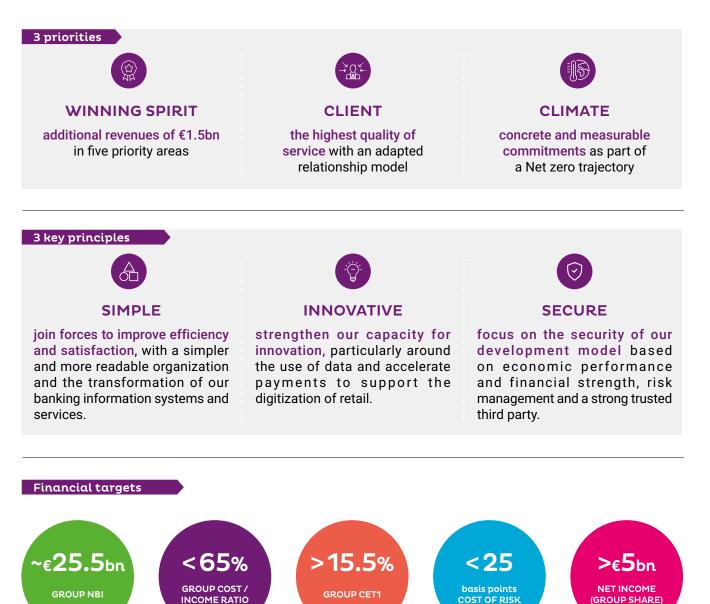


# BPCE 2024, creating value for our clients in each of our business lines

In July 2021, Groupe BPCE presented **BPCE 2024**, its strategic plan for 2024, which includes the objectives of Natixis' business lines.

Focus on our three strategic priorities and some key achievements, midway through the strategic plan.

### Groupe BPCE's plan for 2024



### Natixis priorities

#### 1/ Diversify, for the benefit of our clients and our development

- # Selectively enhance our value proposition to better support our clients and target the highest satisfaction rates
- # Combine our strengths with the Banque Populaire and Caisse d'Epargne networks to increase our footprint on high-potential segments
- # Conquer new clients in EMEA, North and South America and Asia-Pacific

#### Where are we now? Some key achievements...

- # Diversification and development in eight key industries at Natixis CIB: additional revenue trajectory in 2022 vs. 2020, in line with our 2024 additional revenue target
- # Development of flow products in the capital markets business line at Natixis CIB: strong growth in 2022 compared to 2021
- # Strong growth momentum of Natixis CIB in America and Asia: average annual growth rate between 2020 and 2022 beyond the objective of the strategic plan
- # Acceleration of our development in private assets at Natixis IM: contribution to profitability beyond the 2024 target
- # Increase in client satisfaction rates at Natixis IM.

#### 2 /Commit, to energy transition and responsible finance

- # Cement our positioning as our clients' go-to financial partner for their energy transition strategy, by leveraging the expertise of our Green & Sustainable Hub
- # Place ESG at the heart of our activities
- # Align our balance sheet and our investments on a net zero trajectory in line with the Paris Agreement based on our Green Weighting Factor methodology
- # Offer our clients SRI finance solutions focused on natural capital and social dimensions
- # Operate at the highest level of corporate responsibility, particularly for our direct impacts on the environment

#### Where are we now? Some key achievements...

- # Increase in assets under management by Natixis Investment Managers in so-called Article 8 or Article 9 funds\*
- # Increase in green revenues at Natixis CIB between 2020 and 2022, in line with the target of a 70% increase by 2024

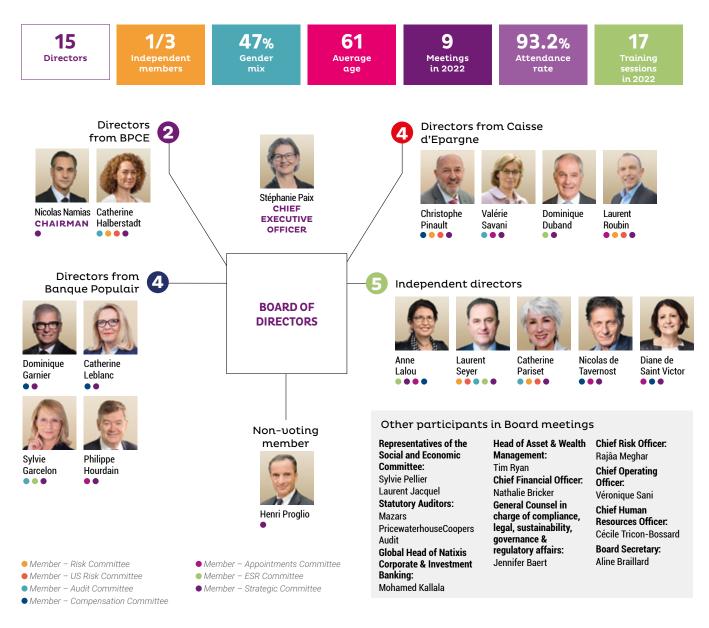
#### 3/ Transform, and invest to deliver sustainable value # Continue to invest # Invest in technology, # Develop the skills of our # Evolve and simplify particularly data and in the robustness of employees to promote our ways of working our infrastructure APIs, in order to develop mobility towards the to cultivate our and of our oversight our businesses and jobs of the future agility and collective framework to ensure enhance our efficiency engagement sustainable growth consistent with our risk appetite Where are we now? Some key achievements... # Ongoing industrialization of CIB processing lines # Diversity progression : 75% women on Natixis' Senior Management Committee in January 2023 # Deployment of the reskilling/upskilling Step-up academy program, with ~440 employees trained since 2020 # Almost 100% of Natixis employees in France switched to the new working environment in hybrid mode and flex office

\* within the meaning of EU Regulation 2019/2088 on information relating to sustainable development in the financial services sector (SEDR)

# **Balanced governance**

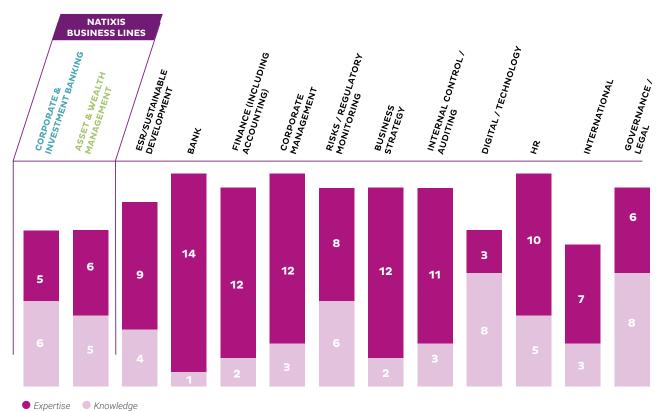
### **Board of Directors**

at 08/02/2023



### 7 SPECIALIZED COMMITTEES OF THE BOARD OF DIRECTORS





#### MAPPING OF THE BOARD OF DIRECTORS' SKILLS

Senior Management Committee

at 08/02/2023



#### Heads of the two business lines



MOHAMED KALLALA Global Head of Natixis Corporate & Investment Banking



TIM RYAN Head of Asset & Wealth Management

#### **Chief Executive Officer and Executive director**



#### Heads of the main functional departments



JENNIFER BAERT General Counsel and Executive director



VÉRONIQUE SANI Chief Operating Officer



NATHALIE BRICKER Chief Financial Officer and Executive director



CÉCILE TRICON-BOSSARD Chef Human Resources Officer



RAJÂA MEGHAR Chief Risk Officer

# Natixis: a diversified financial player

# Challenges #1 Energy transition and climate change #2 Digitalization of processes New uses #3 Increased regulatory pressure #4 Economic challenges: geopolitical instability, rise in interest rates and return of inflation, energy crisis

# The characteristics of our model

#### 🗊 GLOBAL

- Presence in nearly 40 countries
  - More than 55% of our revenues outside France, with the United States as the second largest domestic market for Natixis IM

#### SELECTIVE AND DIVERSIFIED EXPERTISE WITH HIGH ADDED VALUE

- 8 core industries for Natixis CIB and recognized expertise, particularly in infrastructure, real estate and energy
- A comprehensive management offering for Natixis IM, thanks to the complementarity of our ~20 affiliates, focused on active management

#### « ASSET-SMART »

- Innovative origination-distribution model for Natixis CIB
- Asset management activity naturally low in capital consumption

#### MULTI-BOUTIQUE AND ENTREPRENEURIAL

- Network ~20 affiliates for Natixis IM, with teams directly interested in their results promoting performance
- Network of 7 M&A boutiques for Natixis CIB
- A strong entrepreneurial culture at Natixis

### Our strengths

#### GROUPE BPCE

- Cooperative group with a universal banking and insurance model, with a long-term strategy and actions
- More than 20% of the financing of the French economy
- Financial strength, with a CET1 ratio above 15%

#### OUR TEAMS

 ~13,600 committed women and men representing around 100 nationalities

#### OUR CULTURE & VALUES

- Sustainable impact
- Entrepreneurial spirit
- Collective intelligence

# Our business lines

### Natixis CIB

0

A bank recognized for its expertise and capacity for innovation



### Natixis IM

A global tier-one player, with a diversified and high-performing entrepreneurial model generating added value for our clients



### Natixis WM

An offer with high added value for our direct HNWI clients\* and those of the Banque Populaire and Caisse d'Epargne networks



\* High net worth individuals.

# aiming for a sustainable impact

# Our added value for our stakeholders

#### OUR CLIENTS

- High-performance management offering: 70% of NIM funds ranked 1st and 2nd quartile by Morningstar for the past 5 years
- A major player in corporate financing, 90% of SBF companies are Natixis CIB clients
- Partnering with our clients to support them in their energy, technological and societal transition strategy

#### **OUR EMPLOYEES**

- Deployment of specific programs to support business line transformation
- Regular surveys to manage team engagement

#### **GROUPE BPCE**

- Provision of savings and financial solutions for clients of Groupe BPCE networks (individuals, professionals and corporates)
- Contribution to the group's financial strength

#### OUR SUPPLIERS

 More than €700 million of purchases that contribute to the economic development of our regions

#### THE COMPANY

• Multiple solidarity actions (payroll donations, solidarity days, projects supported by Natixis Foundation)

#### THE ENVIRONMENT

- Leader in renewable energy financing with 6.8 GW of renewable electricity capacity financed in 2022
- Measurement and management of the climate impact of financing portfolios with the Green Weighting Factor



#### #1

New financial environment, with higher interest rates and persistent volatility

### **#2**

Expertise in green and sustainable finance. Need to support our clients in their transition

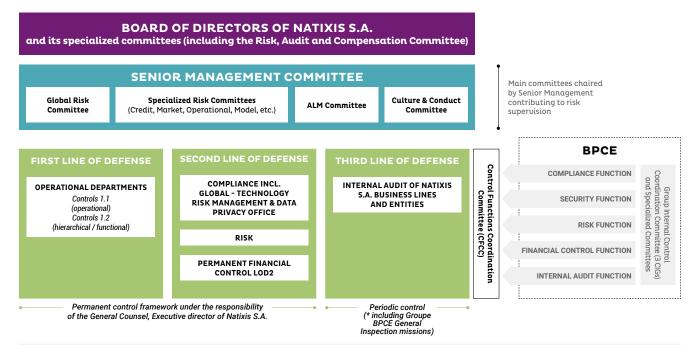
# **#3** Agility of our teams

# Risk management: a key issue

The economic environment has been profoundly transformed by geopolitical tensions and the rise in key interest rates following the resurgence of global inflation. In this context, the risk exposure of our business lines was managed with caution throughout the year and the cost of risk remained limited. In particular, the direct impacts of the conflict in Ukraine were contained. At the same time, the adaptation of the risk supervision framework and the risk appetite framework continued, in line with the strategic developments of our business lines and the reorganization of the Risk function within Groupe BPCE.

### **Risk governance**

Natixis' risk management framework is deployed throughout the company and supervised by the Board of Directors.



#### **Risk management framework**

The Risk Appetite Statement and the Risk Appetite Framework define and frame the nature and level of risk that Natixis agrees to take as part of its business model and strategy. They are drawn up annually in line with the bank's strategic and financial management exercises and Groupe BPCE's risk appetite framework. They are reviewed by the Global Risk Committee and approved by the Board of Directors.

Natixis risk appetite principles are articulated in **the Risk Appetite Statement**. In particular, they establish the objective to achieve sustainable profitability and the refusal to commit to uncontrolled activities, with a view to creating sustainable value for all stakeholders. They reflect the pillars of Natixis' strategy (Diversify, Commit, Transform) and its business lines. They are fully in line with Natixis' ambitious Corporate Social Responsibility commitments and the promotion of a strong risk culture.

Risks considered as material for Natixis are governed by indicators and tolerance thresholds defined in **the Risk Appetite Framework** validated by the Board of Directors. These indicators are subject to regular and consolidated monitoring, presented to the Senior Management Committee and to the Risk Committee of the Board of Directors. Any breach of the tolerance thresholds is subject to a notification and escalation procedure.

In 2022, the Risk Appetite Framework was revised to take into account the changes in scope related to the disposal of the Payments and Insurance businesses to Groupe BPCE, without this leading to any changes in the risk appetite of the Global Financial Services business lines.

#### CREDIT RISK

#### **DEFINITION:**

#### Credit risk is the risk of financial loss due to a debtor's inability to honor its contractual obligations.

2022 key events

Name-level cost of risk under control with a contained impact of the Russia-Ukraine crisis; Prudent IFRS 9 provisioning in a deteriorated economic environment.



Change in cost of risk\*, Corporate & Investment Banking scope

\* (1) Cost of risk in annualized bps on gross customer loan outstandings at the beginning of the period

#### MARKET RISK

#### **DEFINITION:**

Market risk is the risk of loss in value caused by any adverse fluctuations in market parameters.

#### 2022 key eyents

Market positions kept low with prudent management in a context of high volatility across all asset classes; Strengthening of the supervision framework, particularly in the management of convexity risks.

#### Evolution of Natixis Global VaR - Trading portfolio (1 day 99% VaR)

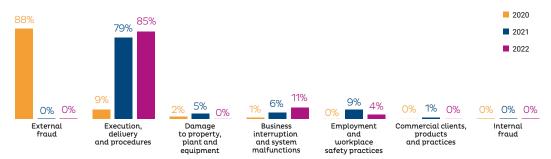


#### **OPERATIONAL RISK**

#### DEFINITION:

Operational risk is the risk of loss arising from inadequate or failing internal processes, people, systems or external events.

Limited operational risk losses; Continuous strengthening of the risk management framework through preventive actions, in particular on technological and cyber risks Net amount of reported incidents, breakdown by Basel category



#### STRUCTURAL BALANCE SHEET RISKS

#### **DEFINITION:**

Structural balance sheet risks cover the risk of managing the bank's liquidity in order to meet its liquidity commitments, the risk of losses linked to changes in interest rates and credit spreads in bank portfolios, structural foreign exchange risk and the management of regulatory constraints and ratios.

#### 2022 key events

Controlled evolution in the LCR, above the minimum regulatory level; Strong upward volatility on liquidity spreads, in line with the market environment.



Liquidity coverage ratio (LCR) (%)

Groupe BPCE credit spread\* on the secondary market



BPCE issuances credit spread (5A vs. EUR3M)

# Committed to sustainable finance

Natixis places environmental and social responsibility at the heart of its strategic ambitions. ESR/ESG commitments permeate all of its business lines and functions and support customers towards a sustainable business model.

### The ESR policy has three priorities



### Support for the Sustainable Development Goals (SDGs)

The Group's ESR policy actively contributes to 13 SDGs in its business lines and operations



# Increasing employee engagement on ESR topics

- > ESR training portal
- > Dedicated awareness-raising events (sustainable development weeks)
- > Solidarity mobilization: solidarity day, solidarity team building

### Our strategic ESR ambitions for 2024

#### IN OUR BUSINESS LINES

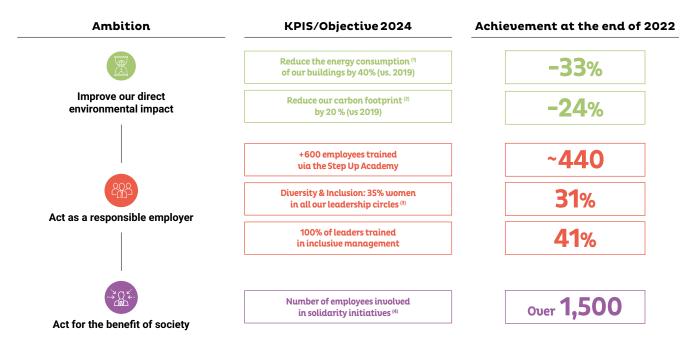
Support our clients in the energy transition and SRI finance



(1) Green revenues: revenues from the Green and Sustainable Hub, from the Renewables sector and from clients and Green Weighting Factor transactions.

#### IN OUR OPERATION

#### Operate as a responsible company



(1) Energy consumption in France in Kwh.

(2) Carbon footprint (in metric tons of CO2 equivalent/FTE).

(3) In the wider leadership circle (Ambassadors Leaders) Worldwide scope.

(4) Employees who took part in the salary or one-off donation or time donation .



# NATIXIS OVERVIEW

1.1	History and links with BPCE	22
1.1.1	History	22
1.1.2	Financial solidarity mechanism with BPCE	23

1.2	Natixis business lines	24
1.2.1	Asset & Wealth Management	24
1.2.2	Corporate & Investment Banking	26



# 1.1 History and links with BPCE

### 1.1.1 History

2009

Groupe BPCE, the N°2 banking group in France, is formed from the merger of CNCE and the Banque Fédérale des Banques Populaires

#### 2013

Natixis launches its 2014-2017 strategic plan New Frontier centered on the goal of becoming a bank for high value-added solutions, focused exclusively on its clients

#### 2014

Natixis creates a unique insurance division, paving the way for Groupe BPCE to become a fully-fledged bancassurer

#### 2009

Natixis launches its 2009-2013 strategic plan New Deal; securing its position as the corporate and investment banking, savings, solutions and specialized financial services arm of Groupe BPCE

#### 2017

2018

- Natixis creates the new Payments business line aimed at becoming a major player in the payments sector in Europe
- Natixis unveils its new brand territory and the new visual identity, reflecting its shared culture: the Purple Touch

Natixis launches its 2018-2020 strategic plan

Groupe BPCE decides to transfer Natixis'

Specialized Financial Services business lines to BPCE S.A. in order to better meet clients'

needs across the Banques Populaires and

Deepen, Digitalize & Differentiate

Caisses d'Epargne networks

New Dimension, founded on three pillars:

#### 2019

BPCE Group and Natixis sign the Principles for Responsible Banking and commit to strategically aligning their activities with the United Nations' Sustainable Development Goals and the Paris Agreement on climate change

- Natixis becomes the first bank to actively manage the climate impact of its balance sheet by implementing the Green Weighting Factor
- BPCE Group and Banque Postale Asset Management hold discussions to allow Natixis to become a major European insurance manager and euro fixed income manager

#### 2020

- During the health crisis, Natixis is stepping up support for its clients across all its business lines, with adapted products and services and ever more advice
- Natixis and La Banque Postale create a European leader in fixedincome and insurance-related asset management: Ostrum Asset Management, which provides an asset management offering and dedicated investment services
- Natixis announces its withdrawal from shale oil and gas and accelerates its exit from the coal industry

#### 2021

- Launch by Groupe BPCE of the Pléiade project comprising both a simplified tender offer for Natixis shares and an operation to simplify the Group's organization
- Signature of the "LGBT+ Engagement Charter" of L'Autre Cercle by the Senior Management Committee to strengthen Natixis' diversity and inclusion policy and promote a work environment that respects everyone
- Announcement of the strategic ambitions of Natixis' business lines, as part of "BPCE 2024", based on three principles: diversify, for the benefit of our clients and our development; commit to the energy transition and SRI finance; transform ourselves and invest to create sustainable value
- Opening of exclusive negotiations by Natixis Investment Managers to acquire the non-controlling interests held by La Banque Postale in Ostrum Asset Management and AEW Europe

#### 2022

- Sale on January 5 by Natixis of its residual stake in Coface
- Creation on March 22 of the Global Financial Services (GFS) division, which brings together Groupe BPCE's global business lines: Corporate and Investment Banking under the Natixis Corporate & Investment Banking brand and Asset & Wealth Management, notably through the Natixis Investment Managers brand
- Agreement signed on March 25 by Natixis Investment Managers and H2O AM on the termination of their partnership
- Completion on May 13 of the acquisition by Natixis Investment Managers of La Banque Postale's stakes in Ostrum AM (45%) and AEW Europe (40%) and extension of the industrial partnerships in asset management with La Banque Postale until end-2030. With these transactions complete, Natixis IM now owns 100% of Ostrum AM and AEW Europe

#### 1.1.2 Financial solidarity mechanism with BPCE

Including Natixis, all the institutions affiliated with the central institution of Groupe BPCE benefit from a guarantee and solidarity mechanism, the purpose of which, according to Articles L.511-31, L.512-107-5 and L.512-107-6 of the French Monetary and Financial Code, is to guarantee the liquidity and capital adequacy of all affiliated institutions, and to organize financial support within the Group. This financial solidarity is based on legislative provisions establishing a legal principle of solidarity requiring the central institution to restore the liquidity or solvency of affiliates in difficulty, and/or all of the Group's affiliates. By virtue of the unlimited nature of the solidarity principle, BPCE is entitled at any time to ask any one, or more, or all of the affiliates to contribute to the financial efforts that may be necessary to restore the position, and may, if necessary, mobilize all the cash and capital of the affiliates in the event of difficulty of one or more of them.

Thus, in the event of difficulties at Natixis, BPCE shall do its utmost to restore Natixis' situation and may, in particular, implement the internal solidarity mechanism that it has set up by (i) first mobilizing its own funds as part of its duty as a shareholder; (ii) if these funds are not sufficient, BPCE could call on the mutual guarantee fund set up by BPCE, with a total of €607.2 million in assets contributed equally by the two networks Banque Populaire and Caisse d'Epargne as of December 31, 2022, and which is expected to grow by annual contributions (subject to the amounts that would be used in the event of a call on the fund); (iii) if BPCE's own funds and this mutual guarantee fund were not sufficient, BPCE could call (in equal parts) on the guarantee funds specific to each of the two Banque Populaire and Caisse d'Epargne networks, totaling €900 million (or €450 million for each network), and on the Banques Populaires and Caisses d'Epargne mutual guarantee fund, consisting of deposits made by the Banques Populaires and the Caisses d'Epargne in BPCE's books in the form of ten-year, indefinitely renewable term accounts; (iv) if the use of BPCE's regulatory capital and these three guarantee funds is insufficient, additional amounts would be requested from all the Banques Populaires and Caisses d'Epargne. It should be noted that the guarantee funds referred to above comprise a Groupe BPCE internal guarantee mechanism activated at the initiative of the BPCE Management Board, or a competent authority dealing with banking crises which may request their use if deemed necessary; (v) in addition, BPCE may also have unlimited recourse to the resources of any, several or all other affiliates.

As a result of this full and complete legal solidarity, one or more affiliates cannot find themselves in compulsory liquidation, or be affected by resolution measures within the meaning of the EU Directive No. 2014/59 for the recovery and resolution of credit institutions, as amended by EU Directive No. 2019/879 (the "BRRD"), without all affiliates being in the same position.

In accordance with Article L.613-29 of the French Monetary and Financial Code, the judicial liquidation procedure would therefore be implemented in a coordinated manner with regard to the central institution and all of its affiliates.

In the event of court-ordered liquidation concerning all the affiliates, the external creditors with equal ranking or identical rights of all the affiliates would be managed in hierarchical order of creditors in equal fashion and irrespective of their association with any given affiliated entity. Consequently, holders of AT1 capital and other pari passu securities would be more affected than holders of T2 capital and other pari passu securities, who would be more affected than holders of senior non-preferred external debt, who, in turn, would be more affected than holders of senior preferred external debt. In the event of termination, and in accordance with Article L.613-55-5 of the French Monetary and Financial Code, identical depreciation and/or conversion rates would be applied to debts and receivables of the same rank, regardless of their attachment to a particular affiliated entity in the order of the hierarchy mentioned above.

Due to Natixis' affiliation with the BPCE central institution and the systemic nature of Groupe BPCE, and the assessment currently made by the resolution authorities, resolution measures would be more likely to be taken, if necessary, than the opening of court-ordered liquidation proceedings. Resolution proceedings may be initiated against BPCE and all affiliated entities if (i) the default of BPCE and all affiliated entities is proven or foreseeable, (ii) there is no reasonable prospect that another measure could prevent this default within a reasonable timeframe, and (iii) a resolution measure is required to achieve the resolution objectives: (a) guarantee the continuity of critical functions, (b) avoid significant adverse effects financial stability, (c) protect Government resources by on minimizing the use of exceptional public financial support and (d) protect the funds and assets of clients, in particular those of depositors. An institution is considered in default when it does not comply with the conditions of its authorization, if it is unable to pay its debts or other commitments when they fall due, or if it requests exceptional public financial support (subject to limited exceptions) or the value of its liabilities exceeds that of its assets.

In addition to the bail-in power, resolution authorities are given expanded powers to implement other resolution measures in relation to failing institutions or, in certain circumstances, their groups, which may include, among others: the sale of all or part of the activity of the institution to a third party or a bridge institution, the separation of assets, the replacement or substitution of the institution as debtor of the debt instruments, changes in the terms and conditions of the debt instruments (including modification of the maturity and/or amount of interest payable and/or the temporary suspension of payments), suspension of admission to trading or official listing of the financial instruments, and the removal of executive directors or the appointment of a temporary administrator (special administrator) and the issue of capital or equity.



# 1.2 Natixis business lines

As announced by BPCE and Natixis as part of the strategic plan approved on July 8, 2021, Groupe BPCE has led a change in its organization, in particular by merging Natixis S.A.'s Insurance and Payments business lines with BPCE.

March 22, 2022 marked the birth of the Global Financial Services (GFS) division, which brings together Groupe BPCE's global business lines: Asset & Wealth Management, notably through the Natixis Investment Managers (Natixis IM) and Natixis Wealth Management (NWM) brands, and Corporate & Investment Banking, notably via the Natixis Corporate & Investment Banking (Natixis CIB) brand.

### 1.2.1 Asset & Wealth Management

Asset & Wealth Management develops solutions tailored to the savings, investment, risk management and advisory needs of the various private and institutional clients of Groupe BPCE. Its ambition is to assert its position as a world leader in active management.

#### 1.2.1.1 Asset Management

Ranked among the leaders in Asset Management worldwide (€1,079 billion in assets under management as of end-December 2022), **Natixis Investment Managers** supports investors in building portfolios by offering them a range of diversified and responsible solutions.

With its multi-affiliate model, which draws on the expertise of around 20 Asset Management companies around the world, Natixis Investment Managers offers a wide range of solutions to enable its clients to achieve their investment objectives, whatever the market conditions. The Company is developing its offer around four key areas of expertise: fundamental active management, management under liability constraints, real assets and quantitative management.

### In 2022, Natixis IM continued to strengthen its multi-affiliate model and continued to actively manage its affiliate portfolio.

The Company completed the acquisition of the stakes that La Banque Postale held until now in Ostrum AM (45%) and AEW Europe (40%). Natixis IM and La Banque Postale also extended their institutional Asset Management partnerships until the end of 2030. In addition, Natixis IM finalized the agreement signed with H2O AM on the termination of their partnership. It also entered into an agreement to sell its 100% stake in AlphaSimplex Group to Virtus Investment Partners and sold its block of shares in Fiera Capital while renewing its distribution agreement with the company for the Canadian market. Lastly, the Seeyond and Natixis IM Solutions teams dedicated to insurance management and structured products have been integrated into Ostrum AM. Mirova announced the acquisition of Asset Management company SunFunder, accelerating its development to become a global leader in impact investing.

Natixis IM also continued its development in private assets. At the end of 2022, this category represented 9% of total assets under management compared to 7% at the end of 2021.

Natixis IM has continued to roll out its client feedback system and launched a series of projects and initiatives focused on the client experience: deployment of its new Client Portal, launch of Asset Studio (a digital platform developed with seven fintechs) and development of Funds DLT solutions based on blockchain technology. These initiatives were recognized with the L'Agefi AM Tech Day 2022 award for the most innovative technological solution. Natixis IM also continued to roll out the Natixis IM Operating Services platform developed by Loomis Sayles to its US affiliates.

Among other recognitions received by Natixis IM and its affiliates, the teams of DNCA, Loomis Sayles, WCM Investment Management and Harris Associates have won several **Refinitiv Lipper Fund Awards** that recognize the exceptional performance of their funds in Europe and the United States. Loomis Sayles was named Multi-Asset Manager of the Year at the **Insurance Asset Risk Awards** for North America. The DNCA Finance teams also won nine awards at the 2022 Grand Prix de la Finance. And, for the second year in a row, Mirova was named **B Corp Best For The World**" in recognition of its significant positive impact in the "Clients" impact area.

# Natixis Investment Managers: some 20 specialized Asset Management companies in the United States, Europe and Asia (as of end of December 2022 – assets under management in billions of euros)

- AEW (€67.5 billion), real estate Asset Management, real estate investment trusts (SCPI) and real estate mutual funds (OPCI)
- Alpha Simplex Group LLC (€7.7 billion), quantitative investment management
- DNCA Finance (€27.9 billion), fixed-income and equities management
- Dorval Asset Management (€1.3 billion), flexible management
- Flexstone Partners (€5.4 billion), Private Equity
- Gateway Investment Advisers, LLC (€8.1 billion), hedged equity
- Harris Associates (€88.2 billion), US and international equities management
- Investors Mutual Limited (€2.9 billion), value-based Australian equities management
- Loomis, Sayles & Co. (€264.3 billion), equities (growth, core, value) and bonds (core to high-yield) management
- Mirova (€27.2 billion), SRI equity and fixed income management, infrastructure project financing
- MV Credit (€4.4 billion), real assets
- Naxicap Partners (€6.8 billion), Private Equity
- OSSIAM (€7.8 billion), strategy-based ETFs (Exchange Traded Funds)
- Ostrum Asset Management (€373.6 billion), fixed-income and equities management
- Seeyond (€7.3 billion), structured products and volatility
- Seventure Partners (€0.9 billion), Private Equity
- Thematics Asset Management (€2.7 billion), international thematic investing
- Vauban Infrastructure Partners (€7.4 billion)
- Vaughan Nelson Investment Management (€12.8 billion), equity and fixed income management
- WCM Investment Management (€67.6 billion)

## Solutions management offering (assets under management at end December 2022 – in billions of euros under management)

- Natixis Investment Managers Solutions International (€40.6 billion)
- Natixis Investment Managers Solutions US (€33.8 billion)

#### Natixis Interépargne

**Natixis Interépargne**, now consolidated within Natixis IM, supports companies of all sizes in setting up and managing their employee savings and pension savings schemes, as well as their employee shareholding to make them a driver of performance. Groupe BPCE's reference in employee savings and pension savings schemes, and a pioneer in innovation for more than 50 years, its ability to adapt to a constantly changing environment and uses allows it to offer full access to a whole range of employee savings schemes and supplementary pension solutions: company savings plans, company pension savings plans in securities account format or in insurance format (in partnership with Arial CNP Assurances).

Natixis Interépargne relies on the financial management offers of Natixis Investment Managers, a specialist in the active management of employee savings schemes. In 2022, Natixis Interépargne consolidated its position as a leading player in employee savings schemes and pension savings plans with more than 81,000 corporate clients and over 3.1 million savers (*Data as of 31/12/2022*).

# In 2022, Natixis Interépargne was awarded two prizes at the 37th Corbeilles Mieux Vivre Votre Argent: second place in the Corbeilles de l'Epargne Salariale, in the long-term employee savings category, and the certificate for the best management of diversified funds.

Natixis Interépargne is delivering long-term performance thanks to the quality and consistency of its range and the expertise of the management teams at Natixis Investment Managers International.

Natixis Interépargne has signed a partnership with France Retraite, a leader in retirement expertise, to offer its Focus "retirement & career" savers a personalized service to help them better prepare for their retirement.

Finally, Natixis Interépargne launched the FCPE Avenir Actions Long Terme, dedicated to retirement savings plans and integrated into the Avenir range. Thanks to this FCPE, which invests in internationally listed shares and unlisted shares, investors can boost their investments and gain access to the world of Private Equity.

NATIXIS UNIVERSAL REGISTRATION DOCUMENT 2022 25



#### 1.2.1.2 Wealth Management

Established in France and Luxembourg, **Natixis Wealth Management** designs and implements tailor-made wealth and financial solutions to structure and manage the assets of company directors, executives, large private investors and family shareholders.

Natixis Wealth Management supports its clients in their initiatives to undertake, invest and transfer, and mobilizes a wide range of expertise that covers all their needs, whatever the size or stage of their projects: corporate advisory, origination, vanilla and complex financing, investment, wealth engineering, Asset Management and diversification solutions, particularly in Private Equity.

The entire value proposition is tailored to the level of customization requested by clients and is distributed via two channels, BtC (Business to Consumer) and BtB (Business to Business).

To expand its range of listed and unlisted management products and services, Natixis Wealth Management relies on two of its subsidiaries: VEGA Investment Managers and Massena Partners. VEGA Investment Managers' core expertise in collective management, delegated management and fund selection on an open-architecture basis complements that of Massena Partners, advising private family-owned groups and family offices, mainly in Private Equity.

In 2022, the dynamics of Natixis Wealth Management were favorable despite a negative market effect. It managed more than €30 billion in assets at December 31, 2022.

The bank rolled out its strategic roadmap and continued its transformation program, particularly in Luxembourg where it repositioned its franchise, to better serve its direct clients in the "High Net Worth Individuals" segment.

Natixis Wealth Management strengthened the development of its activities with Groupe BPCE, in particular with Natixis CIB, with which it launched a program to accelerate synergies. This initiative builds on existing bridges between the two entities. The aim is to increase the number of joint actions carried out with the category of medium-sized companies and thus better meet the objectives of the BPCE strategic plan for this client segment. Also in conjunction with Natixis CIB, it successfully marketed a green debt security with a charitable dimension in which 0.20% of the total amount invested was donated to the Institut Pasteur in the form of a tax-free gift.

The bank is pursuing its ESG commitments by expanding the range of products offered by VEGA Investment Managers – which now has a range of ten SRI-labeled funds – and by strengthening its SRI management and monitoring framework. VEGA IM was included in Funds Magazine's ranking of the **"50 management companies that count"**.

Its subsidiary TEORA by Natixis Wealth Management – an open-architecture, high-end life insurance broker that offers customized solutions to Banques Populaires, Caisses d'Epargne and Natixis Wealth Management clients – has posted significant growth a year and a half after its launch, and in particular has opened two new partnerships with Groupe BPCE.

Finally, Natixis Wealth Management was voted best private bank by L'Agefi ("Prix de la gestion privée"). It also received the Silver Trophy in the "Meilleure banque privée affiliée" category at the 2022 Sommet du Patrimoine et de la Performance.

### 1.2.2 Corporate & Investment Banking

**Natixis Corporate & Investment Banking** (Natixis CIB) supports its corporate clients, banks, institutional investors, financial sponsors, public sector entities and Groupe BPCE networks. It advises them and designs innovative tailor-made solutions to support their strategy by drawing on the full range of its expertise in consultancy, investment banking, financing, commercial banking and on the capital markets.

**Corporate & Investment Banking** relies on a global presence in three platforms (North and South America, EMEA and Asia-Pacific) and 28 countries.

Corporate & Investment Banking (CIB) has a cross-functional **Advisory & Coverage** team dedicated to covering Natixis CIB clients. Since 2021, the team has brought together bankers and sector experts within the same team. This team has a strong regional presence in France and is supported internationally by all Natixis CIB expert teams. This structure encourages high responsiveness, close, personalized working relationships and in-depth strategic dialog with clients over the long term, supporting them in the transformation of their models for the environmental and technological transition.

Corporate & Investment Banking's areas of expertise are:

• **Capital markets:** Natixis CIB offers its corporate, institutional and Groupe BPCE network clients a wide range of hedging products, financing and investment solutions in the fixed income, credit, foreign exchange, commodities and equity markets, combined with recognized economic research.

The development of its capital markets activities is structured around the following areas:

- enhancing its offering with tailored and innovative solutions for the various asset classes. This tailor-made approach enables it to meet the specific needs of each of its clients and to distinguish itself from its competitor,
- access to a wide range of cash flow products through electronic platforms, helping to provide liquidity to its clients,
- continued international development in terms of clients and regions, relying on the presence of Natixis CIB in Europe, the Middle East, North and South America and Asia-Pacific,
- a multi-underlying focus, represented by the Global Securities
   Financing team active in the money, bond and equity markets;

Real Asset Finance: the Real Assets business line includes the origination and structuring of structured finance in three sectors: Aviation, Infrastructure & Energy and Real Estate & Hotels. Real Assets relies on a global network of experts in 10 offices around the world to offer its clients innovative and adapted solutions.

Thanks to this system, **Real Assets** is recognized as one of the major players on the market in these sectors, as shown by the rankings and league tables; 4th worldwide for renewable project finance, 9th worldwide for infrastructure finance according to IJGlobal;

Investment Banking: the Investment Banking teams support their clients in their strategic decisions: acquisitions, sales or purchases of assets and more generally any growth project. To this end, the teams offer a wide range of innovative and value-added solutions, from financial advice to the provision of capital.

Investment Banking includes acquisition & strategic finance, financing on the primary markets for bonds and equities, financial engineering applied to listed holdings (Strategic Equity Capital Markets transactions – a team reporting both to the Head of Investment Banking and that of global markets).

Global Trade: Global Trade brings together the activities of international trade finance, Structured Financing solutions for export operations and cash management for its corporate clients, commodity traders and the clients of the Banques Populaires and Caisses d'Epargne networks. This business line, which is at the heart of the strategy of CIB and Groupe BPCE, is designed to support and finance the commercial development of its clients in a sustainable manner.

It relies on teams in France (in Paris and in the regions) and throughout the bank's international network, with recognized expertise, a very good knowledge of emerging countries, and an ability to provide integrated solutions to its clients. Global Trade is developing a growth strategy based on client needs, particularly in terms of:

- digitalization of exchanges, with a focus on traceability, immediacy and the fight against fraud, for trade finance and cash management, and
- support for the energy transition, for example through the structuring of "sustainability-linked" transactions. Natixis CIB has acted as Green/Sustainability coordinator on Revolving Credit Lines or Borrowing Bases for clients such as Touton, Viterra, Sucafina Brasil, or Coffee America;
- Distribution & Portfolio Management: The Distribution & Portfolio Management (DPM) business line is responsible for the management and distribution of all financing using the originate-to-distribute (O2D) model, enabling the development of attractive investment opportunities for investors. To carry out its missions, DPM relies on three teams of experts coordinated on three international platforms (North and South America, EMEA, Asia-Pacific):

- Distribution: in charge of primary and secondary syndication of Natixis financing as well as the implementation of structured and innovative solutions (securitization, repackaging etc.),
- Portfolio Management: in charge of the proactive management of Natixis' financing portfolio in terms of risk, profitability and temperature. The Portfolio Management teams also monitor the bank's scarce resources and limits (by sector, country, etc.),
- Restructuring and Workout: in charge of restructuring and recovery of sensitive files.

These three teams are supported in their transformation by the **Global Financing Chain**, which is in charge of steering all Financing Chain projects and building technological solutions to accelerate the O2D model (partnership with Ncino, private debt platform etc.);

- Mergers & Acquisitions: Natixis CIB's Mergers & Acquisitions (M&A) teams assist large and medium-sized commercial and industrial companies, institutional investors and investment funds in the preparation and implementation of divestitures or mergers, capital raising, restructuring and capital protection transactions. This expertise is supported by a network of 7 boutiques in 8 countries: Natixis Partners, Solomon Partners, Fenchurch, Natixis Partners Iberia, Vermilion, Azure Capital and Clipperton;
- Economic research: CIB research supports Natixis' commercial approach. It publishes analyses to inform Natixis clients' decisions, organizes and participates in visual or digital conferences to present its views, as well as round tables on current, market or sectoral topics.

In 2022, Corporate & Investment Banking continued to implement the **BPCE 2024** strategic plan along the lines defined in 2021:

- diversify clients, expertise and geographies: by expanding into eight core industries (Energy, Metals and Mining, Real Estate, Transport, Telecom and Tech., Environment, Health, Insurance); by increasing the support for corporate clients, including medium-sized companies, with a commercial banking offer, while continuing to develop the special relationship with institutional clients; by reasserting the global dimension and the ability to support clients on the North and South America platforms and in the Asia-Pacific region;
- be the benchmark financial partner of our clients for their energy transition: in particular, with a commercial ambition to increase "Green" revenues by a factor of 1.7 between 2020 and 2024, and by broadening the dynamic to include social dimensions, natural resources and biodiversity;
- invest to strengthen robustness, competitiveness and attractiveness: by accelerating investments in technology, to strengthen time to market and operational efficiency; by attracting talent; by developing the Natixis Corporate & Investment Banking brand.





# **CORPORATE** GOVERNANCE

2.1	Natixis governance	
	at February 8, 2023	30
2.1.1	Specific governance	30
2.1.2	Summary table of the Board of Directors on February 8, 2023	31
2.1.3	Monitoring table of compliance with the recommendations of the Afep-Medef code	32
2.1.4	Positions and functions held by the corporate officers during the fiscal year	33
2.2	Management and oversight	
	of corporate governance	59
2.2.1	The Board of Directors	59
2.2.2	Special Committees: offshoots of the Board of Directors	71
2.2.3	Senior Management	80

2.3	Compensation policy for corporate officers	83
2.3.1	Compensation policy for corporate officers	83
2.3.2	Non-executive corporate officers	84
2.3.3	Chairman of the Board of Directors	85
2.3.4	Chief Executive Officer	85
2.3.5	Standardized tables compliant with AMF recommendations	88

This chapter partially corresponds to the Board of Directors' report on corporate governance as required by the Article L.225-37 of the French Commercial Code (refer to the cross-reference table for the annual financial report and the management report in Chapter [8] of this universal registration document) and includes information on the composition of the Board and the conditions under which its work is prepared and organized, how its governance is structured, and its policy for compensating corporate officers.

# 2.1 Natixis governance at February 8, 2023

# This report has been prepared in accordance with Article L.225-37-4 of the French Commercial Code and contains the following information:

- a list of all offices and functions held in all companies by each of the corporate officers during the fiscal year;
- the composition and the conditions for preparing and organizing the work of the Board of Directors;
- a description of the diversity policy applied to the members of the Board of Directors and information relating to the results in terms of gender balance within the Senior Management Committee and, more generally, within the top 10% of positions with the highest responsibility;
- the agreements entered into, directly or through an intermediary, between, on the one hand, one of the corporate officers or one of the shareholders holding more than 10% of the voting rights in a company and, on the other hand, another company controlled by the former within the meaning of Article L.233-3 of the French Commercial Code, with the exception of agreements relating to ongoing transactions and entered into under normal conditions;
- a table summarizing current authorizations granted by the General Shareholders' Meeting in respect of capital increases, pursuant to Articles L.225-129-1 and L.225-129-2 of the French Commercial Code, and showing how these authorizations were used during the fiscal year (see section [8.3.7] of Chapter [8] of this universal registration document);

### 2.1.1 Specific governance

#### A Board of Directors with a separation of duties of the Chairman of the Board of Directors and Chief Executive Officer

At the Combined General Shareholders' Meeting of April 30, 2009, Natixis changed its form of governance from a joint stock company with a Supervisory Board and a Management Board to a joint stock company with a Board of Directors. The Company has opted for this mode of governance with the aim of creating a single custodian of Natixis' best interests and value creation. It permits unity of action, which is an essential requirement in terms of control, responsiveness and foresight in Company management.

At its meeting of April 30, 2009, Natixis' Board of Directors opted to **separate the positions of Chairman of the Board of Directors and Chief Executive Officer**. This decision was a result of the Company's will to comply with best practices in corporate governance and to make a clear distinction between the strategic direction, decision-making and control functions that come under the Board of Directors' responsibilities, and the operational and executive functions that fall to the Chief Executive Officer. This decision complies with the obligations applicable since 2014 to credit institutions, set forth by French law transpositing the CRD 4 Directive.

- the Senior Management procedures as provided for in Article L.225-51-1 of the French Commercial Code;
- any potential limitations that the Board of Directors places on the powers of the Chief Executive Officer;
- the corporate governance code to which Natixis refers, as well as a summary table of provisions whose application has been rejected;
- the specific conditions governing the participation of shareholders in the General Shareholders' Meeting or the provisions of the bylaws that provide for these terms and conditions (see section [8.2] of Chapter [8] of this universal registration document).

The information in this section takes into account Appendix 6 of Commission Delegated Regulation (EU) No. 2019/980 of March 14, 2019, AMF Recommendation No. 2012-02 as amended on January 5, 2022, consolidating the recommendations published since 2012 by the French Financial Markets Authority (AMF), the guide to compiling universal registration documents published by the AMF on January 5, 2022, and lastly the Afep-Medef corporate governance code for listed companies as amended in December 2022 ("Afep-Medef code").

#### Majority and equal representation of the Banques Populaires and Caisses d'Epargne networks

In accordance with the governance rules of Natixis established at the time of its incorporation and as set out in the BPCE bylaws, the Board of Directors has a majority and equal representation of the Banques Populaires and Caisses d'Epargne networks; this is accompanied by a balanced representation of the executive and non-executive managers of the two networks.

#### **BPCE's representation**

Following the squeeze-out by BPCE effected on July 21, 2021 and the delisting on the same day of the Natixis shares from the regulated market of Euronext Paris, Natixis is nearly wholly owned by BPCE (99.83% as of December 31, 2022).

The Chairman of the BPCE Management Board chairs the Board of Directors of Natixis and BPCE, a legal entity, holds a seat on the Board.

# The presence of a third of independent directors

Given the Group's structure and the presence of a majority shareholder, BPCE, the proportion of independent directors is equal to one-third, in strict compliance with Afep-Medef code's recommendations set out in the internal regulations of the Board of Directors of Natixis.

This governance, specific to Natixis, is illustrated by the composition of its Board of Directors as at February 8, 2023 (see section [2.1.2] below) and explains the specific cases of derogation from the Afep-Medef code (see section [2.1.3] below).

### 2.1.2 Summary table of the Board of Directors on February 8, 2023

											Co	ommitte	ees		
		P	ersonal infor	mation	D	irectorship in	formatio	n				z	s		
First name/ Last name	Gender	Age (at 31/12/2022)	Nationality	Number of shares	First appointed	End date of the term of office		Committees	RISK COMMITTEE	US RISK COMMITTEE	AUDIT COMMITTEE	COMPENSATION COMMITTEE	APPOINTMENTS COMMITTEE	ESR COMMITTEE	STRATEGIC COMMITTEE
Directors from BPCE															
Laurent Mignon <sup>(b)</sup> (Chairman until 02/12/2022)	М	59	French	109,064	01/06/2018	2023 AGM	4	100%							•
Nicolas Namias (Chairman since 03/12/2022)	М	46	French	16,613	01/12/2022	2023 AGM	0	100%							•
BPCE Represented by Catherine Halberstadt (since 01/01/2018)	F	64	French	3,678,121,131 <sup>(C)</sup>	25/08/2009	2023 AGM	13	85%	•	•	•				•
Independent directors															
Diane de Saint Victor	F	67	French	0	04/04/2019	2025 AGM (d)	3	100%				•	*		•
Nicolas de Tavernost	Μ	72	French	0	31/07/2013	2025 AGM	9	70%				*	•		
Anne Lalou	F	59	French	0	18/02/2015	2026 AGM	7	93%				•	•	*	*
Catherine Pariset	F	69	French	0	14/12/2016	2023 AGM	6	100%	•	•	*				•
Laurent Seyer	Μ	57	French	0	13/12/2021	2026 AGM	1	100%	*	*					
Directors from Banque	Popu	ılaire													
Dominique Garnier	Μ	61	French	0	28/05/2021	2024 AGM	1	96 %				•			
Sylvie Garcelon	F	57	French	0	10/02/2016	2024 AGM	6	97%						•	
Philippe Hourdain	Μ	66	French	0	23/06/2020	2026 AGM	2	100%					•		•
Catherine Leblanc	F	67	French	0	23/06/2020	2025 AGM	2	66%				•			
Directors from Caisse	l'Epa	rgne													
<b>Didier Dousset</b> <sup>(b)</sup> (from 10/02/2022 to 27/10/2022)	Μ	67	French	0	10/02/2022	2023 AGM	0	100%			•		•		•
Valérie Savani (since 15/12/2022)	F	53	French	0	15/12/2022	2023 AGM	0	N/A			•		•		•
Dominique Duband	Μ	64	French	0	06/02/2020	2026 AGM	2	96%							
Laurent Roubin	Μ	53	French	0	22/09/2021	2024 AGM	1	95%	•	•			•		
Christophe Pinault	М	61	French	0	20/12/2018	2025 AGM	4	77%	•	•		•			
NUMBER OF MEETING	S IN	2022							7	5	6	4	5	2	1
AVERAGE ATTENDAN	CE R	ATE							88%	83%	93%	96%	90%	100%	81%
-									1						

★ Chairman ● Member

(a) Attendance rate by body detailed in the sheet of each director.

(b) Directors whose terms of office ended during fiscal year 2022.

(c) These shares are held by BPCE.

(d) It is specified that Diane de Saint Victor resigned from her directorship with effect from the end of the Board of Directors' meeting of February 8, 2023.





# 2.1.3 Monitoring table of compliance with the recommendations of the Afep-Medef code

The Company refers to the Afep-Medef corporate governance Code, which is available on the Natixis website: https://natixis.groupebpce.com/articles/afep-medef-recommendations/

As part of the "comply or explain" rule referred to in Article 28.1 of the Afep-Medef code, Natixis believes that its practices comply with the recommendations of the Afep-Medef code. However, some recommendations given the specific nature of its governance mentioned above (see section [2.1.1] of this chapter) were excluded for the reasons set out in the following table:

Audit Committee (Article 17.1 of the Afep-Medef code) "The proportion of independent directors on the Audit Committee should be at least equal to two thirds ()."	Independent members do not make up two thirds of the Natixis Audit Committee, as recommended by the Afep-Medef code, in order to represent the different components of the Company's main shareholder (members from the Caisses d'Epargnes and the Banques Populaires banks, in addition to a Groupe BPCE representative). Strictly following the Afep-Medef code recommendations on the composition of the Audit Committee would require Natixis' independent directors to sit on more than three Special Committees, at the risk of negatively affecting the quality of those Committees' work, in light of the resulting increased workload. That is why Natixis promotes a balance of directors within the Committees, which are, additionally, always chaired by an independent director. It should be noted that the opinions and recommendations of the Audit Committee are only adopted if the majority of members present, including the Chairman, voted for them.
Appointments Committee (Article 18.1 of the Afep-Medef code) "It must not include any executive corporate officers and must be composed of a majority of independent directors."	The number of independent directors on Natixis' Appointments Committee is not greater than half the total number of members, despite the recommendation by the Afep-Medef code. It has a balanced composition (50% independent, 50% non-independent), and the Committee is chaired by an independent director. Like the Audit Committee, strictly following the Afep-Medef code recommendations on the composition of the Appointments Committee would require Natixis' independent directors to sit on more than three Special Committees, at the risk of negatively affecting the quality of that Committee's work, in light of the resulting increased workload. That is why Natixis promotes a balance of directors within the Committee, which is, additionally, always chaired by an independent director. It should be noted that the opinions and recommendations of the Appointments Committee are only adopted if the majority of members present, including the Chairman, voted for them.
Compensation Committee (Article 19.1 of the Afep-Medef code) "It must not include any executive corporate officers and must be composed of a majority of independent directors."	The number of independent directors on the Compensation Committee is not greater than half the total number of members, despite the recommendation by the Afep-Medef code. It has a balanced composition (50% independent, 50% non-independent), and the Committee is chaired by an independent director. Like the Audit Committee and the Appointments Committee, strictly following the Afep-Medef code recommendations on the composition of the Compensation Committee would require Natixis' independent directors to sit on more than three Special Committees, at the risk of negatively affecting the quality of that Committee's work, in light of the resulting increased workload. That is why Natixis promotes a balance of directors within the Committee, which is, additionally, always chaired by an independent director. It should be noted that the opinions and recommendations of the Compensation Committee are only adopted if the majority of members present, including the Chairman, voted for them.
Session of the Board of Directors held without the executive directors (Article 12.3 of the Afep-Medef code) "It is recommended that at least one meeting be held each year without the presence of executive corporate officers."	Natixis does not have an executive director on its Board. Stéphanie Paix is the Chief Executive Officer of Natixis but not a director. Natixis' Board of Directors does not have a formal arrangement to hold a session without the executive director present. However, the Chief Executive Officer was not present at the part of the Board Meeting during which his performance was evaluated and his compensation set.
Director's ethics (Article 21 of the Afep-Medef code) "() the director must be a shareholder in a personal capacity and () hold a minimum number of shares, which is significant in relation to the compensation allocated to him or her."	The Company's shares are not offered to the public and are not admitted for trading on a regulated market. In addition, BPCE holds 99.83% of the share capital.
Executive corporate officer obligation to hold shares (Article 24 of the Afep-Medef Code) "The Board of Directors sets a minimum number of shares that executive corporate officers must hold in registered form until the end of their term of office. This decision is reviewed at least at each renewal of their term of office."	
Equity ratio (Article 27.2 of the Afep-Medef Code) "The report on corporate governance includes () information on the ratios used to measure the differences between the compensation of executive corporate officers and that of the Company's employees."	As Natixis has not been listed since July 2021, this recommendation of the Afep-Medef Code is not applicable.

# 2.1.4 Positions and functions held by the corporate officers during the fiscal year

#### Nicolas Namias

(since December 3, 2022) Chairman of the BPCE Management Board



Attendance rate	Board	Strategic
on governance bodies	of Directors	Committee
in 2022	100%	N/A

An alumnus of the elite École Nationale d'Administration (ENA) with degrees from Stanford Graduate School of Business (Executive Program), ESSEC and Institut d'Études Politiques de Paris, Nicolas Namias began his career in 2004 in the Treasury Department of the French Ministry of Economy and Finance. He was first tasked with preparing for the international financial summits of the G8 and G20, before being named as the Government's Substitute Commissioner to the French Financial Markets Authority. In 2008, he joined the Finance division of Groupe BPCE, then became Head of Planning for Commercial Banking and Insurance. In 2012, he was named Technical Advisor to the Prime Minister for the financing of the economy, businesses, and international economic affairs.

Nicolas Namias returned to Groupe BPCE in 2014 as Head of Strategic Planning at Natixis and a member of the Executive Committee. In this capacity, he coordinates all external growth operations conducted by Natixis. In September 2017, he was appointed Chief Financial Officer and Head of Strategic Planning, and as a member of the Natixis Senior Management Committee.

In June 2018, Nicolas Namias was appointed as a member of the BPCE Management Board in charge of Finance, Strategy, Legal Affairs and the Secretary's Office of the Supervisory Board. From November 2018 to August 2020, he was a BPCE Management Board Member in charge of Finance and Group Strategy.

From August 3, 2020 to December 2, 2022, Nicolas Namias was Chief Executive Officer of Natixis and a member of the Management Board of BPCE.

Nicolas Namias was appointed Chairman of the Management Board of BPCE and Chairman of the Board of Directors of Natixis as of December 3, 2022.

#### Other offices held in 2022:

#### Within Groupe BPCE

- Member of the BPCE Management Board (since 01/06/2018) and Chairman of the Management Board (since 03/12/2022)
- Chairman of the Board of Directors: Natixis Investment Managers (from 28/08/2020 to 10/02/2023), Natixis Payment Solutions (from 10/09/2020 to 12/04/2022), Natixis Assurances (from 21/09/2020 to 08/04/2022)
- Director of Solomon Partners GP LLC (from 14/09/2020 to 07/02/2023)

#### Outside Groupe BPCE

- Managing Director of SCI Nantucket (since July 2018)
- Member of the Executive Committee of the Fédération Bancaire Française (French Banking Federation) (*since 03/12/2022*)
- Member of the Association Française Bancaire (French Banking Association) (since 03/12/2022)
- Director of CNP Assurances <sup>(1)</sup> (since 07/12/2022)

Compliance with stacking rule	es Afep-Medef Complia		rench Monetary and Financial Cod Compliant				
Offices held in previous fiscal years							
2018	2019	2020	2021				
<ul> <li>Director of Natixis Partners (from 13/05/2015 to 10/07/2018)</li> <li>Director of Natixis Partners Espana (from 29/01/2016 to 17/01/2018)</li> <li>Director of Natixis Assurances (from 26/10/2017 to 19/06/2018)</li> <li>Permanent Representative of Natixis, Director of Natixis Investment Managers (from 11/12/2017 to 06/09/2018)</li> <li>Permanent Representative of Natixis, Director of Compagnie Française d'Assurance pour le Commerce Extérieur (from 11/12/2017 to 06/09/2018)</li> <li>Permanent Representative of Natixis, Director of Compagnie Française d'Assurance pour le Commerce Extérieur (from 11/12/2017 to 06/09/2018)</li> <li>Permanent Representative of Natixis, Director of Natixis Coficiné (from 07/02/2018 to 08/11/2018)</li> <li>Permanent Representative of BPCE, Director of Crédit Foncier de France (since 01/06/2018)</li> <li>Permanent Representative of BPCE, Director of CE Holding Participations (since 01/06/2018)</li> </ul>	<ul> <li>(until 31/07/2019)</li> <li>Chairman of the Board of Directors: BPCE Financial Services (since 18/04/2019)</li> <li>Chairman of the Board of Directors of Crédit Foncier de France (since 01/08/2019)</li> <li>Director of: Natixis Coficiné (since 30/11/2018)</li> </ul>	GIE ► (until 01/12/2020) ► (until 15/10/2020) ► (until 02/10/2020) ► (until 05/05/2020)					
<ul> <li>Permanent Representative of Natixis, member of the Board of IFCIC (Institut pour le Financement du Cinéma et des Industries Culturelles) (since 16/12/2016)</li> <li>Deputy Chief Executive Officer of CE Under Destinations</li> </ul>		► (until 16/06/2020)					
Holding Participations (since 06/06/2018)		<ul> <li>(until 01/12/2020)</li> <li>Coface S.A. <sup>(1)</sup> (since 09/09/2020)</li> </ul>					

(a) 2023 AGM called to appr(1) Listed company.

# **Stéphanie** Paix

(since December 3, 2022) Chief Executive Officer of Natixis



Born 16/03/1965 Nationality: French Address: 7 promenade Germaine Sablon 75013 Paris First appointed: Board of Director meeting of 01/12/2022, with effect from 03/12/2022 Term expires: 2026 AGM <sup>(a)</sup>

### KEY ADVISORY SKILLS

 Mastery of issues related to finance, corporate strategy, business development, retail banking, risk and banking audit

2

Graduate of IEP Paris and holder of Certificat administrateur of Société IFA/Sciences Po, Stéphanie Paix has been working for Groupe BPCE since 1988.

Inspector then Head of Mission at the Banque Fédérale des Banques Populaires (1988-1994), she joined the Banque Populaire Rives de Paris as Regional Director and, subsequently, Director of Production and General Organization (1994-2002). In 2002, she joined Natexis Banques Populaires, where she successively held the positions of Head of Operations Management and then Head of Cash Management and Operations (2002-2005). In 2006, she became Chief Executive Officer of Natixis Factor before becoming Chief Executive Officer of Banque Populaire Atlantique (2008 to 2011).

Stéphanie Paix was Chairman of the Management Board of Caisse d'Epargne Rhône Alpes from the end of 2011 to November 12, 2018. At that date, she joined BPCE and became Deputy Chief Executive Officer in charge of Group General Inspection. In January 2022, Stéphanie Paix was appointed Group Chief Risk Officer at BPCE.

Since December 3, 2022, she has been Chief Executive Officer of Natixis.

#### Other offices held in 2022:

# Within Groupe BPCE

- Member of the BPCE Senior Management Committee (since January 2022)
- Chairman of the Board of Directors of Natixis Investment Managers (since 10/02/2023)
- Director of Solomon Partners GP LLC (since 07/02/2023)

#### **Outside Groupe BPCE**

 Since 01/06/2018, Director, member of the Audit Committee and member of the Compensation and Appointments Committee of Samse (Chairman of the latter Committee since June 2020)

Compliance with stacking rules	5	Afep-Medef Code Compliant	French Monetary and Financial Code Compliant
	Offi	ces held in previous fiscal years	
2018	2019	2020	2021
<ul> <li>Chairman of the Management Board of Caisse d'Epargne Rhône Alpes (CERA) (from 05/12/2011 to 12/11/2018)</li> <li>Member of the SAMSE Supervisory Board (since September 2018)</li> <li>Chairman of the Board of Directors of Banque du Léman (Switzerland) (from 2013 to 12/11/2018)</li> <li>Chairman of the association Le B612 (from 2016 to 12/11/2018)</li> <li>Director of CE Holding Participations (from 09/09/2015 to 12/11/2018)</li> <li>Member of the Supervisory Board and Risk Committee of BPCE (from 22/05/2015 to 12/11/2018)</li> <li>Permanent Representative of CERA, Director of: FI-CE (from 31/12/2011 to 12/11/2018)</li> <li>Permanent Representative of CERA, Director of: Fondation d'entreprise CERA (from December 2011 to 12/11/2018)</li> <li>Permanent Representative of CERA, Director of: Fédération Nationale des Caisses d'Epargne (FNCE) (from December 2011 to 12/11/2018)</li> <li>Permanent Representative of CERA, Director of: Habitat en Région (from 2012 to 12/11/2018)</li> <li>Permanent Representative of CERA, Director of: Club du Musée Saint-Pierre (from 2012 to 12/11/2018)</li> <li>Permanent Representative of CERA, Director of: Club du Musée Saint-Pierre (from 2012 to 12/11/2018)</li> <li>Permanent Representative of CERA, Director of: Club du Musée Saint-Pierre (from 2012 to 12/11/2018)</li> <li>Permanent Representative of CERA, Director of: Club du Musée Saint-Pierre (from 2012 to 12/11/2018)</li> <li>Permanent Representative of CERA, Director of: Club du Musée Saint-Pierre (from 2014 to 12/11/2018)</li> </ul>			



(a) 2026 AGM called to approve the financial statements for the fiscal year ending 31/12/2025.

# **BPCE - Permanent Representative Catherine Halberstadt**

Member of the Senior Management Committee in charge of Financial Solutions and Expertises (SEF) activities

and the loss	BPCE	Director	KEY ADVISORY SKILLS
( and	Address: 7 promenade Germaine Sablon 75013 Paris		<ul> <li>Refer to the skills mapping in section [2.2.1.1. C]</li> </ul>
	Catherine Halberstadt: Born 09/10/1958		
	Nationality: French		
	Address: 7 promenade Germaine Sablon	First appointed: Board of Directors meeting of 21/12/2017	
	75013 Paris	Member – Risk Committee and US Risk Committee	
		First appointed: Board of Directors meeting of 21/12/2017	
		Member – Strategic Committee	
		First appointed: Board of Directors meeting of 21/12/2017	

Attendance rate on governance bodies in 2022	Board of Directors 100%	Audit Committee 83%	Risk Committee and US Risk Committee 58%	Strategic Committee 100%
			58%	

Catherine Halberstadt holds a postgraduate degree in Accounting and another in Business, Administration and Finance from the École Supérieure de Commerce de Clermont-Ferrand. In 1982, she joined Banque Populaire du Massif Central, where she was successively appointed Head of Human Resources, Chief Financial Officer, Chief Operations Officer and, from 2000, Deputy Chief Executive Officer. Catherine Halberstadt became Chief Executive Officer of Natixis Factor in 2008.

Catherine Halberstadt was Chief Executive Officer of Banque Populaire du Massif Central from September 1, 2010 to March 25, 2016.

From January 1, 2016 to October 31, 2018, she served as the BPCE Management Board Member in charge of Human Resources, Internal Communications and the General Secretary's Office of BPCE.

Catherine Halberstadt was a member of the BPCE Management Board in charge of Human Resources from November 1, 2018 to March 25, 2021.

Since March 25, 2021, she has been a member of the Senior Management Committee in charge of Financial Solutions and Expertises (SEF) activities.

# Other offices held in 2022:

## Within Groupe BPCE

- Member of the Senior Management Committee in charge of Financial Solutions and Expertises (SEF) activities (since 25/03/2021)
- Chairwoman and member of the Supervisory Board of SOCFIM (since 31/03/2021)
- Chairwoman and Director of the Board of Directors of: BPCE Financement (since 26/03/2021), BPCE Lease (since 26/03/2021), BPCE Solutions Immobilières (since 31/03/2021), Pramex International (since 15/04/2021), BPCE Factor (since 22/04/2021), Compagnie Européenne de Garanties et Cautions (CEGC) (since 01/04/2021)
- Director of Oney Bank (from 14/04/2021 to 21/09/2022)
- Permanent Representative of BPCE, Director of BPCE Solutions Informatiques (since 01/01/2022)

# Outside Groupe BPCE

• Non-voting member of Bpifrance (since 18/12/2020)

Compliance with stacking rules		Afep-Medef Code Compliant	French Monetary and Financial Code Compliant	
	c	ffices held in previous fiscal years		
2018	2019	2020	2021	
<ul> <li>Director of Crédit Foncier (since 10/05/2012)</li> <li>Director of Bpifrance Fina (since 12/07/2013), Chair of the Appointments Com and the Compensation Co Chairwoman of the Audit and member of the Risk C of Bpifrance Financement (since 24/09/2015) <sup>(1)</sup></li> <li>Member of the BPCE Mar</li> </ul>	ancement woman mmittee ommittee, Committee Committee t nagement	► (until 02/ ► (until 18/		
Board in charge of Humai (since 01/01/2016)	n Resources		► (until 25/03/2021)	

(a) 2023 AGM called to approve the financial statements for the fiscal year ended 31/12/2022.

(1) Non-Group company.



# **Dominique Duband**

Chairman of the Steering & Supervisory Board of Caisse d'Epargne et de Prévoyance Grand Est Europe

Co.	Born 10/03/1958 Nationality: French Address: 50 rue de Laxou 54000 Nancy		rector rst appointed: -opted by the Board of Directors eeting of 06/02/2020 and ratified the AGM of 20/05/2020 rrm expires: 2026 AGM <sup>(a)</sup> ember – Strategic Committee	<ul> <li>KEY ADVISORY SKILLS</li> <li>Refer to the skills mapping in section [2.2.1.1. C]</li> </ul>	
			st appointed: Board of Directors eeting of 06/02/2020		
		Me	ember – ESR Committee		
		Boa	st appointed: bard of Directors meeting of 17/12/2 th effect as of 01/01/2021	020	
Attendan on governar in 20	ce bodies	Board of Directors 89%	ESR Committee 100%	Strategic Committee 100%	

A graduate of the École Nationale des Travaux Publics de l'État and holder of a postgraduate degree in Corporate Administration, Dominique Duband began his career as an engineer in the departmental infrastructure directorate, then at the general council of the Meurthe-et-Moselle department, before joining Solorem, a semi-public urban planning corporation, in 1989.

In 1991, he joined the Batigère Groupe as a new building operations Manager. After five years in charge of rental management, he became Director of Batigère Nancy in 1997. In 2001, he was appointed member of the Management Board, then Chairman of the Management Board of Batigère from 2002 until 2014. From June 2014 to June 2018, he was Chairman of the Supervisory Board of Batigère.

In 2016, he was appointed Director of the Société Locale d'Épargne Meurthe-et-Moselle.

From 2018 to the end of October 2021, he was a member of the Supervisory Board of Banque BCP Luxembourg.

Dominique Duband has been Chairman of the Steering & Supervisory Board of Caisse d'Epargne et de Prévoyance Grand Est Europe since May 28, 2018.

#### Other offices held in 2022:

#### Within Groupe BPCE

- Chairman of the Steering & Supervisory Board, member of the Risk Committee, Chairman of the Compensation Committee and member of the Appointments Committee of Caisse d'Epargne et de Prévoyance Grand Est Europe CEGEE (since 28/05/2018)
- Director of Société Locale d'Épargne Meurthe-et-Moselle (since 15/02/2016) and Chairman (since January 2021)

#### Outside Groupe BPCE

- Director of: Présence Habitat (from 18/06/2009 to 30/06/2022), Batigère Groupe (since 20/07/2017), Livie (since 27/06/2018), AMLI (non-profit) (since 18/06/2008), Fédération Nationale des S.A. et Fondations d'HLM (from 16/06/2016 to 23/06/2022), Avec Batigère (non-profit) (since 29/06/2017), Fondation d'Entreprise Batigère (since 22/05/2017), Coallia Habitat (from 26/06/2019 to 30/06/2022), Coallia (non-profit) (since 26/06/2019), Batigère Habitats Solidaires (Présence Habitat and Coallia Habitat merger) (since 30/06/2022)
- Chairman of the Board of Directors of Interpart (since 28/06/2018)

Natixis governance at February 8, 2023

Compliance with stacking rul		edef Code pliant	French Monetary and Financial Code Compliant
	Offices held in pr	evious fiscal years	
2018	2019	2020	2021
<ul> <li>Chairman of the Supervisory Board of Batigère <sup>(1)</sup> (from 29/06/2014 to 18/06/2018)</li> <li>Permanent Representative of Interpart <sup>(1)</sup>, Director of: Soval <sup>(1)</sup> (from 18/06/2015 to 19/06/2018)</li> <li>Permanent Representative of Batigère Île-de-France <sup>(1)</sup>, Director of: Novigère <sup>(1)</sup> (from 30/06/2014 to 20/06/2018)</li> <li>Member of the Steering &amp; Supervisory Board of Caisse d'Epargne of Lorraine Champagne Ardenne CELCA (from 2016 to 2018)</li> <li>Director of Érigère <sup>(1)</sup> (since 29/06/2009)</li> <li>Director of GEI Batigère Batigère Développement Grand Paris <sup>(1)</sup> (since 27/06/2017)</li> <li>Member of the Supervisory Board of Batigère en Île-de-France (since 26/06/2017)</li> <li>Permanent Representative of Batigère Groupe, member of the Supervisory Board of Batigère en Île-de-France (since 26/06/2018)</li> <li>Member of the Supervisory Board of: Batigère en Île-de-France (since 26/06/2018)</li> </ul>	<ul> <li>(until 14/06/2019)</li> <li>(until 15/05/2019)</li> <li>(until 25/03/2019)</li> <li>(until 31/10/2019)</li> </ul>	► (until 17/09/	/2020) ▶ (until October 2021

Born 14/04/1965

# Syluie Garcelon

# Chief Executive Officer of Banque Populaire Aquitaine Centre Atlantique

	20111 1.1,0	1, 1900	2			
Ac 10	Nationality: French Address: 10 Quai des Queyries 33072 Bordeaux Cedex		First appointed: co-opted by the Board of I meeting of 10/02/2016 an at the AGM of 24/05/2016	Directors nd ratified	Refer to the skills mapping in section [2.2.1.1. C]	
	00072200		Term expires: 2024 AGM <sup>(a</sup>	a)		
			Member – Audit Comr	mittee		
			First appointed: Board of I meeting of 10/02/2016	Directors		
			Member – Strategic C	ommittee		
			First appointed: Board of Directors meeting of 10/02/2016			
			Member – ESR Commi			
			First appointed: Board of Directors meeting with effect as of 01/01/20			
Attendance ra on governance bo in 2022		Board of Directors 89%	Audit Committee 100%	ESR Committee 100%	Strategic Committee 100%	

Director

A graduate of SKEMA BUSINESS SCHOOL, Sylvie Garcelon joined the Banques Populaires group in 1987 in the General Inspection Department. In 1994, she became General Secretary at SBE before joining the Finance Department of BRED in 2000. In 2003, she joined Natexis where she held positions first in Third-Party Asset Management, then in the Information Systems and Logistics Department. In 2006, she was appointed Chief Executive Officer of M.A. Bank, then Chairwoman of the Management Board in 2010. In April 2013, she joined CASDEN as Deputy Chief Executive Officer before being appointed Chief Executive Officer in May 2015.

Since April 1, 2021, Sylvie Garcelon has been Chief Executive Officer of Banque Populaire Aquitaine Centre Atlantique.

#### Other offices held in 2022:

## Within Groupe BPCE

Chief Executive Officer of Banque Populaire Aquitaine Centre Atlantique (since 01/04/2021)

**KEY ADVISORY SKILLS** 

- Chairwoman of Ouest Croissance SCR (since 24/06/2021)
- Director of Fondation d'Entreprise Banque Populaire (from 14/06/2016 to 24/11/2022), I-BP (since 01/04/2021)
- Permanent Representative of BPACA, Chairwoman of: BP Immo Nouvelle Aquitaine (since 01/04/2021), Ouest Croissance (since 24/06/2021)
- Permanent Representative of BPACA, Director of SOCAMA Aquitaine Centre Atlantique (since 19/05/2021), Albian-IT (since 01/04/2021), Ouest Croissance Gestion (since 12/05/2021), GIE BPCE IT (since 07/05/2021), Informatique Banques Populaires (since 01/01/2022), BPCE Solutions Informatiques (since 01/01/2022), Foncière Aquitaine Poitou Charente (from 01/06/2021 to 31/12/2022), BRG Sud-Ouest Investissement (from 01/04/2021 to 31/12/2022), Rebondir Nouvelle Aquitaine (from 01/04/2021 to 31/12/2022)
- Permanent Representative of Ouest Croissance, Director of BP Développement (since 24/06/2021)
- Treasurer of the Fédération Nationale des Banques Populaires (since 04/04/2017)

Compliance with stacking rules		Afep-Medef Code Compliant	French Monetary and Financial Code Compliant	
	C	offices held in previous fiscal years		
2018	2019	2020	2021	
<ul> <li>Chief Executive Officer of CASDEN Banque Populaire (since 27/05/2015)</li> <li>Director of Banque Palatine, member of the Audit Committee and the Risk Committee</li> </ul>			► (until 31/03/2021)	
(since 05/10/2016) Non-voting member of BPCE (since 20/12/2018) Director of CNRS (since 24/11/2017)		► (until 26/05/	<ul> <li>(2020)</li> <li>▶ (until 27/05/2021)</li> <li>▶ (until 22/11/2021)</li> </ul>	

(a) 2024 AGM called to approve the financial statements for the fiscal year ending 31/12/2023.

# **Dominique Garnier**

Chief Executive Officer of Banque Populaire Alsace Lorraine Champagne

Born 20/06/196' Nationality: Fren Address: 3 rue François du 57000 Metz		n F c Curel <sup>n</sup>		e Board of Directors /05/2021 with effect	<ul> <li>KEY ADVISORY SKILLS</li> <li>Refer to the skills mapping in section [2.2.1.1. C]</li> </ul>
	07000 Wietz	Т	Ferm expires:	2024 AGM <sup>(a)</sup>	
		١	Member – S	trategic Committee	
	n		d: Board of Directors /05/2021 with effect 021		
			Member – C Committee	ompensation	
		n		d: Board of Directors /05/2021 with effect 021	
Attendar on governa in 20	nce bodies	Board of Directors 89%		Compensation Committee 100%	Strategic Committee 100%

A graduate of ESSCA, the Banques Populaires Cycle of Higher Studies and the Banques Populaires Center for Further Management Training, Dominique Garnier began his career at Banque Populaire Anjou Vendée before joining Banque Fédérale des Banques Populaires in the General Inspection Department from 1992 to 1994. In 1995, he was appointed Director of Development at Banque Populaire Anjou Vendée and then Deputy Chief Executive Officer – Chief Operating Officer of Banque Populaire Atlantique in 2002. From 2008 to 2010, he was successively Deputy Director of Strategy at Banque Fédérale des Banques Populaires, Director of Commercial Coordination at BPCE, then Chief Executive Officer of Banque Populaire Sud Ouest. He was appointed Chief Executive Officer of Banque Populaire Aquitaine Centre Atlantique in November 2011.

He joined BPCE in 2018 as Chief Executive Officer of the Financial Solutions and Expertises division (SEF) before being appointed **Chief Executive Officer of Banque Populaire Alsace Lorraine Champagne on May 20, 2021**.

# Other offices held in 2022:

#### Within Groupe BPCE

- Chief Executive Officer of Banque Populaire Alsace Lorraine Champagne (BPALC) (*since 20/05/2021*)
- Director of Fédération Nationale des Banques Populaires (since 11/06/2021), CARBP (BP Group Autonomous Pension Fund) (since 20/05/2021), RSBP (BP Supplementary Pension) (since 20/05/2021)
- Member of the Supervisory Board of BCP bank (since 04/02/2022) and Chairman of the Supervisory Board (since 28/03/2022)
- Permanent Representative of BPALC, Director of: Informatique Banques Populaire (iBP) (*since 20/05/2021*)
- Permanent Representative of BPALC, Director of: BPCE INFOGÉRANCE ET TECHNOLOGIES (*since 30/03/2022*)
- Permanent Representative of BPALC, Director of: BPCE SOLUTIONS INFORMATIQUES (since 18/03/2022)

#### Outside Groupe BPCE

 Permanent Representative of BPALC, Director of: Batigère Groupe SAS (since 25/05/2021)

Compliance with stacking rule	es	Afep-Medef Code Compliant	French Monetary and Financial Code Compliant
		Offices held in previous fiscal years	
2018	2019	2020	2021
<ul> <li>Chief Executive Officer of Banque Populaire Aquitaine Centre Atlantique (from November 2011 to November 2018)</li> <li>Chief Executive Officer, member of the BPCE Senior Management Committee in charge of managing the integration of the factoring, surety and guarantee, leasing, consumer financing and securities activities business lines (since December 2018)</li> </ul>	BPCE Exec	n 2019) titve Officer, member of the utive Management Committee f the SEF division (since April	► (until May 2021)
<ul> <li>Director of Compagnie Financement Foncier (SCF) (from 16/05/2018 to 30/11/2018)</li> <li>Vice-Chairman of the Board of Directors of Fondation d'entreprise Banque Populaire (from 14/06/2016 to 30/11/2018)</li> <li>Director of Crédit Foncier (from 15/10/2009 to 30/11/2018)</li> <li>Director of IAE Bordeaux (from 18/11/2014 to 30/11/2018)</li> <li>Director of Natixis Coficiné (from 29/04/2015 to 30/11/2018)</li> </ul>	2013)		



	Offices held in previous fiscal years					
2018	2019	2020	2021			
<ul> <li>BPCE non-voting member (from 09/05/2017 to 30/11/2018)</li> <li>Ex-officio member of Crédit Maritime du Littoral du Sud Ouest (from 01/09/2010 to 04/06/2018)</li> <li>Permanent Representative of BPACA, Director of Albian IT (from November 2011 to 30/11/2018)</li> <li>Permanent Representative of BPACA, Director of the Association des BP pour la creation d'entreprise (from 10/11/2011 to 30/11/2018)</li> <li>Permanent Representative of BPACA, Director of GIE BPCE IT (from 17/07/2015 to 30/11/2018)</li> <li>Permanent Representative of BPACA, Director of Informatique Banques Populaires (from 28/06/2012 to 30/11/2018)</li> <li>Permanent Representative of BPACA, Director of Ouest Croissance (from November 2011 to 30/11/2018)</li> <li>Permanent Representative of BPACA, Director of Ouest Croissance (from November 2011 to 30/11/2018)</li> <li>Permanent Representative of BPACA, Director of Socama Aquitaine Centre Atlantique (from 08/11/2011 to 30/11/2018)</li> <li>Permanent Representative of BPACA, Director of Socami du Sud Ouest (from 08/11/2011 to 30/11/2018)</li> <li>Permanent Representative of BPACA, Director of Socami du Sud Ouest (from 08/11/2011 to 30/11/2018)</li> <li>Permanent Representative of BPACA, Director of Socami du Sud Ouest (from 08/11/2011 to 30/11/2018)</li> <li>Permanent Representative of BPACA, Chairman of the Supervisory Board of Ouest Croissance Gestion (from 22/04/2017 to 30/11/2018)</li> </ul>	<ul> <li>Chief Executive Officer, member of the BPCE Senior Management Committee in charge of the SEF division ("Financial Solutions and Expertises") (since April 2019)</li> </ul>		► (until May 2021)			
	<ul> <li>Chairman of the Board of Directors of BPCE Factor (since April 2019)</li> <li>Chairman of the Board of Directors</li> </ul>		<ul><li>(until 22/04/2021)</li></ul>			
	<ul> <li>Chairman of the Board of Directors of BPCE Financement (since 2019)</li> <li>Chairman of the Board of Directors</li> </ul>		► (until 15/04/2021)			
	<ul> <li>Chairman of the Board of Directors of BPCE Lease (since April 2019)</li> <li>Chairman of the Board of Directors of Pramex International</li> </ul>		► (until 26/03/2021)			
	<ul> <li>(since June 2019)</li> <li>Chairman of the Board of Directors of BPCE Solutions Immobilières</li> </ul>		► (until 15/04/2021)			
	(since March 2019) Chairman of the Board of Directors		<ul><li>(until March 2021)</li></ul>			
	of CEGC (since April 2019)		► (until 01/04/2021)			
	<ul> <li>Chairman of the Board of Directors of Oney Bank (since October 2019)</li> <li>Chairman of the Supervisory Board of Société Centrale pour le Financement</li> </ul>		► (until 14/04/2021)			
	de l'Immobilier (SOCFIM) (since February 2019)		► (until March 2021)			

(a) 2024 AGM called to approve the financial statements for the fiscal year ending 31/12/2023.

# **Philippe Hourdain**

# Chairman of the Board of Directors of Banque Populaire du Nord

	Born 19/06/1956	Director	KEY ADVISORY SKILLS	
	Nationality: French Address:	First appointed: Board of Directors meeting of 23/06/2020	<ul> <li>Refer to the skills mapping in section [2.2.1.1. C]</li> </ul>	
E	847 avenue de la République	Term expires: 2026 AGM <sup>(a)</sup>		
	59700 Marcq-en-Baroeul	Member – Appointments Committee		
		First appointed: Board of Directors meeting of 23/06/2020		
		Member – Strategic Committee		

First appointed:

Board of Directors meeting of 23/06/2020

Attendance rate	Board	Appointments	Strategic
on governance bodies	of Directors	Committee	Committee
in 2022	100%	100%	100%

Philippe Hourdain holds a postgraduate degree from the IAE in Lille. He began his career in 1979 as a salesman for France Rail Publicité and then as regional manager.

In 1983, he became sales director of Épure (an advertising publishing agency) and in 1986 was appointed as a project manager at the French Ministry for Industry, seconded to the Secretary of State for Tourism. He was then appointed sales director of Techniphoto (industrial printing company) from 1988 to 1994. He then became Chairman of SAS Investissements et Action from 1994 to 2018. Philippe Hourdain was also the founding Chairman of HPC-ADLIS from 1994 to 2018.

Within the BPCE Group, Philippe Hourdain has been Chairman of the Board of Directors of Banque Populaire du Nord since October 16, 2016.

# Other offices held in 2022:

# Within Groupe BPCE

- Chairman of the Board of Directors of Banque Populaire du Nord (*since 16/10/2016*)
- Treasurer of the Conférence des présidents des Banques Populaires (since 08/04/2022)
- Director of the Fédération Nationale des Banques Populaires (since 16/10/2016)

# Outside Groupe BPCE

- Chairman of CCI Région Hauts de France (since 23/06/2016)
- Chairman of Investissements et Actions (since 01/01/2023)
- Director of SAS CCIWEBSTORE (from 26/09/2018 to 31/12/2022)
- Director of Carrières du Boulonnais (since 25/06/2022)
- Non-associate Managing Director of SCI Templemars 4 (from 17/08/2018 to 31/12/2022)
- Managing Director of SCI Lille II (from 19/01/2005 to 31/12/2022)

Compliance with stacking rul	les Afep-Med Compl		French Monetary and Financial Code Compliant			
Offices held in previous fiscal years						
2018	2019	2020	2021			
<ul> <li>Chairman of the Norlink Ports association (since 25/01/2017)</li> <li>Chairman of SAS Investissements et Actions <sup>(1)</sup> (from 1994 to 2018)</li> <li>Founding Chairman of HCP-ADLIS <sup>(1)</sup> (from 1994 to 2018)</li> </ul>	► (until December 2019)					
	<ul> <li>Director of the Groupement des Acteurs Régionaux Portuaires (G (from 26/11/2019 to 31/12/2019)</li> </ul>					
<ul> <li>Chairman of the Ports of Lille (since February 2010)</li> <li>Chairman of GIE CMDU</li> </ul>		► (until April 20	020)			
<ul> <li>Chairman of GIE CMD0 (since 20/04/2012)</li> <li>Member of the Board of BPCE</li> </ul>		► (until 30/09/	2020)			
Financement (since 27/11/2018)		► (until 25/11/	2020)			

(a) 2026 AGM called to approve the financial statements for the fiscal year ending 31/12/2025.

(1) Non-Group company.

2



# Anne Lalou

# Director of the Web School Factory and Chairwoman of the Innovation Factory



Born 06/12/1963 Nationality: French Address: 96 rue Didot 75014 Paris

# Independent Director

First appointed: co-opted by the Board of Directors meeting of 18/02/2015 and ratified at the AGM of 19/05/2015 Term expires: 2026 AGM <sup>(a)</sup>

# Chairwoman – Strategic Committee

First appointed: Board of Directors meeting of 18/02/2015

#### Member – Compensation Committee

First appointed: Board of Directors meeting of 18/02/2015

Member – Appointments Committee

First appointed: Board of Directors meeting of 18/02/2015

#### Chairwoman – ESR Committee

First appointed: Board of Directors meeting of 17/12/2020 with effect as of 01/01/2021

Attendance rate	Appointments	Compensation	ESR	Strategic
on governance bodies	Committee	Committee	Committee	Committee
in 2022 89%	80%	100%	100%	100%

A graduate of the ESSEC Business School, Anne Lalou began her career as a Manager and then Assistant Director in the M&A Department at Lazard in London then Paris. She was then made Head of Outlook and Development at Havas in Paris. She was Chairwoman and Chief Executive Officer of Havas Édition Électronique before joining Rothschild & Cie as Managing Director.

Anne Lalou joined Nexity in 2002 where she served as General Secretary and Director of Development, before her appointment as Chief Executive Officer of Nexity-Franchises in 2006, then as Deputy Chief Executive Officer of the Distribution division until 2011.

Anne Lalou has been Director of the Web School Factory since 2012, and Chairwoman of the Innovation Factory since 2016.

# Other offices held in 2022:

- Director of the Web School Factory (since April 2012)
- Chairwoman of the Innovation Factory (since 2016)
- Member of the Supervisory Board (from 07/05/2010 to May 2022), Chairwoman of the ESR Committee (since 2014), member of the Finance Committee (since 2012) and member of the Digital Committee of Eurazeo (since 2021) <sup>(1)</sup>

**KEY ADVISORY SKILLS** 

 Refer to the skills mapping in section [2.2.1.1. C]

 Director (since 18/03/2014), member (since 22/06/2017) and Chairwoman of the Compensation and Appointments Committee (since October 2020) of Korian <sup>(1)</sup>

Compliance with stacking rules		Afep-Medef Code Compliant	French Monetary and Financial Code Compliant
	Offic	ces held in previous fiscal years	
2018	2019	2020	2021
Chairwoman of the Ethics, Quality and ESR Committee of Korian (since 22/06/2017)		► (end in Octol	ber 2020)

(a) 2026 AGM called to approve the financial statements for the fiscal year ending 31/12/2025.

Listed company.

# **Catherine Leblanc**

# Chairwoman of the Board of Directors of Banque Populaire Grand Ouest

	Born 11/02/1955	Director	KEY ADVISORY SKILLS
0	Nationality: French	First appointed: co-opted by the Board of Directors meeting	<ul> <li>See the mapping of expertise in section [2.2.1.1. C]</li> </ul>
OC \	Address: 15 boulevard de la Boutière	of 23/06/2020	
	35768 Saint-Grégoire cedex	Term expires: 2025 AGM <sup>(a)</sup>	
		Member – Compensation Committee	
		First appointed: Board of Directors meeting of 23/06/2020	
		Member – Strategic Committee	
		First appointed: Board of Directors meeting of 23/06/2020	

Attendance rate	Board	Compensation	Strategic
on governance bodies	of Directors	Committee	Committee
in 2022	100%	100%	O <sup>(1)</sup> %

A graduate of Université Paris XI and holder of a PhD in law, Catherine Leblanc began her career in 1980 as legal counsel at the Fédération Nationale de la Mutualité Française, then as senior advisor for the Centre National sur les Droits de la Femme in 1982.

In 1983, she joined the Research Department of the Paris Chamber of Commerce and Industry. She held various positions including Head of the Legal Department, Director of Finance and Human Resources (from 1990 to 1999) and Director of Development (from 1999 to 2000). At the same time she taught European Business Law and International HR Management at ESCP.

In 2001, she joined the ESSCA School of Management as Academic and Research Director. She was then the Chief Executive Officer from 2007 to December 2018.

Within Groupe BPCE, Catherine Leblanc has been Chairwoman of the Board of Directors of Banque Populaire Grand Ouest since May 21, 2019.

# Other offices held in 2022

Within Groupe BPCE

 Chairwoman of the Board of Directors of Banque Populaire Grand Ouest (since 21/05/2019)

#### Outside Groupe BPCE

 Director of the Association Saint Yves Université Catholique de l'Ouest (since 15/06/2019)

Compliance with stacking rul		def Code oliant	French Monetary and Financial Code Compliant		
Offices held in previous fiscal years					
2018	2019	2020	2021		
<ul> <li>Managing Director of SCI Boudou Bleu <sup>(b)</sup> (since 2002)</li> <li>Member of the International Advisory</li> </ul>	► (until 2019)				
Board of the Antwerp Management School <sup>(1)</sup> ( <i>since January 2016</i> ) Member of the International Advisory Board of Deakin University <sup>(b)</sup>	► (until December 2019)				
Board of Deakin University <sup>(b)</sup> ( <i>since March 2016</i> ) (until December 2019) Vice-Chairwoman of Banque Populaire Grand Ouest					
(since 07/12/2017) Director of BPCE Factor	► (until 21/05/2019)				
(since 02/12/2016)		► (until 03/12	2/2020)		

(a) 2025 AGM called to approve the financial statements for the fiscal year ending 31/12/2024.

(b) Non-Group company.

(1) It should be noted that the Strategic Committee meeting took place in 2022 as part of a single session, which Catherine Leblanc was unable to attend, due to schedule constraints.

# **Catherine Pariset**

A. 32

Born 22/08/1953

overseeing the Insurance and Banking sectors.

# Member of the Board of Directors of PSA Finance, Generali Vie and Generali IA

	Nationa Addres 19 rue ( 75015	Ginoux	First appointed: co-opted by the Board of Di of 14/12/2016, and ratified of 23/05/2017 Term expires: 2023 AGM <sup>(a)</sup> Chairwoman – Audit C First appointed: Board of Directors meeting Member – Risk Committe And US Risk Committe First appointed: Board of Di of 14/12/2016 Member – Strategic Co First appointed: Board of Directors meeting	in sec in sec at the AGM oommittee of 14/12/2016 ctee e rectors meeting ommittee	to the skills mapping tion [2.2.1.1. C]
Attendance ra on governance be in 2022		Board of Directors 100%	Audit Committee 100%	Risk Committee and US Risk Committee 100%	Strategic Committee 100%
Dauphine, Catherin consulting, and was 1990 to 2015. Cath global audit of AX Compagnie des Alp	e Parise a partne nerine Pa (A, Sano pes and wC Boa	anagement from the University et spent thirty-five years in er at PricewaterhouseCoopers (f ariset was the partner in char fi, Crédit Agricole, Caisse de Generali France. She also se rd for seven years, and wa d Bapking costore	audit and Director, Ch PwC) from Committee, rge of the Committee Committee s Dépôts, Director and rved as a and Genera	s held in 2022: airwoman of the Appointme member of the Audit Com of Banque PSA Finance (since member of the Special Con ali IA (since 11/03/2020) /2022)	mittee and of the Risk 22/02/2019) nmittees of Generali Vie

Independent director

**KEY ADVISORY SKILLS** 

Compliance with	stacking rules	Afep-Medef Code Compliant	French Monetary and Financial Code Compliant
	c	Offices held in previous fiscal years	
2018 2019 2020			2021

(a) 2023 AGM called to approve the financial statements for the fiscal year ended 31/12/2022.

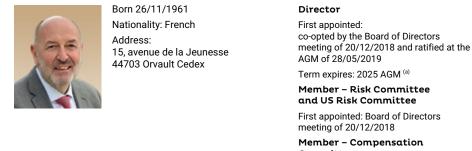
**KEY ADVISORY SKILLS** 

in section [2.2.1.1. C]

• Refer to the skills mapping

# **Christophe Pinault**

Chairman of the Management Board of Caisse d'Epargne et de Prévoyance Bretagne Pays de Loire



Committee

First appointed: Board of Directors meeting of 20/12/2018

#### Member – Strategic Committee

First appointed: Board of Directors meeting of 20/12/2018

Attendance rate	Board	Risk Committee	Compensation	Strategic
on governance bodies	of Directors	and US Risk Committee	Committee	Committee
in 2022	67%	67%	75%	100%
IN 2022	07,8	07.8	75%	100%

A graduate of ISC Paris Business School, ITB (Institut Technique Bancaire) and ICG IFG (Institut Français de Gestion), Christophe Pinault began his career in 1984 at Banque Populaire Anjou-Vendée before moving to Crédit Agricole de la Mayenne and Crédit Mutuel Anjou.

In 2002, he joined Caisse d'Epargne des Pays de la Loire as Head of the Network, then member of the Management Board in charge of Development. He then joined Crédit Foncier in 2007 as Deputy Chief Executive Officer in charge of Development. In 2013, he was appointed Chairman of the Management Board of Caisse d'Epargne Côte d'Azur.

He has been Chairman of the Management Board of Caisse d'Epargne et de Prévoyance Bretagne Pays de Loire since April 24, 2018, reappointed on February 25, 2022 for a term of 5 years.

# Other offices held in 2022:

# Within Groupe BPCE

- Chairman of the Management Board of Caisse d'Epargne Bretagne Pays de Loire CEBPL (since 24/04/2018 – Reappointed on 25/02/2022)
- Chairman of the Supervisory Board of: Batiroc Bretagne-Pays de Loire (*since 04/05/2018*), Sodero Gestion SAS (*since 04/05/2018*)
- Chairman of the Board of Directors of Sodero Participations SAS (since 04/05/2018), Fonds de Dotation Caisse d'Epargne Bretagne Pays de Loire (since 06/07/2020)
- Permanent Representative of CEBPL, Director of GIE IT-CE (since 14/05/2018) and of Groupe Habitat en Région (since 22/04/2021)
- Director of FNCE (since 27/04/2018)
- Director of Turbo (since 18/07/2019) and Chairman of the Board of Directors (since 10/05/2022)
- Member of the Board and Treasurer of the Belem Foundation (since 02/07/2015)

# Outside Groupe BPCE

Chairman of comité régional des banques FBF Pays de la Loire (since 02/06/2022)

Compliance with stacking rules		Afep-Medef Code Compliant	French Monetary and Financial Code Compliant		
Offices held in previous fiscal years					
2018	2019	2020	2021		
<ul> <li>Chairman of the Management Board of Caisse d'Epargne et de Prévoyance Côte d'Azur CECAZ (from 01/07/2013 to 26/04/2018)</li> <li>Permanent Representative of CECAZ, Director of ERILIA (from 03/06/2016 to 26/04/2018)</li> <li>Member of the Board of GIE Caisse d'Epargne Syndication Risque (from 22/05/2014 to 26/04/2018)</li> <li>Director of BPCE Assurances (since 12/06/2007) and member of the Audit and Risk Committee (since 05/12/2017)</li> <li>Director of Natixis Investment Managers (since 21/05/2013) and member of the Audit and Accounts Committee (since 12/12/2017) then Chairman of the Audit and Accounts Committee (since 11/09/2018)</li> <li>Member of the Board of IXION (from 29/03/2018 to 12/11/2018)</li> <li>Permanent Representative of CEBPL, non-voting member of ERILIA (from 14/05/2018 to 12/11/2018)</li> <li>Chairman of the Supervisory Board of CE Développement SAS (since 13/12/2016)</li> <li>Member of the Supervisory Board of Seventure Partners (since 29/09/2016)</li> <li>Member of the Supervisory Board of Alliance Entreprendre SAS (since 29/09/2016)</li> <li>Member of the Supervisory Board of Alliance Entreprendre SAS (since 08/11/2016), then Chairman</li> </ul>		<ul> <li>▶ (until 02/07/</li> <li>▶ (until 09/12/</li> <li>▶ (until 03/12/</li> <li>▶ (until 16/12/</li> <li>▶ (until 16/12/</li> <li>▶ (until 17/11/</li> </ul>	2020) 2020) 2020)		
(since 14/06/2017)		► (until 15/12/	(2020)		

(a) 2025 AGM called to approve the financial statements for the fiscal year ending 31/12/2024.

**KEY ADVISORY SKILLS** 

 Refer to the skills mapping in section [2.2.1.1. C]

# Laurent Roubin

# Chairman of the Management Board of Caisse d'Epargne Hauts de France



Born 02/11/1969 Nationality: French Address: 135 Pont de Flandres 59777 Euralille

#### Director

First appointed: co-opted by the Board of Directors meeting of 22/09/2021 and ratified at the AGM of 22/03/2022 Term expires: 2024 AGM <sup>(a)</sup>

# Member – Risk Committee

and US Risk Committee First appointed: Board of Directors

meeting of 22/09/2021 Member – Appointments

#### Committee

First appointed: Board of Directors meeting of 22/09/2021

## Member – Strategic Committee

First appointed: Board of Directors meeting of 22/09/2021

Attendance rate	Board	Risk Committee	Appointments	Strategic
on governance bodies	of Directors	and US Risk Committee	Committee	Committee
in 2022	89%	92%	100%	100%

Laurent Roubin is a graduate of the École Centrale Paris and the University of Stanford (Executive Program). He holds a DESS from the University of Paris-Dauphine.

He began his career in 1992 at the Compagnie Bancaire Group holding company, then in the Risk division of Cetelem Spain (BNP PARIBAS Group). In 1996, he joined PriceWaterhouseCoopers Management, and in 2020 the Banking and Financial Institutions Department.

In 2002, he was appointed to the Management Board of the Caisse d'Epargne du Pas-de-Calais, in charge of finance and risks.

In 2005, he joined Ixis Asset Management and became Head of Operations at Natixis Asset Management.

He joined Caisse Nationale des Caisses d'Epargne in 2008 to become Head of Business Development for the Caisses d'Epargne at BPCE. In 2011, he was appointed Chairman of the Management Board of Caisse d'Epargne de Picardie. In 2016, he became a member of the Groupe BPCE Management Board, Chief Executive Officer in charge of Retail Banking and Insurance.

Since 2018, Laurent Roubin has been Chairman of the Management Board of Caisse d'Epargne Hauts de France.

# Other offices held in 2022:

# Within Groupe BPCE

- Chairman of the Management Board of Caisse d'Epargne Hauts de France (since 19/10/2018)
- Chairman of the Board of Directors of SIA Habitat (*since 12/11/2018*) and Chairman of the Compensation Committee (*since 12/12/2018*)
- Vice-Chairman and member of the Board of Directors of FNCE (since 05/05/2021)
- Member of the Supervisory Board of Société Immobilière Grand Hainaut (SIGH) (*since* 12/11/2018), then Chairman of the Supervisory Board (*since* 14/06/2019) and Chairman of the Compensation Committee (*since* 14/06/2019)
- Permanent Representative of CEHDF, member of the Board of Directors of SAS Groupe Habitat en Région (since 22/04/2021) and member of the Compensation Committee (since 27/07/2021)
- Permanent Representative of CEHDF, member of the Board of Directors of IT-CE (since 01/01/2022)
- Permanent Representative of CEHDF, member of the Board of Directors of Groupe IRD (since 01/01/2022)
- Permanent Representative of CEHDF, Managing Director of SNC Écureuil 5 rue Masseran (since 05/05/2021)

#### Outside Groupe BPCE

- Permanent Representative of CEHDF, member of the Supervisory Board of Euratechnologies (from 29/01/2019 to 30/06/2022)
- Permanent Representative of CEHDF, Treasurer of the Fondation des Possibles – Fondation d'Entreprise (from 12/11/2018 to 06/03/2022)

2

Compliance with stacking rul	es	Afep-Medef Code Compliant	French Monetary and Financial Code Compliant				
Offices held in previous fiscal years							
2018	2019	2020	2021				
<ul> <li>Member of the BPCE Management Board (from 17/05/2016 to 01/11/2018)</li> <li>Chairman of the Board of Directors of Banque Palatine (from 24/05/2016 to 19/11/2018)</li> <li>Director of Crédit Foncier (from 26/07/2016 to 01/11/2018)</li> <li>Permanent Representative of BPCE, non-voting member of Erilia (from 2016 to 31/10/2018)</li> <li>Member of the Supervisory Board of Fidor Bank (since 23/03/2017)</li> <li>Permanent Representative of BPCE, Director of: Natixis Investment Managers (from 11/06/2018 to 01/11/2018)</li> <li>Chairman of the Comité Régional FBF des Hauts-de-France (since 12/11/2018)</li> <li>Chairman of the Board of Directors of BPCE International et Outre-Mer (since 25/05/2016)</li> <li>Director of Fondation d'Entreprise Caisse d'Eparque Hauts de France</li> </ul>	► (until 22/0	7/2019)	► (until 30/06/2021) ► (until 16/12/2021)				
(since 12/11/2018)			► (until 17/05/2021)				
	<ul> <li>Director of (since 22/</li> </ul>		► (until 20/10/2021)				
<ul> <li>Permanent Representative of CEHDF, Director of: BPCE IT (since 12/11/2018)</li> </ul>			► (until 25/06/2021)				

(a) 2024 AGM called to approve the financial statements for the fiscal year ending 31/12/2023.

 KEY ADVISORY SKILLS
 Refer to the skills mapping in section [2.2.1.1. C]

# Diane de Saint Victor

# Member of the Board of Directors of C&A, Imperial Brands and Transocean



Born 20/02/1955 Nationality: French Address: Baarerstrasse 63 6300 Zug Switzerland

## Independent director

First appointed: co-opted by the Board of Directors meeting of 04/04/2019 and ratified at the AGM of 28/05/2019 Term expires: 2025 AGM <sup>(a)</sup>

# Chairwoman – Appointments Committee

First appointed: Board of Directors meeting of 04/04/2019

# Member - Compensation

Committee

First appointed: Board of Directors meeting of 04/04/2019

#### Member – Strategic Committee

First appointed: Board of Directors meeting of 04/04/2019

Attendance rate on governance bodies	Board of Directors 100%	Appointments Committee 100%	Compensation Committee 100%	Strategic Committee 100%
in 2022	100%	100%	100%	100%

A lawyer by training with an advanced degree in corporate law and another in international law, Diane de Saint Victor started her career as a lawyer in 1977 before joining Thales in 1987 as a legal counsel. From 1988 to 1993, she was a legal counsel at General Electric in the Healthcare division, and then in internationally division in France and the United States.

In 1993, she joined Honeywell where, for 10 years, she served as General Counsel for Europe, then International and Vice-Chairwoman for Public Affairs Europe in departments in both France and Belgium. From 2004 to 2006, she was Senior Vice-Chairwoman and General

Counsel of EADS (Airbus) in France. From 2007 until the end of March 2020, she was General Counsel & Company Secretary of ABB. From April 2020 until the end of November 2020, she was Company Secretary of ABB.

She became a member of the Board of Directors of Transocean (since May 2020), C&A (since October 2021) and Imperial Brands (since November 2021).

- Member of the Board of Directors, member of the Audit Committee and of the Health, Safety, Environmental & Sustainability Committee (since 07/05/2020) at Transocean <sup>(1)</sup>
- Member of the Board of Directors of C&A (since 14/10/2021), member of the Compensation Committee (since 14/10/2021) and member of the Audit Committee (since 19/10/2022)
- Member of the Board of Directors of Imperial Brands (*since* 15/11/2021) and member of the Compensation Committee and the People & Governance Committee (*since* 15/11/2021)

Compliance with stacking rules		Afep-Medef Co Compliant	de	French Monetary and Financial Code Compliant	
Offices held in previous fiscal years					
2018	2019		2020	2021	
<ul> <li>ABB General Counsel &amp; Company Secretary (since 2007) then Company</li> </ul>			► (until 31/03/2	2020)	
Secretary of ABB Company Secretary and member of the Executive Committee			<ul> <li>(until Novem)</li> </ul>	ber 2020)	
of ABB Ltd <sup>(i)</sup> ( <i>since 2007</i> ) Vice Chair of the Board of Directors of ABB Asea Brown Boveri I td	► (until 11/	12/2019)			
<ul> <li>(since 2007)</li> <li>Member of the Board of Directors of the US Chamber of Commerce</li> </ul>	<ul><li>(until 31)</li></ul>	12/2019)			
in France ( <i>since</i> 2017)	member Stakehol and the C Committ (since 13 Member	12/2019) of the Board of Directors, of the Audit Committee, the Jers' Relations Committee corporate social responsibility ee of ABB India Ltd <sup>(1)</sup> /11/2019) of the Board of Directors, nan of the Compensation	► (until 31/07/:	2020)	
	Committ Committ	ee and member of the Audit ee of Altran Technologies /05/2019)	► (until 21/04/2	2020)	

(a) 2025 AGM called to approve the financial statements for the fiscal year ending 31/12/2024. It is specified that Diane de Saint Victor resigned from her

directorship with effect from the end of the Board of Directors' meeting of February 8, 2023.

(1) Listed company.

2

# Valérie Savani

(since December 15, 2022)

Chairwoman of the Steering & Supervisory Board of Caisse d'Epargne Loire-Centre



Born 06/05/1969 Nationality: French Business address: 12, rue de Maison-Rouge 45146 Saint-Jean-de-la-Ruelle

# Director

 KEY ADVISORY SKILLS
 Refer to the skills mapping in section [2.2.1.1. C]

First appointed: co-opted by the Board of Directors meeting of 15/12/2022

Term expires: 2023 AGM (a)

#### Member – Appointments Committee

First appointed: Board of Directors meeting of 15/12/2022

#### Member – Audit Committee

First appointed: Board of Directors meeting of 15/12/2022

#### Member – Strategic Committee

First appointed: Board of Directors meeting

of 15/12/2022

Attendance rateBoardAppointmentsAuditStrategicon governance bodiesof DirectorsCommitteeCommitteeCommittee		 	
in 2022 N/A N/A N/A N/A	on governance bodies	 	 

A graduate of the University of Paris II Panthéon – Assas and holder of a CAPES in Economic and Social Sciences, Valérie Savani began her career in 1995 as a Professor of Economic and Social Sciences. In 2000, she became an assessor at the Juvenile Court of Bourges, a position she still holds today. At the same time, she was appointed municipal councilor of the city of Saint Doulchard from 2001 to 2007.

She then became a partner in a first real estate SCI in 2014, then a second real estate SCI in 2018.

In 2015, Valérie SAVANI joined Groupe BPCE. In January 2015, she became Vice-Chairwoman of Société Locale d'Epargne Bourges et Boischaut, a company affiliated with Caisse d'Epargne Loire-Centre. In April 2015, she was appointed member of the Steering &

Supervisory Board of Caisse d'Epargne Loire-Centre. Since April 21, 2021, Valérie Savani has been Chairwoman.

#### Other offices held in 2022:

# Within Groupe BPCE

- Member (since 16/04/2015), then Chairwoman (since 21/04/2021) of the Steering & Supervisory Board of Caisse d'Epargne Loire-Centre, Chairwoman of the Appointment Committee and member of the Compensation Committee (since 21/04/2021), member of the Audit Committee and the Risk Committee (since 30/06/2015)
- Vice-Chairwoman of the Board of Directors of SLE Bourges et Boischaut (since 01/01/2015)
- Member of the Board of Directors of: FNCE (since 21/04/2021), CE Holding Participations (since 19/05/2021), Fondation d'entreprise Caisse d'Epargne Loire-Centre (since 25/06/2021), BPCE Payments (since 01/03/2022)

## Outside Groupe BPCE

- Professor of economic and social sciences at the Education Nationale (since 1995)
- Assessor at the Juvenile Court of Bourges (since January 2000)
- Co-Managing Director of SCI Kerbeler (since 2022)

Compliance with stacking rules		Afep-Medef Code Compliant	French Monetary and Financial Code Compliant		
Offices held in previous fiscal years					
2018	2019	2020	2021		

(a) 2023 AGM called to approve the financial statements for the fiscal year ended 31/12/2022.

**KEY ADVISORY SKILLS** 

 Refer to the skills mapping in section [2.2.1.1. C]

# Laurent Seyer

# Chairman of Ellesse



Born 16/02/1965 Nationality: French Address: 38 quater rue de Tourville 78100 Saint-Germain-en-Laye

# Independent director

First appointed: co-opted by the Board of Directors meeting of 13/12/2021 Term expires: 2026 AGM <sup>(a)</sup>

Chairman – Risk Committee and US Risk Committee

First appointed: Board of Directors meeting of 13/12/2021

Member – Audit Committee

First appointed: Board of Directors meeting of 13/12/2021

Member – ESR Committee

First appointed: Board of Directors meeting of 13/12/2021

# Member – Strategic Committee

First appointed: Board of Directors meeting of 13/12/2021

Attendance rate on governance bodies in 2022	Board Audit Risk Committee of Directors 100% 100% Committee 100% 100% Committee 100%			ESR Committee 100%	Strategic Committee 100%			
<ul> <li>Laurent Seyer spent 24 years at Société Générale where he held various management positions in the General Inspection, mergers &amp; acquisitions and equity derivatives. He was Chief Executive Officer of Lyxor Asset Management from 2006 to 2012.</li> <li>He then joined AXA Investment Managers LLC in Paris as a member of the Management Board, first as Global Head of Multi Asset Client Solutions and subsequently Global Head of Client Group.</li> <li>In 2014, he joined MSCI Inc. in London as Global Head of Client Coverage before becoming Chief Client Officer and Chief Operating Officer until 2020.</li> </ul>								
Compliance with sta	icking rules	Afep-Medef Code French Monetary and Financial Compliant Compliant						

		compliant	compitant			
Offices held in previous fiscal years						
2018 2019 2020 2021						

(a) 2026 AGM called to approve the financial statements for the fiscal year ending 31/12/2025.



# Nicolas de Tavernost

Chairman of the Groupe M6 Management Board

Born 22/08/1950



Nationality: French Address: 89, Avenue Charles de Gaulle 92575 Neuilly sur Seine Cedex

#### Independent director First appointed: AGM of 31/07/2013

AGM of 31/07/2013 Term expires: 2025 AGM <sup>(a)</sup> Chairman – Compensation

Committee First appointed: Board of Directors

meeting of 06/08/2013 Member – Appointments

**Committee** First appointed: Board of Directors

meeting of 17/12/2014

# Member – Strategic Committee

First appointed: Board of Directors meeting of 06/08/2013

Attendance rate on governance bodies	Board of Directors 100%	Appointments Committee 80%	Compensation Committee 100%	Strategic Committee O <sup>(1)</sup> %
in 2022	100 /8	80%	100 %	0.178

A graduate of Sciences Po Bordeaux and holding a post-graduate degree (DES) in public law, Nicolas de Tavernost began his career in 1975 with the cabinet of Norbert Ségard, Secretary of State for Foreign Trade, then moved to the French Post and Telecommunications Services. In 1986, he took over as Head of Audiovisual Operations at Lyonnaise des Eaux, during which time he oversaw the plans to create M6.

In 1987, he was appointed Deputy Chief Executive Officer of Métropole Télévision M6, where he has served as Chairman of the Management Board since 2000.

#### Other offices held in 2022:

#### Within RTL Group

- Chairman of the Management Board <sup>(b)</sup> of Groupe M6 (since May 2000)
- Chairman and member of the Board of Société Nouvelle de Distribution (*since June 2019*)

**KEY ADVISORY SKILLS** 

in section 2.2.1.1. C

Refer to the skills mapping

- Member of the Board of Groupe M6 Fondation d'Entreprise (since 2018)
- Permanent Representative of M6 Publicité, Director of: M6 Diffusion S.A. (since 2013), M6 Editions S.A., M6 Événements S.A. (since 15/03/2012)
- Permanent Representative of Métropole Télévision, Director of: Extension TV SAS, C. Productions S.A. (since 21/10/2012), Société d'Exploitation Radio Chic – SERC S.A. (since 02/10/2017), Société de Développement de Radio diffusion – SODERA S.A. (since 02/10/2017)
- Permanent Representative of Métropole Télévision, Chairman of: M6 Publicité S.A. (since 2001), Immobilière M6 SAS (since 2001), M6 Interactions SAS (since 2001), M6 Foot SAS (since 2001), M6 Distribution Digitale SAS (since 2019)
- Permanent Representative of C. Productions S.A., member of the Board of M6 Films S.A. (since 01/01/2015)
- Permanent Representative of Métropole Télévision, Managing Director of SCI 107 avenue Charles-de-Gaulle (since 2001)
- Representative of RTL Group, member of the Supervisory Board and Vice-Chairman of the Compensation Committee of Atresmedia 1 (since 29/10/2003)

#### Outside RTL Group

- Director of GL Events S.A. (since May 2008)
- Volunteer Director of the RAISE endowment fund (from 22/11/2013 to 19/07/2022)
- Chairman of the Association des Chaînes Privées (since December 2020)

<sup>(1)</sup> It should be noted that the Strategic Committee meeting took place in 2022 as part of a single session, which Nicolas de Tavernost was unable to attend, due to schedule constraints.

2

Natixis governance at February 8, 2023

Compliance with stacking rule	s Afep-Medef Co Compliant		French Monetary and Financial Code Compliant			
Offices held in previous fiscal years						
018	2019	2020	2021			
Member of the Association Football Club des Girondins de Bordeaux (from 2001 to 06/11/2018) Permanent Representative of Métropole Télévision, Director of: SASP Football Club des Girondins de Bordeaux (from 2012 to 06/11/2018) Permanent Representative of Métropole Télévision, Director						
of: Société Nouvelle de Distribution S.A. (since June 2011) Permanent Representative of Mátraneta Tálávian Chairman of	► (until 27/06/2019)					
Métropole Télévision, Chairman of: M6 Digital Services ( <i>since June 2011</i> ) Permanent Representative of Métropole Télévision, Chairman of: SNC Cataloque MC SAS	► (until 01/02/2019)					
(since 22/07/2016) Member (since 18/12/2002), then Chairman of the Supervisory Board (since 02/10/2017) of Ediradio S.A. (RTL/RTL2/FUN RADIO) (until 30/04/2018) Member of the Board of Directors of RTL France Radio	► (until 20/06/2019)					
(from 02/10/2017 to 28/06/2018) Permanent Representative of Métropole Télévision, Director of: IP France S.A. (from 02/10/2017 to 31/05/2018)						
Permanent Representative of Métropole Télévision, Director of: IP Régions S.A. (from 02/10/2017 to 31/05/2018)						
Permanent Representative of Métropole Télévision, Chairman of: SNC Audiovisuel FF SAS	(					
(since 20/07/2017) Permanent Representative of Métropole Télévision, Chairman	▶ (until 20/06/2019)					
of: M6 Bordeaux SAS (since 2001) Permanent Representative of Métropole Télévision, Chairman		► (until 31/12/202	20)			
of: M6 Hosting (since 09/07/2018) Permanent Representative of M6 Publicité, Director of: Home Shopping	► (until 01/02/2019)					
Service S.A. (since 2013)	<ul> <li>Member of the Supervisory Board of Salto Gestion (since 16/09/2019)</li> </ul>	<ul><li>(until 01/10/202</li></ul>	20) ► (until 10/03/2021)			
Permanent Representative of Métropole Télévision, Director						
of: Médiamétrie ( <i>since 22/11/2017</i> ) Volunteer member of the Board of the Polygone SA endowment fund			► (until 27/04/2021)			
(since 02/03/2013) Chairman of Sortir de prison intégrer l'entreprise (SPILE), a non-profit under French law 1901, in his quality of			► (until 31/12/2021)			
Chairman of the Groupe M6 Management Board (since April 2013)			► (until 31/12/2021)			

# Henri Proglio

Chairman of Henri Proglio Consulting SAS

Nationality: French Address: 9 avenue Mercier 75008 Paris		ch First appo Board of and ratific Term exp Member Commit First appo Board of	Directors meeting of 04/04/2019 ed at the AGM of 28/05/2019 ires: 2023 AGM <sup>(a)</sup> r – <b>Compensation</b>	<ul> <li>KEY ADVISORY SKILLS</li> <li>A nationally and internationally recognized industrialist</li> <li>Expertise in managing large corporations</li> <li>Extensive knowledge of strategic issues</li> </ul>
Attendan on governan in 20	ce bodies		Dinted (as a non-voting member): Directors meeting of 04/04/2019 Compensation Committee 25%	Strategic Committee 0 <sup>(1)</sup> %
Générale des Eaux various positions i Chairman and C specializing in was Vivendi Environner Chairman and Chie In 2005, he was als graduate school, H From 2009 to Nov	Group (now Veolia n Senior Managen hief Executive O te management an nent (Veolia Enviro f Executive Officer so appointed Chairi EC. rember 22, 2014, F	Jio began his career in 1972 at a Environnement), where he held hent. In 1990, he was appointed fficer of CGEA, a subsidiary d transport. In 2000, he chairs at onnement), and become in 2003 man of the School Council of his lenri Proglio was Chairman and e 2015, he has been Honorary	Russia (from 2014 to July 20.	<b>o</b> (

Compliance with s	tacking rules	Afep-Medef Code Compliant	French Monetary and Financial Code Compliant
	Off	ices held in previous fiscal years	
2018	2019	2020	2021

(a) 2023 AGM called to approve the financial statements for the fiscal year ended 31/12/2022.

(b) Listed company.

Chairman of EDF.

(1) It should be noted that the Strategic Committee meeting took place in 2022 as part of a single session, which Henri Proglio was unable to attend, due to schedule constraints.

# Exiting director in 2022

# Laurent Mignon

(until December 2, 2022) Chairman of the BPCE Management Board



Born 28/12/1963 Nationality: French Address: 50 avenue Pierre Mendès-France, 75201 Paris Cedex 13

#### Chairman of the Board of Directors

First appointed: co-opted as a Director and appointed Chairman of the Board by the Board of Directors meeting of 01/06/2018 and ratified at the AGM of 28/05/2019 Term expires: 2023 AGM <sup>(a)</sup>

# Member – Strategic Committee

#### First appointed: Board of Directors meeting

of 01/06/2018

Attendance rate	Board	Strategic
on governance bodies	of Directors	Committee
in 2022	100%	100%

A graduate of the HEC business school and Stanford Executive Program, Laurent Mignon worked in several divisions of Banque Indosuez over more than 10 years, including positions on the trading floor and in investment banking. In 1996, he joined Banque Schroders in London, then AGF as Chief Financial Officer in 1997. He was appointed to the AGF Executive Committee in 1998, then became Deputy Chief Executive Officer in charge of Banque AGF, AGF Asset Management and AGF Immobilier in 2002. He became Chief Executive Officer in charge of the Life Insurance and Financial Services and Credit Insurance divisions in 2003, before his appointment as Chief Executive Officer and Chairman of the Executive Committee in 2006. From September 2007 to May 2009, he was Managing Director at Oddo et Cie, alongside Philippe Oddo.

From May 2009 to May 2018, Laurent Mignon was Chief Executive Officer of Natixis. He has been a member of the BPCE Management Board since August 6, 2013.

Laurent Mignon was Chairman of the Management Board of BPCE from June 1, 2018 to December 2, 2022. He has been Chairman of the Management Board of Wendel since December 3, 2022.

# Other offices held in 2022:

#### Within Groupe BPCE

- Member of the Management Board (since 06/08/2013) and Chairman of the Management Board (from 01/06/2018 to 02/12/2022) of BPCE
- Chairman of CE Holding Participations (since 06/06/2018)

# Outside Groupe BPCE

- Chairman of the Management Board: Wendel (since 03/12/2022)
- Chairman of the Association Française Bancaire (French Banking Association) (from 01/09/2021 to 01/09/2022)
- Chairman of the Fédération Bancaire Française (French Banking Federation) (from 01/09/2022 to 03/12/2022)
- Member of the Executive Committee of the Fédération Bancaire Française (French Banking Federation) (from 01/09/2019 to 03/12/2022)
- Director of: Arkema <sup>(1)</sup> (since 27/10/2009), AROP (Association pour le Rayonnement de l'Opéra National de Paris) (since 10/12/2015), CNP Assurances <sup>(1)</sup> (from 01/06/2018 to 04/12/2022)
- Non-voting member of ODDO BHF SCA (since 29/03/2019) and FIMALAC (from 16/04/2019 to 08/12/2022)

Compliance with stacking rule		Medef Code mpliant	French Monetary and Financial Code Compliant			
	Offices held ir	ı previous fiscal years				
2018 2019 2020 2021						
<ul> <li>Chief Executive Officer of Natixis (from May 2009 to 31/05/2018)</li> <li>Chairman of the Board of Directors of: Natixis Investment Managers (from 01/09/2010 to 01/06/2018)</li> <li>Chairman of the Board of Directors of Coface S.A. <sup>(1)</sup> (from 22/11/2012 to 15/06/2018)</li> <li>Director of Peter J. Solomon Company LP (from 08/06/2016 to 30/05/2018)</li> <li>Director of Peter J. Solomon GP, LLC (from 15/12/2017 to 30/05/2018)</li> <li>Chairman of the Board of Directors of Natixis Assurances (from 23/03/2017 to 07/06/2018)</li> <li>Vice-Chairman of the Fédération Bancaire Française (French Banking Federation) (from 01/06/2018 to 31/08/2018)</li> <li>Chairman of the Fédération Bancaire Française (since 01/09/2018)</li> <li>Chairman of the Board of Directors of Crédit Foncier (since 17/05/2018)</li> <li>Chairman of the Association Française des Établissements de Crédit et des Entreprises d'Investissement (since 01/09/2018)</li> <li>Director of Sopassure (since 18/06/2018)</li> </ul>	<ul> <li>▶ (until 31/08/2019)</li> <li>▶ (until 31/07/2019)</li> <li>▶ (until 31/08/2019)</li> </ul>	► (until 02/02	2/2020)			

(a) 2023 AGM called to approve the financial statements for the fiscal year ended 31/12/2022.

Listed company

2



# Exiting director in 2022

# **Didier Dousset**

(until October 27, 2022)

Chairman of the Steering & Supervisory Board of Caisse d'Epargne et de Prévoyance Île-de-France



Born 07/06/1955 Nationality: French Address: 12 allée du Clos Saint-Pierre 94429 Le Plessis-Trévise

## Director

First appointed: co-opted by the Board of Directors meeting of 10/02/2022 Term expires: 2023 AGM <sup>(a)</sup>

# Member – Appointments

Committee

First appointed: Board of Directors meeting of 10/02/2022

# Member – Audit Committee

First appointed: Board of Directors

# meeting of 10/02/2022

Member – Strategic Committee

First appointed: Board of Directors meeting of 10/02/2022

Attendance rate	Board	Appointments	Audit	Strategic
on governance bodies	of Directors	Committee	Committee	Committee
in 2022	100%	100%	100%	100%

Didier Dousset began his career in 1978 as a project manager in the office of the mayor of Saint-Maur-des-Fossés. In 1983, he became Director of the Local Authorities Office at the town hall of Plessis-Trévise, then Deputy Mayor of Villiers-sur-Marne (1995-2008). From 2003 to 2008, he was elected General Councilor of the Val-de-Marne department.

From 2014 to 2016, he served as Vice-Chairman of the Haut-Val-de-Marne urban community. From 2015 to 2017, he was appointed Chairman of the *Agence Régionale de l'Environnement et des Nouvelles Énergies* (ARENE) and served as Chairman of the Mouvement Démocrate du Val-de-Marne (MoDem) from 2014 to 2020.

Since April 28, 2021, Didier Dousset has been Chairman of the Steering & Supervisory Board of Caisse d'Epargne et de Prévoyance Île-de-France.

# Other offices held in 2022:

#### Within Groupe BPCE

- Member (since 14/12/2020), then Chairman of the Steering & Supervisory Board of Caisse d'Epargne Île-de-France, Chairman of the Compensation Committee and member of the Audit Committee and the Risk Committee (since 28/04/2021)
- Member (since 30/01/2009), then Chairman of the Board of Directors of Société Locale d'Épargne Val-de-Marne (since 16/06/2017)

# Outside Groupe BPCE

- Regional Councilor in charge of the energy transition for Grand Paris Sud Est Avenir (*since 23/03/2016*)
- Metropolitan Councilor for Métropole du Grand Paris (since 11/03/2016)
- Mayor of Plessis-Trévise (since 14/03/2014)

Compliance with stacking rules	Afep-Medef Code Compliant	French Monetary and Financial Code Compliant
	Offices held in previous fiscal years	
2018 2019	2020	2021
<ul> <li>Chairman of the Mouvement Démocrate (MoDem) of Val-de-Marne (since November 2014)</li> <li>Regional Councillor of Île-de-France (since 2015)</li> <li>Member of the Board of Directors of Île-de-France Mobilités (formerly STIF) and Université Paris-Est Créteil (UPEC) (since 2016)</li> <li>Chairman of the Management Board of Agence Régionale de l'Énergie et du Climat (AREC) (since 2017)</li> <li>Chairman of the Commission de l'Environnement et de l'Aménagement du Territoire (since 2017)</li> </ul>	► (until Novem	ber 13, 2020) ► (until 27/06/2021) ► (until 27/06/2021) ► (until 27/06/2021) ► (until 27/06/2021)

(a) 2023 AGM called to approve the financial statements for the fiscal year ended 31/12/2022.

# 2.2 Management and oversight of corporate governance

# 2.2.1 The Board of Directors

# 2.2.1.1 Composition and organization of the Board of Directors

# As of February 8, 2023, the date on which the Board approved its corporate governance report, the Board of Directors of Natixis had 15 directors. It is composed as follows:

- two members from BPCE, namely Nicolas Namias and BPCE itself, represented by Catherine Halberstadt;
- four members from Banques Populaires, namely Sylvie Garcelon, Dominique Garnier, Philippe Hourdain and Catherine Leblanc;
- four members from the Caisses d'Epargne, namely Dominique Duband, Christophe Pinault, Laurent Roubin and Valérie Savani<sup>(1)</sup>; and
- five independent members, namely Anne Lalou, Catherine Pariset, Diane de Saint Victor, Laurent Seyer and Nicolas de Tavernost.

In accordance with Article L.225-27-1 of the French Commercial Code, the Board of Directors of Natixis does not have a director representing the employees or a director representing the employee shareholders. However, two representatives of the Social and Economic Committee attend every Board of Directors' meeting in an advisory capacity.

In accordance with Article L.225-19 of the French Commercial Code, the number of directors who are over the age of 70 is limited to one third of the number of directors in office. A director of Natixis was over the age of 70 as of February 8, 2023 (see the summary table of the Board of Directors in section [2.1.2] of this chapter).

In addition, in accordance with Article 15.1 of the Afep-Medef code, the term of office of Natixis directors is four (4) years.

# A – Main changes in the composition of the Board of Directors

The main changes made to the composition of the Board of Directors in fiscal year 2022 that are likely to have a material impact on the Company's governance are as follows:

- on February 10, 2022, the Board of Directors of Natixis:
  - co-opted, with immediate effect, **Didier Dousset** as a Director to replace Daniel de Beaurepaire, who resigned, for the remainder of the latter's term of office, i.e. until the General Shareholders' Meeting of Natixis called in 2023 to approve the financial statements for the fiscal year ended December 31, 2022, and appointed him as a member of the Audit Committee and of the Appointments Committee. Didier Dousset is also an ex-officio member of the Strategic Committee;
- on March 22, 2022, the Combined General Shareholders' Meeting of Natixis:
  - ratified the co-opting of **Dominique Garnier** as Director at the Board of Directors' Meeting of May 28, 2021, to replace Alain Condaminas, who resigned, for the remainder of his term of office, i.e. until the end of the General Shareholders' Meeting called in 2024 to approve the financial statements for the fiscal year ending December 31, 2023,

- ratified the co-opting of Laurent Roubin as Director at the Board of Directors' Meeting of September 22, 2021, to replace Nicole Etchegoïnberry, who resigned, for the remainder of her term of office, i.e. until the end of the General Shareholders' Meeting called in 2024 to approve the financial statements for the fiscal year ending December 31, 2023,
- ratified the co-opting of Laurent Seyer as Director at the Board of Directors' Meeting of December 13, 2021, to replace Bernard Oppetit, who resigned, for the remainder of his term of office, i.e. until the end of the General Shareholders' Meeting called in 2022 to approve the financial statements for the fiscal year ended December 31, 2021,
- ratified the co-opting of **Didier Dousset** as Director at the Board of Directors' Meeting of February 10, 2022, to replace Daniel de Beaurepaire, who resigned, for the remainder of his term of office, i.e. until the end of the General Shareholders' Meeting called in 2023 to approve the financial statements for the fiscal year ended December 31, 2022;
- on May 24, 2022, the Ordinary General Shareholders' Meeting of Natixis:
  - reappointed **Dominique Duband** as Director for a term of four (4) years, terminating at the end of the General Shareholders' Meeting called in 2026 to approve the financial statements for the fiscal year ending December 31, 2025,
  - reappointed Philippe Hourdain as Director for a term of four (4) years, terminating at the end of the General Shareholders' Meeting called in 2026 to approve the financial statements for the fiscal year ending December 31, 2025,
  - reappointed Anne Lalou as Director for a term of four (4) years, terminating at the end of the General Shareholders' Meeting called in 2026 to approve the financial statements for the fiscal year ending December 31, 2025,
  - reappointed Laurent Seyer as Director for a term of four (4) years, terminating at the end of the General Shareholders' Meeting called in 2026 to approve the financial statements for the fiscal year ending December 31, 2025,
  - renewed the office as Principal Statutory Auditors of PricewaterhouseCoopers Audit for a term of six (6) years, terminating at the end of the General Shareholders' Meeting called in 2028 to approve the financial statements for the fiscal year ending December 31, 2027,
  - appointed Mazars as Principal Statutory Auditor to replace Deloitte & Associés for a term of six (6) years, terminating at the end of the General Shareholders' Meeting called in 2028 to approve the financial statements for the fiscal year ending December 31, 2027,
  - decided not to renew the mandates as Deputy Statutory Auditors of BEAS and Mr. Jean-Baptiste Deschryver;
- on December 1<sup>st</sup>, 2022, the Board of Directors of Natixis:

(1) Since December 15, 2022, position previously held by Didier Dousset.

- co-opted with effect from December 3, 2022 Nicolas Namias, as Director to replace Laurent Mignon, who resigned, for the remainder of the latter's term of office, i.e. until the General Shareholders' Meeting of Natixis called in 2023 to approve the financial statements for the fiscal year ending December 31, 2022. Nicolas Namias is an ex-officio member of the Strategic Committee,
- appointed with effect from December 3, 2022 Nicolas Namias, as Chairman of the Board of Directors, for the duration of his term of office as Director, i.e. until the General Shareholders' Meeting of Natixis called in 2023 to approve the financial statements for the fiscal year ending December 31, 2022,
- appointed Stéphanie Paix as Chief Executive Officer of Natixis for a term of four (4) years from December 3, 2022, expiring at the close of the General Shareholders' Meeting of Natixis called in 2026 to approve the financial statements for the fiscal year ending December 31, 2025. Therefore, Stéphanie Paix is Executive director of Natixis as of December 3, 2022,
- on December 15, 2022, the Board of Directors of Natixis:
  - co-opted, with immediate effect, Valérie Savani as a Director to replace Didier Dousset, who resigned, for the remainder of the latter's term of office, i.e. until the General Shareholders' Meeting of Natixis called in 2023 to approve the financial statements for the fiscal year ended December 31, 2022, and appointed her as member of the Audit Committee and of the Appointments Committee. Valérie Savani is also an ex-officio member of the Strategic Committee.

# B - Procedure for staggering terms of office

In accordance with the staggered appointments procedure initiated at the Combined General Shareholders' Meeting on May 23, 2018, the current terms of office expire as follows:

2023 AGM	Nicolas Namias, BPCE (represented by Catherine Halberstadt), Catherine Pariset, Valérie Savani, (and Henri Proglio – non-voting member)
2024 AGM	Sylvie Garcelon, Dominique Garnier, Laurent Roubin
2025 AGM	Catherine Leblanc, Christophe Pinault, Diane de Saint Victor, Nicolas de Tavernost
2026 AGM	Dominique Duband, Philippe Hourdain, Anne Lalou, Laurent Sever

## C – Diversity policy of the Board of Directors

Convinced that the quality of the Board of Directors should be assessed in the light of the complementarity of the profiles and ethics of its members, Natixis has implemented a diversity policy pursuant to Article 8.2 of the Afep-Medef code. This policy was approved, in its initial version, by the Board of Directors at its meeting of February 12, 2019 and updated on December 17, 2020 and on December 15, 2022. This diversity policy highlights the specific characteristics of Natixis' governance as well as the skills that the Board of Directors must bring together, with the suitability of the directors' profile being assessed with regard to the collective and balanced representation of skills, as illustrated by the skills map detailed below.

# Diversity policy statement

The objective of the Natixis Board of Directors' diversity policy is to ensure that members of the Board are able, at all times, to make informed, judicious and objective decisions by taking into consideration Natixis' business model, its risk appetite, its strategy and the markets in which Natixis operates, and secondly, to challenge and monitor the decisions taken by Senior Management.

In addition to the rules governing the composition of the Natixis Board of Directors, this policy describes the criteria used to ensure the diversity of the Board, in particular:

- the knowledge and qualifications needed to perform the duties of a Board Member, in particular in relation to Natixis' specific activities (solid understanding of the banking and financial sector, financial management and the accounting principles applicable to credit institutions, corporate management, risk management and internal control, corporate strategy, technologies and digital transformation, Human Resources, international development, the regulatory environment, governance, social and environmental responsibility);
- a balanced representation of women and men within the Board of Directors (with the continuity of a gender balance of at least 40%) and as regards the Chairmanship of its Special Committees;
- a balance in terms of directors' seniority with, on the one hand, the term of office of director set at four years and, on the other hand, the rule for determining independence (for independent directors, not having been a director for more than 12 years when reappointed); and
- the international outreach of the Board of Directors with regard to Natixis' activities and geographical deployment.

This policy will be applied when a new director is appointed and when the Appointments Committee and the Board of Directors perform their annual review of the Board of Directors' composition.

Accordingly, whenever a director is appointed, a "fit and proper" report outlining the candidate's experience and skills, as well as their status with respect to other offices held simultaneously, availability, integrity and conflicts of interest, accompanied by their résumé, is sent to the members of the Appointments Committee for review. The Committee then provides the Board of Directors with its opinion.

It is specified that the Appointments Committee favors the complementarity of skills and the diversity of cultures and experiences in order to have sufficiently rich and varied profiles.

# Implementation and monitoring of the diversity policy

The Board of Directors (by means of its Appointments Committee) regularly examines the best way to balance its membership and that of its Committees. To this end, the Appointments Committee assesses, at least once a year, the structure, size, membership and effectiveness of the Board with regard to the missions assigned to it and submits any useful recommendations to the Board.

# Skills and expertise of the members of the Board of Directors

As part of the review of the Board of Directors' diversity, at its meeting of December 14, 2022, the Appointments Committee examined an updated mapping of the skills and expertise of Board Members to assess the level of knowledge and expertise of each director for each area of expertise considered (including the two Natixis business lines and eleven other areas of expertise).

Analysis of this mapping revealed a great diversity and complementarity in terms of the directors' knowledge, skills and experience. In accordance with the opinion of the Appointments Committee, the Board of Directors, at its meeting of December 15, 2022:

- noted that the evaluation of the balance and diversity of knowledge, skills and experience that the Board Members have, both individually and collectively, had provided satisfactory results; and
- determined, as regard of fiscal year 2023 the qualifications deemed necessary for the duties to be performed within the Board of Directors as presented to it.

# Overall summary of the breakdown of skills of the members of the Board of Directors

Mapping of Natixis Board skills as of February 8, 2023

	CORPOS	BUSIN	ATIXIS IESSLINES	ESR / SUSTAN.	LUPMENT BLE BANK	FINANCE (INCL.)	CORPORATE MANAGEATE	RISKS REGIL	BUSINESS	INTERNAL CO	DIGITAL CONTROL	HR <sup>TECHNOLOGY</sup>	INTERNATIO	GOVERNANCT
Skills and expertise of the Board	5	6		9	14	12	12	8	12	11	3	10	7	6
	6	5		4	1	2	з	6	2	з	8	5	з	8
Skills and expertise by director														
N. Namias	•			٠	٠			٠			0			
C. Halberstadt	•	0		0	•	•		٠	•	•	0	•		0
D. Duband				•	•	0		0	0	0				0
S. Garcelon	0	0	1 [	•	٠	٠	•	٠	•	٠	0	0		0
D. Garnier	0	0	1	٠	٠	•	•	•	•	٠	0	٠	0	0
P. Hourdain			1 [	•	•		0	0	•	0	•			•
A. Lalou	•	•	1	•	•	•	•	0	•	•	•	0	•	0
C. Leblanc				0	٠	٠	٠		•				0	٠
C. Pariset	•	•			•	•	0	٠		٠		0	•	
C. Pinault	0	•	1	•	•	•	•	٠	•	٠	0	0		0
L. Roubin	0	•	1	0	٠	٠	•	•	•	٠	•	٠	•	0
D. de Saint Victor	0	0	1	•	•	0	•	0	•	٠	0	•	•	•
V. Savani			1		•	٠	0	0	0	٠		0	0	٠
L. Seyer	•	•		0	•	•		•	٠	٠	0		•	٠
N. de Tavernost	0	0	] [	•	0	٠		0	٠	0	0	٠	•	0

• Significant expertise

• Knowledge

Knowledge

## Independent directors

One third of the members of the Board of Directors are independent, in accordance with the Afep-Medef code. As of February 8, 2023, the five independent directors of Natixis are: Anne Lalou (Director of the Web School Factory and Chairwoman of the Innovation Factory), Catherine Pariset (Director of PSA Finance, Generali Vie, Generali IA and Generali Retraite), Diane de Saint Victor (Director of C&A, Imperial Brands and Transocean), Laurent Seyer (Chairman of Ellesse SAS) and Nicolas de Tavernost (Chairman of the Management Board of the M6 Group). As is the case every year, at its meeting of December 15, 2022, and following the report submitted by the Appointments Committee, Natixis' Board of Directors examined each independent director's expertise, judgment and freedom of thought and expression, specifically with respect to the independence criteria recommended by the Afep-Medef code and the criteria in the Board of Directors' Internal Rules (see section [2.2.1.2. A] of this chapter).

The Board of Directors paid particular attention to assessing whether or not the business relationship between the companies in which the independent directors hold corporate office within Natixis or its Group is significant. Natixis applies the concept of "reference banker", i.e. "a banker essential to all requirements of the Company", to assess the importance of business relationships, identify any situation of dependency on Natixis, and gauge whether these relationships are likely to affect the independence of the director's judgment.

To this end, the Board of Directors analyzes a range of indexes, criteria and parameters including the duration, extent and nature of the banking, trade and consulting relationships, the volume of commitments and the weight of Natixis compared to total indebtedness, and the Company's liquidity requirements.

After examination, it emerges that Natixis is not the "benchmark banker" for companies in which the independent directors perform their duties as executive corporate officers or their professional activity. Natixis has few or no business relations with any of these companies.

Furthermore, to date, the independent directors are not in a position of conflict of interest with respect to the non-executive corporate offices they hold in other companies, in accordance with the Code of Ethics applicable to all Board of Directors' members under which they undertake to inform the Company of any conflict of interest in which they will be involved and to comply with the process related to the handling of the said conflict of interest.

After review of the independence criteria, Natixis' Board of Directors determined that Anne Lalou, Catherine Pariset, Laurent Seyer, Diane de Saint Victor and Nicolas de Tavernost meet the necessary independence criteria.

Criteria to be assessed $^{(\alpha)}$	Diane de Saint Victor	Anne Lalou	Catherine Pariset	Laurent Seyer	Nicolas de Tavernost
<ul> <li>Cannot be or have been during the last five years:</li> <li>an employee or executive corporate officer of Natixis;</li> <li>an employee, executive corporate officer or director of a company consolidated by Natixis;</li> <li>an employee, executive corporate officer or director of BPCE or of a company consolidated by BPCE.</li> </ul>	ОК	ОК	OK	ОК	OK
Is not an executive corporate officer of a company in which Natixis directly or indirectly holds a directorship, or in which an employee of Natixis or an executive corporate officer of Natixis (currently or within the last five years) holds a directorship.	ОК	ОК	OK	OK	OK
Is not a significant client, supplier, or corporate or investment banker or advisor (or linked directly or indirectly to these persons) to the Company or the Group and does not derive a significant portion of business from the Company or its Group.	ОК	ОК	OK	OK	OK
Has no close family ties with a corporate officer.	ОК	ОК	OK	OK	OK
Has not been an auditor of the Company in the previous five years.	ОК	ОК	OK	OK	OK
Has not been a Board Member of the Company for more than 12 years (independent director status is lost once a Board Member has served for 12 years).	ОК	ОК	ОК	OK	ОК
Is not a Board Member representing a major shareholder of Natixis or BPCE.	ОК	OK	ОК	OK	ОК
Does not receive variable compensation in cash or in shares, or any performance-linked compensation from Natixis or the Group.	ОК	ОК	OK	OK	ОК

(a) See section [2.2.1.2. B] of this chapter.

#### Gender balance

As of February 8, 2023, the Board of Directors consists of seven women and eight men.

Natixis went from being a Board of Directors composed of 33% women five years ago (five women and ten men) to a Board composed of 47% women.

Four of the seven Board Committees are also chaired by a woman.

#### Balance in terms of seniority

The average length of service of the members of the Board of Directors was four years as of February 8, 2023. None of the independent directors has been a member of the Board for more than twelve years.

## International outreach

Nine directors have international experience, either because they have held a position outside France or exercised an activity in an international group as part of their professional career, or because they hold or have held one or more mandates in foreign companies (see *skills map above*).

# D - Director selection policy

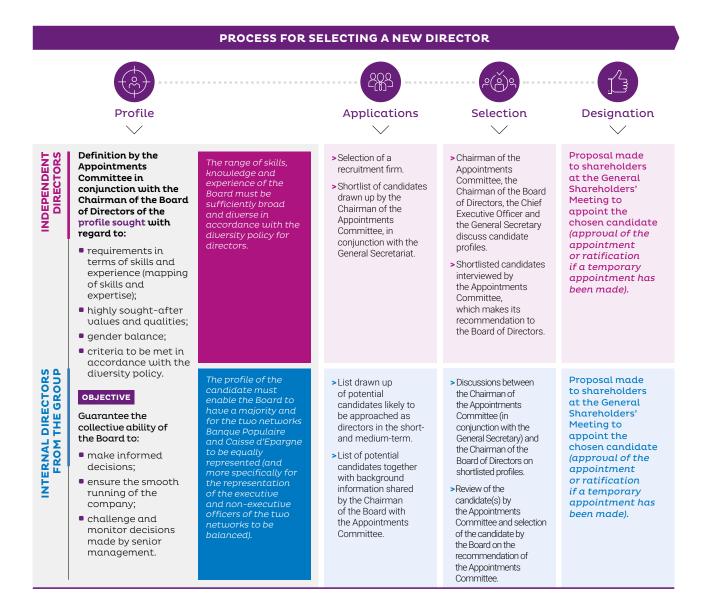
Since December 17, 2020, the Board of Directors, on the proposal of the Appointments Committee, has adopted a policy for the selection of future Natixis directors, which has been drawn up in accordance with:

- guidelines and recommendations from the regulatory authorities aimed at improving the formalization of director selection processes;
- the Afep-Medef code, which requires the Appointments Committee to organize a procedure to select future independent directors.

The aim of this selection policy is to ensure that the members of the Board of Directors are, at any time, collectively able to:

- i make informed, judicious and objective decisions taking into consideration Natixis' business model, its risk appetite, its strategy and the markets in which it operates;
- ii challenge and monitor the decisions taken by Senior Management.

This selection policy for future directors, the content of which is described in the **diagram below**, concerns both Group Board Members and independent directors.



# 2.2.1.2 Role and powers of the Board of Directors

# A – Legal and statutory requirements, and Internal Rules of the Board of Directors

The duties of the Board of Directors are defined by the law and the bylaws of Natixis.

The current version of the Internal Rules, adopted on February 10, 2022, completes the legal and statutory provisions by stipulating the rules governing the Board of Directors' operation and setting out the rights and duties of its members. The Internal Rules of the Natixis Board of Directors are available in full on the website *https://natixis.groupebpce.com*.

The Board of Directors, assisted by the Special Committees, is involved in the following matters:

#### Strategic orientations

The Board of Directors determines the orientations of the Company's activity and sees to the implementation thereof, in accordance with its corporate interest, taking into account the environmental and social issues associated with its activity. Within the limits of the Company's corporate purpose and the powers expressly granted by law or its bylaws to the General Shareholders' Meetings, the Board concerns itself with all matters affecting the Company's performance and governs by virtue of its deliberations. The Board of Directors performs the controls and checks it deems appropriate.

A number of transactions are subject to prior authorization by the Board of Directors:

- the extension of Natixis' activities to include new core businesses not currently exercised by the Company;
- any acquisition or increase in shareholdings, as well as any investments, divestments or the formation of joint ventures by Natixis or any of its main subsidiaries, involving an amount in excess of €100 million, in the event that the Group's structure is modified;
- any asset transfers, mergers or spin-offs in which Natixis is involved.

#### Financial statements

- The Board of Directors approves the management report.
- It reviews the draft budget for the following year.
- It reviews and approves the individual and consolidated financial statements of the Company, ensuring their accuracy and fairness.
- The Board of Directors verifies the publishing process, as well as the quality and reliability of the information that Natixis intends to publish and disclose.

# Internal control/Risk management/Compliance

- The Board of Directors verifies that the Executive directors have properly implemented the supervisory mechanisms, especially in terms of the separation of duties and the prevention of conflicts of interest, that ensure the Company is effectively and prudently managed.
- The Board of Directors reviews the governance framework as set out in Article L.511-55 of the French Monetary and Financial Code, periodically assesses its effectiveness, and ensures that corrective measures have been taken to remedy any shortcomings.
- The Board of Directors approves and regularly reviews the policies and strategies governing the taking, management, monitoring and mitigation of the risks to which Natixis is or could be exposed, including the risks generated by the economic environment, social risks and environmental risks.

• The Board of Directors is informed of any resignation/appointment of the Company's Chief Risk Officer.

## Governance

In accordance with the law and the bylaws, the Chairman convenes and chairs the Board of Directors and organizes and guides its work. He chairs General Shareholders' Meetings. The Chairman of the Board of Directors or the Chief Executive Officer are required to provide each director with all the documents and information needed to carry out their duties.

As a reminder, the Board of Directors of a credit institution may not be chaired by the Chief Executive Officer.

- Under the conditions defined in Article 14 of the Company bylaws, the Board of Directors may appoint a Chief Executive Officer from among the directors or otherwise, whom it may dismiss at any time. The Chief Executive Officer may delegate his powers to any corporate officer of his choosing, with or without the option of substituting one for another.
- The Board of Directors appoints the Executive directors (within the meaning of Article L.511-13 of the French Monetary and Financial Code).
- The Board of Directors convenes the General Shareholders' Meeting, sets the agenda and decides on the implementation of the resolutions adopted.
- It may, at the proposal of the Chairman, set up its own Committees to deliberate on those issues submitted for examination by the Board itself or its Chairman. It determines the structure and powers of these Committees, which conduct their activities under its responsibility.
- In light of Natixis' corporate purpose and in accordance with the provisions of the French Commercial Code (Article L.823-19) and the French Monetary and Financial Code (Article L.511-89), the Board of Directors must set up an Audit Committee, a Risk Committee, a Compensation Committee and an Appointments Committee.
- With respect to the assessment of the Board of Directors' work, the Internal Rules specify that, at least once a year, an agenda item will be devoted to evaluating the Board's and its Special Committees' operation, an account of which is included in Natixis' annual report (for 2022, see section [2.2.1.4] "Assessment of the Board of Directors' work in fiscal year 2022").
- The Board of Directors approves the report on corporate governance.
- Minutes of Board Meetings are drawn up in accordance with legal and regulatory provisions in force.

#### Compensation policy

- The Board of Directors adopts and reviews the general principles of the Company's compensation policy and monitors their implementation.
- It determines the level and terms of compensation of the Chairman of the Board of Directors, the Chief Executive Officer and of the Deputy Chief Executive Officers after consultation with the Compensation Committee.,
- It issues an opinion on how well Natixis' compensation policy complies with current regulation, particularly regarding the Company's regulated staff.
- It sets the rules for the distribution of compensation allocated to the directors by the General Shareholders' Meeting.

# B – Code of Ethics for members of the Board of Directors

To reaffirm its commitment to good governance, the Board of Directors has adopted a Code of Ethics for its members, appended to the Internal Rules, which sets out the rights and obligations to which all members are bound.

The purpose of this charter is to promote the application of corporate governance principles and best practices by the directors of Natixis.

Before assuming office, every member of Natixis' Board of Directors must ensure that they are familiar with the general or specific obligations incumbent upon them, such as those resulting from laws or regulations, bylaws, Internal Rules and this code, as well as any other binding texts.

The members of Natixis' Board of Directors agree to comply with the guidelines contained in this code, which are reproduced below.

# Article 1: Attendance

All directors must devote sufficient time and attention to the performance of their duties and regularly attend the meetings of the Board and Committees of which they are a member, as well as the General Shareholders' Meeting. Consequently, they must ensure that the number and commitment level of their directorships permit them to be available when required, especially if they also hold executive positions.

## Article 2: Directorship and Corporate Interest

Each director represents all the shareholders and endeavors to act in the corporate interest of Natixis at all times. They undertake to defend and promote the values of Natixis.

#### Article 3: Professionalism and efficiency

Directors contribute to the collegiality and efficiency of the work of the Board and Special Committees. They make recommendations that they feel will improve the Board's operating procedures, specifically during the Board's periodic evaluation.

Together with the other members of the Board, they see to it that the guidance and control duties are accomplished in accordance with the laws and regulations in force.

They ensure that the positions taken by the Board are formally decided on, properly reasoned and entered into the minutes of its meetings.

# Article 4: Confidentiality

Members of the Board of Directors and of the Committees, as well as any individual attending the meetings of the Board and the Committees, are bound by a general confidentiality obligation on their deliberations.

# Article 5: Prevention of Insider Trading -

# Inside Information

# a) General abstention obligation in the event of holding inside information on any issuer

In accordance with European Regulations on market abuse, inside information is "any information of a precise nature, which has not been made public, relating, directly or indirectly, to one or more issuers or to one or more financial instruments, and which, if it were made public, would be likely to have a significant effect on the prices of those financial instruments or on the price of related derivative financial instruments." If the Board of Directors has received inside information, the directors, the non-voting members and any individual attending Board or Committee Meetings must refrain from:

- performing or attempting to perform any insider trades (the term "insider trades" refers to (i) the use of inside information by a person in possession of such information to buy or sell, for themselves or for a third party, directly or indirectly, financial instruments related to this information, and (ii) the use of the recommendations or inducements of a person in possession of inside information if the person using the recommendation or inducement knows, or ought to know, that it is based upon inside information);
- recommending to another person or inducing them to perform any insider trades; or
- unlawfully disclosing inside information.

These requirements apply to all listed companies about which the director may receive inside information in the course of the work of the Board, whether they are clients, counterparties or third parties. They also apply to listed debt securities issued by Natixis or its subsidiaries (bonds, EMTNs), by BPCE, or by any company in which Natixis holds or may come to hold an investment.

Other restrictions may be applicable under regulations outside the European Union.

# b) Specific restrictions on securities issued by Natixis or its subsidiaries

Natixis applies a restrictive policy with regard to personal transactions by executives in listed debt securities issued by Natixis or by its subsidiaries, and requires directors and non-voting members to refrain from carrying out any transactions in these securities during their term of office unless approved by Natixis Compliance.

In this context, Natixis places the directors and the non-voting member on a list of "permanent insiders" of Natixis. A permanent insider is any individual or legal entity that, on account of the nature of their functions or position in an issuing entity, has continuous access to inside information held by that issuing entity.

Also, members of the Board of Directors are advised of the risks represented by transactions executed on Natixis stock by persons closely associated with them, especially:

- a spouse, or a partner considered to be equivalent to a spouse in accordance with national law;
- a dependent child, in accordance with national law;
- a relative who has shared the same household for at least one year on the date of the transaction concerned;
- a legal entity, trust or partnership:
- the managerial responsibilities of which are discharged by a person discharging managerial responsibilities or by a person who is closely associated with them,
- that is directly or indirectly controlled by such a person,
- that is set up for the benefit of such a person, or
- the economic interests of which are substantially equivalent to those of such a person.

As such, Natixis recommends that these "closely associated persons" refrain from carrying out such transactions.

The sanctions for such actions are administrative and criminal.



#### c) Reporting obligations

In the exceptional event that a Director or the non-voting member conducts a transaction in Natixis securities, they would be required to report this transaction to Natixis and the relevant regulator within the time limits and under the conditions provided for by the regulations in force.

This reporting obligation also applies to transactions in Natixis shares that would be carried out by the people who are closely related to them as defined above.

Natixis may also ask each director and non-voting member to provide any information in relation to the trading of listed companies' securities necessary for it to fulfill its reporting obligations to all authorities such as stock market authorities, both in France and abroad.

#### Article 6: Independence and conflicts of Interest

The Appointments Committee examines the situation of each director and non-voting member with regard to potential conflict of interest when they are first appointed and when their mandate is renewed. All directors and non-voting members endeavor to prevent, for the entire duration of their mandate, any conflict that could arise between their own interests and the interests of Natixis. As such, directors and non-voting members strive to preserve their independence in judgment, decision and action in all circumstances.

They shall refrain from being influenced by any factor unrelated to Natixis' corporate interest, which they are tasked with defending and avoiding any situation in which their personal interest interferes, or could appear to interfere, with that of Natixis.

A conflict of interest is any situation that risks compromising the ability of a director or non-voting member to make decisions in the best interests of Natixis and to exercise their duties independently of:

- their financial interests;
- their personal or professional relationships with holders of qualifying equity investments within Natixis;
- their personal or professional relationships with Natixis employees;
- any other current or past positions held;
- their personal or professional relationships with external stakeholders.

In the event that a director or non-voting member cannot avoid being in one of these situations, they must immediately inform the Chairman of the Board of Directors, or Natixis' General Secretary if applicable, of any conflict of interest in which they may be involved. The director or non-voting member must specify if they are directly or indirectly connected and in what capacity, and they must contribute to documenting the conflict of interest.

The Chairman of the Board of Directors or the General Secretary, if applicable, shall conclude whether a conflict of interest exists and ensure compliance with the Related Party Agreements Procedure.

If a director or non-voting member is in a conflict of interest, he/she must abstain from participating in any discussion within the Board of Directors, or the Special Committee, if applicable, connected to the area of their conflict of interest; in such instances, he/she must abstain from the Board's deliberations and votes, and the section of the minutes related to the area of their conflict of interest is not submitted for his/her approval.

# Article 7: Information/Training

All directors have a duty to learn and to ask, within the appropriate time frame, the Chairman of the Board of Directors, and/or the Special Committees of which they are a member, to provide the information needed for the Board or the Special Committees to take useful action on the matters on its agenda. In addition, all directors must receive training by attending, where necessary, the training modules provided by the Company.

#### Article 8: Application of the Code

Should a member of Natixis' Board of Directors no longer be in a position to perform their duties in compliance with the Code, either for their own reasons or for any other reason including those specific to Natixis' rules, they must notify the Chairman of the Board of Directors, seek measures to remedy the situation, and, if none are found, suffer the personal consequences with respect to the performance of their duties.

Natixis' Chief Compliance Officer is available to each Board member for any questions about the Code of Ethics.

# C – Integrity of directors and conflicts of interest

In accordance with Article L.225-37-4 of the French Commercial Code, the list of functions exercised by the corporate officers of Natixis is provided in section [2.1.4] of this chapter.

#### Disclosure of non-conviction

To the best of Natixis' knowledge, none of the members of the Board of Directors or Senior Management has been convicted, directly or indirectly, of fraud, filed for bankruptcy, liquidation or receivership, convicted and/or punished by the authorities, disqualified from acting as a member of administrative, management or supervisory bodies of an issuer, or from participating in the management or conduct of the business of an issuer within at least the previous five years.

#### Conflicts of interest

Members of the Natixis Board of Directors include BPCE (Natixis' main shareholder) and employees or individuals holding other jobs within Groupe BPCE, particularly in the Caisses d'Epargne and the Banques Populaires. Natixis and its subsidiaries maintain business relations with BPCE and the entities of Groupe BPCE.

Furthermore, members of the Natixis Board of Directors include independent directors belonging to third-party groups that can maintain banking or business relations with Natixis or its subsidiaries.

To the best of Natixis' knowledge, these situations do not affect those directors' independence of judgment, decision, and action. When needed, the Internal Rules of the Board of Directors and the Code of Ethics set out a conflict-of-interest resolution system for all members of the Board of Directors. They also require Board members to notify the Chairman of the Board (or the General Secretary of Natixis) of any conflict of interest and to abstain from participating in the part of the Board or Special Committee Meeting addressing the conflict of interest, and from voting on the corresponding resolution.

In addition, to the knowledge of Natixis, there is no potential conflict of interest between the duties of the members of the Board of Directors towards Natixis and their private interests and/or other duties towards third parties.

To the best of Natixis' knowledge, there are no service agreements binding members of the Board of Directors or Senior Management to Natixis that could confer benefits according to the terms of such an agreement and that might by their nature compromise the independence of members or interfere with their decision-making.

# Employment contract and/or services agreement

It is specified that no director is bound by an employment contract and/or a service contract with the Company.

# D - "Regulated" agreements

# Internal charter

In accordance with AMF recommendation No. 2012-05, the Natixis Board of Directors, at its meeting of February 17, 2013, adopted an internal charter of related-party agreements, which was updated, respectively, on December 17, 2014 in order to incorporate the amendments made by Order No. 2014-863 of July 31, 2014, on February 11, 2021 to take into account the provisions of Law No. 2019-486 of May 22, 2019 relating to growth and the transformation of companies known as the "Loi Pacte" and on December 13, 2021.

This charter defines the criteria for establishing "related-party agreements" in accordance with the provisions of Article L.225-38 of the French Commercial Code.

In particular, it sets out the procedure to be followed, from the notification of the Board of Directors to approval by the General Shareholders' Meeting, in light of the Statutory Auditors' special report.

# Related-party agreements authorized in fiscal year 2022

During fiscal year 2022, the Board of Directors authorized **three new related-party agreements** under Article L.225-38 of the French Commercial Code:

- <u>in its meeting of February 10, 2022</u>, the Board of Directors authorized **three new related-party agreements** under Article L.225-38 of the French Commercial Code:
  - the conclusion of two contribution agreements, one between Kimo (Holding Assurances) and Natixis, the other between Shiva (Holding Paiements) and Natixis, and approved all the terms and conditions, particularly financial, provided for in said agreements.

It should be noted that these transactions are justified in light of Natixis' interests, particularly in view of the fairness of the valuation of the Insurance and Payments business lines, it being specified that these transactions complete the movement initiated by the successful creation of the Financial Solutions and Expertises (SEF) division within Groupe BPCE, with the Insurance and Payments business lines now reporting directly to BPCE, allowing Natixis to refocus on global business lines by dedicating the necessary resources.

These agreements were approved at the General Shareholders' Meeting of March 22, 2022.

The corporate officers concerned on the day of the transaction and who did not participate in the deliberations or take part in the vote in accordance with Article L.225-40 of the French Commercial Code are as follows:

Laurent Mignon (Chairman of the Board of Directors of Natixis and Chairman of the BPCE Management Board), Catherine Halberstadt (permanent representative of BPCE on the Board of Natixis and member of the BPCE Senior Management Committee), Sylvie Garcelon, Dominique Garnier, Philippe Hourdain, Catherine Leblanc, Didier Dousset, Dominique Duband, Laurent Roubin and Christophe Pinault.

 the conclusion of a memorandum of understanding relating to the transfer of operating resources and employees between BPCE, BPCE Achats, BPCE Services, Albiant-IT, Natixis, Natixis Immo Exploitation and Natixis Payment Solutions and approved all the terms and conditions, in particular financial terms, of said protocol. It is specified that the proposed transfers of employees and operating resources and the conclusion of the memorandum of understanding are in the interest of Natixis insofar as these transfers are necessary for the disposal transactions by Natixis of the Insurance and Payments businesses lines for the benefit of BPCE, and consequently to the refocusing of Natixis on global business lines by dedicating the appropriate resources to them.

This memorandum of understanding was approved at the General Shareholders' Meeting of March 22, 2022.

The corporate officers concerned on the day of the transaction and who did not participate in the deliberations or take part in the vote in accordance with Article L.225-40 of the French Commercial Code are as follows:

Laurent Mignon (Chairman of the Board of Directors of Natixis and Chairman of the BPCE Management Board), Catherine Halberstadt (permanent representative of BPCE on the Board of Natixis and member of the BPCE Senior Management Committee), Sylvie Garcelon, Dominique Garnier, Philippe Hourdain, Catherine Leblanc, Didier Dousset, Dominique Duband, Laurent Roubin and Christophe Pinault.

# Related-party agreements approved in fiscal year 2022

On March 22, 2022, the Combined General Shareholders' Meeting of Natixis:

- approved the conclusion of the negotiation protocol relating to the transfer of the Insurance and Payments activities by Natixis to BPCE authorized by the Board of Directors at its meeting of September 22, 2021;
- approved the conclusion of a rebilling agreement relating to the Real Estate Master Plan between Natixis, BPCE and Natixis Immo Exploitation (with the other Group companies adhering to this agreement by means of amendment) authorized by the Board of Directors at its meeting of December 13, 2021;
- approved the conclusion of a contribution agreement between Kimo (Holding Assurances) and Natixis and all the terms and conditions, in particular the financial terms, provided for in said treaty authorized by Natixis' Board of Directors at its meeting of February 10, 2022;
- approved the conclusion of a contribution agreement between Shiva (Holding Paiement) and Natixis and all the terms and conditions, in particular the financial terms, provided for in said treaty authorized by Natixis' Board of Directors at its meeting of February 10, 2022;
- approved the conclusion of a memorandum of understanding relating to the transfer of operating resources and employees between BPCE, BPCE Achats, BPCE Services, Albiant-IT, Natixis, Natixis Immo Exploitation and Natixis Payment Solutions and all the terms and conditions, in particular the financial terms, of said agreement authorized by Natixis' Board of Directors at its meeting of February 10, 2022.

On May 24, 2022, the Ordinary General Shareholders' Meeting of Natixis:

approved the temporary implementation of cross open money market transactions (no maturity date) with an early redemption option with prior notice between BPCE and Natixis authorized by Natixis' Board of Directors at its meeting of June 23, 2021.

At the end of its annual review of the related-party agreements entered into and authorized during previous fiscal years, the execution of which was continued during the 2022 fiscal year, the Board of Directors approved the downgrading at its meeting of February 8, 2023 of:

 the invoicing agreement relating to the affiliation of Natixis to BPCE authorized by the Board of Directors on February 22, 2012;

- the compensation agreement entered into between Natixis and Banque Palatine authorized by the Board of Directors on February 10, 2016 and its amendment authorized by the Board of Directors on February 9, 2017;
- cross open money market transactions established on a temporary basis between Natixis and BPCE, authorized by the Board of Directors on June 23, 2021, following their full repayment on June 29, 2022.

This information on related-party agreements is included in the Statutory Auditors' special report presented to Combined General Shareholders' Meeting of May 23, 2023 (see section [8.4] of Chapter [8] of this universal registration document).

# 2.2.1.3 Work of the Board of Directors in 2022

The Board of Directors held a total of 9 meetings in 2022. The attendance rate was 93.2% for the year.

Each director's individual attendance rate for Board of Directors' and Committees Meetings is provided in section [2.1.4] of this chapter (see the directors' individual fact sheets).

All documents relating to the agenda are attached to the convening notice or are sent or handed to the directors within a reasonable timeframe, prior to the meeting via a secure digital platform. Exceptionally, they may be provided at a meeting.

The Chief Executive Officer attended all meetings, except for the meeting during which his compensation was discussed, so that the Board members could hear his opinion on important issues and ask him any questions that they deemed relevant.

The Chief Financial Officer, the General Counsel and, as and when required, one or more business line heads have been invited to provide further information on subjects raised in meetings. Finally, the representatives of the Social and Economic Committee were invited to every Board of Directors Meeting.

The main topics addressed by the Board of Directors in 2022 were in particular as follows:

Financial position and monitoring of Natixis activity	<ul> <li>Review and approval of the annual financial statements (individual and consolidated) at December 31, 2021</li> <li>Review of the consolidated financial statements at March 31, 2022, June 30, 2022 and September 30, 2022</li> <li>Approval of the proposed allocation of income</li> <li>Proposed amount of the 2021 dividend, update on the setting of the 2022 dividend</li> <li>Presentation and review of the budget for 2023</li> <li>Presentation of the GSCS business (Natixis CIB)</li> <li>ESG trajectory of Natixis CIB and Natixis IM</li> <li>Presentation of the organization of GFS</li> <li>Feedback on the work of the Audit Committee</li> </ul>
Internal control Risk management Compliance	<ul> <li>Approval of additional Risk Appetite Framework (RAF) indicators</li> <li>Approval of the risk appetite framework and the indicators of the French Ministerial Order of November 3, 2014</li> <li>Acknowledgment of the assessment of the market risk framework</li> <li>Approval of contingency plans, particularly in light of the results of the alternative scenarios regarding liquidity positions and risk mitigation factors</li> <li>Approval of the draft Natixis CIB 2023 audit plan</li> <li>Follow-up on H2O project</li> <li>Follow-up of the recommendations of the General Inspection as of December 31, 2021</li> <li>Recording of the status of the compliance framework</li> <li>Approval of annual AML/CTF internal control reports and asset freeze</li> <li>Feedback on the work of the Risk Committee and the US Risk Committee</li> </ul>

Corporate governance	<ul> <li>Co-opting of two new directors</li> <li>Co-opting and appointment of the new Chairman of the Board of Directors</li> <li>Appointment of the new Chief Executive Officer of Natixis</li> <li>Renewal of four directors as members of Special Committees subject to the renewal of their terms of office as directors by the General Shareholders' Meeting of May 24, 2022</li> <li>Review of the qualification of directors as independent members</li> <li>Analysis of the qualifications needed for the duties carried out on the Board of Directors</li> <li>Evaluation of the balance and diversity of knowledge, skills and experience that the Board members have, both individually and collectively</li> <li>Results of the assessment of the work of the Board of Directors and its Special Committees for fiscal years 2021 and 2022</li> <li>Convening of the General Shareholders' Meeting of May 24, 2022</li> <li>Convening of the General Shareholders' Meeting of May 24, 2022</li> <li>Convening of the annual General Shareholders' Meeting of May 24, 2022</li> <li>Convening of the Board of Director's management report including the corporate governance report and the report on the use of authorizations to increase the Company's share capital</li> <li>Approval of the Board of Director's management report including the corporate governance report and the report on the use of authorization of the signing of contribution agreements for the transfer by Natixis to the companies Shiva and Kimo of the signature by Natixis of the Memorandum of understanding relating to the transfer of operating resources and employees under Article L. 225-38 of the French Commercial Code</li> <li>Approval and authorization of the registered office and approval of the update of the transfer of the registered office and approval of the update of the bylaws</li> <li>Approval and authorization of the signature by Natixis of the Memorandum of understanding relating to the transfer of operating resources and employees under Article L. 225-38 of the French Commercial C</li></ul>
Compensation	<ul> <li>Compensation of the Chairman of the Board of Directors for fiscal year 2021 and compensation principles for fiscal year 2022</li> <li>Compensation of the Chief Executive Officer for fiscal year 2021 and compensation principles for fiscal year 2022</li> <li>Variable compensation for fiscal year 2021</li> <li>Compensation policy for Board members for fiscal year 2022</li> <li>Approval of the deferred variable compensation policy</li> <li>Approval of variable compensation packages by division</li> <li>Feedback on the work of the Compensation Committee</li> </ul>
Financial transactions and/or strategy	<ul> <li>Delegation to be granted in the context of Securities Based Swap Dealer reporting</li> <li>Renewal of bond issue authorizations</li> <li>Information on the capital increase of March 1, 2022</li> <li>Examination and approval of a capital increase in cash through the issue of ordinary shares with cancelation of preferential subscription rights in favor of BPCE</li> <li>Follow-up of GFS Natixis recommendations (CIB and AWM internal audits) at June 30, 2022</li> <li>Opinion of the CSE on the economic and social situation</li> <li>Approval of the Internal Rules of the Strategic Committee</li> <li>Report on the work of the Strategic Committee</li> </ul>
ESR	<ul> <li>Approval of the declaration related to the Modern Slavery Act</li> <li>Report on the work of the ESR Committee</li> </ul>
Others	<ul> <li>Opening of a branch in Korea</li> <li>Closure of the Natixis representative office in Buenos Aires</li> <li>Total transfer of company assets and liabilities to Natixis</li> <li>M&amp;A projects</li> <li>Update on the Ukrainian crisis</li> </ul>

# 2.2.1.4 Assessment of the work of the Board of Directors in 2022

As in previous years, Natixis assessed the work of its Board of Directors and Special Committees, in accordance with recommendations set out in the Afep-Medef code regarding the correct governance of listed companies.

Every three years, the Board of Directors uses the services of an independent external firm (2010, 2013, 2016, 2019, 2022) to carry out a formal assessment of its work and that of its Special Committees. An internal assessment is carried out by the Board of Directors for the other years.

With regard to the follow-up given to the previous assessment for fiscal year 2021, improvements were made. The Board of Directors notably:

 resumed the physical holding of its meetings as soon as sanitary conditions permitted;

- held a delocalized Natixis Board meeting in New York in order to deepen the directors' knowledge of Natixis' activities in the United States and to promote moments of discussion to serve the cohesion of the Board. This delocalized Board meeting was held at the same time as BPCE's Supervisory Board meeting, also relocated to New York;
- took into account the directors' request to improve the summary nature of certain Risk Committee presentations. Work was carried out during 2022 with the Chairman of the Risk Committee, on organizing these meetings and restructuring the agenda in order to improve the efficiency of the meetings;
- included business items on the agenda of its meetings;
- set up simultaneous translation of the meetings of the US Risk Committee to promote fluidity of discussions.

In respect of fiscal year 2022, Natixis conducted an internal assessment to review the structure and operation of the Board of Directors and its Special Committees and evaluate their overall performance.

This assessment notably focused on the following themes:



- the "raison d'être", strategy and risk management (objectives, scope and responsibilities);
- the directors and makeup of the Board of Directors;
- the leadership of the Board of Directors;
- the structure and processes with regard to the Board of Directors, Audit Committee, Risk Committee, US Risk Committee, Compensation Committee, Appointments Committee, Strategic Committee, ESR Committee;
- culture and corporate values.

Each director as well as the non-voting member and the Chairman of the Board of Directors answered the questionnaire in an individual interview. The CSE representatives and the members involved in the US Risk Committee also participated in individual interviews.

In addition, in accordance with the recommendations of the Afep-Medef code, as part of the assessment of the actual contribution of each director to the work of the Board of Directors, each of them was invited to assess the individual skills of the Board members.

The results of the interviews were summarized in an evaluation report that was presented to the Appointments Committee and then to the Board of Directors on December 15, 2022.

This assessment shows that the Board of Directors has a good balance in its composition. In general, the directors believe that the governance is of high quality and note the professionalism, including within the Special Committees.

In addition, the strategy is well understood by all directors.

With regard to risk management, the directors noted that significant progress has been made in terms of education, documentation and communication.

As improvements, the directors note that the Board is focused on its regulatory obligations and would like to devote more time to strategic and business matters.

The directors believe that the on-boarding of new directors could more systematically include meetings with the other directors and the main executives.

Lastly, they note the usefulness of implementing a succession plan for the Chairmen of the Special Committees.

# 2.2.1.5 Director training

Natixis renewed the training program for Board members in 2022. The training program implemented complements the existing one for the members of the BPCE Supervisory Board.

The program covers three areas:

 "fundamentals" training for new Board members and others interested in participating. It comprises modules to give Board members a useful understanding of the issues discussed at Board Meetings;

- "expertise" training on technical or complex issues so that Board members can properly understand, monitor and validate technical or complex matters discussed at Board Meetings. The modules are spread over the course of the year and cover areas such as accounting and financial matters, risk management, director liability (civil, criminal and regulatory), capital markets activities, compliance principles, cybersecurity etc.;
- a "thematic/news" training focus on subjects that are particularly challenging or relevant to Natixis' business lines

The training is provided by internal, and occasionally, external trainers.

In fiscal year 2022, 17 training sessions were also organized and also open to members of the BPCE Supervisory Board and the representatives of the Social and Economic Committee. Directors were also invited to attend sessions held by BPCE for the latter's Supervisory Board members.

The training provided by Natixis in 2022 covered the following topics:

- cybersecurity;
- the macro-economic impacts of the crisis in Ukraine;
- prudential regulations: solvency and liquidity;
- capital management and RWA;
- induction process for new directors (Natixis strategy, business lines and values);
- market and financial market activities (fundamental module, expertise module);
- the "Risk Appetite Framework";
- presentation of the business lines, activities and operations of the Asset Management company "MIROVA";
- the Risk Management Framework;
- model risk management;
- credit risk management and governance;
- valuation mechanisms;
- the ESR strategy;
- HR issues and compensation mechanisms;
- non-compliance risks management;
- director's liability (civil, criminal, and regulatory).

#### 2.2.1.6 The non-uoting member

First name/ Last name	Age (as of 31/12/2022)	Nationality	First appointed	End date of the term of office
Non-voting member				
Henri Proglio	73	French	04/04/2019	2023 AGM

As of April 4, 2019, Natixis' Board of Directors includes a non-voting member, Henri Proglio. He was an independent director until November 17, 2018, the end of his twelve-year term as member of the Supervisory Board and then as a Board member of Natixis.

His knowledge of the Group dating back to 2006, his recognized expertise in financial matters, and his experience in managing large corporations and tackling strategic challenges make for a useful and effective contribution to the Board of Directors. He attends Board of Directors Meetings in an advisory capacity and contributes to the work of the Compensation Committee and the Strategic Committee.

The non-voting member received compensation totaling  $\notin$ 25,000 in 2022, which is deducted from the directors' compensation package.

## 2.2.2 Special Committees: offshoots of the Board of Directors

To assist it in its review process, prepare some of its deliberations and comply with the French Monetary and Financial Code, Natixis' Board of Directors has seven Special Committees: an Audit Committee, a Risk Committee, a US Risk Committee, a Compensation Committee, an Appointments Committee, a Strategic Committee, and an Environmental and Social Responsibility Committee (ESR) each chaired by an independent director.

On May 12, 2022, the Board of Directors decided, subject to approval by the General Shareholders' Meeting of May 24, 2022 (pursuant to resolutions No. 6 to No. 9), to reappoint, with effect from the end of said General Shareholders' Meeting, Dominique Duband, Philippe Hourdain, Anne Lalou and Laurent Seyer to their positions on the Special Committees of the Board of Directors of Natixis, namely:

- **Dominique Duband** as member of the ESR Committee and the Strategic Committee;
- Philippe Hourdain as member of the Appointments Committee and the Strategic Committee;
- Anne Lalou as Chairwoman and member of the Strategic Committee, Chairwoman and member of the ESR Committee, member of the Appointments Committee and member of the Compensation Committee;
- Laurent Seyer as Chairman and member of the Risk Committee, Chairman and member of the US Risk Committee, member of the Audit Committee, member of the ESR Committee and member of the Strategic Committee.

The General Shareholders' Meeting of May 24, 2022 approved the renewal of the terms of office of Dominique Duband, Philippe Hourdain, Anne Lalou and Laurent Seyer as Directors.

#### 2.2.2.1 The Audit Committee

#### A – Organization

The Audit Committee has five members. As of February 8, 2023, its members are:

Catherine Pariset	Chairwoman
BPCE, represented by Catherine Halberstadt	Member
Sylvie Garcelon	Member
Valérie Savani (since December 15, 2022 – position previously held by Didier Dousset)	Member
Laurent Seyer	Member

The Audit Committee's Chairwoman and members have extensive accounting and financial expertise gained over the course of their professional careers.

Two of the five members are independent (Catherine Pariset and Laurent Seyer).

Catherine Pariset chaired the Audit Committee for the entire period.

The Audit Committee does not have two-thirds independent members, as recommended by the Afep-Medef code, in order to ensure representation of the various components of its majority shareholder (members from the Caisses d'Epargne and the Banques Populaires, and a BPCE representative) but it is consistently chaired by an independent director (see the summary table of compliance with the recommendations of the Afep-Medef code in section [2.1.3] of this chapter). Furthermore, the opinions and recommendations of the Audit Committee are adopted if the majority of members present, including the Chairwoman, vote for them.

#### B - Role and powers

Natixis' Audit Committee has Internal Rules specifying its powers and its operating procedures, the latest version of which was approved by the Board of Directors on February 9, 2017.

Under the authority of the Natixis Board of Directors, the Audit Committee's primary duties are:

- checking the clarity of information published by Natixis, assessing the relevance of the accounting methods adopted for the preparation of Natixis' individual and consolidated financial statements, monitoring the process of preparing financial information (preparing the financial statements, the management report, etc.) and making recommendations to guarantee the integrity of the information;
- monitoring the statutory audit of the quarterly, half-yearly and annual consolidated financial statements and annual individual financial statements, as well as Natixis' draft budgets and material off-balance sheet commitments, far enough in advance to allow their presentation to Natixis' Board of Directors; and the half-yearly and annual management reports;

NATIXIS UNIVERSAL REGISTRATION DOCUMENT 2022 71



- monitoring the effectiveness of the internal control and risk management framework with regard to the procedures for preparing and processing accounting and financial information;
- ensuring the Statutory Auditors' adherence to the independence conditions by which they are bound; accordingly, the Committee must:
  - ensure that the fee amount paid by Natixis, or the percentage of the net sales of the firms and networks represented by that fee, does not, by its nature, undermine the independence of the Statutory Auditors,
- establish the rules governing the services that the Statutory Auditors may provide and governing the authorization of services other than the certification of the financial statements;
- monitoring the Statutory Auditors' performance of their duties;
- submitting a recommendation to Natixis' Board of Directors for the appointment of Statutory Auditors or auditing firms;
- reviewing the Statutory Auditors' work schedule, the results of their audits and their recommendations, and any follow-up action thereof;
- reporting regularly to the Board of Directors on the performance of its duties. It also reports on the results of the certification of the financial statements, the way in which this duty contributed to the integrity of the financial information and the role it played in this process. Any difficulty encountered is reported without delay.

The Company's Chief Executive Officer provides the Audit Committee with any documents and information it needs to perform its duties. The following list is not exhaustive:

- financial, accounting and regulatory documents periodically established by the Company, both in individual and consolidated form;
- summary reports of the Company's Statutory Auditors;
- any audit reports concerning the Company;
- accounting policies and methods applied within the Company;
- consolidated budgets, as well as any related documents provided to the Board of Directors or, if applicable, the Audit Committee of the principal subsidiaries.

The Audit Committee may submit to the Board of Directors any proposals to conduct an audit, especially concerning the financial statements of the Company and its subsidiaries. The Committee may also, if it deems it appropriate, call on the skills of outside experts or consultants for the purpose of explaining any topic that falls under its remit.

The Audit Committee meets at least once a quarter. Minutes of the Audit Committee Meetings are prepared by the secretary of the Board of Directors. These minutes are shared with the Audit Committee members and approved at the following session. The Board of Directors is made aware of the Audit Committee's work so that it can make fully informed decisions.

#### C – Work of the Audit Committee in 2022

The Natixis Audit Committee met six times in fiscal year 2022. The attendance rate was 93% for the year as a whole.

Each director's individual attendance rate at Audit Committee Meetings is provided in section [2.1.4] of this chapter (see the directors' individual fact sheets).

Within a reasonable amount of time before a Committee Meeting, a file containing the items on the agenda is sent to each director via a secure digital platform for review and analysis in preparation for the meeting.

For each matter submitted for review and analysis, the Audit Committee had the opportunity to hear from relevant Natixis personnel as well as to familiarize itself with reports on these matters.

The Audit Committee monitored the statutory audit of Natixis' yearly, half-yearly and quarterly, parent company and consolidated financial statements, as well as its draft budgets, before they were presented to Natixis' Board of Directors.

Depending on the agenda, various Audit Committee Meetings were also attended by Natixis' Chief Financial Officer, the Chief Risk Officer, the General Counsel as well as the Head of Accounting and Ratios and the Natixis and BPCE General Inspection Departmental heads. The Statutory Auditors are also present.

For the purposes of performing the audit, the Audit Committee heard the presentations of the Finance Department and the comments of the Statutory Auditors at the closing of the annual financial statements and at the review of the half-year and quarterly financial statements.

In fiscal year 2022, the Audit Committee's duties focused on the following items in particular:

Financial position	<ul> <li>Review and approval of the individual and consolidated financial statements for fiscal year 2021</li> <li>Statutory Auditors' observations and draft report</li> <li>Approval of the quarterly and half-yearly consolidated financial statements</li> <li>Review of the 2023 budget and 2022 forecast</li> <li>Review of the results of the sharing arrangements resulting from the partnership agreements for the US affiliates of Natixis Investment Managers and DNCA</li> </ul>
Other items	<ul> <li>Statutory Auditors' audit plan for 2022, budget allocated for audits, and follow-up on completed/ongoing audits</li> <li>Follow-up on Statutory Auditors' fees for 2022 (certification and other assignments)</li> <li>Follow-up on Statutory Auditors' fees for non-audit assignments</li> <li>Information on prior authorizations given by the leader of the Audit Committee for the completion of the Statutory Auditors' services</li> <li>Update on the preparation of the 2022 reports</li> <li>Presentation of progress relating to the Valuation framework</li> <li>Proposed sale of the Insurance and Payments businesses to BPCE: impact on Natixis' capital</li> <li>Review of Natixis' financial trajectory after the disposal of the Insurance and Payments business lines to BPCE</li> <li>Discussion session between the members of the Audit Committee and the Statutory Auditors, without the presence of management</li> </ul>

#### 2.2.2.2 The Risk Committee

#### A – Organization

The Risk Committee is composed of five members. As of February 8, 2023, the Risk Committee was composed as follows:

Laurent Seyer	Chairman
BPCE, represented by Catherine Halberstadt	Member
Catherine Pariset	Member
Christophe Pinault	Member
Laurent Roubin	Member

Two of the five members are independent (Catherine Pariset and Laurent Seyer). It should be noted that the opinions and recommendations of the Risk Committee are adopted if the majority of members present, including the Chairman, vote for them.

The Chairman and the members of the Risk Committee have an enhanced understanding of Natixis' risk management and internal control as a result of their extensive expertise gained over the course of their professional careers.

The Risk Committee has been chaired by Laurent Seyer since December 13, 2021.

#### B - Role and powers

Natixis' Risk Committee has Internal Rules specifying its powers and its operating procedures, the latest version of which was approved by the Board of Directors on November 7, 2017.

Under the authority of the Natixis Board of Directors, the Risk Committee's primary duties are, in particular:

- advising the Board of Directors on the bank's overall strategy and risk appetite, both current and future;
- assisting the Board of Directors when it checks the implementation of that strategy by the Executive directors and by the Head of Risk Management;
- issuing an opinion on the procedures established by Natixis that are used to ensure compliance with regulations as well as risk monitoring and control; to that end, it receives the reports on risks, specifically operational, market or counterparty risks, prepared at the behest of the Company's Chief Executive Officer;
- monitoring the effectiveness of the internal control and risk management frameworks;
- assisting the Board of Directors in determining guidelines and verifying that the Executive directors have properly implemented the supervisory mechanisms (especially in terms of the separation of duties and the prevention of conflicts of interest), that ensure the Company is effectively and prudently managed;
- reviewing, pursuant to its remit, whether the prices of products and services proposed to clients are compatible with Natixis' risk strategy. If these prices do not correctly reflect the risks, the Committee presents the Board of Directors with an action plan to remedy the situation;
- reviewing, without prejudice to the responsibilities of the Compensation Committee, whether the incentives set out by Natixis' compensation policy and practices are compatible with the latter's situation with regard to the risks to which it is exposed, its capital, its liquidity and the probability and scheduling of the expected benefits;

- assisting the Board of Directors in reviewing the aforementioned governance mechanism, assessing its effectiveness and ensuring that corrective measures have been taken to remedy any shortcomings;
- regularly examining the strategies and policies governing the taking, management, monitoring and reduction of the risks to which Natixis is or could be exposed, including risks created by the economic environment. To that end, at least once a year the Risk Committee analyzes the documents used to define and monitor Natixis' risk appetite, namely the Risk Appetite Statement and the Risk Appetite Framework. The Risk Committee also studies the results of internal stress tests as well as measures of consumption of economic capital. The Risk Committee studies all limit changes between two annual reviews, including changes to industry-based limits;
- examining compliance risk monitoring-related items at least once a year, pursuant to Article 253 of the French Ministerial Order of November 3, 2014 on internal control of banking sector businesses, payment services, and investment services;
- giving its opinion on the appointment and dismissal of the Head of the General Inspection Department at Natixis;
- ensuring that the findings of assignments carried out by the General Inspection Department and by regulatory and supervisory authorities (specifically the French Prudential Supervisory Authority) are followed up on. To that end, a summary of General Inspection Department reports on Natixis and its subsidiaries is prepared for the Risk Committee, which also receives all reports from the regulatory and supervisory authorities (specifically the ACPR) on Natixis and its subsidiaries;
- addressing Natixis' annual internal audit program, including audits of subsidiaries, with this program being presented to the Committee at least one week prior to its approval.

At the proposal of the Chairman, the Risk Committee may, if deemed appropriate by the Committee and after consulting the Chairman of the Board of Directors, invite to its meetings any Natixis manager (including managers of one of the main subsidiaries or the Chairman of its Risk Committee) who is able to shed light on issues handled by the Risk Committee. It can also invite the Chief Financial Officer, the Chief Risk Officer, the General Counsel, the Natixis Head of General Inspection, the BPCE Head of General Inspection, and Natixis' Statutory Auditors. The Chief Risk Officer, the Compliance Officer, and the Natixis Head of General Inspection have permanent direct access to the Risk Committee.

Minutes of the Risk Committee Meetings are prepared by the secretary of the Board of Directors. These minutes are shared with the Risk Committee members and approved at the following session. The Board of Directors is made aware of the Risk Committee's work so that it can make fully informed decisions.

#### C – Work of the Risk Committee in 2022

The Natixis Risk Committee met seven times in fiscal year 2022. The attendance rate was 88% for the year as a whole.

Each director's individual attendance rate at Risk Committee Meetings is provided in section [2.1.4] of this chapter (see directors' *individual fact sheets*).

Within a reasonable amount of time before a Committee Meeting, a file containing the items on the agenda is sent to each director via a secure digital platform for review and analysis in preparation for the meeting.



In fiscal year 2022, the Risk Committee's duties focused on the following items:

Risk management	<ul> <li>Quarterly review of the key points from the risk dashboard and the bank's risk environment outlook</li> <li>Annual review of the risk appetite framework (RAF) and the indicators defined in accordance with the French Ministerial Order of November 3, 2014</li> <li>Update on the risk appetite framework (RAF) following the Pléiade project</li> <li>Ad hoc review of risk appetite framework (RAF) indicators</li> <li>Summary of the main changes in risk policies</li> <li>Model risk management update</li> <li>Updates on the implementation of the BCBS239 principles and the BCBS239 self-assessment</li> <li>Presentation of the ICAAP report, with a focus on the economic capital component</li> <li>Presentation of economic capital consumption indicators at March 31, 2022, June 30 and September 30, 2022</li> <li>Update on internal stress test results</li> <li>Liquidity issues, including review of analyses on the evolution of the liquidity situation, review of liquidity risk strategies, policies, procedures, systems, tools and limits and underlying assumptions, review of the ALM standards, review of the results of alternative stress scenarios, and review of contingency plans</li> <li>Review of the market risk management framework</li> <li>Check that the compensation policy is compatible with the risks</li> <li>Examination of the adequacy of the prices of products and services offered to clients with the risk strategy of Natixis</li> <li>Reporting of Securities Based Swap Dealer exposures</li> </ul>
Internal control	<ul> <li>Review of assignments conducted by Natixis Internal Audit and Group General Inspection during the fiscal year</li> <li>Presentation of the report on internal control</li> <li>Evaluation of the effectiveness of the internal control framework and procedures in place, in accordance with the French Ministerial Order of November 3, 2014</li> <li>Presentation of the 2022 Natixis Internal Audit budget</li> <li>Review of the 2022 audit plan</li> <li>Review of Group General Inspection and internal audits of CIB and AWM</li> <li>Presentation of the 2023 draft audit plan for Natixis CIB</li> <li>Review of CIB and AWM internal audits</li> <li>Follow-up of internal audit recommendations</li> </ul>
Compliance	<ul> <li>Update on cybersecurity and technological risks</li> <li>Compliance status and regulatory reporting (BCP, outsourcing)</li> <li>Update on compliance monitoring activity and results (bi-annual review)</li> <li>Annual MIFID II update (product governance, registration system and complaints)</li> </ul>
Others	<ul> <li>Update on risk management and compliance at Natixis IM</li> <li>Presentation of the M&amp;A Boutiques Governance model</li> <li>Update on the Apollo and IRB Repair programs</li> <li>Update on the activity, strategy and risks of several business lines (FX &amp; Rates, Commodities, Distribution/Syndication, Trade Finance)</li> <li>Review of the SREP letter and follow-up letters and action plans following on-site inspections (OSI) of the European Central Bank</li> </ul>

#### 2.2.2.3 The US Risk Committee

The US Risk Committee was created in 2016 to meet an American regulatory requirement (Dodd Frank Act) applicable to foreign banks established in the United States and meeting certain activity threshold criteria.

#### A - Organization

In order to take into account the particularities of the US regulatory environment, the US Risk Committee is now composed of seven members (namely the five members of the Risk Committee and two members based in the United States).

As of February 8, 2023, its members are:

Laurent Seyer	Chairman	
BPCE, represented by Catherine Halberstadt	Member	
Catherine Pariset	Member	
Christophe Pinault	Member	
Laurent Roubin	Member	
Catharine Lemieux	Member <sup>(a)</sup>	
Ronald Cathcart	Member <sup>(a)</sup>	

(a) Ronald Cathcart and Catharine Lemieux joined the US Risk Committee as associate members based in the United States at the end of the meeting of May 6, 2022. The Committee wished to add their specific expertise in risk management and their in-depth knowledge of the US regulatory environment. This reinforces the Committee's collective expertise to serve its mission of supervising the CUSO (Combined US Operations) environment.

#### B - Role and powers

The US Risk Committee is tasked with monitoring the management of risks related to Natixis' combined US Operations.

#### C - Work of the US Risk Committee in 2022

The US Risk Committee met five times in fiscal year 2022. Its work focused on the following points:

#### Risk management framework:

- Annual review of the USRC Charter and changes in the composition of the Committee,
- Annual review of the "risk management framework" policy,
- Annual assessment of the quality of the risk management framework,
- Validation of the 2022 annual action plan,
- Human resources review of the risk and compliance functions,

#### Risk management:

- Update on risk tolerance and exposure,
- Annual review of CUSO policies:
  - "Enterprise Risk Management",
  - Model risk management,
  - Identification and assessment of risks,
- Annual risk appetite review,
- Annual review of the US Contingency Funding Plan.

#### Compliance, permanent control, internal control:

- Update on the compliance risk management program,
- Review of the compliance function dashboard,
- Review of the cybersecurity report,
- Update on the management of cybersecurity vulnerability patches,
- Quarterly review of the control plan and monitoring of identified problems ("issues").

#### Regulatory news:

Periodic review of the regulatory environment.

#### Internal audit:

• Periodic monitoring of the conclusions of the Loan Review and the Audit.

#### Business line presentations:

- Update on the activity of the business lines,
- Detailed update on the Real Estate & Hospitality Finance, Acquisition & Strategic Finance business line, on the main affiliates of Natixis IM US.

#### 2.2.2.4 Compensation Committee

#### A - Organization

The Compensation Committee has six members. As of February 8, 2023, the Compensation Committee consisted of:

Chairman
Member

Three of the members are independent (Anne Lalou, Diane de Saint Victor and Nicolas de Tavernost).

The Compensation Committee has been chaired by Nicolas de Tavernost since August 6, 2013.

Henri Proglio (non-voting member) also participates in the meetings of the Compensation Committee.

The number of independent directors on the Compensation Committee is not greater than half the total number of members, despite the recommendation of the Afep-Medef code. It has a balanced composition (50% independent, 50% non-independent) and is chaired by an independent director (see summary table on compliance with Afep-Medef code recommendations in section [2.1.3] of this chapter). Furthermore, the opinions and proposals of the Compensation Committee are adopted if the majority of members present, including the Chairman, vote for them.

#### B - Role and powers

The role of Natixis' Compensation Committee is to prepare the decisions that Natixis' Board of Directors issues with regard to compensation, including that of Natixis employees who have a significant impact on the Company's risk. The Compensation Committee's powers and operating procedures are detailed in the Internal Rules, the latest version of which was approved on December 17, 2014 by the Board of Directors.

The Compensation Committee is responsible for submitting proposals to Natixis' Board of Directors concerning:

- the amount and terms of compensation paid to the Chairman of the Board of Directors of Natixis, including benefits in kind, pension plans and collective personal protection insurance, as well as the allocation of stock options or share purchases;
- the amount and terms of compensation paid to the CEO and, where applicable, one or more Deputy CEOs, including benefits in kind, pension plans and collective personal protection insurance, as well as the allocation of stock options or share purchases;

- rules for allocating compensation to Natixis directors and the total amount submitted to the shareholders at Natixis' General Shareholders' Meeting for a decision;
- the monitoring of the compensation of the Chief Risk Officer and the Compliance Officer;
- whether Natixis' compensation policy complies with regulations, including for the category of staff referred to in the French Ministerial Order of November 3, 2014, as well as for employees referred to in French Law No. 2013-672 on the Separation and Regulation of Banking Activities ("SRAB") and Section 619 of the US Dodd-Frank Wall Street Reform and Consumer Protection Act (the "Volcker Rule"), or regulated categories of staff within Asset Management (AIFMD) or Insurance activities (Solvency II);
- the annual review of Natixis' compensation policy, specifically those employee categories whose professional activities are likely to have a significant impact on the risk profile of Natixis or the Group.

The Compensation Committee may have cause to review and issue an opinion on the insurance taken out by Natixis to cover its Executive directors' liability.

The Compensation Committee examines employee savings schemes.

Natixis' Chief Executive Officer provides the Compensation Committee with any documents that may assist it in performing its duties and to ensure it is fully informed.

The Compensation Committee relies, where necessary, on Natixis' Internal Control Departments or external experts.

Minutes of the Compensation Committee meetings are prepared by HR in conjunction with the Secretary of the Board of Directors. These minutes are shared with the Compensation Committee members and approved at the following session. The Board of Directors is made aware of the Committee's work so that it can make fully informed decisions.

## C – Work of the Compensation Committee in 2022

The Compensation Committee met four times in fiscal year 2022. The attendance rate was 96% for the year as a whole.

Each director's individual attendance rate at Compensation Committee Meetings is provided in section [2.1.4] of this chapter (see *directors' individual fact sheets*).

Within a reasonable amount of time before a Committee Meeting, a digital file containing the items on the agenda is sent to each director via a secure digital platform for review and analysis in preparation for the meeting.

Executive corporate officers • Review of the compensation of the Chairman of the Board of Directors for 2021 fiscal year and approval of the compensation principles for the fiscal year 2022 • Review of the compensation of the Chief Executive Officer for 2021 fiscal year and validation of the compensation principles for fiscal year 2022 Compensation policy 2022 variable compensation of the Chief Executive Officer and discussions on strategic criteria Compensation components of the new Chief Executive Officer and regulations Compensation policy for members of the Board of Directors Compensation components of the new Chairman of the Board of Directors Review of regulatory aspects Update of Natixis' compensation policy Variable compensation allocated in respect of 2021 fiscal year Variable compensation in respect of fiscal year 2021 for the control functions and regulated staff Changes on the 100 highest compensations + executives and heads of control functions of the European affiliates of the AWM division Framing of variable compensation packages for 2022 fiscal year NCIB's 2022 variable compensation package trajectory Policy on deferred variable compensation • Deferred variable compensation: update on acquisitions under previous deferred (PFP) plans and information on the consequences of the distribution in the context of the acquisition by BPCE of the Insurance and Payments business lines Annual review of the recommendations of the Afep-Medef Code relating to compensation Individual information on the 100 highest compensations and on the executives & heads of control functions of the European affiliates of the AWM division Equal pay policy and professional gender equality and annual update on equal pay Update on employee savings plans Update on the results of the 2021 gender equality index Review of specific Risk and Compliance targets (2021 review & presentation of 2022 targets) Conclusions of the audit mission on CRD risk takers

#### In 2022, the Committee focused on the following areas:

2.2.2.5 The Appointments Committee

#### A - Organization

The Appointments Committee has six members. As of February 8, 2023, its members are:

Diane de Saint Victor	Chairwoman
Philippe Hourdain	Member
Anne Lalou	Member
Laurent Roubin	Member
Valérie Savani (since December 15, 2022 – position previously held by Didier Dousset)	Member
Nicolas de Tavernost	Member

Three of the six members are independent (Anne Lalou, Diane de Saint Victor and Nicolas de Tavernost). The number of independent directors on the Appointments Committee is not greater than half the total number of members, despite the recommendation by the Afep-Medef code. It has a balanced composition (50% independent, 50% non-independent) and is chaired by an independent director (see summary table on compliance with Afep-Medef code recommendations in section [2.1.3] of this chapter). Furthermore, the opinions and proposals of the Appointments Committee are adopted if the majority of members present, including the Chairwoman, vote for them.

Natixis' Chief Executive Officer is involved as required with the Appointments Committee's work.

The Appointments Committee was chaired by Diane de Saint Victor since April 4, 2019 to February 8, 2023 inclusive, the date on which she resigned from her duties as Director, Chairwoman and member of the Appointments Committee, member of the Compensation Committee and Strategic Committee of Natixis.

#### B - Role and powers

The responsibilities assigned to Natixis' Appointments Committee are, in essence, reviewing the selection of corporate officers and members of the Board, and assessing their individual and collective expertise, as well as the effectiveness of the Board of Directors. The Appointments Committee's powers and operating procedures are described in detail in the Internal Rules of the Board of Directors, the latest version of which was approved on December 17, 2014.

The Appointments Committee's primary duties are:

- issuing an opinion and, upon request from Natixis' Board, making proposals and recommendations to the Board of Directors on the appointment of a Chief Executive Officer and, when appropriate, one or more Deputy Chief Executive Officers of Natixis;
- issuing an opinion and making recommendations to the Board of Directors on the selection/appointment of directors;
- evaluating the balance and diversity of knowledge, skills and experience that the Board members have, both individually and collectively;
- detailing the duties and the qualifications required for serving on Natixis' Board of Directors, and assessing the time to be spent on that service;
- deciding on a set of targets for the balanced representation of men and women on the Board of Directors. The Committee prepares a policy aimed at achieving those targets. Natixis' target and policy as well as the implementation procedures are made public;
- periodically, at least once a year, assessing the structure, size, composition and effectiveness of the Board of Directors with regard to the responsibilities that are assigned to it, and submitting any useful recommendations to the Board;
- periodically, at least once a year, assessing the knowledge, skills and experience of the Board of Directors, both individually and collectively, and presenting it with a report on this topic; and

 periodically reviewing the policies of the Board of Directors on selecting and appointing Natixis' executive directors, if applicable the Deputy Chief Executive Officers and the Chief Risk Officer and making recommendations thereon.

Qualification as an independent director is discussed by the Appointments Committee, which prepares a report for the Board of Directors. Each year, before the publication of the annual report, based on this report, the Board of Directors reviews the status of each of its members based on independence criteria set out in the Board of Directors' Internal Rules (see section [2.2.1.2 A] of this chapter).

Minutes of the Appointments Committee Meetings are prepared by the secretary of the Board of Directors. These minutes are shared with the Appointments Committee members and approved at the following session. The Board of Directors is made aware of the Committee's work so that it can make fully informed decisions.

#### In 2022, the Committee focused on the following areas:

## C – Work of the Appointments Committee in 2022

The Appointments Committee met five times in fiscal year 2022. The attendance rate was 90%.

Each director's individual attendance rate at Appointments Committee Meetings is provided in section [2.1.4] of this chapter (see directors' individual fact sheets).

Within a reasonable amount of time before a Committee Meeting, a file containing the items on the agenda is sent to each director via a secure digital platform for review and analysis in preparation for the meeting.

Independence of directors	<ul> <li>Verification of independence criteria for each director and assessment of the qualifications of independent directors</li> </ul>
Makeup of the Board of Directors and reorganizing governance	<ul> <li>Analysis of the qualifications needed for the duties carried out on the Board of Directors</li> <li>Assessment of the balance and diversity of knowledge, skills and experience available to the directors individually and collectively, including the review of the skills mapping of the members of the Board of Directors and of the Special Committees</li> </ul>
	<ul> <li>Identification of a person or a dominant group within the Board of Directors who might be detrimental to Natixis' interests</li> </ul>
	<ul> <li>Opinion on the co-opting and appointment of the new Chairman of the Board of Directors</li> <li>Opinion on the appointment of Natixis' new Chief Executive Officer</li> </ul>
	<ul> <li>Opinion on the co-opting of three directors and their appointment to the Special Committees</li> </ul>
	<ul> <li>Summary of the assessment of the work of the Board of Directors and its Special Committees for fiscal year 2021 and fiscal year 2022</li> </ul>
	Launch of the succession process for the Chief Executive Officer of Natixis
	Review of the succession plan for the Chief Executive Officer
	Annual review of governance policies
	<ul> <li>Review of the draft resolutions relating to the composition of the Board of Directors to be submitted to the General Shareholders' Meetings of March 22 and to the Annual General Shareholders' Meeting of May 24, 2022</li> </ul>

## D – Succession plan for executive corporate officers

#### 2.2.2.6 The Strategic Committee

With regard to the succession plan for the Chairman of the Board of Directors of Natixis, it should be noted that pursuant to an internal governance rule specific to the Group, the Chairman of the BPCE Management Board is also the Chairman of the Natixis Board of Directors.

As part of its work, the Appointments Committee reviews on a regular basis the succession plan for the Chief Executive Officer.

Through its work and discussions, the Appointments Committee has developed a plan that is adapted to short-, medium- and long-term situations while making diversity, in all its components, a key element. The Committee enlisted the services of a specialized consulting firm to assess and implement the plan.

The Chairman of the Board of Directors was involved in the preparation of this plan both to ensure its consistency with the practices of the Company and more broadly of Groupe BPCE, and to take into account the high potential internal profiles of the Group.

To carry out its mission, the Appointments Committee keeps the Board of Directors informed of the progress of its work and coordinates with the Compensation Committee.

#### The Strategic Committee is made up of all the directors and the non-voting member. Depending on the topics being discussed, certain members of Natixis' Senior Management Committee are invited to participate on the Strategic Committee. External persons

The Strategic Committee has been chaired by Anne Lalou since February 10, 2016.

#### B - Role and powers

may also participate on the Committee.

A - Organization

The responsibilities assigned to the Strategic Committee are to thoroughly examine the overall strategy of Natixis and its business lines, and to share Senior Management's vision for Groupe BPCE.

In addition, the meetings of this Committee are opportunities for the Board of Directors to get to know the management team that works with the Chief Executive Officer better and improve the Board's working methods.

#### C – Activity of the Strategic Committee in 2022

The Strategic Committee meets at least once a year. In 2022, the Strategic Committee met once.

The attendance rate was 81%.

Each director receives the documents related to the agenda within a reasonable timeframe via a secure digital platform.

In 2022, the Natixis Strategic Committee examined the following points:

- the macro-financial environment;
- talents;
- energy;
- technology;
- geopolitical developments in APAC;
- external growth opportunities in Asset Management.

# 2.2.2.7 The Environmental and Social Responsibility (ESR) Committee

#### A - Organization

The ESR Committee has four members:

Anne Lalou	Chairwoman
Dominique Duband	Member
Sylvie Garcelon	Member
Laurent Seyer	Member

Two of the members are independent (Anne Lalou and Laurent Seyer).

The ESR skills of the four members are recognized by the Board of Directors. Laurent Seyer, Chairman of the Risk Committee, provides his expertise in terms of risks and facilitates coordination of work with the Risk Committee.

#### B - Role and powers

Natixis' ESR Committee has Internal Rules specifying its powers and its operating procedures, which were approved by the Board of Directors on December 17, 2020.

In general, the ESR Committee ensures, in accordance with Article L.225-35 of the French Commercial Code, that environmental and social issues are taken into account by the Board of Directors when determining the Company's business guidelines and their implementation.

In 2022, the Committee focused on the following areas:

The main tasks of the Committee are:

- to review the Group's ESR strategy and commitments, particularly in relation to the green and sustainable finance strategy of all its business lines;
- to examine the results of actions taken by Natixis to reduce its own environmental footprint (control of resource consumption, waste management and mobility practices) and that of its financing and investment activities;
- to monitor employee awareness-raising measures;
- to examine, in conjunction with the Compensation Committee, the procedures for taking into account non-financial criteria in the compensation policy for executive corporate officers;
- to examine ESR risks in conjunction with the Risk Committee and the impact of environmental and societal issues in terms of investment, economic performance and reputation;
- to monitor the reporting systems, the preparation of non-financial information and, in general, any information required by current ESR legislation in relation to Groupe BPCE.

Minutes of the ESR Committee Meetings are prepared by the secretary of the Board of Directors. These minutes are shared with the ESR Committee members and approved at the following session. The ESR Committee reports on its work to the Board of Directors and more specifically presents its conclusions for discussion and, where applicable, for deliberation.

#### C – Activity of the ESR Committee in 2022

The ESR Committee met twice during the 2022 fiscal year. The attendance rate was 100%.

Each director's individual attendance rate at ESR Committee Meetings is provided in section [2.1.4] of this chapter (see directors' individual fact sheets).

Within a reasonable amount of time before a Committee Meeting, a file containing the items on the agenda is sent to each director via a secure digital platform for review and analysis in preparation for the meeting.

Strategy	<ul> <li>The ESR function within the Group: structure, organization and committees</li> <li>Review of the ESR KPIs</li> <li>Strategic Plan and other indicators</li> <li>Review of the ESR criteria used as part of the executive compensation policy</li> </ul>	
Other items	<ul> <li>Review of the monitoring of Natixis environmental footprint</li> <li>The sustainable finance market: main products and positioning</li> <li>Regulatory and judicial overview</li> <li>Direct impacts of Natixis S.A., sobriety plan and MyGreenFootPrint demonstration</li> </ul>	

## 2.2.3 Senior Management

As of February 8, 2023, Senior Management is structured around the Chief Executive Officer, Stéphanie Paix, and the Senior Management Committee, whose activities for 2022 are detailed below (see section [2.2.3.4] below).

The members, alongside the Chief Executive Officer, were as follows:

- Nathalie Bricker (Chief Financial Officer, Executive director);
- Jennifer Baert<sup>(1)</sup> (General Counsel in charge of compliance, legal, sustainability, governance & regulatory affairs; Executive director);
- Mohamed Kallala (Global Head of Natixis Corporate & Investment Banking businesses);
- Rajâa Meghar<sup>(2)</sup> (Chief Risk Officer);
- Tim Ryan (Head of Asset and Wealth Management division);
- Véronique Sani (Chief Operating Officer);
- Cécile Tricon-Bossard (Chief Human Resources Officer).

The Senior Leaders, whose activity is detailed below (see Section [2.2.3.5] below), brings together, in addition to the members of the Senior Management Committee, the heads of certain core business lines and support functions essential to the running of the Company.

#### 2.2.3.1 Gender balance within the Senior Management Committee and the top 10% of positions with the highest responsibility

#### A – Gender diversity policy within the Senior Management Committee

The balanced representation of women and men on the governing bodies, which include the Board of Directors and the Senior Management Committee, is a key issue at Natixis. The diversity policy applied to the Board of Directors is described in section [2.2.1.1. C] of this chapter.

In 2019, the Company signed the United Nations Principles for Gender Equality. By signing the seven principles for the empowerment of women, Natixis is committed to implementing gender equality governance at the highest level of the Company.

As part of the 2024 strategic plan, Natixis has set itself targets for increasing diversity in all its leadership circles, with a target of 35% by the end of the plan.

At the date of publication of the universal registration document, the representation rate of women on Natixis' Senior Management Committee was 75%.

Natixis has thus gone from a Senior Management Committee composed exclusively of men six years ago, to a Committee composed today of two men and six women, each holding strategic positions. Natixis is determined to be exemplary both in terms of significantly increasing the representation of women and as regards the profiles of women who hold the highest positions in support activities and business lines.

This rise of women in governing bodies is the result of a specific action plan initiated several years ago structured around:

 the setting of quantified targets and monitoring in each business line;

- strong competency-based Human Resources and recruitment processes;
- succession plans that systematically include female profiles;
- blended career development programs.

With regard to the latter, in 2019 Natixis built and implemented the "Women's Sponsorship Program" to enable the most talented female employees to benefit, for one year, from the support of a member of the Senior Leaders. The objective is to promote these female talents, increase their visibility and thus actively prepare their access to career opportunities within Natixis.

In addition, coaching programs dedicated to women such as "career success for women" have been offered for more than ten years. They enable employees to develop their leadership skills and assert their ambitions every year.

## B – Gender balance in the top 10% of positions with the highest responsibility

31% of women hold positions among the top 10% of positions of highest responsibility, which correspond to the Leadership circle of "Ambassador Leaders" (equivalent to the top 200) including the members of the Senior Management Committee and the Senior Leaders of Global Financial Services (GFS).

#### 2.2.3.2 Chief Executive Officer

The Chief Executive Officer is responsible for the Natixis' Senior Management, in accordance with the Board of Directors' decision of April 30, 2009 to separate the offices of Chairman of the Board of Directors and Chief Executive Officer.

Nicolas Namias was appointed by the Board of Directors on August 3, 2020 for a term of four years ending at the close of the Natixis General Shareholders' Meeting called in 2024 to approve the financial statements for the fiscal year ending December 31, 2023.

On October 28, 2022, Nicolas Namias was appointed Chairman of the Management Board of BPCE with effect from December 3, 2022. This change of governance within BPCE implies, in accordance with the Group rule, the appointment of Nicolas Namias as Chairman of the Board of Directors of Natixis and the resignation of the latter from his duties as Chief Executive Officer.

Accordingly, the Board of Directors Meeting of December 1, 2022 appointed Stéphanie Paix as Chief Executive Officer of Natixis for a term of four years from December 3, 2022, expiring at the end of the Natixis General Shareholders' Meeting called in 2026 to approve the financial statements for the fiscal year ending December 31, 2025.

Therefore, Stéphanie Paix is, as of December 3, 2022, Executive director of Natixis within the meaning of Articles L.511-13 and L.532-2 of the French Monetary and Financial Code.

The Chief Executive Officer may delegate a portion of his/her powers to any corporate officer of his/her choosing, with or without the option of substituting one for another. In light of this fact, Natixis has a comprehensive system for assigning and monitoring delegations of power and of signing authority, which encompasses the delegation of Senior Management Committee to members of the Senior Management Committee. Furthermore, each business line and support function has defined and regularly updates its own signing authority rules, in keeping with the principles laid down by Senior Management.

Jennifer Baert was appointed General Counsel in charge of compliance, legal, sustainability, governance & regulatory affairs on August 29, 2022, replacing André-Jean Olivier. She was appointed as an Executive director of Natixis by the Board of Directors on February 8,2023.

<sup>(2)</sup> Rajâa Meghar was appointed Chief Risk Officer on January 5, 2023, replacing Franck Leroy.

On the Chief Executive Officer's recommendation, the Board of Directors may appoint one to five Deputy Chief Executive Officers from among the directors or otherwise to assist the Chief Executive Officer.

In conjunction with the Chief Executive Officer, the Board of Directors determines the scope and duration of the powers conferred upon the Deputy Chief Executive Officers. They have the same powers with respect to third parties as the Chief Executive Officer.

#### Disclosure of non-conviction

The Chief Executive Officer has not been convicted, directly or indirectly, of fraud, filed for bankruptcy, liquidation, receivership or companies put into administration, convicted and/or punished by the authorities, disqualified from acting as a member of administrative, management or supervisory bodies of an issuer, or from acting in the management or conduct of the business of an issuer within at least the previous five years.

#### Conflicts of interest

There is no potential conflict of interest between the duties of the Chief Executive Officer towards Natixis and his private interests and/or other duties towards third parties.

In addition, there are no service agreements binding the Chief Executive Officer to Natixis that could confer benefits according to the terms of such an agreement and that might call into question his independence or interfere in his decision-making.

#### 2.2.3.3 Executive directors

In accordance with Articles L.511-13 and L.532-2 of the French Monetary and Financial Code, as of February 8, 2023, Natixis has three Executive directors: Stéphanie Paix<sup>(1)</sup>, Chief Executive Officer; Nathalie Bricker, Chief Financial Officer and Jennifer Baert<sup>(2)</sup>, General Counsel in charge of compliance, legal, sustainability, governance & regulatory affairs.

As Executive directors, Stéphanie Paix, Nathalie Bricker and Jennifer Baert stand surety and assume full liability toward the supervisory authorities, and specifically the French Prudential Supervisory Authority and the European Central Bank (ECB), for the following activities:

- the effective determination of the Company's activity;
- the accounting and financial information;
- the internal control;
- the determination of capital requirements.

In this context, the Executive directors are authorized to request and receive all useful information from any division, department, controlled entity or subsidiary of Natixis.

In the event of the absence of the executive corporate officer, the other Executive directors will ensure business continuity until the Board of Directors appoints a new Chief Executive Officer based on a recommendation by the Appointments Committee.

#### 2.2.3.4 Activities of the Senior Management Committee

Following Natixis' conversion into a joint stock company with a Board of Directors, a Senior Management Committee was set up in early May 2009 in order to examine and validate the Company's main decisions and steer its management.

Barring exceptions, it meets weekly, chaired by the Chief Executive Officer. During fiscal year 2022, it was composed of the heads of the following two business lines: Asset & Wealth Management, Corporate & Investment Banking, as well as of the main managers of the functional departments.

Except where circumstances prevented them from doing so, the members of the Senior Management Committee were present at all meetings in 2022. Representatives from the business lines or different support functions were invited to present projects or policies falling within their departmental remits.

Work on the 2021-2024 "BPCE 2024" strategic plan, initiated in 2020, continued during 2022. The "BPCE 2024" plan is based on three major areas for Natixis' business lines: diversifying for the benefit of clients and development, committing to the energy transition and SRI finance, and transforming and investing to create sustainable value. The 2018-2020 "New Dimension" plan enabled Natixis to be recognized by its clients as a house of expertise, driven by an entrepreneurial spirit. The 2021-2024 strategic plan reflects the ambition to continue to develop the business franchises in all regions.

2022 was also marked by the continuation of Groupe BPCE's project to develop the Group's business lines and simplify the Group with the transfer of the Insurance and Payments business lines in March 2022. In addition, the Global Financial Services division was created, which brings together Groupe BPCE's global business lines - Asset & Wealth Management and Corporate & Investment Banking.

In 2022, the Senior Management Committee studied and approved all the strategic orientations, but also all the strategic transactions carried out by Natixis during the year, before presentation to the Company's Board of Directors. In particular, it examined external growth opportunities and supervised various projects and initiatives.

In terms of strategic transactions, the Senior Management Committee initiated the final divestment of Coface on January 6, 2022, with the disposal of the remaining capital. In Asset & Wealth Management, Natixis Investment Managers (Natixis IM) and H2O Asset Management finalized the agreement on the unwinding of their partnership on March 25, 2022. Ostrum Asset Management, an affiliate of Natixis Investment Managers, and Seeyond established a draft merger agreement for the absorption of Seeyond by Ostrum Asset Management on November 25, 2022. Natixis IM and La Banque Postale finalized the acquisition by Natixis IM of La Banque Postale's stakes in Ostrum AM (45%) and AEW Europe (40%) and extended their industrial partnerships in asset management until the end of 2030. With these transactions complete, Natixis IM now owns 100% of Ostrum AM and AEW Europe. These transactions followed consultation with the relevant employee representative bodies and approval from the competent regulatory authorities.

(2) Jennifer Baert was appointed Executive director of Natixis by the Board of Directors on February 8,2023.

Nicolas Namias ceased to be an Executive director of Natixis on December 2, 2022, a position he had held since his appointment as Chief Executive Officer by the Board of Directors on August 3, 2020.



The Senior Management Committee also oversaw the implementation of Natixis' ESR strategy. Within Corporate & Investment Banking, Natixis CIB, work continued to stabilize the balance sheet temperature trajectory by 2050, in line with the Paris Agreement, based on the proprietary Green Weighting Factor method.

Beyond the environmental transition, the Senior Management Committee supported the discussions on the challenges of technological transition for clients and in particular the creation of the Tech Hub by Natixis CIB.

The Senior Management Committee also encouraged initiatives in favor of employee engagement and diversity with identified objectives concerning diversity and inclusion for 2024. Natixis reaffirmed its desire to guarantee its employees an inclusive working environment.

The Senior Management Committee oversaw the management and monitoring of the impacts of the crisis linked to the war in Ukraine through the implementation of a strengthened monitoring framework for the situation.

The Senior Management Committee regularly examined the Company's business development and results during its meetings throughout the year. It reviewed the annual, half-yearly and quarterly financial statements before their presentation to the Board of Directors.

Furthermore, the Senior Management Committee oversaw Natixis' adaptation to changes in the economic and regulatory environment in the banking sector. Specifically, it regularly monitored any regulatory changes and initiatives.

After in-depth discussions with the businesses and support functions involved, the Senior Management Committee approved the main management decisions, and prepared the budget and capital trajectory, the enhanced and Risk Appetite Framework, internal stress tests and ICAAP report. In addition, it approved the terms and conditions governing mandatory annual negotiations and the compensation review policy, the appointment of senior managers, and all significant projects or investments/divestments.

Furthermore, the Senior Management Committee monitored the management, risk management and compliance measures within Natixis, and regularly reviewed changes in the Company's risks, as well as the consequences of audits. It also focused on conduct-related issues.

#### 2.2.3.5 Activities of the Senior Leaders

In addition to the members of the Senior Management Committee, the Senior Leaders brings together the heads of certain business lines and support functions essential to the Company's operations.

In 2022, the Senior Leaders met several times during seminars where its members were invited to share their reflections on the orientations proposed by the Senior Management Committee and to integrate managerial information for distribution to the teams.

At March 1, 2023, the Senior Leaders has around sixty members.

# 2.3 Compensation policy for corporate officers

This part presents:

- The principles of the compensation policy (i) for non-executive corporate officers, i.e. directors and Chairman of the Board of Directors, and (ii) executive officers, i.e. the Chief Executive Officer;
- The elements of compensation paid or allocated in respect of the past financial year (i) to the Chairman of the Board of Directors and (ii) to the Chief Executive Officer.

Information relating to the composition and roles and powers of the Compensation Committee are presented in the section of the chapter on corporate governance (see section [2.2.2.4]).

## 2.3.1 Compensation policy for corporate officers

Natixis' compensation policy is a key element in the implementation of the company's strategy and its sustainability. The Board of Directors ensures that it is in the social interest. It ensures a balance between the different components of compensation and benefits granted, it is adapted to the functions performed and is structured to encourage commitment of employees over the long term and strengthen the attractiveness of the company while not encouraging excessive risk-taking.

It reflects the individual and collective performance of the businesses and employees, and incorporates financial performance criteria and qualitative, including in particular criteria relating to the environmental and social responsibility (ESR). It also participates in the alignment over time of the interests of the various stakeholders of Natixis, taking care not to be a vector of conflicts of interest between employees and clients and to promote behaviors in line with Natixis' culture and rules of good conduct, as reflected in the Natixis Code of Conduct. The compensation policy also incorporates the fundamental objectives pursued by Natixis in terms of equality in the workplace and non-discrimination.

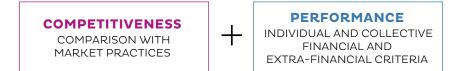
In order to guarantee the independence and relevance of the process of determination or revision of the compensation policy, the Remuneration Committee (whose role is detailed in the section 2.2.2.4 of this chapter) conducts an annual review of the principles of the compensation policy and makes proposals to the Board of Directors. Together they make sure the rules are followed: management of conflicts of interest provided for by the provisions applicable laws as well as those provided for by the regulations inside the Board of Directors.

Natixis' compensation policy complies strictly with the regulatory framework specific to countries and sectors of activity in which Natixis operates, including, by way of illustration, CRD, SRAB and Volcker Law, AIFMD, UCITS, IFD, MIFID and IDD.

The compensation of executive corporate officers falls within the framework of the Natixis compensation policy applicable to all employees, which is detailed, in particular for the categories of staff whose professional activities have a significant impact on Natixis' risk profile, in the annual report on remuneration policies and practices published each year before the general meeting of shareholders.

The two main principles underlying the fixing of the elements of remuneration of the executive corporate officers of Natixis by the Board of Directors after consulting the Compensation Committee are the following :

- The competitiveness of the various components, measured on the basis of comparisons with market practices for similar items;
- The link with performance.



In exceptional circumstances, the Board of Directors may adapt certain provisions of the compensation policy, while maintaining an approach that is coherent with the main principles of this policy. If there is a change in governance or a new corporate officer is appointed, the Board of Directors monitors compliance with the core principles of the compensation policy and may decide to deviate therefrom depending on the interested parties' profiles.

## 2.3.2 Non-executive corporate officers

The members of the Board of Directors of Natixis receive compensation subject to the terms and conditions set out below.

The overall annual budget for compensation to be allocated to members of the Board of Directors was once again capped at  $\in 650,000$  for the 2022 fiscal year (see the  $36^{th}$  resolution of the Combined General Shareholders' Meeting of May 19, 2015).

On the basis of fifteen directorships and one non-voting member, the compensation of the members of the Board of Directors complies with the following rules:

	Compensatio	n
Governing body	Fixed portion (prorated to the term of office)	Variable portion
Board of Directors		
Chairman	N/A	N/A
Member	€8,000	€2,000/meeting (capped at seven meetings)
Audit Committee		
Chairman	€17,000	€2,000/meeting (capped at six meetings)
Member	€3,000	€1,000/meeting (capped at six meetings)
Risk Committee (including t	he US Risk Committee)	
Chairman	€17,000	€2,000/meeting (capped at ten meetings)
Member	€3,000	€1,000/meeting (capped at ten meetings)
Appointments Committee		
Chairman	€15,000	€2,000/meeting (capped at three meetings)
Member	€2,000	€1,000/meeting (capped at three meetings)
Compensation Committee		
Chairman	€15,000	€2,000/meeting (capped at four meetings)
Member	€2,000	€1,000/meeting (capped at four meetings)
ESR Committee		
Chairman	€12,000	€2,000/meeting (capped at two meetings)
Member	€2,000	€1,000/meeting (capped at two meetings)
Strategic Committee		
Chairman	N/A	€12,000/meeting (capped at one meeting)
Member	N/A	€2,000/meeting (capped at one meeting)

Board Members receive a fixed portion of  $\notin$ 8,000 per year for participating in Board Meetings as well as a variable portion of  $\notin$ 2,000 per meeting, attributable according to their attendance, with the number of meetings paid over a full year being capped at seven; as a result, the maximum amount paid for meetings of the Board of Directors may not exceed  $\notin$ 22,000 for any directorship.

This amount will be divided between incoming and outgoing Directors in the event of a change in the composition of the Board of Directors during a given fiscal year.

In addition, compensation is earned for participation in the Board's various Special Committees, if applicable, as presented in the table above.

As an example, a director who is also a member (not a Chairman or Chairwoman) of all the Committees would receive €61,000 over a full year for 100% attendance of all the meetings of the Board of Directors and of the Committees.

Given the workload and responsibilities involved in the tasks of Committee Chairs, the compensation paid to them is greater than that paid to the Committee members.

Moreover, in accordance with the rules applicable within Groupe BPCE, the portion of directors' compensation going to BPCE directors is granted and paid directly to BPCE and not to the directors.

Given the waiver by the Chairman of the Board of Directors of any compensation due in respect of his office as a director, it is specified, as necessary, that this policy does not apply to the Chairman of the Board of Directors.

The methods for distributing the fixed and variable compensation of directors were approved by the Board of Directors for the fiscal year 2023, being noted that these may be adapted by the Board of Directors in the event of a change in its composition or a change to take account of an increase in workload or responsibilities.

It is specified that the duration of the terms of office of the members of the Board is detailed in the summary table of the composition of the Board of Directors. Furthermore, the appointment and revocation conditions of the Board of Directors' members are referred to in Article L.225-18 of the French Commercial Code. Any Board member can also resign his or her position without providing a reason. In the event of director's vacancy by death or resignation, the Board of Directors can, between two General Shareholders' Meetings, make temporary appointments. Appointments made by the Board of Directors are subject to ratification to the next General Shareholders' Meeting. And finally, no director is bound by an employment contract and/or a services agreement with the Company.

# 2.3.3 Chairman of the Board of Directors

The compensation of the Chairman of the Natixis Board of Directors is determined by the Board of Directors in consideration of the Chairman's experience and by benchmarking against the market. The Chairman of the Board of Natixis has received a specific compensation of €300,000 gross per year since June 1, 2018. On this basis and in accordance with the principles approved by the General Shareholders' Meeting on May 28, 2021, Laurent Mignon received gross compensation of €276,613 for fiscal year 2022 in connection with his duties as Chairman of the Natixis Board of Directors for the period from January 1, 2022 to December 2, 2022.

On December 1, 2022, the Natixis Board of Directors appointed Nicolas Namias as Chairman of the Board, replacing Laurent Mignon, with effect from December 3, 2022.

Following the delisting of Natixis and the project to simplify its organization following the transfer of the Insurance and Payments business lines, which led to the greater integration of the Company within Groupe BPCE, the specific compensation formerly awarded to the Chairman of the Board of Directors is no longer justified. The function of Chairman of the BOEE Management Board is part of his scope of responsibility and is therefore included in the definition of his compensation as Chairman of the BPCE Management Board. As a result, since December 3, 2022, the Chairman of Natixis' Board of Directors no longer receives compensation for his duties.

## 2.3.4 Chief Executive Officer

#### **Fixed compensation**

The fixed compensation for the Chief Executive Officer is established based on the skills and expertise required to perform his duties and is in line with market practices for similar roles.

Natixis' Board of Directors meeting of December 1, 2022 appointed Stéphanie Paix as Chief Executive Officer, replacing Nicolas Namias, with effect from December 3, 2022.

The annual fixed compensation of Nicolas Namias as Chief Executive Officer for fiscal year 2022 was €1,000,000 gross, i.e. €924,243 gross for the period from January 1, 2022 to December 2, 2022. Stéphanie Paix's annual fixed compensation as Chief Executive Officer was set at €800,000 gross for the 2022 fiscal year, in line with that of Nicolas Namias when taking office, i.e. €62,366 gross for the period from December 3 to 31, 2022.

#### Annual variable compensation

The Chief Executive Officer is also eligible for variable compensation, linked to the Company's performance and subject to the achievement of predetermined objectives, the details of which as well as the achievement rates at the end of the fiscal year are assessed by the Board of Directors after consulting the Compensation Committee. The objectives are based on two types of criteria: (i) quantitative in relation to the financial performance of BPCE and that of the Global Financial Services (GFS) business lines and (ii) strategic covering several dimensions including environmental and social responsibility (ESR).

The annual target variable compensation of Nicolas Namias for 2022 is €1,200,000 gross corresponding to 100% of the fixed compensation, plus the target of the long-term incentive plan (LTIP CDG) of 20% of fixed compensation, which was not awarded in 2021. This target is €1,106,452 gross for the period from January 1, 2022 to December 2, 2022.

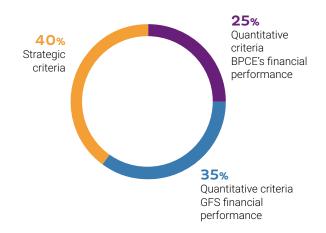
Stéphanie Paix's annual target variable compensation for 2022 is €800,000 gross, i.e. 100% of her fixed compensation. This target is €62,366 gross for the period from December 3, 2022 to December 31, 2022.

The terms of payment of the Chief Executive Officer's annual variable compensation comply with applicable regulations, especially regulatory provisions relating to supervision of compensation provided for by the European Directive CRD V of May 20, 2019. In particular, the payment of a fraction of the variable compensation awarded is deferred over time, is conditional, and is subject to the condition of presence and performance criteria.

The deferred portion of the variable compensation awarded represents at least 40% of the variable compensation awarded and 50% of the annual variable compensation is indexed to the average change over three rolling years in Groupe BPCE's Net Income (Group Share).

As a reminder, the Chief Executive Officer is prohibited from using hedging or insurance strategies, both during the vesting period for components of deferred variable compensation and during the lock-up period.

The objectives defined for fiscal year 2022 were as follows:



#### Rules for determining variable compensation for 2022

For fiscal year 2022, the criteria for determining the annual variable compensation set by the Board of Directors were as follows:

#### Range from 0% to 156.25% of the target, i.e. a maximum of 200% of the fixed compensation

Quantitative criteria BPCE's financial performance*	25%	<ul> <li>4.2% GNP</li> <li>8.3% cost/income ratio</li> <li>12.5% net income (Group share)</li> </ul>
Quantitative criteria GFS financial performance*	35%	<ul><li>11.7% GNP</li><li>11.7% net income (Group share)</li><li>11.7% cost/income ratio</li></ul>
Strategic criteria	40%	<ul> <li>12.5% Launch of GFS and Strategic Plan</li> <li>10% oversight in terms of risks control</li> <li>10% Accentuate the positioning of GFS as a player with an impact on ESR issues in the various business lines</li> <li>7.5% Promote and encourage employee engagement</li> </ul>

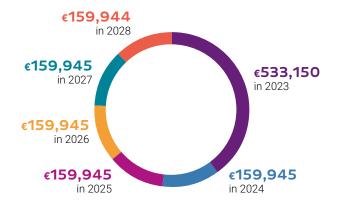
\* Underlying data. For GFS, data calculated at business limits.

On February 8, 2023, the Board of Directors' meeting assessed the Chief Executive Officer's level of performance with regard to the criteria defined for 2022 and, after receiving the opinion of the Compensation Committee, decided to award the Chief Executive Officer:

- for the BPCE quantitative criteria: 140% of the annual bonus target;
- under GFS quantitative criteria: 89.9% of the annual bonus target;
- for strategic criteria: 135% of the annual bonus target.

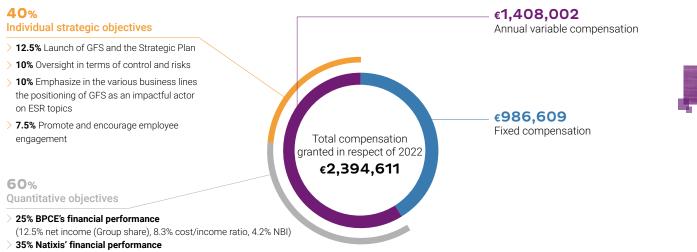
The variable compensation for 2022 is therefore €1,332,874 on a prorated basis until December 2, 2022 for Nicolas Namias corresponding to an overall payout rate of 120.5% (vs.153.2% in 2021, which had been reduced to 144.4% to comply the CRD V regulatory cap of 200% of fixed compensation) and €75,128 prorated from December 3, 2022 for Stéphanie Paix corresponding to an overall payout rate of 120.5%

40% of the variable compensation of Nicolas Namias for 2022 and his term of office as Chief Executive Officer will be paid in 2023, the balance, i.e. 60%, being deferred over five years (from 2024 to 2028) and fully indexed to the average change over three years in Groupe BPCE's net income, Group share. This deferred amount will be paid on a pro rata basis in five annual installments, subject to the presence condition and the fulfillment of performance conditions. Breakdown of the annual variable compensation for fiscal year 2022 by payment schedule for Nicolas Namias for the position of Chief Executive Officer for fiscal year 2022 before indexation



Taking into account the compensation awarded to her for her term of office as Chief Executive Officer of Natixis, and also for her previous duties, 50% of the variable compensation awarded to Stéphanie Paix in respect of 2022 will be paid in 2023, the balance, i.e. 50%, being deferred over five years (2024 to 2028) and fully indexed to the average rolling three-year change in Groupe BPCE's net income, Group share. This deferred amount will be paid on a pro rata basis in five annual installments, subject to the presence condition and the fulfillment of performance conditions.

## Structure of the total compensation awarded for the position of Chief Executive Officer in respect of the 2022 fiscal year



(11.7% NBI, 11.7% net income (Group share), 11.7% cost/income ratio)

#### Fringe benefits

The Chief Executive Officer receives a family allowance in accordance with the same rules as those applied to Natixis employees in France. The Chief Executive Officer also has a company car.

The Chief Executive Officer also receives social protection benefits whose terms are identical to those applicable to Natixis' employees or implemented by Groupe BPCE for its executive directors.

Thus, Nicolas Namias received a family allowance of €2,925 for the period from January 1 to December 2, 2022. The benefit in kind for Nicolas Namias' company car is €9,279 for this same period. Nicolas Namias also received health and personal protection cover, the terms of which are identical to those applicable to Natixis' employees or implemented by Groupe BPCE for its executive directors. The corresponding employer contribution amount for this protection is €23,322.

Stéphanie Paix received benefits in kind related to the company car, which amounted to €390 for the period from December 3 to 31, 2022. Stéphanie Paix also received health and personal protection coverage, the terms of which are identical to those applicable to Natixis' employees or implemented by Groupe BPCE for its executive directors. The corresponding employer contribution amount for this protection is €808.

#### Post-employment benefits

#### Pension Plan

The Chief Executive Officer benefits from mandatory pension plans like all Natixis employees.

During his term of office, Nicolas Namias did not benefit from a supplementary defined-benefit pension scheme (referred to as "Article 39" in reference to the French General Tax Code) or defined-contribution pension scheme (referred to as "Article 83" in reference to the French General Tax Code).

The Board of Directors' meeting of December 1, 2022 decided to maintain the benefit of the supplementary defined-benefit pension plan for Groupe BPCE executive officers (referred to as "Article 39" in reference to the French General Tax Code and subject to Article L. 137-11 of the French Social Security Code), to which the new Chief Executive Officer, Stéphanie Paix, was eligible for her former duties. The terms of this plan are detailed in Chapter 5, part 13.3 of this document.

#### Severance payments

The Chief Executive Officer is eligible for a contract termination payment, the granting of which is subject to the principles and conditions set out below.

The amount of the indemnity is equal to the monthly reference compensation x (12 months + 1 month per year of seniority), the monthly reference compensation being equal to 1/12th of the sum (i) of the fixed compensation paid in respect of the last calendar year of service and (ii) the average of the variable compensation awarded in respect of the last three calendar years of service.

The Chief Executive Officer will not receive contract termination payment in the event of gross negligence or willful misconduct, if he leaves the Company at his initiative to take another position or changes his position within Groupe BPCE, or exercises his right to retire.

Furthermore, in line with the provisions of the Afep-Medef corporate governance code, the right to a benefit is contingent on meeting performance criteria and requirements, as verified by the Board of Directors where appropriate. On February 11, 2021, the Board of Directors of Natixis provided the following update on these criteria and conditions:

- The assessment of the achievement of objectives will be carried out over the previous two fiscal years to reflect the process of defining and monitoring budgets which is carried out over a full fiscal year;
- The data relating to the net income (Group share) and ROE to assess the achievement of the budget will be the underlying data.

On this basis, the performance criteria and conditions are assessed as follows:

 average Natixis underlying net income (Group share) over the two fiscal years preceding departure greater than or equal to 75% of the average budget forecast for the same period;



- 2. average underlying Natixis ROE over the two fiscal years preceding departure greater than or equal to 75% of the average budget forecast for the same period;
- **3.** Natixis cost/income ratio below 75% over the last half-year prior to departure.

The amount of the payment shall be determined based on the number of performance criteria met:

- if all three criteria are met: 100% of the agreed payment;
- if two criteria are met: 66% of the agreed payment;
- if one criterion is met: 33% of the agreed payment;
- if none of the criteria is met: no payment will be made.

As a reminder, the amount of the CEO's contract termination payment, combined with the non-compete indemnity if warranted, may not exceed the equivalent of 24 months of monthly reference compensation.

#### Non-compete indemnities

The non-compete agreement is limited to a period of six months and carries an indemnity equal to six months of fixed compensation, as in force on the date on which the CEO leaves office. On February 11, 2021, the Board of Directors decided on the following items, approved at the General Shareholders' Meeting of May 28, 2021:

- The payment of the non-compete compensation is excluded when the executive director asserts his pension rights;
- In any event, no non-compete compensation may be paid beyond age 65;
- It is also specified that the non-compete compensation must be paid in installments during its term.

The amount of the non-compete compensation, together with the contract termination payment, if applicable, received by the Chief Executive Officer is capped at 24 months of the monthly reference compensation (both fixed and variable).

Upon the departure of the Chief Executive Officer, the Board of Directors must make a decision regarding whether to enforce the non-compete clause.

Nicolas Namias did not receive any severance or non-compete benefits in 2022.

In addition, the criteria for appointing and dismissing the Chief Executive Officer are set out in Articles L.225-51-1 and L.225-55 of the French Commercial Code.

## 2.3.5 Standardized tables compliant with AMF recommendations

#### AMF Table No. 1

#### Summary of the compensation, stock options and shares granted to each executive corporate officer

	Fiscal year 2022	Fiscal year 2021
Nicolas Namias, Chief Executive Officer		
Compensation due or granted for the fiscal year	€2,269,320 <sup>(a)</sup>	€2,609,526 <sup>(a)</sup>
Value of options granted during the fiscal year	€0	€0
Value of performance shares granted during the fiscal year	€0	€0
TOTAL	€2,269,320	€2,609,526
Nicolas Namias' other compensation for his duties at BPCE	€0	€0
Stéphanie Paix, Chief Executive Officer		
Compensation due or granted for the fiscal year	€137,884 <sup>(b)</sup>	N/A
Value of options granted during the fiscal year	€0	N/A
Value of performance shares granted during the fiscal year	€0	N/A
TOTAL	€137,884	N/A
Other compensation granted to Stéphanie Paix for her duties at BPCE	€985,237	N/A
Laurent Mignon, Chairman of the Board of Directors		
Compensation due or granted for the fiscal year	€276,613	€300,000
Value of options granted during the fiscal year	€0	€0
Value of performance shares granted during the fiscal year	€0	€0
TOTAL	€276,613	€300,000
Laurent Mignon's other compensation for his duties at BPCE	€1,238,974	€2,780,529

(a) Including €2,925 family allowance and €9,279 of benefits in kind for the company car in 2022, and €447 family allowance and €9,079 of benefits in kind for the company car in 2021.

(b) Including a vehicle benefit of €390 in 2022.

#### AMF Table No. 2

#### Summary of the compensation granted to each executive corporate officer

In the tables below:

- The expression "amounts due or granted" refers to compensation and benefits allocated to corporate officers in connection with their duties over the year, irrespective of the payment date;
- The expression "amounts paid" refers to compensation and benefits actually paid to corporate officers in connection with their duties over the year, irrespective of the date granted, and including securities delivery.

	Fiscal ye	ar 2022	Fiscal year 2021	
	Amount due or allocated	Amount paid	Amount due or allocated	Amount paid
Laurent Mignon, Chairman of the Board of Directors				
Fixed compensation for corporate office duties	€276,613	€276,613	€300,000	€300,000
Annual variable compensation	€0	€0	€0	€0
Extraordinary compensation	€0	€0	€0	€0
Directors' fees	€0	€0	€0	€0
Benefits in kind	€0	€0	€0	€0
TOTAL	€276,613	€276,613	€300,000	€300,000
Other compensation of Laurent Mignon in respect of his duties as Chief Executive Officer of Natixis <sup>(a)</sup>	N/A	€100,068	N/A	€350,967 <sup>(a)</sup>
Laurent Mignon's other compensation for his duties at BPCE	€1,238,974	€2,459,174	€2,780,529	€2,091,728
Nicolas Namias, Chief Executive Officer				
Fixed compensation for corporate office duties	€924,243	€924,243	€866,667	€866,667
Annual variable compensation	€1,332,874	€753,455	€1,733,333	€161,112 <sup>(b)</sup>
Extraordinary compensation	€0	€0	€0	€0
Directors' fees	€0	€0	€0	€0
Benefits in kind	€12,203 <sup>(c)</sup>	€12,203 <sup>(c)</sup>	€9,526 <sup>(c)</sup>	€9,526 <sup>(c)</sup>
TOTAL	€2,269,320	€1,689,901	€2,609,526	€1,037,305
Stéphanie Paix, Chief Executive Officer				
Fixed compensation for corporate office duties	€62,366	€62,366	N/A	N/A
Annual variable compensation	€75,128	N/A	N/A	N/A
Extraordinary compensation	€0	€0	N/A	N/A
Directors' fees	€0	€0	N/A	N/A
Benefits in kind	€390 <sup>(c)</sup>	€390 <sup>(c)</sup>	N/A	N/A
TOTAL	€137,884	€62,756	N/A	N/A
Stéphanie Paix's other compensation for her duties at BPCE	€985,237	€904,088	N/A	N/A

(a) This amount includes payment of deferred variable compensation and securities delivery in respect of previous years and granted for her duties as Chief Executive Officer of Natixis. The securities delivery under the Senior Management Committee Long-Term Incentive Plans is presented in AMF Table No. 7.

(b) This amount includes payment of deferred variable compensation and securities delivery in respect of previous years and granted for her other duties. The securities delivery under the Senior Management Committee Long-Term Incentive Plans is presented in AMF Table No. 7.

(c) The deferred amount corresponds to the family allowance and the company car benefit in kind.

The compensation paid to Nicolas Namias in 2022 in connection with his duties as Chief Executive Officer of Natixis was composed of €936,446 in fixed compensation and fringe benefits, and €753,455 in variable compensation, the items of which are detailed below, and corresponding to variable compensation awarded for previous positions at Natixis. The performance condition applicable to the deferred portion of the variable compensation awarded to Nicolas

Namias is that Natixis' net operating income was strictly positive (in respect of plans allocated up to 2020). As this condition was met for fiscal year 2022, the installments relating to the three previous fiscal years were paid to the beneficiary. The difference between amounts granted and the amounts actually paid is correlated to the change in the share price for the portion indexed to the Natixis share price.

	Deferred securities or similar instruments portion of variable compensation for fiscal year 2018	Deferred cash portion of variable compensation for fiscal year 2020	Cash portion of uariable compensation for fiscal year 2021, paid in March 2022	Total
Laurent Mignon				
Paid in 2022	€100,068	€0	€0	€100,068
Granted (initial amount)	€98,615	€0	€0	€98,615
Nicolas Namias				
Paid in 2022	€29,441	€30,681	€693,933	€753,455
Granted (initial amount)	€29,017	€30,681	€693,333	€753,031
Stéphanie Paix				
Paid in 2022	N/A	N/A	N/A	N/A
Granted (initial amount)	N/A	N/A	N/A	N/A

#### AMF Table No. 3

#### Compensation received by non-executive corporate officers of Natixis

In accordance with the principles approved by the General Shareholders' Meeting on May 24, 2022, the non-executive corporate officers received the compensation detailed in the tables below.

#### 1) Compensation paid by Natixis

		Fiscal ye	Fiscal year 2021			
Director	Board of	Directors	Comm	ittees	Board of Directors	Committees
(in euros)	Amount	o/w variable compensation	Amount	o/w variable compensation	Total amount Awarded <sup>(a) (b</sup> )	Total amount Awarded <sup>(a) (b)</sup>
<b>BPCE</b> (represented by Catherine Halberstadt)	22,000	14,000	20,000	14,000	42,000	39,000
Laurent Mignon (as Director) (term of office until December 2, 2022)	N/A	N/A	N/A	N/A	N/A <sup>(d)</sup>	N/A <sup>(c)</sup>
Nicolas Namias (as Director) (term of office since December 3, 2022)	N/A	N/A	N/A	N/A	N/A <sup>(d)</sup>	N/A
Didier Dousset (term of office from February 10, 2022 to October 27, 2022)	15,698.63	10,000	10,561.64	7,000	26,260.27	N/A
Dominique Duband	22,000	14,000	6,000	4,000	28,000	28,000
Sylvie Garcelon	22,000	14,000	15,000	10,000	37,000	32,000
Dominique Garnier	22,000	14,000	8,000	6,000	30,000	14,745.20
Philippe Hourdain	22,000	14,000	7,000	5,000	29,000	29,000
Anne Lalou	22,000	14,000	39,000	23,000	61,000	61,000
Catherine Leblanc	22,000	14,000	6,000	4,000	28,000	30,000
Catherine Pariset	22,000	14,000	44,000	24,000	66,000	62,000
Christophe Pinault	20,000	12,000	18,000	13,000	38,000	39,000
Laurent Roubin	22,000	14,000	20,000	15,000	42,000	8,897.26
Diane de Saint Victor	22,000	14,000	29,000	12,000	51,000 <sup>(e)</sup>	51,000 <sup>(e)</sup>
Laurent Seyer	22,000	14,000	52,000	30,000	74,000	N/A
Nicolas de Tavernost	22,000	14,000	28,000	11,000	50,000	52,000

(a) The amount allocated corresponds to the amount paid, the payment being made over the same fiscal year.

(b) Amounts before withholding tax of 30% or 12.8% for non-resident directors in France.

(c) In accordance with the rules applicable within Groupe BPCE, the compensation due to Laurent Mignon, as Director, is allocated and paid directly to BPCE.
 (d) It is specified that the Chairman of the Board of Directors has waived any compensation due in respect of his office as director.

(e) Directors not resident in France (withholding tax of 12.8%).

#### 2) Compensation paid by companies included in Natixis' scope of consolidation

Director	Fiscal yee	ar 2022 <sup>(a)</sup>	Fiscal ye	ar 2021
(in euros)	Total amount allocated	Total amount paid	Total amount allocated	Total amount paid
BPCE	€29,200	€42,000 <sup>(b)</sup>	€35,100	€45,600 <sup>(c)</sup>
Christophe Pinault	N/A	N/A	N/A	€7,500 <sup>(d)</sup>

(a) Compensation paid by companies included in Natixis' scope of consolidation in fiscal year 2022 includes those paid by Insurance and Payments, which were transferred to BPCE in March 2022.

(b) Including a portion of compensation for fiscal year 2021.

(c) Part of which relates to compensation for the 2020 financial year.

(d) Compensation for the 2020 financial year.

#### AMF Table No. 4

#### Subscription or call options granted during the period to each executive corporate officer by the issuer and by any Group companies

No subscription or call options were granted in fiscal year 2022.

#### AMF Table No. 5

#### Subscription or call options exercised during the period by each executive corporate officer

No subscription or call options were exercised in fiscal year 2022.

#### AMF Table No. 6

#### Bonus shares allocated to each executive corporate officer in 2022

Bonus shares granted by the General Shareholders' Meeting during the fiscal year to each corporate officer by the issuer and by all Group companies	Plan date	Number of shares awarded during the fiscal year	Value of options according to the method adopted for the consolidated financial statements	Acquisition date	Date of transferability	Performance conditions
Stéphanie Paix	N/A	N/A	N/A	N/A	N/A	N/A
Laurent Mignon	N/A	N/A	N/A	N/A	N/A	N/A

#### AMF Table No. 7

#### Bonus shares that became transferable during the fiscal year for each executive corporate officer

Name of executive corporate officer	No. and date of plan	Number of shares that became transferable during the fiscal year <sup>(a)</sup>	Vesting conditions
Laurent Mignon	12/04/2019	20,345	(b)
Nicolas Namias	12/04/2019	5,986	(b)
TOTAL		26,331	

(a) 30% of the shares issued to corporate officers will be subject to a holding period ending upon their termination of office.

(b) See the presentation of the compensation principles for corporate officers, section [2.3.4] Annual variable compensation.

#### AMF Table No. 8

#### Group (Natixis, BPCE, Caisse d'Epargne, Banque Populaire) - Record of subscription options or call options granted

No subscription or call options have been granted by the Company since 2009.

#### AMF Table No. 9

#### Subscription options or call options granted to the top ten non-corporate officer employees and options exercised by them

No subscription or call options were granted or exercised by Natixis employees in fiscal year 2022.

#### AMF Table No. 10

#### Allocation of free shares currently vesting or vested in 2022 for each executive corporate officer

Information on bonus shares allocated	Date of GM	Date of Board of Directors' Meeting	Total number of free shares granted <sup>(a)</sup>	Share vesting date	End of lock-in period <sup>(b)</sup>	Number of shares vested as of 31/12/2022	Cumulative number of lapsed or canceled shares	Allocated shares remaining at the end of the fiscal year
Laurent Mignon <sup>(c)</sup>	24/05/2016	12/04/2019	20,345 <sup>(e)</sup>	01/03/2022	01/10/2022	20,345	-	0
Nicolas Namias <sup>(d)</sup>	24/05/2016	12/04/2019	5,986 <sup>(f)</sup>	01/03/2022	01/10/2022	5,986	-	0

(a) All shares allocated in fiscal years 2017 to 2019 inclusive are subject to performance conditions.

(b) The holding requirement for shares allocated to corporate officers is 30% of the shares delivered until the end of their terms of office for allocations prior to May 20, 2020; from this date, the holding period applies to 100% of the shares.

(c) The following were previously awarded and vested for Laurent Mignon before fiscal year 2022:

by the Board of Directors on 06/11/2013, 90 shares, vested on 01/03/2016;

by the Board of Directors on 31/07/2014, 31,955 shares, vested on 01/08/2018;

by the Board of Directors on 18/02/2014; 31,350 shares, vested on 01/06/2015;
 by the Board of Directors on 18/02/2015; 27,321 shares, vested on 18/02/2019;

by the Board of Directors on 28/07/2016, 28,755 shares, vested on 10/02/2018;

by the Board of Directors on 28/07/2016, 57,510 shares, vested on 01/03/2019;

by the Board of Directors on 10/04/2017, 17,947 shares, vested on 01/03/2019;
 by the Board of Directors on 10/04/2017, 17,947 shares, vested on 01/03/2019;

by the Board of Directors on 10/04/2017, 17,947 shares, vested on 07/03/2019,
 by the Board of Directors on 28/07/2016, 37,370 shares, vested on 28/07/2020;

by the Board of Directors on 20/07/2010, 37,370 shares, vested on 20/07/2020,
 by the Board of Directors on 10/04/2017, 35,894 shares, vested on 01/03/2020;

by the Board of Directors on 13/04/2018, 28,258 shares, vested on 01/03/2020;
 by the Board of Directors on 13/04/2018, 28,258 shares, vested on 01/03/2020;

by the Board of Directors on 25/05/2017, 22,030 shares, vested on 25/05/2021;

by the Board of Directors on 13/04/2018, 56,517 shares, vested on 01/03/2021;

by the Board of Directors on 13/04/2019, 10,172 shares, vested on 01/03/2021;

(d) For Nicolas Namias, the following were previously awarded and vested before fiscal year 2022:

- by the Board of Directors on 10/04/2017, 2,633 shares, vested on 01/03/2020;

- by the Board of Directors on 13/04/2018, 3,817 shares, vested on 01/03/2020;

by the Board of Directors on 13/04/2018, 7,634 shares, vested on 01/03/2021;

- by the Board of Directors on 13/04/2019, 2,993 shares, vested on 01/03/2021;

30% of these shares are subject to a holding period until the end of their term of office.

(e) A Phantom Share plan was substituted for the Long-Term Incentive Plan currently vesting, initially granted in the form of performance shares, the performance conditions of which could no longer be assessed because of the delisting.

(f) Shares allocated as part of the deferred component of annual variable compensation in respect of previous fiscal years.

#### AMF Table No. 11

#### Situation of executive corporate officers

Fiscal year 2022	Employment	contract		ementary Ision plan	termination o	o be due, ult of the	Compensa on acc non-compete	ount of a
Executive corporate officers	yes	no	yes	no	yes	no	yes	no
Laurent Mignon, Chairman of the Board of Directors Term of office began: June 1, 2018 End date of the term of office: December 2, 2022		х		Х		Х		Х
Nicolas Namias, Chief Executive Officer Term of office began: August 4, 2020 End date of the term of office: December 2, 2022		Х		X <sup>(b)</sup>	Х		Х	
Stéphanie Paix, Chief Executive Officer Term of office began: December 3, 2022 End date of the term of office: at the end of the May 2026 general assembly		X	X <sup>(c)</sup>		Х		X	

(a) See section 2.3.4 "Severance payments" and "Non-compete indemnities".

(b) During his term of office, Nicolas Namias did not benefit from a supplementary defined-benefit pension plan (referred to as "Article 39" in reference to the French General Tax Code) or defined-contribution pension scheme (referred to as "Article 83" in reference to the French General Tax Code).

(c) Stéphanie Paix is eligible for the supplementary defined-benefit pension plan for Groupe BPCE executive officers (referred to as "Article 39" in reference to the French General Tax Code and governed by Article L. 137-11 of the French Social Security Code).

<sup>30%</sup> of these shares are subject to a holding period until the end of his term of office, except for the 90 shares allocated in 2013 for which the holding period applies to all vested shares until the end of his term of office.

# 3

# RISK FACTORS, **RISK MANAGEMENT** AND PILLAR III

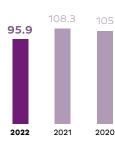
3.1	Risk factors	95
	Credit and counterparty risks	95
	Financial risks	96
	Non-financial risks	98
	Strategic and business risks	99
	Risk related to holding Natixis securities	103
3.2	Risk Management	104
3.2.1	Organization of Natixis' internal control framework	104
3.2.2	Internal control procedures relating to accounting and financial information	107
3.2.3	Risk governance and management mechanism	110
3.2.4	Credit and counterparty risks	115
3.2.5	Securitization transactions	128
3.2.6	Market risk	129
3.2.7	Operational risks	137
3.2.8	Balance sheet management	140
3.2.9	Non-compliance risk	147
3.2.10	Legal risks	152
3.2.11	Other risks	155

3.3	Basel 3 Pillar III disclosures	156
3.3.1	Capital management and capital adequacy	156
3.3.2	Other regulatory ratios	171
3.3.3	Breakdown and changes in risk-weighted assets	176
3.3.4	Encumbered and unencumbered assets	217
3.3.5	Liquidity coverage ratios	219
3.3.6	Compensation policies	222
3.3.7	Cross-reference table	223
3.3.8	Table index	225
3.3.9	Certification concerning the publication of the information required under Pillar III disclosures	226

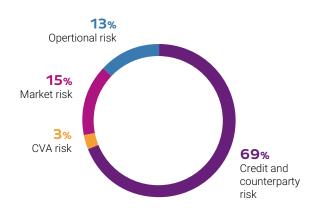
#### 2022 Regulatory ratios



#### Change in risk-weighted assets (in billions of euros)

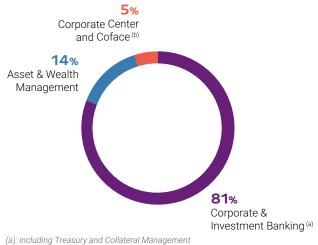


#### Capital requirements by risk type



#### Natixis regulatory VaR for the 2021-2022 period

#### Capital requirements by business line



(a): including Treasury and Collateral Managem (b): including NCIB support



# 3.1 Risk factors

The main types of risk to which Natixis is exposed are presented below. They are the material risks identified to date which, by Natixis' estimations, could adversely affect the viability of its activities, and are generally measured in terms of the impact these risks could have on Natixis' capital adequacy ratios or net income. The risks to which Natixis is exposed may arise from several risk factors related to, among other things, macro-economic and regulatory changes to its operating environment, or relating to implementing its strategy and conducting its business. Pursuant to the provisions of Article 16 of Regulation (EU) No. 2017/1129, known as "Prospectus 3", of June 14, 2017, the intrinsic risks of Natixis' business are presented as five main categories:

- credit and counterparty risk;
- financial risks;
- non-financial risk;
- strategic and business risk;
- risks related to the holding of securities issued by Natixis.

The presentation of the risk factors below is to be assessed based on the structure of Natixis on the filing date of this universal registration document. Risk factors are presented on the basis of an assessment of their importance, taking into account their negative impact and the probability of their occurrence, with the major risk being listed first within each category.

### Credit and counterparty risks

# Natixis is exposed to credit and counterparty risks which may be increased as a result of risk concentrations

Natixis is exposed to credit and counterparty risk through its financing, structuring, trading and settlement activities for financial instruments that are mostly performed by its Corporate & Investment Banking (CIB) division.

Credit and counterparty risk is one of the major risks identified by Natixis and represented 69% of total RWA as at December 31, 2022.

For information, at December 31, 2022, Natixis' exposure to credit and counterparty risk (Exposure at Default excl. CVA) totaled €332.8 billion, split primarily between banks and similar bodies (37%), companies (33%), and sovereigns (22%). Exposure to credit and counterparty risk are concentrated in France which accounts for 51% of exposures, followed by the rest of Europe (EU and non-EU) accounting for 19%, North America for 18%, and Asia for 6%.

Should one or more of its counterparties fail to honor their contractual obligations, Natixis could suffer varying degrees of financial loss depending on the concentration of its exposure to said counterparties. Moreover, if the ratings or default of counterparties belonging to a single group or single business sector were to deteriorate significantly, if a country's economic situation were to weaken, or in case of leveraged exposures Natixis' credit risk exposure could be increased.

Natixis' ability to carry out its financing, structuring, trading and settlement transactions also depends, among other factors, on the stability and financial soundness of other banks and market participants. This is because the banks are closely interconnected, due in large part to their trading, clearing and financing operations. A default, or the anticipated potential default of one or several participants in the financial industry market, whether or not it is justified, could have repercussions on other banks, causing a chain of defaults by other participants in this market and negatively impacting the market's liquidity, which could have a significant unfavorable impact on Natixis' cost of risk, results and financial position.

#### A material increase in Natixis' impairments or provisions for expected credit losses could adversely affect its net income and financial position

As part of its activities, and wherever necessary, Natixis recognizes provisions for non-performing loans, reflecting actual or potential losses in respect of its loan and receivables portfolio, under "Cost of risk" on its income statement. As of December 31, 2022, Natixis' cost of risk amounted to -€287.1 million (of which -€133.0 million in net provisions for stages 1 and 2 exposures).

Since January 1, 2018, Natixis has applied IFRS 9 "Financial Instruments," which requires provisions to be booked from the initial recognition of a financial instrument. This new provisioning model applies to outstandings recognized at amortized cost or at fair value through other comprehensive income recyclable to income and to loan and guarantee commitments given (excluding those recognized at fair value through profit or loss), as well as to lease receivables (see Note 5 "Accounting principles and valuation methods" to the consolidated financial statements for the fiscal year ended December 31, 2022 in Chapter [5.1] "Consolidated financial statements and notes" of the 2022 universal registration document).

At the date of this universal registration document, the economic context was still marked by high uncertainty generated mainly by the conflict in Ukraine, by the monetary policies of central banks, to aiming contain the high level of inflation rates, as well as by the situation in China, which is easing its zero-Covid strategy to support its economic growth. It is in this context that the IFRS 9 scenario was updated in October 2022, including as a pessimistic scenario an adverse stagflation scenario (scenario also used as part of the internal stress tests). Updates to the macro-economic variables underlying this new scenario are used to estimate the projected risk parameters. The update of the scenario nevertheless led to a "refocusing" of the IFRS 9 weightings. In the fourth quarter of 2022, the weightings used on each geographical area are the following:

- France: 35% for the pessimistic scenario, 45% for the central scenario and 20% for the optimistic scenario
- Europe excluding France: 21% for the pessimistic scenario, 56% for the central scenario and 22% for the optimistic scenario
- US area: 29% for the pessimistic scenario, 48% for the central scenario and 23% for the optimistic scenario.

Probabilities of default (PD) are adjusted by sector based on an assessment of each sector's rating over a 6- to 12-month period. The sector's forward-looking weighted average PD, determined by the transition matrix, is compared and adjusted to align with the PD equivalent to the sector's expected rating.

Under this framework, performing loans (Stage 1), for which there has been no material increase in credit risk since initial recognition, are provisioned for 12 months of expected losses. Non-performing loans (Stage 2), for which there has been a material increase in credit risk since initial recognition, without this being sufficient for them to be classified as non-performing loans, are provisioned based on lifetime expected losses. Non-performing loans (Stage 3) are loans for which there is objective evidence of impairment loss. Natixis determines the provisions for non-performing loans based on an individual expected cash flow recovery analysis, whether these cash flows come from the counterparty's activity or from the potential execution of guarantees. Non-performing loans that are not impaired following the individual analysis are provisioned at a flat rate based on historical unexpected losses on unprovisioned loans.

As of December 31, 2022, non-performing loans to clients amounted to  $\notin$ 2,220 million and were distributed as follows: 33% for France, 25% for the rest of Europe, 8% for North America, 13% for Asia, 6% for Central and Latin America, 8% for Africa and 7% for the Middle East. The ratio of non-performing loans held by Natixis to gross customer loan outstandings (excluding repurchase agreements) is 3.1% (compared to 4.5% as of December 31, 2021) and the overall coverage rate of these non-performing loans stood at 43.2% (compared to 35.5% as of December 31, 2021).

The increase in credit risk concerning S1 and S2 loans is measured against the following criteria: changes to counterparty ratings (for large corporates, banks and sovereigns loan books) since initial recognition, changes to probability of default within one year (for individual client, professional client, SME, public sector and social housing loan books) since initial recognition; watchlist status; forborne status; the ratings of the country of the counterparty; and the existence of one or more contracts more than 30 days past due.

Uncertainties related to the geopolitical context make it difficult to forecast their impact on Natixis' counterparties. This could result in a substantial increase in losses and provisions, adversely affecting Natixis' cost of risk, its net income and financial position.

#### Reduced or no liquidity of assets such as loans could make it more difficult for Natixis to distribute or structure such assets and thus have a negative impact on Natixis' results and financial position

In accordance with the "originate to distribute" model, Natixis originates or acquires certain assets with a view to distribute them at a later stage by way of syndication or securitization.

Natixis' origination activity is mainly focused on financing granted to large corporates as well as on specialized and acquisition financing. Distribution mainly concerns banks and non-banking financial institutions.

Natixis thus also grants various forms of bridge financing to securitization vehicles (SPVs). This financing enables each SPV to build up a temporary portfolio of financial assets (generally loans) during the warehousing phase. At the close of the transaction, the SPV raises capital by issuing securities subscribed by investors and allocates the proceeds to the repayment of the warehousing credit facility. The outcome of this financing is subject to both the good credit performance of the provisional portfolio and the appetite of investors for this type of product (CLO – Collateralized Loan Obligations, RMBS – Residential Mortgage-Backed Securities, in particular).

If there is less liquidity on the syndication or securitization markets in particular for these aforementioned assets, or if Natixis is unable to sell or reduce its positions, Natixis may have to bear more credit risk and market risk associated with these assets for longer than anticipated. The lack of liquidity in the secondary markets for such assets may require Natixis to reduce its origination activities, which could impact revenues and could affect its relations with clients, which in turn could adversely affect its results and financial position. Furthermore, depending on market conditions, Natixis may have to recognize a value adjustment on these assets that are likely to adversely affect its results.

## Financial risks

#### A deterioration in the financial markets could generate significant losses in Natixis' capital markets and Asset Management activities

As part of its capital markets activities and to meet the needs of its clients, Natixis operates on the financial markets – namely the debt, forex, commodity, and equity markets.

In recent years, the financial markets have fluctuated significantly in a sometimes exceptionally volatile environment which could recur and potentially result in significant losses for capital markets activities.

2022 was marked by the conflict in Ukraine and the increase in the cost of commodities and energy which caused a major inflationary shock, leading central banks to implement a policy of rapidly raising key interest rates. Economic activity has abruptly slowed down, creating a risk of recession at regional and global levels.

In 2022, the impact on the markets has resulted in:

- a cycle of key rate hikes from 0% to 2.50% at the end of December 2022;
- interest rate volatilities increased sharply, reaching record levels during the summer, before decreasing during the last quarter;
- a sharp increase in energy prices and in particular gas prices, with the TTF (Title Transfer Facility) index rising from around €72 at the beginning of 2022 to more than €300 at the end of August, before falling back to levels at the beginning of the year during the last quarter;
- a sharp decline in the equity markets, coupled with high volatility (year-end levels of 3,839 points for the S&P500 and 3,793 points for the Eurostoxx50), after reaching record levels or levels not seen since 2007 in Europe; and
- marked widening of credit spreads (CDS Itraxx CrossOver at 650 points and Itraxx Main at nearly 140 points).

In order to limit these potential impacts, Natixis has adopted a cautious approach in the management of its positions. In the event of a fall in the equity markets, extreme risk hedging strategies have been implemented by Natixis since January 2021. These strategies were maintained throughout 2022.

Natixis' prudent approach kept the evolution of its revenues under control and proved effective in periods of significant stress such as at the start of the conflict in Ukraine in the first half of 2022 or during the strong upward shock in interest rate volatility in the second half of 2022.

In March 2022, macro hedge positions were also set up both on the equity markets to partially hedge dividend positions, and on the credit market to partially hedge the increase in credit spreads.

The implementation of these defensive positions (risk off also) made it possible to protect Natixis' activities during phases of increased market volatility.

If unfavorable market trends mean that these defensive positions are out of step with market conditions or that they generate unusual distortions (for example, between two same products, but with different maturities), this could generate significant losses in Natixis' capital market activities.

Another deterioration in the equity and bond financial markets, such as that observed in 2022, could also adversely impact asset management activities, in particular through a negative impact on:

- the valuation of Natixis Investment Managers' seed money portfolio, which would be mitigated by the portfolio hedging strategy;
- the valuations of real assets in the Real Estate or Private Equity areas in Natixis Investment Managers' sponsorship portfolio due to impacts on the real economy and macro-economic parameters (inflation, interest rates, etc.);
- levels of assets under management and ultimately on revenues of Natixis Investment Managers and its affiliates, as strategies in their fund offering are sensitive to market fluctuations.

#### Natixis' access to certain financing could be adversely affected in the event of a financial crisis or a downgrade of its credit rating and that of Groupe BPCE

Since 2011, Natixis' financing structure has relied on a joint financing platform between Natixis and BPCE. Natixis secures of its mediumand long-term financing for its vanilla, public and private, senior and subordinate subfund emissions from Groupe BPCE via the intermediary of BPCE S.A. Natixis remains Groupe BPCE's medium and long-term issuer for structured private financing operations.

In the event of the closure of certain funding sources due to a systemic event (such as the 2008 and 2011 crises) or market disruptions related to the default, or the anticipation, whether justified or not, of the potential default of one or several players in the financial industry, the ability of Groupe BPCE, Natixis and the banking industry to refinance each other or to refinance the real economy could be impaired.

In these circumstances, or if Groupe BPCE's credit ratings were to be downgraded by the main rating agencies, Groupe BPCE's liquidity and, consequently, that of Natixis, as well as the corresponding cost of financing could be adversely affected or trigger additional obligations under its financial market contracts.

#### Fluctuations in the fair value of securities held by Natixis, due to changes in issuer credit quality, may adversely affect Natixis' shareholders' equity and its capital adequacy

This risk concerns securities held by Natixis recognized in the prudential banking book at fair value with an offsetting entry in other comprehensive income (OCI). Natixis is mainly exposed to this risk through the debt instruments it holds as part of the management of its liquid asset buffer. This risk manifests itself as a decrease in the value of financial assets resulting from changes to credit issuer quality for debt securities (CSRBB – Credit Spread Risk in the Banking Book).

For information purposes, at December 31, 2022, the risk of change in value calculated for the CSRBB (Credit Spread Risk in the Banking Book) on Natixis' liquid asset buffer amounted to less than €140 million compared to €230 million at the end of 2021. This reflects, on the one hand, the defensive management position of the liquidity buffer in a more volatile environment, and on the other hand, a change in methodology aimed at aligning the measure used with that of Groupe BPCE.

The emergence or resurgence of crises could lead to a further deterioration in credit spreads and, consequently, adversely impact Natixis' shareholders' equity.

#### The fair value of the derivatives portfolio includes valuation adjustments that may have an impact on Natixis' net income and shareholders' equity

The fair value of Natixis' derivatives is determined by factoring in certain additional adjustments including:

- the quality of the counterparty (Credit Value Adjustment or CVA) by including in the valuation of derivatives, the credit risk corresponding to the risk of non-payment of the amounts due by the associated counterparty;
- Natixis' own credit spread risk (Debt Value Adjustment or DVA) by including in the liabilities' valuation of non-collateralized or imperfectly collateralized derivatives, the credit risk borne by Natixis' counterparties (i.e. potential losses incurred by Natixis' counterparties in the event of a downgrading of Natixis' rating or default);
- the cost of liquidity (Funding Value Adjustment or FVA) by including in the valuation of non-collateralized or imperfectly collateralized derivatives, the costs related to the financing or refinancing of margin calls and future initial margins associated with hedging derivatives which are collateralized.

These additional adjustments recognized in the income statement have a direct impact on Natixis' net banking income and shareholders' equity. In addition, these additional adjustments may change significantly and could affect activity and the financial position and consequently could have a significant negative impact on Natixis or on the fair value of its derivatives. For information, as at December 31, 2022, changes in CVA, DVA and FVA amounted to  $\notin 4.7$  million,  $\notin 22.4$  million and  $\notin 2.4$  million, respectively.

## Non-financial risks

#### Should Natixis fail to comply with applicable laws and regulations, it could be exposed to heavy fines and other administrative, arbitral, and criminal sanctions likely to have a material adverse effect on its financial position, business and reputation

Non-compliance risk is defined as the risk of legal, administrative or disciplinary sanctions, but also of financial loss or reputational damage, resulting from a failure to comply with the legislative and regulatory provisions, Codes of Conduct and standards of good practice specific to banking activities, whether national or international.

The banking sector is subject to sectoral regulation, both in France and internationally, aimed in particular at regulating the financial markets and relations between investment service providers and clients or investors. These regulations have a major impact on Natixis' operational processes. In addition, the banking sector is also subject to dedicated supervision by the competent local and supranational authorities.

Non-compliance risk includes, for example, the use of inappropriate means to promote and market the bank's products and services, inadequate management of potential conflicts of interest, disclosure of confidential or privileged information, or failure to comply with new client or supplier due diligence procedures, particularly with respect to financial security (including anti-money laundering and counter terrorist financing, compliance with embargoes, anti-fraud and corruption).

Natixis' Compliance Department oversees non-compliance risk prevention and mitigation (see Section 3.2.9 of the 2022 universal registration document). Natixis nevertheless remains exposed to the risk of fines or other major sanctions imposed by regulatory and supervisory authorities, as well as civil, arbitral, or criminal legal proceedings that could have a material adverse effect on its financial position, business and reputation.

#### In the course of its activities, Natixis is exposed to unethical acts or behaviors contrary to ethics and to laws and regulations by its employees and third parties that could damage its reputation and expose it to sanctions and could negatively impact its financial position and its business outlook

Natixis' reputation is crucial to building relationships and building client loyalty. The use of inappropriate means to promote and market its products and services, inadequate management of potential conflicts of interest, compliance with legal and regulatory requirements, rules of ethics, laws on money laundering, the international decisions on economic sanctions, information security policies and sales and transaction practices could damage the reputation of Natixis and Groupe BPCE.

Any inappropriate behavior by a Natixis employee or service provider, any cybercrime or cyberterrorism to which Natixis' communication and information systems could be subject, or any fraud, embezzlement or other wrongdoing to which Natixis could be exposed or any court decision or regulatory action with a potentially unfavorable outcome. Applicable to all Natixis employees, Natixis' Code of Conduct formalizes the general principles of conduct in force at Natixis, and establishes guidelines for all employees regarding expected behavior when carrying out their duties and responsibilities.

Natixis also requires its suppliers and contractors to comply with the key principles of the Code of Conduct.

To implement the Code of Conduct on a day-to-day basis, Natixis has established a conduct framework with a dedicated Committee (the Global Culture and Conduct Committee) and training program.

However, even with the adoption of a Code of Conduct, Natixis is exposed to potential actions or behaviors by employees, suppliers and contractors that are unethical or not in the client's interests, that do not comply with the laws and regulations on corruption or fraud, or that do not meet financial security or market integrity requirements.

Such actions or behavior could have negative consequences for Natixis, damage its reputation and expose Natixis, its employees or its stakeholders to criminal, administrative or civil sanctions that could adversely affect its financial position and business outlook.

#### An operational failure, or an interruption or failure of Natixis' third-party partners' information systems, or a breach of Natixis' information systems could result in losses or reputational damage

Natixis is exposed to several types of operational risks, including process and procedural weaknesses, acts of fraud (both internal and external), system failures or unavailability, as well as cybercrime, and an operational failure related to a health risk.

Due to the nature of its activities, Natixis is highly dependent on its communication and information systems, as its activities require it to process a large number of increasingly complex transactions. Although Natixis has made quality in data exchanges a priority, any breakdown, interruption or failure of these communication and information systems could result in errors or interruptions to the systems it uses for client relationship management, the general ledger, deposit and loan processing transactions, or risk management. To the extent that interconnectivity increases, Natixis is exposed to the risk of a breakdown or operational failure of its clearing agents, foreign exchange markets, clearing houses, custodians or other financial intermediaries or external service providers. Like the other control functions, the Operational Risk function contributes to the assessment of risks borne by suppliers as part of the Groupe BPCE's compliance program with EBA regulations on outsourcing.

Natixis is also exposed to the risk of cybercrime. Cybercrime covers a range of malicious and/or fraudulent acts, perpetrated digitally in an effort to manipulate data (personal, banking, insurance, technical or strategic data), processes and users, with the aim of causing material losses to companies, their employees, partners, clients and counterparties. A company's data assets are exposed to complex and evolving threats likely to have material financial and reputational impacts on all companies, and in particular those in the banking sector. Given the increasing sophistication of the criminal enterprises behind cyberattacks, regulatory and supervisory authorities have begun to highlight the importance of Information and Communication Technology (ICT) risk management. Preventing cybercrime risk is a priority for Natixis, which makes every effort to implement the guidelines established by these authorities through cooperation between its Information Systems (IS) and Technology Risk Management (TRM) Departments. This has resulted in a mapping of risks relating to information systems security, as well as a far-reaching campaign to raise all employees' awareness on IS security matters.

During 2022, no incident related to cybercrime had a material adverse impact on Natixis' financial position or reputation. However, as cyberattacks are constantly evolving to become increasingly advanced, and taking into account the evolution of the geopolitical context, the measures described above may not be sufficient in the future to fully protect Natixis, its employees, partners and clients. The occurrence of such attacks could potentially disrupt Natixis' client services, result in the alteration or disclosure of confidential data or lead to business interruptions and, more broadly, have a material adverse effect on its business, financial position and reputation.

Operational difficulties could also arise as a result of unforeseen or catastrophic events, such as terrorist attacks, natural disasters or a major health crisis. To deal with this type of event, Natixis relies on a BCP (Business Continuity Plan) and Global - Technology Risk Management framework aimed at guaranteeing the operational and technological resilience of its organization. This system has demonstrated its effectiveness in managing crises such as the Russia-Ukraine conflict or previously the COVID-19 pandemic.

Natixis strives to prevent the occurrence of interruptions, failures in communication and information systems, or breaches of its information systems, and implements a control framework, particularly for third-party systems. The exceptional occurrence of the events described above could, however, result in lost business, other losses and additional costs, and damage Natixis' reputation.

#### Any damage to Natixis' reputation could affect its competitive position and have a negative impact on its financial position

Natixis' reputation is pivotal to its ability to conduct its business. Thanks to Natixis' current reputation, it is able to maintain relationships with its clients, employees, suppliers, partners and investors that are built on trust.

The occurrence, whether once or repeatedly, of one or more of the risks identified in this section, a lack of transparency or communication errors could harm Natixis' reputation. There is greater reputation risk today due to the growing use of social media across the economic sphere. In addition to its own negative impact, any damage to Natixis' reputation could be accompanied by a loss of business or affect its competitive position and negatively impact its financial position.

In the specific case of Asset Management activities, the reputational risk and the associated potential losses are closely linked to the various aspects of the investment process, whether at the level of the management of the various investment funds by the affiliates or through direct investments by Natixis Investment Managers and/or Natixis (i.e. external acquisitions, seed money and sponsorship activities). A confidence shock impacting the reputation of the Groupe BPCE or its affiliates could result in an outflow of funds, a decrease in assets under management and, ultimately, in revenues generated by the business.

## Strategic and business risks

#### Adverse market or economic conditions could adversely impact Natixis' profitability and financial position

Natixis is the Groupe BPCE subsidiary that carries out Asset & Wealth Management and Corporate & Investment Banking activities. These businesses are sensitive to changes in the financial markets, and more generally to economic conditions in France, Europe and the rest of the world.

Adverse economic conditions in Natixis' main markets could have the following negative impacts in particular:

- unfavorable economic conditions could affect the business and operations of Natixis' clients, leading to a higher rate of default on loans and receivables and increased provisions for non-performing loans. A significant increase in these provisions or the realization of losses in excess of the provisions recorded could have an adverse effect on Natixis' results and financial position;
- the end of the extremely loose monetary policies of the central banks will require a rapid increase in the key interest rates of the main central banks. In addition to the recessionary effect that a poorly calibrated monetary tightening can potentially produce, the ECB must also face a specific risk of fragmentation and arbitrage between the sovereign bonds of the various Member States, which could lead to an unintended widening of sovereign spreads. The ECB has decided to create a new anti-fragmentation instrument. However, if this instrument fails to prevent too large a widening of spreads, there could be a repeat of the sovereign debt crisis of 2012;
- a decline in prices on the bond, equity or commodity markets could reduce business volumes on these markets and negatively impact Natixis' revenues;
- macro-economic policies adopted in response to actual or anticipated adverse economic conditions could have unintended negative effects, and may negatively impact market parameters such as interest rates and foreign exchange rates, which could affect the results of Natixis' businesses that are most exposed to market risk;
- perceived favorable economic conditions generally or in specific business sectors could result in asset price bubbles decorrelated from the actual value of the underlying assets; this could in turn exacerbate the negative impact of corrections when conditions become less favorable and cause losses in Natixis' businesses;
- a significant economic disruption (such as the 2008 financial crisis, the European sovereign debt crisis of 2011 or the Covid-19 crisis since 2020) could have a severe negative impact on all Natixis' activities, particularly if the disruption is characterized by an absence of market liquidity that makes it difficult to finance Natixis and to sell certain classes of assets at their estimated market value or, in extreme cases, to sell them at all;
- an adverse change in the market prices of various asset classes could affect the performance of the Natixis Investment Managers management companies, due in particular to a decrease in the assets on which the management fees are charged;

Increases or decreases in interest rates could have a marginal impact on Natixis' activities, which have a limited sensitivity to interest rate risk. For information, at December 31, 2022, the sensitivities of the economic value of the main entities within the Natixis consolidated scope to a shift of -200 bps (with the regulatory floor), on the one hand, and +200 bps on the other hand, calculated according to EBA standards, represent, respectively, an amount of -€13 million and €1.8 million, i.e. an impact of less than 0.1% of Natixis' capital. However, the impact of changes in interest rates on Groupe BPCE's other activities (retail banking and personal insurance in particular) could have unfavorable consequences on the resources allocated to Natixis and impact its activities, revenues, and the management of its ratios.

In addition, the main markets in which Natixis operates could be affected by uncertainties such as those relating to changes in global trade (particularly related to geopolitical tensions, changes in the price of commodities and energy, tensions on global supply chains), the geopolitical context, or of any other nature.

#### Some targets of the new strategic plan for 2024 may not be achieved, which could potentially significantly affect Natixis' business, financial position and results

Natixis' strategic plan, communicated as part of Groupe BPCE's new 2024 plan in July 2021, sets out the development priorities for Natixis' various divisions and financial targets for 2024. For Natixis, the "BPCE 2024" plan is a growth and investment plan based on three areas:

- diversification, for the benefit of our clients and our development;
- commitment, to the energy transition and SRI finance;
- transformation, and investment to create sustainable value.

For the Asset & Wealth Management division, the average annual growth in net banking income is expected to be more than 3% over the 2020-2024 period with a very limited market effect, without external growth. In addition, Natixis Investment Managers intends to position itself as an ESG leader (Environmental, Social, Governance) in Europe.

For the Corporate & Investment Banking division, the average annual growth in net banking income is expected to be around 7% over the period from 2020 to 2024, including additional revenues from its eight core industries and a growth of "green" revenues by 2024 (x1.7 vs. 2020).

Achievement of the various objectives set by this plan is based on the implementation by Natixis and, more broadly, by Groupe BPCE of a certain number of initiatives and investments. Some of these objectives may not be achieved, depending, in particular, on the macro-economic and financial context, which could potentially significantly affect the business, financial position and results of Natixis and, more generally, of Groupe BPCE.

#### Natixis could be exposed to unidentified or unanticipated risks that could adversely affect its results and financial position in the event of failures in its risk measurement system, notably based on the use of models

Natixis' risk management framework, which is based on the use of models, may fail and expose Natixis to unidentified or unforeseen risks, and could result in significant losses.

Risk management techniques which often rely on models may prove inadequate for certain types of risks. For instance, some rating or VaR measurement models (as defined in Section [3.2.6.3] of the 2022 universal registration document) that Natixis uses to steer its risk management are based on historical market behavior observations. To quantify its risk exposure, Natixis then conducts a primarily statistical analysis of these observations (see Section [3.2.6.4] of the 2022 universal registration document for a detailed description of the risk management framework). The measurement metrics and tools used may provide inaccurate conclusions on future risk exposures, as a result of factors that Natixis may not have anticipated or correctly assessed or taken into account in its statistical models, or because of unexpected and unprecedented market trends that could reduce its ability to manage its risks.

Moreover, Natixis' quantitative models do not incorporate all risks. Certain risks are subject to a qualitative analysis that could prove inadequate and expose Natixis to unforeseen losses.

#### The invasion of Ukraine by the Russian Federation in February 2022 and the continuation of this armed conflict are events likely to affect Natixis' business

The invasion of Ukraine by the Russian Federation in February 2022 and the reaction of the international community, in particular with the imposition of economic sanctions, have been, continue and could continue to be a source of instability in global markets, weighing on stock market indices, increasing the prices of commodities (such as electricity, oil, gas and agricultural products such as wheat) or causing fears of their shortage, thus exacerbating supply chain disruptions and increasing production and transport costs as well as, more generally, inflation. The impact on the global energy market, and in Europe in particular, will continue to be felt in 2023, and even beyond, with risks of further aggravation (shortages, price increases, cascading effects in the economy, etc. including liquidity and margin tensions for companies, including production stoppages).

As a result, this conflict has, and could have with its continuation, repercussions on the Russian economy, Western economies and, more generally, on the global economy, with, in particular, significant impacts on the price of energy and commodities and a humanitarian impact. The risk of default on Russian debt, rising inflation and the loss of purchasing power for the population in Russia are significant. In addition, growth prospects in Europe and the United States are uncertain and inflationary pressure has increased in these regions.

Due to uncertainties related to its duration and economic impact, the armed conflict between the Russian Federation and Ukraine may affect Natixis' business and results. As a reminder, Natixis owns a subsidiary in Russia, Natixis Moscow, with a total balance sheet equivalent of €92.8 million of which the equivalent of €28.1 million in shareholders' equity and the equivalent of €50.6 million in subordinated debt to Natixis. The asset consists mainly of deposits with correspondents and the Central Bank of Russia.

#### Natixis could encounter difficulties in implementing its external growth policy and integrating any new entity in the context of acquisitions or joint ventures, which could adversely affect its profitability, cause losses or affect its reputation

Natixis may consider opportunities for external growth or partnership. Although it is Natixis' intention to conduct an in-depth analysis of the companies it will acquire or the joint ventures in which it will participate, it is generally not possible to conduct an exhaustive review. As a result, Natixis may have to bear commitments or experience risks that were not initially foreseen. Likewise, the expected results of an acquired company or a joint venture may prove to be disappointing and the expected synergies may not be achieved in full or in part, or may result in higher costs than expected. Natixis may also encounter difficulties when integrating a new entity. The failure of an announced external growth operation or the integration of a new entity or joint venture may significantly affect Natixis' profitability.

In particular, the recognition of goodwill during these external growth transactions could lead, in the event of a lasting deterioration in profitability, to an impairment in the financial statements (during periodic testing) or to recognition of a loss in the event of disposal. At the end of December 2022, Natixis' goodwill amounted to €3,496 millions, concerning Corporate & Investment Banking and Asset & Wealth Management, but mainly concentrated within the latter. Significant recent impairments of goodwill or losses on disposals concerned Coface (in 2016 and 2020) and H2O (in 2020 and 2021). In the case of joint ventures, Natixis is exposed to additional risks and uncertainties insofar as it may depend on systems, controls and persons beyond its control and, as such, may be held liable, suffer losses or damage to its reputation. Furthermore, conflicts or disagreements between Natixis and its partners within the joint venture may have a negative impact on the benefits sought as part of the joint venture.

In addition, litigation could arise in connection with external growth transactions and have an unfavorable impact on the integration process, on the financial benefits or on the expected synergies.

#### Prevention of risks related to climate change could have a negative impact on the performance of Natixis' businesses operating in sectors with a negative environmental and climate impact

Within the risks related to climate change, we mainly distinguish transition risk, which results from the process of transition to a low-carbon economy, namely, for example, through changes in regulations, technology disruptions or changes in consumer preferences, and physical risk, which reflects the risks related to the direct impact of climate change through rising sea levels and average temperatures and the increase in extreme weather events such as floods and storms. Climate change risks are factors that aggravate traditional categories of risk (credit and counterparty risk, market and structural risk, operational risks, reputation risk, compliance risks, liquidity and financing risks) and could impact Natixis' activities, results and financial position in the short, medium and long term.

Natixis' environmental and social responsibility (ESR) policy and commitments towards the fight against climate change are described in Chapter 7 "Environmental and social responsibility report" of the 2022 universal registration document. Natixis' climate risk management policy is detailed in Section [7.3.3].

Natixis has also implemented various tools to integrate climate criteria into the management of its portfolio, in particular the Green Weighting Factor. These initiatives are detailed in Chapter 7 "Environmental and social responsibility report" of the 2022 universal registration document.

Natixis supports the energy transition of its clients within the traditional framework of credit risk analysis and management, but must take into account the constant evolution of the regulatory framework. "A wait-and-see" position by Natixis could negatively affect the credit quality of its loan portfolio related to activities with a strong impact on the climate should stricter regulations be imposed.

In addition, the ECB published its best practice guide for addressing climate risks in autumn 2020. Natixis anticipates that this will be accompanied by a strengthening by the EBA of the regulations regarding the fight against global warming. This increase could penalize activities with a strong impact on the climate (directly through operational constraints for Natixis' clients or through the increase in the price of carbon allowances). Insofar as the energy transition will probably take place over a long period, the strengthening of these regulations could have an adverse effect on some of Natixis' activities such as financing and investment activities in the hydrocarbons, commodities and transport sectors, for example.

As a Groupe BPCE entity, Natixis is part of the Groupe BPCE-wide dedicated program to put a climate risk management framework in place. This program, in line with Groupe BPCE's climate and environmental commitments, sets specific objectives for all business lines and all sectors. The framework, managed by Groupe BPCE's Risk division and its Climate Risks department, is organized around nine major projects and strives to ensure the most comprehensive coverage of the 13 pillars proposed by the ECB. It strives to develop processes and analysis tools to strengthen the management of climate risks (physical and transition) in order to better integrate them on an operational level in all of the Group's business lines while incorporating the various national and international regulatory perspectives.

Despite these initiatives, an ESR strategy deemed insufficiently ambitious in relation to the expectations of the public authorities and Natixis' stakeholders, or difficulties in implementing this strategy, could have a negative impact on Natixis' relations with its counterparties and on its reputation, which could potentially significantly affect Natixis' business, financial position and results.

#### Natixis' ability to attract and retain qualified employees is critical to the success of its business and failure to do so may significantly affect its performance

Natixis employs over 13,600 people (permanent and fixed-term employment contracts) around the world (excluding financial investments) located as follows: 51.5% in France, 19% in the EMEA region, 22% in the North and South America and 7.5% in Asia-Pacific. The performance of Natixis' activities is closely linked to its people. Indeed, Natixis' business model is based on business line expertise, which requires the recruitment of qualified employees. Moreover, stepped-up regulations on the back of the 2008 financial crisis have required Natixis to strengthen and align its business lines to regulations an area of expertise that requires drawing from a tight job market (scarce and mobile profiles). Natixis' success relies in part on its ability to retain key people, be they at management level, leaders or employees, and to continue to attract highly qualified professionals and talents. A high turnover or the departure of talent could affect Natixis' skills and know-how in key areas, which could reduce its business outlook and consequently affect its financial results.

In addition, the financial sector is subject to specific regulations concerning employee compensation policies, in particular variable compensation, performance conditions and deferred payments. These regulations may constrain Natixis in its ability to attract and retain talent. Directive 2013/36/EU of the European Parliament and of the Council of June 26, 2013 on access to the activity of credit institutions and the prudential supervision of credit institutions and investment firms ("CRD IV"), which applies since 2014 to institutions in the European Economic Area ("EEA"), and Directive (EU) 2019/878 of the European Parliament and of the Council of May 20, 2019 amending the CRD IV Directive ("CRD V"), applicable since January 2021, provide for a cap on the variable portion of compensation compared to its fixed portion, which may reduce Natixis' ability to offer attractive compensation models and thus attract and retain employees, particularly in the face of competitors outside the EEA who are not subject to these regulations.

In addition, the context linked to the Covid-19 pandemic has reinforced the aspirations of some employees to access new work organization methods. If Natixis were unable to adapt its organization to employee expectations, this could affect its ability to attract and retain its employees, or attract new ones, particularly those with high qualifications, and thus reduce their satisfaction and, consequently, affect the quality of its services and its performance. Since 2021, Natixis has implemented a policy favoring hybrid working with, for example, in France, a remote working system of up to 10 days per month which resulted in an average of 8 working days per month worked remotely by employees.

#### Legislative and regulatory measures taken in response to changes in the economic world (technological developments, sustainable development, inflation and rising interest rates, etc.) that could significantly impact Natixis and the environment in which it operates

Legislative and regulatory texts are constantly evolving to take into account the lessons of crises or simply to adapt to the transformation of the economic and financial environment. Financial crises, the consequences of the COVID-19 pandemic, inflation and rising interest rates, technological innovation, open finance and the digitization of the economy, or the challenges posed by sustainable development are all examples of this and are driving many changes.

All of these changes have significantly changed, and are likely to change in the future, the environment in which Natixis and other banks operate. Natixis is exposed to risk related to these legislative and regulatory changes.

Among the measures that have been or may be adopted, without being exhaustive, some could potentially:

- prohibit or limit some kinds of financial products or activities, thereby partially restricting the diversity of Natixis' sources of income. For example, the introduction of a withholding tax on dividends from borrowed securities under certain circumstances could weaken the appeal of some of Natixis' current products;
- strengthen internal control requirements, which would require investing heavily in human and technical resources for risk monitoring and compliance purposes;

- amend the capital requirement framework and necessitate investment in internal calculation models. For example, changes related to the Basel regulations (in particular, the revised Basel 3) being transposed in Europe could lead to a review of the Risk-Weighted Asset calculation models or liquidity ratios for certain activities;
- strengthen regulatory requirements in terms of client protection and information or on the conditions for granting and monitoring loans, but also influence the management of transactions for clients in difficulty;
- introduce new prescriptive provisions to identify, measure and manage environmental, societal and governance risks, particularly in relation to sustainable development and the transition to a low-carbon economy (for example, amendments to the regulations on financial products, enhanced information disclosure requirements);
- strengthen requirements in terms of personal data protection and requirements in terms of cyber-resilience, in connection with the adoption by the European Council on November 28, 2022 of the European directive and regulation package on the digital operational resilience of the financial sector, which could, among other things, lead to additional costs related to additional investments in the bank's information system;
- modify, create or strengthen regulations related to digitization and technological innovations in connection with the emergence of crypto assets, discussions on the digital currencies of central banks, the use of artificial intelligence and robotization or because of the technological developments in payment services and fintechs;
- transform the banking model with disintermediation trends, particularly in the context of the retail investment strategy and increased competition related to European "open banking" or "open finance" initiatives such as the "PSD2" Payment Services Directive 2;
- require the bank to make a substantial financial contribution to guarantee the stability of the European banking system and limit the impact of a bank failure on public finances and the real economy;
- introduce a tax on financial transactions at the European level;
- impose new obligations following the proposals for directives and regulations from the European Parliament and the European Council published on December 5, 2022 aimed at strengthening the European framework for the fight against money laundering and the financing of terrorism as well as the establishment of a new European agency dedicated to the fight against money laundering.

Natixis is also subject to complex and changing tax rules in its various jurisdictions. Changes in the applicable tax rules, uncertainty about the interpretation of such changes or their impacts may have a negative effect on Natixis' business, financial position, costs and results.

In this changing legislative and regulatory environment, it is impossible to predict the impact these new measures will have on Natixis. Moreover, Natixis is incurring, and could incur in the future, significant costs to update or develop programs to comply with these new legislative and regulatory measures, and to update or enhance its information systems in response to or in preparation for these measures. Despite its efforts, Natixis may also be unable to fully comply with all applicable legislation and regulations and could therefore be subject to financial or administrative penalties.

In addition, new legislative and regulatory measures could force Natixis to adapt its activities, which could affect its results and financial position. Lastly, under new regulations Natixis may be obligated to increase its capital requirements or its overall financing costs.

# Risk related to holding Natixis securities

#### Holders of Natixis securities and certain other Natixis creditors may suffer losses if Groupe BPCE should undergo resolution proceedings

Directive (EU) 2014/59 establishing a framework for the recovery and resolution of credit institutions and investment firms ("BRRD 1"), transposed into French law by order No. 2015-1024 of August 20, 2015 which also adapted French law to the provisions of European Regulation 806/2014 of July 15, 2014 which established the rules and a uniform procedure for the resolution of credit institutions under a single resolution mechanism and a single Bank Resolution Fund, aim in particular to set up a single resolution mechanism giving resolution authorities a "bail-in" power aimed at combating systemic risks attached to the financial system and in particular at avoiding financial intervention by governments in the event of a crisis. Directive (EU) 2019/879 of May 20, 2019 ("BRRD 2", and together with BRRD 1, the "BRRD" regulation) amended BRRD 1 and was transposed into French law by order No. 2020-1636 of December 21, 2020. In particular, the powers provided for by the BRRD regulation allow the resolution authorities, in the event that a financial institution or the group to which it belongs subject to BRRD becomes or is close to defaulting, to write down, cancel or convert into shares, the securities and eligible liabilities of this financial institution. In addition to the possibility of using this "bail-in" mechanism, the BRRD grants the resolution authorities more extensive powers, allowing them in particular to (1) force the entity to recapitalize itself in order to comply with the conditions of its authorization and continue the activities for which it is approved with a sufficient level of confidence on the part of the markets; if necessary, by modifying the legal structure of the entity, and (2) reduce the value of the receivables or debt instruments, or convert them into equity securities for transfer to a bridging institution for capitalization, or as part of the sale of a business, or recourse to an Asset Management vehicle.

At December 31, 2022, Natixis' CET 1 Capital stood at  $\leq 10.8$  billion, net of the projected distribution, total Tier 1 capital at  $\leq 13.1$  billion and Tier 2 regulatory capital at  $\leq 3.0$  billion.

As an institution affiliated with BPCE, the central institution of Groupe BPCE within the meaning of Article L.511-31 of the French Monetary and Financial Code, and because of the full legal solidarity binding all Groupe BPCE affiliates and the central institution, Natixis could only be subject to resolution measures in the event of default by BPCE and all affiliates of Groupe BPCE, including Natixis. If the financial position of Groupe BPCE as a whole, including Natixis, were to deteriorate or appear to be deteriorating, the implementation of the resolution measures provided for by BRRD could lead to a more rapid decline in the market value of the financial securities issued by Natixis.

If BPCE and all of its affiliates, including Natixis, were to be subject to resolution measures, the holders of Natixis securities could suffer losses as a result of the exercise of the powers granted by BRRD to the resolution authorities, who can then:

- implement a full or partial impairment of Natixis equity instruments and of eligible financial instruments, leading to the full or partial loss of the value of these instruments;
- the full or partial conversion of eligible financial instruments into Natixis shares, resulting in the unwanted holding of Natixis shares and a possible financial loss when reselling these shares;
- a change to the contractual conditions of the eligible financial instruments that could alter the instruments' financial and maturity terms. Such a change could result in lower coupons or longer maturities and have a negative impact on the value of said financial instruments.

In addition, the implementation of resolution measures at the Groupe BPCE level would significantly affect Natixis' ability to make the payment required by such instruments or, more generally, to meet its payment obligations to third parties. Indeed, the debt securities issued by Natixis under its issue programs constitute general and unsecured and senior contractual commitments (within the meaning of Article L.613-30-3-I 3° of the French Monetary and Financial Code) by Natixis. These securities could be impacted as a last resort once the subordinated receivables and debt instruments (Common Equity Tier 1 instruments, Additional Tier 1 capital instruments and Tier 2 capital instruments) have been affected by "bail-in" measures. In any event, holders of equity securities would have been the first to be affected by the impairment of Natixis.

# 3.2 Risk Management

## 3.2.1 Organization of Natixis' internal control framework

Natixis' internal control framework encompasses all the steps taken by the institution to ensure the measurement, monitoring and management of the risks that are inherent to its various activities in accordance with legal and regulatory requirements. The system complies with the provisions set forth in the French Ministerial Order of November 3, 2014 on internal control by companies in the banking, payment services and investment services sector.

It is structured in accordance with the principles set out by BPCE, with the objective of ensuring a consolidated approach to risk within the framework of the control exercised by the shareholding group.

The objective is to ensure the effectiveness and quality of the Company's internal operations, the reliability of accounting and financial information distributed both internally and externally, the security of operations, and compliance with laws, regulations and internal policies.

# 3.2.1.1 Overview of the internal control framework

(Data certified by the Statutory Auditors in accordance with IFRS 7)

Natixis' internal control framework comprises:

- first-level permanent controls performed by operational staff on the processing in their charge, following internal procedures and legal and regulatory requirements;
- second-level permanent controls performed by four functions that are independent of operational staff:
- the Compliance Department, which reports to the General Counsel in charge of compliance, legal, sustainability, governance & regulatory affairs, a member of the Senior Management Committee, is notably responsible for managing non-compliance risk, performing second-level controls, and organizing the first-level permanent control framework. The Compliance Department includes activities related to personal data,
- the Global Technology Risks Management (G-TRM) Department, reporting to the Compliance Department, is responsible for managing IT risks. These may relate to information system security, business continuity, IT governance and strategy, IT production activities or processes related to changes in the information system,
- the Risk division, which is headed by the Chief Risk Officer, a member of the Senior Management Committee, is responsible for measuring, monitoring and managing the risks inherent to the business activities, in particular credit and counterparty risk, market risks, structural balance sheet risks, operational risk and model risk,

- the Permanent Financial Control department which reports to the Chief Financial Officer, a member of the Senior Management Committee, and to the Compliance Department, verifies the quality and accuracy of accounting and regulatory information;
- periodic control, assumed by the two Internal Audit Departments Natixis CIB and AWM. It ensures, through inspections, the periodic control of the compliance of operations, the level of risk actually incurred, compliance with procedures, and the effectiveness and appropriateness of the entire internal control framework. The Natixis CIB and AWM Internal Audit divisions report to the Chief Executive Officer of their respective entity and to the Chairmen of the Board of Directors' Risk Committees. Natixis is also included in the BPCE General Inspection audit plan.

The General Counsel in charge of compliance, legal, sustainability, governance & regulatory affairs, an Executive director (appointed by the Board of Directors on February 8, 2023), is **responsible for permanent controls** and ensures their consistency and effectiveness.

Natixis organizes its control functions on a **global basis** in order to ensure that the internal control framework is consistent throughout the Company. Second-level permanent control and internal audit functions within subsidiaries or business lines report to Natixis' corresponding Central Control Departments, either on a functional basis in the case of subsidiaries or on a hierarchical basis in the case of business lines.

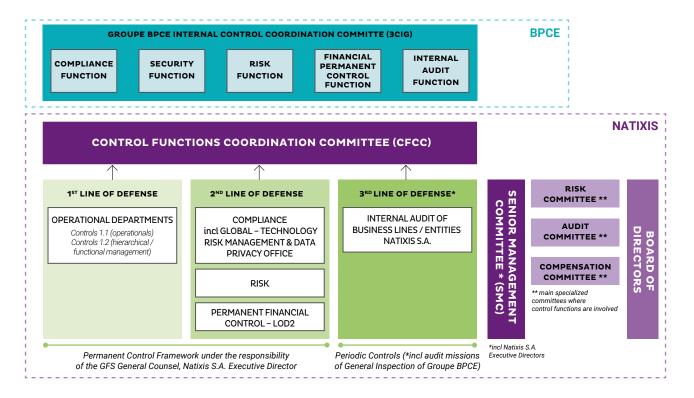
The purpose of this structure is to ensure adherence to the following principles:

- a strict segregation of duties between units responsible for performing transactions and those that approve them, in particular accounting teams;
- strict independence between the operational and functional units responsible for undertaking and validating transactions, and the units that control them.

The **Control Functions Coordination Committee** coordinates the system as a whole.

The **Executive directors**, under the supervision of the Board of Directors, are responsible for implementing Natixis' internal control framework in its entirety.

The **Board of Directors** is kept regularly informed of all significant risks, risk management policies and changes made thereto, directly or via the Board of Directors' Risk Committee.



#### Organization of Natixis' internal control framework

#### 3.2.1.2 The Control Functions Coordination Committee

The Control Functions Coordination Committee (CFCC) is chaired by the Natixis Chief Executive Officer or his substitute, the General Counsel in charge of compliance, legal, sustainability, governance & regulatory affairs. It brings together the Chief Risk Officer, the Head of Compliance, the Heads of Internal Audit, the Head of G-TRM, the Head of the Permanent Financial Control Department, the General Secretary of BPCE (or his or her representative) and, as required, certain operational or functional managers such as the Head of Compliance Control. The CFCC coordinates the entire internal control framework by:

- addressing all issues pertaining to the organization and planning of control services;
- highlighting areas of emerging or recurring risk within the scope under consideration and reporting any significant anomalies observed to the executive body (for example, monitoring the backlog of the main corrective measures); and
- providing the executive body with updates on ongoing controls performed by internal or external control functions or by regulators, and ensuring that the conclusions from these undertakings are taken into account by the operational business lines.

The CFCC met four times in 2022.

The conclusions of controls carried out under this system, supplemented with the results of internal and external audits are reported to the Board of Directors via its extensions, the Audit Committee and the Risk Committee.

#### 3.2.1.3 First-level permanent control

First-level permanent controls are carried out by operational or functional staff on the transactions they perform, following internal procedures and legal and regulatory requirements. Transactions may be subject to a control by operational staff themselves (level 1.1) and to a separate control by the chain of command or by a functional department responsible for validating these transactions (level 1.2).

The first-level controls are centrally managed through a dedicated tool that is used to consolidate results, identify areas at risk and produce reports. The Compliance Department helps the operational departments or support functions define and update these controls.

# 3.2.1.4 Second-level permanent control

Second-level permanent controls are performed by four functions that are independent of operational and support function staff.

The **Compliance Department** is responsible for carrying out permanent controls in relation to non-compliance risk, in particular around the following areas: client protection, professional conduct and ethics, market abuse, client due diligence (KYC) and financial security. In addition to the risks of non-compliance, the division carries out permanent second-level controls on certain operational risks. In addition, the Compliance Department monitors the implementation by operational business lines and support functions of the recommended corrective measures (for more details on non-compliance risk, see section 3.2.9). Data protection-specific controls are carried out directly by the DPO (Data Protection Officer).

The main actions of the **Global Technology Risks Management Department (G-TRM)**, concern the proper application, within the Natixis scope, of the policies, rules and controls in terms of technological risks defined by Groupe BPCE at the level of the Group Security Department. As such, this department defines policies and rules, carries out second-level control and oversees the assessment and management of associated risks. The second-level control plan is made up of a section that applies to Groupe BPCE as a whole supplemented by a section that is more specific to Natixis. It is the result of a risk-based approach. These controls are carried out on the basis of first-level controls reported by the contributors (Data & Technology Department, logical security correspondent for authorizations, local manager of the business continuity plan) (for more details on IT risks, see section 3.2.9).

The **Risk division** performs controls on credit and counterparty risk, market risks, structural balance sheet risks, operational risk and model risk. Specific risks related to the asset management activities are included in these controls, and its scope of action extends to all the entities within Natixis' consolidation scope.

The **Permanent Financial Control team** of the Finance division reports functionally to the Compliance Department. This team helps to ensure the reliability of accounting and financial information, through the implementation of control frameworks covering accounting, tax returns and essential reports produced by the Finance division, which cover a number of reports required by the regulator (see section 3.2.2 "Internal control procedures relating to accounting and financial information").

#### 3.2.1.5 Periodic control

The third level of control – the internal audit function – within the meaning of the revised Order of November 3, 2014 is carried out by the two Internal Audit Departments, Natixis CIB (for CIB activities and the GFS control functions) and AWM.

As such, they are independent of all Natixis' operational and functional entities and are not entrusted with any operational role. Consequently, they can never be in a position of conflict of interest. They report to the Chief Executive Officer of their entity and to the Chairman of the Board of Directors' Risk Committee. The Heads of Internal Audit Natixis CIB and AWM, responsible for the internal audit function, are permanent guests at Natixis' and NIM's Audit and Risk Committees, respectively. They have the opportunity to meet with the Chairman of the Risk Committee one-on-one. They have a strong functional link with BPCE's General Inspection Division, in

accordance with BPCE's audit charter. In accordance with these same principles, Natixis' Internal Audit Departments coordinate global audit functions within their scope and are part of Groupe BPCE's Internal Audit function.

The Internal Audit Departments report on all their activities and projects to the Risk Committee, which then presents a summary report to the Board of Directors.

They conduct audits across Natixis' full scope (Natixis S.A., subsidiaries and branches) and cover all classes of risk arising from the various business line operations. They have full and unrestricted access to all information, confidential or otherwise. Their field of investigation encompasses all of operational activities, support functions – including entities in charge of permanent control assignments – and outsourced activities. For all the business lines, their audits lead to an assessment of the suitability of existing control points in the processes audited as well as an appraisal of the risks arising from the relevant activities. They are based on the work carried out in this area on a recurring basis by operational departments and second-level permanent control functions. The audits lead to recommendations ranked in order of priority to strengthen the mechanisms for controlling and managing audited risks and to make them more comprehensive.

Natixis CIB's internal audit reports are sent to the Chairman of the BPCE Management Board and to the General Inspection Department and to Natixis' Chairman of the Risk Committee and Senior Management, as well as to the audited units. Likewise, the AWM internal audit reports are sent to the Chief Executive Officer of NIM, to BPCE's General Inspection Department and to the auditees. A summary is presented to Natixis' Executive Management and Natixis' Risk Committee.

In conjunction with the AWM Internal Audit Department, the Natixis CIB General Inspection Department regularly monitors the implementation of recommendations and presents its findings to Natixis' Senior Management Committee, the Risk Committee and the Board of Directors. To this end, they perform due diligence and carry out follow-up audits.

The actions of the Internal Audit Departments are based on their annual audit programs submitted for approval to BPCE's General Inspection Department, after consultation with the various members of the Senior Management Committee. These annual programs are part of a multi-year plan drawn up over a maximum of five years, defining intervention intervals and calibrating resources adapted to risks as well as regulatory recurrence requirements.

Audit plans may be revised during the year, at the request of Senior Management or if circumstances require (current events, deterioration of the environment or the emergence of new risks, for example). The Natixis CIB and AWM internal audit departments also have the resources to carry out, in addition to their traditional audit assignments, ad hoc investigations designed to meet needs that arise during the year and not initially included in the audit plan.

The annual and multi-year audit plans are approved by the Chief Executive Officer. The Annual Audit Plan is examined by the Risk Committee and approved by the Board of Directors.

In 2022, Internal Audit Departments carried out assignments on all classes of risk generated by the activities, while continuing to strengthen the resources devoted to controlling risks related to market activities and the use of models, as well as maintaining constant vigilance over the control of compliance risks and credit risks potentially generated by the health and economic crises. In addition, several projects and specialized sites have mobilized all Natixis CIB internal audit staff throughout its sector. The organization was reviewed following the implementation of the Groupe BPCE's reorganization project and significant progress was made in convergence with the audit teams of the international platforms.

As part of a continuous improvement approach, AWM internal audit has upgraded its internal reporting tools and streamlined and restructured its operation to bring together NIM's internal audit teams and NWM, which will be fully effective from January 1, 2023 when a single AWM audit team will be set up.

# 3.2.2 Internal control procedures relating to accounting and financial information

# 3.2.2.1 General system

Natixis is required to prepare and publish individual and consolidated financial statements and to submit all prudential and regulatory disclosures. The group, which it heads, has also been included since July 1, 2009 in the consolidated financial statements of Groupe BPCE.

In this respect, the processes for preparing the consolidated financial statements and regulatory reporting as well as Pillar III, while being operationally autonomous, are in line with those of BPCE.

The reliability of these processes is based on the following core principles:

- the definition, in coordination with BPCE, which monitors changes in accounting regulations, and dissemination of the accounting and regulatory principles applicable to Natixis subsidiaries and branches, including the analysis and interpretation of new standards published during the period;
- documentation and management of the various stages of preparation of these declarations;
- audit trails justifying all published accounting and management data, based on the individual contributions made by each entity and restatements made centrally;
- documented and formalized first- and second-level control frameworks, thus contributing to the management of risks related to accounting and financial information (balance sheet, net income, financial, regulatory and prudential information, Pillar III information);
- procedures for archiving and securing data;
- support and appropriate training for the accounting and regulatory reporting teams of those consolidated entities that use the consolidation and data collection tools so that best practices are shared across the Company.

The preparation of the consolidated financial statements also relies on:

- the use of a direct consolidation method, rolled out throughout Natixis, allowing for the analysis and control of the consolidation packages of each consolidated company via a formal review process;
- preparation of consolidated financial statements on a quarterly basis. This allows for greater control over financial reporting within tight time frames;
- a process of automated accuracy and consistency checks of individual information from consolidated entities whose non-compliance blocks the transmission of data.

For the preparation of its financial information, Natixis has a powerful and secure tool for collecting accounting information on all its entities. This tool continues to be developed by acquiring new modules or by adapting existing modules to changes in standards. Natixis is also continuing its project to streamline and pool data input, via the generalized input of certified accounting quality data for all summary functions (accounting, regulatory, prudential, financial management, financial and risk management).

Pillar III is included in the publication of the universal registration document. Pillar III contributions involve several departments. Pillar III is based on the publication of regulatory information produced through various declarations (COREP and FINREP, in particular).

Lastly, Natixis, and Groupe BPCE more broadly, publish their financial information (consolidated financial statements, regulatory statements and Pillar III) on a schedule that complies with the practices of all banking players. Information on ESG requirements is communicated at Groupe BPCE level.

# 3.2.2.2 Permanent control framework for accounting, financial and regulatory information (including Pillar III)

As part of its missions and in accordance with the Order of November 3, 2014 on the internal control of companies in the banking sector and European supervision by the Single Supervisory Mechanism, Natixis' internal audit assesses the internal control procedures, in particular the accounting and financial procedures, of all consolidated entities, whether or not they have credit institution status.

The fact that most subsidiaries have their own management and control functions means that internal control procedures are decentralized and are tailored to the organization of each of the consolidated entities, relying on a multi-tier accounting control process:

- a first level, where permanent controls localized in the operational business lines are integrated into the processing process and formalized in detailed work programs;
- a second line of defense overseen by each entity's Finance, Compliance or Risk Departments where permanent second-level controls, independent of processing processes, are performed to ensure the reliability of related accounting and regulatory reporting processes and verify the existence and quality of the first-level controls;
- lastly, a final level of this system entrusted to Internal Audit in its periodic control role.

The accounting and financial reporting control framework is primarily based on the following fundamental principles:

• separation of the accounting production and control functions;



 homogenization of control processes within the various business lines and entities of the Group: method, tool, feedback and timing of the process.

It also draws on:

- the application of the principles defined by BPCE, which specifies in particular the scopes subject to a two-level control process and which provides for the implementation of a management approach for the control teams. In addition, it is requested that the evaluation process of the production and control framework be broken down into five assertions in accordance with the BCBS 239 principles which are: documentation, organization, auditability, control, accuracy and clarity (only for internal management reporting);
- two types of missions, operational on the one hand, to carry out first-level controls and their review and to carry out additional second-level controls (this work being carried out either within the framework of the orders, or in the form of interim missions), and organizational/support on the other hand, within the framework of the management and supervision of the control unit in accordance with the orientations of Groupe BPCE;
- formalized documentation as part of the "Accounting and financial information quality control framework" drawn up by Groupe BPCE. This includes procedures that describe in detail the organization of the system;
- control maps showing the nature, frequency of performance and responsibilities by level of control across all scopes (accounting and regulatory);
- centralized management within the Finance, Risks or Compliance Departments, implemented by a dedicated Finance Control function, which reviews the first-level controls and, moreover, the performance of additional second-level controls;
- a risk-based approach, enabling the permanent financial control teams to guide and pace their work with regard to the quality of internal control processes.

Since 2022, a tool providing feedback on the performance of firstand second-level controls has been rolled out centrally as well as in subsidiaries and branches. This centralizes the various controls carried out by level 1 and level 2 as part of the closing work but also to report the work carried out as part of the interim missions. In addition, in this tool, the control frameworks and mapping are listed, updated and logged. In addition, in accordance with the BCBS 239 approach, control methodologies have been streamlined and standardized. At the end of the year, the formalization of the follow-up of the recommendations issued by the Permanent Financial Control Department completed the scope of coverage of this tool on Natixis Paris. Initially being tested on the Natixis Paris scope, this module will be extended to the entire scope in 2023.

In addition to the operational control missions assigned to it, the Permanent Financial Control Department carries out the following tasks as part of the management and supervision of the financial control unit within the consolidated Natixis Group:

- definition of the financial control policy applicable to Natixis and its subsidiaries: organizational and operational principles of permanent internal control in the regulatory, prudential, accounting and tax fields, in accordance with the policy established by Groupe BPCE;
- management of the financial control framework within the subsidiaries, working with the Permanent Financial Control officers appointed by each of the local Financial, Compliance or Risk Departments. This takes place through Financial Control Committee Meetings, themed workshops, and bilateral cooperation with international entities and platforms;

- monitoring and implementing an accounting and regulatory control environment within each entity by collecting and operating a set of periodic reporting dashboards. The results of these dashboards are then sent to each entity, including a process for alerting the finance, compliance or risk officers and, if necessary, the central or local Control Functions Coordination Committees;
- continuation of actions undertaken to strengthen second-level financial controls.

### Scope of accounting and financial information

For accounting, permanent and periodic controls apply to the completion and/or monitoring of:

- for justifying accounts, accuracy and veracity checks, such as the procedures for management/financial account reconciliation (on-balance-sheet outstandings and off-balance-sheet commitments), reconciliation of cash accounts and checking and clearing of suspense items;
- consistency checks through analytical reviews;
- checks to make sure income and expenses are allocated to the correct period;
- compliance and presentation controls relating to compliance with accounting rules;
- correct processing of specific transactions in line with the relevant principles;
- controls of financial information by ensuring the traceability and completeness of the data;
- adjustment of anomalies identified at the time of these controls as well as the corresponding analyses and documentation.

These controls are conducted using several accounting systems, whose number is being reduced, however, due to the integration of a significant part of Natixis' consolidated scope into the target financial information ecosystem.

Natixis and its subsidiaries continue to develop their accounting and financial control procedures and to equip themselves with appropriate audit trail tools. The Finance division has a role of supervising, supporting and monitoring the controls carried out within the subsidiaries.

# Scope of regulatory and prudential information (including Pillar III)

The regulatory , financial and prudential area, like the accounting scope, has a permanent and periodic control framework based on the same types of controls. In addition to, and in order to take into account the specificities inherent in the regulatory, financial and prudential field, the control framework is also based on:

- general controls on the quality and updating of documentation relating to the production process;
- a review of the governance and relevance of the organization;
- a review of the 1st level in terms of relevance, efficiency, formalization and documentation;
- controls on quality, traceability and data processing (in line with the BCBS 239 program) necessary for the production of these declarations;
- consistency checks between published reports, where possible and relevant;

- compliance and presentation controls in respect of the regulatory requirements specific to each reporting process.
- the follow-up of the corrective actions implemented following the recommendations issued by the financial control.

Pillar III is governed by specific provisions strictly defined by Groupe BPCE (in particular the framework for the preparation and publication of reports and management indicators) aimed at strengthening the production, control and publication environment of the report and the quality of its underlying indicators.

Its review is carried out jointly by Natixis' Risk division and Financial Control, based on the Group's standard assessment grid. It should be noted that Pillar III is fully in line with the internal control framework mentioned above in accordance with the Group BCBS 239 methodology as essential reporting.

For the prudential indicators underlying Pillar III, their assessment is fully integrated into Natixis' existing permanent control framework through quarterly closing checks and ad hoc missions under reporting requirements.

# 3.2.2.3 Changes to the mechanism

In 2022, the system for controlling accounting, financial, regulatory and prudential information was strengthened and adapted:

- effective deployment of the new finance hub in Porto and more specifically at second-level control terminals in the Accounting & Tax scope;
- following the disposal of the Insurance & Payments divisions, the accounting supervision and control framework no longer cover the Insurance and Payments entities whose shares were sold to BPCE;
- implementation of a control mechanism for RUBA reporting, first published on 31/01/2022;
- deployment of tool for reporting the results of permanent 1<sup>st</sup> and 2<sup>nd</sup> level controls in Natixis subsidiaries and branches as well as implementation of monitoring of recommendations tested on the scope of Natixis Paris in the fourth quarter of 2022 in view of an extension to the entire scope in 2023;
- implementation of remedial actions in response to recommendations issued by the ECB;
- definition of an exceptional control framework to monitor and assess the impacts of the transfer of entities from the Insurance and Payments divisions to Natixis' financial statements;
- continued definition and deployment of the anti-corruption framework dedicated to the French Anti-Corruption Agency (AFA) within the scope of Natixis Paris and in certain subsidiaries;

- systematic production of second-level control grids (LoD2) with regard to essential reporting, with the dual objective of contributing to Natixis' BCBS 239 system and complying with BPCE's guidelines on the control of essential reporting;
- the ongoing progress of the project to streamline the information systems used for market and financing transactions in France and abroad;
- the continuation of remediation actions in response to the recommendations issued during the work of the decree control and specific missions.

In 2023, the main areas of development will notably concern:

- implementation of changes in standards relating to the new CRR2 regulatory provisions (COREP Solvency), particularly in terms of calculating capital requirements and mainly involving reclassifications and internal risk transfers:
- continued project to rationalize and pool the data used by various summary systems, for the acquisition, control and transformation of accounting and management data in the datalake so that they can be used by various users;
- completed roll-out of the tool for reporting the results of first- and second-level permanent controls in Natixis subsidiaries and branches, in particular concerning the formalization of the monitoring of recommendations initiated at the end of 2022;
- the continuation of remediation actions in response to the recommendations issued by the ECB;

# 3.2.2.4 Other controls

In addition to the control procedures followed by the Finance divisions responsible for preparing individual or consolidated accounts, the quality of accounting controls is verified by:

- audits conducted by the Statutory Auditors. This work is carried out by a group of firms working in a uniform manner each quarter on most of the entities falling within Natixis' scope of consolidation and whose opinions rely on, in particular, compliance with policies determined by Natixis and validated beforehand and the effectiveness of local internal control procedures;
- the assignments carried out by Natixis' CIB and AWM's internal audit and by BPCE's General Inspection teams;
- the on-site reviews carried out by the banking supervisory authorities as well as the thematic surveys initiated by them.

# 3.2.3 Risk governance and management mechanism

# 3.2.3.1 Risk Management framework

(Data certified by the Statutory Auditors in accordance with IFRS 7)

Natixis' risk governance is based on a structured organization involving all levels of the bank:

- the Board of Directors and its Special Committees (Risk Committee, Audit Committee, etc.);
- the Executive directors and the Special Risk Committees they chair within the bank;
- the three lines of defense: business lines, independent control functions and internal audits of Natixis entities.

The risk management division steers the risk appetite framework, recommends risk policies consistent with those of Groupe BPCE to Senior Management for approval, and makes proposals to the executive body on principles and rules in the following areas:

- risk-taking decision procedures;
- the delegation framework;
- risk measurement;
- risk oversight.

It is supported by a structure of Executive Committees involved in the management and supervision of Natixis' risks, whose umbrella committee is the Global Risk Committee, which meets at least once a quarter, chaired by the Chief Executive Officer.

It regularly reports on its work, submitting its analyses and findings to Natixis' Executive directors, to Natixis' supervisory body, and to Groupe BPCE. A summary view is regularly produced and presented in the form of dashboards to report on the various risks incurred (credit, market, liquidity, operational, model, etc.). To fulfill these responsibilities, the Risk division uses an IT system tailored to the operations of Natixis' business lines, applying its modeling and quantification methods for each type of risk.

The Compliance Department is responsible for managing the compliance risk of Natixis S.A., its French and foreign branches and subsidiaries through a network structure.

The Global Technology Risks Management (G-TRM) Department, reporting to the Compliance Department, is responsible for managing IT risks.

For more details on the organization of the Compliance Department and the frameworks for managing compliance and IT risks, please refer to Section [3.2.9].

# 3.2.3.2 Organization of the Risk division

The Risk division is structured as an independent function and organized in a global matrix that covers all risk scopes under its responsibility and related geographic areas.

The Risk division is organized around four main areas:

- The Enterprise Risk Management department consolidates a cross-functional view of risks, ensures the overall steering of the risk appetite framework, the definition of risk measures, the coordination of the BCBS239 supervision mechanism and regulatory monitoring.
- The Credit Risk, Market Risk, Operational Risk & Risk Function Oversight and Structural Balance Sheet Risk departments cover the risks of their respective scope in France and internationally and across all business lines.
- The regional departments cover risks on the Asia-Pacific, EMEA (Europe, Middle East, Africa - excluding France) and North and South America/CUSO (Combined US Operations) platforms.
- The Risk divisions of the Asset & Wealth Management division (Natixis Investment Managers and Natixis Wealth Management) are in charge of supervising all risks arising from asset and wealth management activities.

The Risk division also relies on two centers of expertise shared at Groupe BPCE level, located within Groupe BPCE's Risk division and functionally reporting to the Natixis Chief Risk Officer:

- The MRM & Wholesale Banking Validation department, which performs the independent validation of models as part of the Group's model risk management framework.
- The Climate Risk department, which is in charge of the operational monitoring of climate risks and supports the deployment of the climate risk supervision mechanism within the Group and Natixis' business lines.

Lastly, an IT department is dedicated to the IT systems involved in the supervision of Corporate & Investment Banking risks. This department is part of the Corporate & Investment Banking IT Systems division and reports functionally to the Risk division.

# 3.2.3.3 Risk culture

Natixis is defined by its strong risk culture at every level of the organization.

The risk culture is central to the risk function's guiding principles, as set out in the Risk Division Charter. The risk culture framework is based on two main pillars:

 harmonizing best practices within the bank by deploying a compendium of risk policies, standards and procedures covering all the bank's major risks (credit, market, operational and model) and outlining the bank's strategic vision and risk appetite;

- deployment of a strategy to promote a strong and consistent risk culture throughout the organization, based on three areas:
- awareness-raising and communication, bringing together digital and physical communication initiatives (newsletter, internal social network, SharePoint, conferences, etc.) addressing topical issues on the risk management framework and the risk environment or case studies;
- 2. training, with an expanded corpus of mandatory or on-demand training on the entire risk supervision system, as well as specific training related to changes in the regulatory environment or the risk supervision system;
- 3. career paths, including the promotion of internal mobility within and between departments (support and business lines) and a specific on employees on-boarding

Moreover, Natixis' Code of Conduct actively contributes to the promotion of the risk culture, as it defines the rules of conduct applicable to all employees, and encourages greater involvement and accountability. These rules fall into the following themes:

- being client-centric;
- behaving ethically;
- acting responsibly towards society;
- protecting Natixis' and Groupe BPCE's assets and reputation.

Natixis has established a management framework, including a dedicated governance involving the business lines, human resources, the Compliance Department and the Risk division. The code of conduct is subject to mandatory training for all employees.

In addition, since 2021, Natixis has had a reporting mechanism called I-CARE "Issues Considered As Reportable for Escalation". This framework targets the "issues", meaning any malfunction, failure or weakness identified in a process, system or control that could expose Natixis to one or more risks.

Lastly, Natixis' compensation policy is structured in a way that encourages the long-term commitment of the employees and reinforces company's attractiveness, without incentivizing excessive risk taking behaviors.

# 3.2.3.4 Adequacy of risk management framework

During 2022, the Board's Risk Committee was presented with a summary of the main changes in risk policies during the year as well as an assessment of the adequacy of the risk management framework.

These systems cover all risks, as described in the order of November 3, 2014 on internal control, amended by the order of February 25, 2021.

# 3.2.3.5 Risk appetite

(Data certified by the Statutory Auditors in accordance with IFRS 7)

Natixis' risk appetite is defined as the nature and the degree of risk that the bank is willing to take within the bounds of its business model and strategy.

It is established in a manner consistent with the strategic plan, the budget process and the activities carried out by Natixis and falls within the general framework of Groupe BPCE's risk appetite.

The framework is based on two elements:

- the Risk Appetite Statement (RAS), which sets out, in qualitative and quantitative terms, the risks that the Bank accepts to take based on its business model;
- 2. the Risk Appetite Framework (RAF), which describes the interface between the organization's key processes and the implementation of the governance that puts the RAS into action.

The Risk appetite is reviewed annually by Senior Management and approved by the Board of Directors after consultation by the Risk Committee.

# **Risk Appetite Statement**

Natixis' risk appetite principles result from the selection and control of the types of risks that the Bank accepts to take in pursuit of its business model. They ensure consistency between Natixis' overarching strategic guidelines and its capacity to manage risks.

The business model developed by Natixis is based on its recognized areas of expertise (corporate financing, capital market activities, asset and wealth management), in response to the needs of its clients and those of Groupe BPCE.

The Bank seeks sustainable and consistent profitability in balance with its consumption of scarce resources (capital, liquidity, balance sheet). It declines any engagement with activities that it does not master.

Activities with high risk/profitability ratios are subject to strict selection and oversight. Market risk management in particular has a highly selective investment approach, coupled with limited tolerance for extreme risk, and very close monitoring.

Natixis incurs risks that are intrinsic to its Corporate & Investment Banking and Asset & Wealth Management business activities:

- credit risk generated by Corporate & Investment Banking is managed under specific risk policies adapted by business and subsidiary, concentration limits defined by counterparty, country (mature and emerging), sector, and through extensive portfolio monitoring with stress tests and segment reviews. The framework allows for the selective management of issue commitments through independent analyses (business lines/risk function) conducted by the various Credit Committees;
- the bank's market activities which aim to meet the needs of its clients and exclude all forms of proprietary trading – incur market risk. The market risk supported thereby is managed according to a body of risk policies and specific qualitative and quantitative indicators (e.g. list of authorized instruments, VaR measurement, stress tests, sensitivities);
- Ieverage risk and liquidity risk are monitored by the Buffer, Operations, ALM & Treasury Department and are subject to specific oversight by Senior Management within a dedicated governance body (ALM Committee every two months). These two risks require setting specific objectives for managing scarce resources using a dedicated framework and management objectives for leverage required for business lines. In addition, liquidity risk is monitored in collaboration with BPCE, the "ultimate lender" for affiliates and responsible for MLT issues of public "vanilla" financing. Within structural balance sheet risks, Natixis is exposed to credit spread risk;

- the bank's solvency trajectory is set by Senior Management and overseen by the Financial Performance & Capital Steering Department, which sets the target levels of capital and capital consumption. This trajectory takes into account changes in the bank's scope and activity, methodological changes, particularly with regard to the calculation of regulatory capital requirements, as well as debt or capital issuances;
- operational risk, due to its nature, is present across all the bank's business lines and functions. It is managed through a system, which has been rolled out across the business lines and geographic areas, using a shared data collection tool to map risks on an annual basis and provide feedback on losses and incidents, in collaboration with the other control functions, which enables to implement corrective and preventive action plans accordingly. As a rule, Natixis has no particular appetite for operational risk and manages it very closely;
- Natixis is exposed to non-compliance risk in respect of banking and financial regulations, which it is committed to controlling through the implementation of a Code of Conduct and compliance with the laws, regulations and standards governing its activities, in France and internationally, in the realm of financial security, ethics and client protection;
- Natixis' most important asset is its **reputation** and its relationship with its clients. Clients' interests are therefore put first and the bank – irrespective of the business activity, entity or geographic area – is dedicated to operating at the highest level of ethical standards, and in line with the best transaction execution and security. This risk arising from the existence of other "direct" risks such as financial, legal or operational risks is closely monitored using indicators that combine an ex ante/ex post approach;
- model risk concerns both internal models within the meaning of Directive 2013/36/EU (CRD IV) and all other models used by the bank (including those used for the valuation of financial products) within the meaning of the definition of a model under Directive SR 11-7 of the Board of Governors of the Federal Reserve System. It mainly concerns Corporate & Investment Banking market activities and is subject to dedicated governance and monitoring through specific indicators;
- Asset Management activities involve reputational, non-compliance (specific management of conflicts of interest) and operational risks. They are also exposed to investment risks (Private Equity, seed money and real estate). Revenues are highly dependent on market trends. In addition, a large part of the financial risks is borne by investors, as asset management is a fiduciary activity;
- Natixis is also exposed to the following global risks: business and strategic risks, risks related to macro-economic and regulatory changes (unfavorable economic conditions and the strengthening of regulatory requirements), and those related to other external factors. As such, risks related to climate change are directly integrated into Natixis' main risk identification and monitoring processes.

# **Risk Appetite Framework**

Each risk identified and considered material for the bank is monitored using an indicator and tolerance thresholds:

- a threshold setting the risk enveloppe allocated to each business line; and
- a limit stating the maximum risk that, if exceeded, would pose a risk to Natixis' business continuity and/or stability (in terms of solvency, liquidity, results and reputation).

Any breach of the tolerance thresholds (thresholds and limits) defined in the Risk Appetite Framework is subject to a notification and escalation procedure with Executive directors and subsequently the supervisory body. This operational framework is applied by type of risk (credit and counterparty risk, market risk, structural balance-sheet risks, including liquidity risk and leverage risk, operational risk, solvency risk, etc.) and draws on Natixis' pre-existing measuring and reporting systems.

It is regularly reviewed, consolidated and presented to the Senior Management Committee and the Board of Directors' Risk Committee.

The risk appetite framework forms part of Natixis' main processes, especially regarding:

- risk identification: risks are mapped every year to give an overview of the risks to which Natixis is or could be exposed (by business line and type of risk). With this approach it is possible to identify material risks, the indicators of which are included in the risk appetite framework;
- the budget process and overall stress tests;
- the Group strategic plan BPCE 2024.

In accordance with regulations concerning systemically important financial institutions, Groupe BPCE has drawn up a recovery prevention plan (PPR).

# 3.2.3.6 Risk reporting and assessment systems

At both local and central level, the finance and risk function teams aggregate the data and produce consolidated risk indicators and reports.

The information system of the risk assessment framework is global and deployed across the entire scope (including Natixis subsidiaries and branches) in France and internationally.

In line with the BCBS 239 regulation, the IT architecture principles have been clarified, endorsed and backed by the implementation of a master scheme with a multi-year deployment plan.

This work defined a target architecture for the risk and finance functions in order to comply with the requirements of BCBS 239, the principles of which are structured around the following objectives:

- the production of risk indicators is based on operational data placed under the responsibility of the business lines and certified within the "Golden sources" applications;
- risk and finance applications share common data frameworks;
- the alignment of data between the central (Natixis S.A.) and the local (subsidiaries and branches), including with regard to Groupe BPCE;
- the automation of business processes and reporting practices, particularly through the risk and finance datalake;
- the ability to access the full history of data and the associated audit trail through the various repositories;
- easy access to data and measurements produced through standardized analysis tools and interfaces;
- the consistency of risk measurements with respect to accounting and the ability to cross-reference finance and risk data calculated at the contract/transaction level;
- the implementation of control and monitoring processes to monitor the quality of the data and the consistency of the measurements.

These architecture principles are applied to the following six main application scopes:

- the calculation chains for credit risk, market risk, counterparty risk, structural risks (liquidity, interest rate, foreign exchange) and operational risk;
- the prudential chain for the calculation of RWA.

# 3.2.3.7 Risk typology

(Data certified by the Statutory Auditors in accordance with IFRS 7)

Natixis is exposed to a set of risks inherent to its activities, which may change, particularly as a result of regulatory requirements.

### Credit and counterparty risk

Credit risk is the risk of financial loss due to a debtor's inability to honor its contractual obligations. Assessing the probability of default and, in such cases, how much we can expect to recover is a key component of measuring credit quality. Credit risk increases in periods of economic uncertainty, insofar as such conditions may lead to a higher rate of default.

Counterparty risk is the risk of exposure to a counterparty defaulting on market transactions. Counterparty risk evolves as market parameters fluctuate.

Natixis is exposed to these risks because of the transactions it executes with its clients (for example, loan activities, over-the-counter derivatives (swaps, options, etc.), and repurchase agreements, etc.).

#### Securitization risk

Securitizations are transactions whereby credit risk inherent to a set of exposures is housed in special-purpose entities (generally a special-purpose entity (SPE) or "conduit"), which is then divided into tranches, usually for the purpose of selling them to investors. The SPE issues units that may in some cases be subscribed for directly by investors, or by a multi-seller conduit which refinances the purchases of its shares by issuing short-maturity notes (treasury notes or commercial paper).

Rating agencies assess the creditworthiness of available-for-sale units for investors.

In general, securitizations have the following characteristics:

- they result in a material transfer of risk where the transaction is originated by Natixis;
- payments made in the course of the transaction depend on the performance of the underlying exposures;
- the subordination of tranches, defined by the transaction, determines the distribution of losses over the term of the risk transfer.

#### Market risk

Market risk is the risk of loss in value caused by any adverse fluctuations in market parameters. These parameters notably include the prices of securities (bonds, equities) and raw materials, interest rates, prices of derivative financial instruments and foreign exchange rates. Asset liquidity is an important component of market risk. In the event of insufficient or non-existent liquidity (for example, because of a reduced number of transactions, or a major imbalance in the supply and demand of certain assets), a financial instrument or any other tradable asset may not be able to be traded at its estimated value.

The absence of liquidity may lead to reduced access to capital markets, unforeseen cash or capital requirements, or legal restrictions.

#### Operational risk

Operational risk is the risk of loss due to inadequate or failed internal processes, whether this is attributable to employees or information systems, or related to external events with financial, regulatory, legal or reputational impacts.

The Groupe BPCE Insurance Department is tasked with analyzing insurable operational risks and taking out appropriate insurance coverage. Natixis and its subsidiaries benefit from insurance policies pooled with Groupe BPCE against potentially significant consequences resulting from fraud, embezzlement and theft, operating losses or the incurring of Natixis' civil liability or that of its subsidiaries or the employees for which it is responsible.

#### Non-compliance risk

Non-compliance risk is defined in French regulation as the risk of a legal, administrative or disciplinary penalty, accompanied by significant financial losses or reputational damage, that arises from a failure to comply with the provisions specific to banking and financial activities, whether these are stipulated by national or directly applicable European laws or regulations, or by instructions from executive directors, issued in accordance with the policies of the supervisory body. This risk is a sub-category of operational risk, by definition.

### Cyber risk

Cyber risk is caused by a malicious and/or fraudulent act, perpetrated digitally in an effort to manipulate data (personal, banking/insurance, technical or strategic data), processes and users, in order to cause material losses to companies, their employees, partners and clients. The transformation of banking information systems, the new technologies it heralds and the increased outsourcing of related services offer cybercriminals new opportunities to carry out increasingly sophisticated and automated attacks.

Natixis' ability to conduct its business is determined by the availability of its information system, the guaranteed integrity and confidentiality of data and the traceability of every transaction.

### Reputational risk

Reputational risk is the risk of damage to the confidence shown in the Company by its clients, counterparties, suppliers, employees, shareholders, supervisors, or any other third parties whose trust, in whatever respect, is a prerequisite for the normal conduct of business.

Reputational risk is essentially a risk contingent on the other risks incurred by the bank.



## Legal risk

Legal risk is defined under French regulations as the risk of any legal dispute with a third party, arising from an inaccuracy, omission or deficiency that may be attributable to the Company's operations.

## Model risk

This is the risk of direct economic loss or economic loss as a consequence of an image problem or legal dispute or reputational harm, due to errors made when defining, implementing or using valuation models, regulatory capital models or other models.

# Overall interest rate risk

The overall interest rate risk is defined as the risk of losses on the banking portfolio as a result of adverse changes in interest rates due to inconsistencies between the rates in use and those of the assets.

As is the case for most corporate and investment banks, Natixis has very few financial assets and liabilities generating structural interest rate positions. Natixis' overall interest rate risk concerns contractual transactions. The most significant positions concern exposures on the short end of the yield curves and are related in particular to the shift in the IBOR rate resetting date. It is therefore a second-order risk at the bank level.

# Liquidity and refinancing risk

Liquidity risk is the risk that Natixis will be unable to honor its commitments to its creditors due to the positive difference of maturities between assets and liabilities. This risk could arise, for example, in the event of massive withdrawals of customer deposits, a crisis of confidence, or an overall market liquidity crisis. As a corporate and investment bank, this risk results primarily from mismatched positions between transactions with contractual maturities, as Natixis has fewer stable and permanent client resources than retail banks, and partly funds its operations on the markets.

Within a liquidity crisis context, the liquidity spread risk is the risk of an increase in the cost of financing, due to long-term assets with fixed rates or the replacement of long-term funds at higher margins than those currently available for use.

### Structural foreign exchange risk

Structural foreign exchange risk is defined as the risk of transferable shareholders' equity loss generated by an unfavorable fluctuation in exchange rates against the currency used in the consolidated accounts due to a mismatch between the currency of net investments (refinanced by purchases of the same currency) and the currency of the shareholders' equity.

Natixis' structural foreign exchange risk for the most part concerns structural positions in the US dollar due to the consolidation of foreign branches and subsidiaries funded in this currency.

### Other risks

**Strategic risk** is the risk inherent to the strategy chosen or resulting from Natixis' inability to implement its strategy.

**Climate risk** is the increased vulnerability of businesses to variations in climate indices (temperature, rainfall, wind, snow, etc.). It may be physical in nature (increase in extreme weather events) or related to environmental transition (new carbon regulations).

**Environmental and social risks** arise from the operations of the clients and companies in which Natixis invests.

# 3.2.3.8 Stress tests

Natixis has developed a comprehensive stress test mechanism to dynamically monitor and manage risks.

The tool is an integral part of Natixis' risk management, financial performance and capital management systems and contributes to the planning process for capital and regulatory requirements.

Natixis' stress test mechanism is structured as follows:

- comprehensive internal and external exercises;
- periodic regulatory exercises;
- specific exercises by scope.

#### Comprehensive internal stress tests

The purpose of comprehensive internal stress tests is to assess the impact of a baseline economic scenario and of stressed economic scenarios on a bank's income statement, risk-weighted assets and equity.

The scenarios proposed by the Economic Research team are discussed and approved at a Groupe BPCE Executive Management Committee Meeting and presented at a Natixis Senior Management Committee Meeting.

They are converted into levels or shocks to economic and financial variables, such as GDP, inflation, employment and unemployment, interest and exchange rates, main stock market indice levels, and commodity prices, over a three-year period. These variables are factored into projection models used by Natixis to apply stress to the various aggregates on the income statement, risk-weighted assets and equity.

The baseline scenario's trajectory is derived from market consensus, forwards and futures.

For the global internal stress testing exercise conducted in 2022, the context meant that the stressed scenarios had to be adapted in terms of the Russian-Ukrainian crisis and its consequences. Thus, a first stressed scenario is based on the risk that the instability of the euro zone could induce due to massive indebtedness and the rise in extremes in several countries. A second stressed scenario is based on a scenario of sustained inflation and a rise in interest rates.

The first stressed scenario is characterized by political instability in the euro zone, in particular due to the coming to power in 2022 of extremes in Italy, the fragmentation of Spain and an increased perception of risk on sovereign debt among peripheral countries where Germany's support is no longer fully assured. With inflation higher than expected, in particular because the war in Ukraine is having a lasting impact on energy prices, the ECB is set to tighten monetary conditions and refuse any support to contain the widening of sovereign spreads. A reorientation of capital in  $\in$  towards the United States would weaken the  $\notin$ /\$. The risk aversion situation, which also impacts the United States, could lead to a rate cut by the Fed in 2023. These elements may also have repercussions on the equity markets, which could be permanently affected.

The second stressed scenario simulates a context of sustained inflation, close to stagflation. Central banks could be forced to aggressively tighten monetary conditions. Wages may not keep up with these rapid increases in rates and inflation, causing a decline in consumption and GDP. An increase in rates would also affect long-term rates, putting a strain on borrowers' credit quality. The tightening of central bank monetary policies would have a sudden and lasting impact on equity markets and credit spreads. The reverse scenario, used for the reverse stress test, is based on the second stressed scenario insofar as this scenario affects all Natixis business lines, all its vulnerable areas and all geographical areas where it operates and where the ratios reach the predefined target levels for a contrasting scenario.

These projections are based on internal models, based on the sensitivities and trends observed in financial and economic variables, or on internal historical data.

The results of the stress tests were approved by the Senior Management Committee and presented to the Risk Committee of the Board of Directors. They have been analyzed as part of the process of calculating Natixis' solvency trajectory. This impact was measured in terms of net income (Group share), net banking income, risk-weighted assets and Common Equity Tier 1.

These tests help evaluate the areas where Natixis shows vulnerability or weakness and contribute to the establishment of adaptive or remedial measures.

# Regulatory stress tests

Regulatory stress tests correspond to ad hoc requests from the ECB, the EBA, and any other supervisor. The last regulatory exercise (climate stress test) was carried out in the first half of 2022 on the basis of methodologies published by the SSM on behalf of the ECB. Natixis contributed to the exercise conducted for Groupe BPCE's scope.

### Specific stress tests

The specific stress test exercises run by the Natixis' Risk division are detailed in the dedicated sections of this document (and in particular the credit stress tests detailed in section [3.2.4.10] "Commitment monitoring framework", as well as the market stress tests detailed in section [3.2.6.3] "Market risk measurement methodology").

# 3.2.4 Credit and counterparty risks

# 3.2.4.1 Organization

The risk control framework is overseen by the Risk division with the active involvement of all the bank's business lines and support functions. All the internal standards, policies and procedures are consistent with BPCE's framework and are reviewed periodically to take into account the results of internal controls, regulatory changes and the bank's risk appetite.

Credit risk management and control are performed in accordance with the segregation of duties. Accordingly, together with the other divisions, the Risk division is in charge of monitoring credit risk through various teams that:

- define the credit risks policies and internal credit risk management procedures;
- set credit risk limits and exposure thresholds;
- issue transaction authorizations after a counter-analysis of the credit risk and the counterparty risk in line with the processes for credit approval and limit authorization;
- ownership of internal methodologies and models based on rating experts and LGDs;
- implement second-level permanent controls;
- monitor exposures and report to Senior Management.

Working with the business lines, the main duty of the Risk division is to provide an opinion, based on all relevant and useful information, on the risks taken by the bank.

Credit decisions are made within the limit authorizations granted jointly to the business lines and to certain members of the risk function, and are approved personally by the Chief Executive Officer or any other person they authorize to that end. They are sized by counterparty category and internal credit rating, and by the nature and duration of the commitment and compliance with various risk policy criteria defined by sector and/or activity.

In conjunction with BPCE, Natixis has defined the rating methods applicable to the asset classes held jointly.

The credit risk monitoring framework is based on the establishment of a number of Committees whose main objectives are as follows:

- make individual risk decisions on limits, ratings and LGDs of all types of counterparties and all types of transactions via the Natixis Credit Committee (CCN) or the Regional Credit Committee (CCR) in accordance with the level of the delegation established by Natixis;
- ensure compliance with the limits and take all necessary specific actions via the Credit Risk Limits Supervisory Committee;
- decide on the monitoring of counterparties and their level of provisioning, carry out enhanced monitoring of these counterparties via the Watchlist and Provisions Committee;
- validate the fair value measurement of overholding transactions following the unfinished distribution process according to IFRS rules and the ECB guidelines via the Fair Market Valuation Committee;
- record credit risk decisions on matters not relating to individual counterparties within the framework of the Natixis Credit Risk Committee;
- validate sector, country and sovereign ratings, recommending the probabilities attached to IFRS 9 scenarios, presenting and validating internal stress-test scenarios, presenting analyzes on topics identified by Senior Management via the Geo-Sectoral Committee.

# 3.2.4.2 Risk profile

Natixis' risk profile is governed by the risk appetite and risk policies, which include the sector limits set by Natixis and the various country caps.

Natixis is exposed to credit, counterparty and distribution risk as part of its activities with its large corporate clients in 27 countries:

- financing operations:
  - via the origination, arrangement and syndication of traditional "plain vanilla" financings, and the management of the portfolio of all these financings under the "originate-to-distribute" model,
  - via the origination, arrangement and syndication of strategic financing and acquisitions (acquisition financing, LBO financing) but also financing on the primary bond and equity markets,
  - via financial engineering on investments and advice on financial structure;
- market activities: through interest rate hedging, foreign exchange, commodity, equity or repurchase agreements;



- trade finance activities;
- Specialized Financing operations organized around three main business lines: Infrastructure & Energy, Real Estate & Hospitality and Aviation;
- securitization and structured credit activities.

# 3.2.4.3 Objectives and risk policy

Natixis' risk policies have been defined as a component of the bank's overall risk appetite and credit risk control and management framework. The policies are the product of consultation between the Risk division and the bank's various business lines. They are intended to establish a framework for risk-taking while applying risk appetite and Natixis' strategic vision by business line or by sector.

Natixis now has some 20 risk policies, which are regularly revised and cover the various Corporate & Investment Banking business lines (corporates, LBO, aircraft finance, real estate finance, project finance, commodities finance, banks, insurance, etc.) and those of the subsidiaries.

The framework defined by these risk policies distinguishes between recommendations based on best practices, and strict (qualitative or quantitative) supervisory criteria, any deviation from which affects the decision-making process and the usual system of limit authorizations.

Natixis also has seven sectoral ESR policies, which are taken into account when analyzing applications.

The quantitative framework is generally based on:

- commitment limits by business line or sector;
- commitment sub-limits by type of counterparty, type of product, or sometimes by geographic area;
- parameters included in the risk policies (maximum terms, financial ratios, diversification criteria, etc.).

This framework helps monitor the concentration of the bank's commitments in relation to a given sector or type of risk.

The qualitative framework is, for its part, built on the following criteria:

- business sectors: preferred sectors, banned sectors;
- targets: clients to be targeted or excluded based on various criteria (size, rating, country of operation, etc.);
- structuring: contractual clauses, guarantee scheme, etc.;
- products.

Checks are carried out as required during the individual processing of loan applications to ensure the correct application of the risk policy. Overall monitoring also takes place on a quarterly basis (checking compliance with limits and the number of deviations) and is presented to the Global Risk Committee.

Finally, a global policy also governs exposure to Natixis' main sectors. As with any credit policy, any breach of one of the sector limits in place is reported to the relevant Committee/body for decision and, if necessary, a remediation plan is proposed to reduce the sector exposure below the level of the corresponding limit.

# 3.2.4.4 General principles for granting and managing credit risks

Natixis' credit risk measurement and management procedures are based on:

- a standardized risk-taking process, structured via a system of limit authorizations and decision-making Committees;
- independent analyses carried out by the Risk division during the loan application review process;
- rating tools and methodologies providing standardized and tailored assessments of counterparty risk, thereby making it possible to evaluate the probability of default within one year and the loss given default;
- a framework for monitoring counterparties with a high level of risk;
- information systems that give an overview of outstanding loans and credit limits;
- a framework for monitoring and escalating limit violations;
- regular information to management and the central body via the dissemination of dashboards, in particular to monitor changes in the indicators defined as part of the risk appetite framework.

In addition, in the context of the health crisis, Natixis has strengthened its credit risk monitoring and anticipation processes by:

- the implementation of identifiers in its information systems for clients who have benefited from support measures (loans guaranteed by the State, moratoriums, adjustments or specific financing related to the crisis, etc.);
- the introduction of new dashboards to monitor changes in the exposures of clients who have benefited from the support measures;
- specific reviews of portfolios in vulnerable sectors with the implementation in certain cases of risk management actions;
- cost of risk anticipation exercises based on granular portfolio reviews.

With regard to CSR (Corporate social responsibility), Natixis has gradually rolled out several tools to assess and manage its exposure within Corporate & Investment Banking.

The Credit Risk Department ensures the integration of ESG (environmental, social and governance) criteria into sectoral credit policies and the consideration of climate risk in the Bank's transaction approval and review process for Corporate & Investment Banking and ensures the operational implementation of climate risk identification tools. It relies on the expertise of the CSR Department for the most sensitive transactions.

Thus, during the credit granting and periodic review process, each file is subject to a specific assessment according to the following system:

- application of the "Green Weighting Factor" tool, which consists of assessing the climate impact of transactions via the allocation of a climate rating;
- updating of the climate ratings assigned to each transaction during periodic reviews and presentation to the Credit Committee;

- analysis of compliance with commitments (compliance with applicable CSR policies and associated exclusion lists, particularly in the coal and oil sectors);
- application of the "ESR Screening" system: identification and assessment of the environmental, social and governance risks of corporate clients during the KYC system and in-depth analysis for clients identified as being the most at risk;
- analysis according to the Equator Principles for project financing in the broad sense (including financing of project acquisitions, financing of projects with corporate guarantees, etc.). This due diligence is based on the dual involvement of the business lines and the CSR Department.

In order to strengthen its assessment of physical and transition climate risks, Natixis has been working since 2020 on methodologies for the quantitative measurement of its exposure to climate, physical and transition risks.

# 3.2.4.5 Counterparty risk management

(Data certified by the Statutory Auditors in accordance with IFRS 7)

The principles of counterparty risk management are based on:

- measurement of exposure to counterparty risk;
- counterparty risk limits and allocation procedures;
- a value adjustment in respect of counterparty risk (Credit Valuation Adjustment);
- counterparty risk mitigation;
- incorporation of wrong-way risk.

#### Measuring exposure to counterparty risk

Natixis uses an internal model to measure and manage its own counterparty risk. Based on Monte Carlo-type simulations for the main risk factors, the model measures the positions for each counterparty and for the entire lifespan of the exposure, taking into account the netting and collateralization criteria.

Thus, the model determines the EPE (Expected Positive Exposure) profile and the PFE (Potential Future Exposure) profile, the latter of which is the main indicator used by Natixis for assessing counterparty risk exposure.

As part of the calculation of own funds for counterparty risk, the ECB granted partial approval to the Natixis S.A. entity for the use of the internal IMM model relating to the calculation of exposure on vanilla derivatives rates, foreign exchange, inflation and commodities. For the other entities, as well as for the scope not authorized under Natixis S.A.'s internal model, exposure is determined according to the standard SA-CCR method for derivatives, and the standard method for loans and borrowings and repos.

#### Counterparty risk limit framework

The limits are defined depending on the counterparty risk profile and after analysis of all information relevant and useful for decision-making purposes.

The limits are in line with Natixis' credit approval process and are reviewed and approved either by means of delegated authority or by credit Committees.

The limits are monitored daily using the dedicated consolidation systems to ensure compliance with the supervision mechanisms.

### Credit valuation adjustment

Natixis includes Credit Valuation Adjustment (CVA) in the valuation of derivative instruments.

These adjustments comprise the expected loss as per a counterparty's default risk and aim to account for the fact that Natixis cannot recover the entire market value of the transactions.

Natixis has calculated capital requirements for the CVA since January 1, 2014.

# Wrong-Way Risk

Wrong-Way Risk (WWR) refers to the risk that Natixis' exposure to a counterparty is heavily correlated with the counterparty's probability of default.

From a regulatory standpoint, this risk is presented as two concepts:

- Specific Wrong Way Risk (SWWR): it arises when the future exposure is strongly and positively correlated with the probability of default of the counterparty and there is a direct legal relationship between the underlying issuer and the counterparty. For example, for a securities financing transaction, the SWWR can be identified when the issuer of the reference asset and the counterparty are part of the same group. This risk is assessed in accordance with the European regulatory requirements of the CRD IV Directive and is subject to a capital surcharge in the calculation of capital requirements. The authorization process for transactions subject to the SWWR is subject to a specific granting system:
  - ex ante: the Front Office, in charge of identifying these transactions, must inform the Risk division as part of the approval process as well as for the monitoring, reporting and calculation of the regulatory capital of these transactions. Transactions submitted to the SWWR are treated as "one-off" requests (for both market and credit risk) regardless of existing limits. The risk-weighted assets (RWA) of these transactions are determined by considering each transaction as a separate netting set with an exposure in the event of default (EAD) corresponding to the notional amount of the transaction,
  - ex post: each transaction generating SWWR is checked to verify that it has been authorized ex ante. This control is carried out by the Risk division through a dedicated weekly reporting;
- General Wrong-Way Risk, i.e. the risk generated when there is a correlation between the counterparty's credit quality and general market factors. This is assessed through exposure to country risk through a limit framework defined for emerging countries and validated annually by the Committee. More specifically, these limits apply to activities generating WWR in the context of securities financing transactions ("Security Financing Transaction") (i.e. repurchase agreements, Total Return Swaps) and credit derivatives (CDS). The WWR limits are monitored monthly by the overstepping Committee.

# 3.2.4.6 Rating system

#### Internal rating system

#### (Data certified by the Statutory Auditors in accordance with IFRS 7)

The internal rating system is an integral part of Natixis' credit risk assessment, monitoring and control framework. It covers all the methods, processes, tools and controls used to evaluate credit risk. It takes into account fundamental inputs, including probability of default (PD), which corresponds to a rating as well as loss given default (LGD), expressed as a percentage of exposure at default (EAD).

Pursuant to regulatory requirements, all counterparties in the banking book and the related exposures must have an internal rating if they:

- carry a loan or are assigned a credit limit;
- guarantee a loan;
- issue securities used as collateral for a loan.
- The internal rating system is based on:
- internal rating methodologies specific to the various Basel asset classes and consistent with Natixis' risk profile; there is a unique rating procedure and methodology for each type of counterparty;
- an IT system used for managing the successive stages of the rating process, from the initiation of the process to the approval and logging of the complete process;
- procedures and controls that place internal ratings at the heart of the risk management framework, from transaction origination to ex post analysis of defaulting counterparties and the losses incurred on the relevant loans;
- periodic reviews of rating methodologies, the method for calculating the LGD and the underlying risk inputs.

With respect to country risk, the system is based on sovereign ratings and country ratings that limit the ratings that can be given to non-sovereign counterparties. These ratings are reviewed annually or more often if necessary.

Since September 30, 2010, Natixis has used specific internal rating methods for each asset class that are approved by the French Prudential Supervisory Authority, and that use the advanced internal ratings-based method (A-IRB) to rate "corporates", "sovereigns", "banks", "specialized financing" exposure categories.

The rating is based on two approaches: statistical approaches and those based on expert opinion methodologies developed by the department in charge of credit risk measurement models within the Enterprise Risk Management division in collaboration with the Credit Risk division (in particular, as the owner of the expert models). The department in charge of credit models of the Enterprise Risk Management division is in charge of all methodologies for measuring and assessing credit risks, both operational and non-financial (climate risk, etc.).

The department's work focuses on the following activities:

- quantitative modeling of individual risk parameters (PD, LGD, CCF, etc.);
- expert credit risk rating methodologies;
- projection methodologies (stress tests and IFRS 9);
- the modeling of operational and non-financial risks (climate risk);
- measures of economic capital (credit default, concentration, etc.) and non-financial risks.

# Indicative equivalents between internal ratings based on expert appraisal and external agency ratings (corporates, banks, Specialized Financing institutions)

Internal rating	S&P/Fitch equivalent	Moody's equivalent	1-year PD
AAA	AAA	Aaa	0.03%
AA+	AA+	Aa1	0.03%
AA	AA	Aa2	0.03%
AA-	AA-	Aa3	0.03%
A+	A+	A1	0.03%
A	А	A2	0.03%
A	A-	A3	0.08%
BBB+	BBB+	Baa1	0.16%
BBB	BBB	Baa2	0.30%
BBB-	BBB-	Baa3	0.52%
BB+	BB+	Ba1	0.85%
BB	BB	Ba2	1.33%
BB-	BB-	Ba3	2.00%
	B+	B1	2.91%
B	В	B2	4.12%
	В-	B3	5.71%
CCC+	CCC+	Caa1	7.74%
CCC	CCC	Caa2	10.31%
CCC-	CCC-	Caa3	13.54%
сс	CC	Са	17.50%
С	С	С	22.32%

The rating scale varies according to the type of counterparty and includes 21 notches for major corporates, banks, and specialized financing. It should be noted that internal ratings are also one of the criteria used to determine the level of authority required to approve credit applications.

# External rating system

For assets under the standard method, Natixis uses external ratings from Fitch Ratings, Standard & Poor's, Moody's, DBRS (Dominion Bond Rating Service) and the Banque de France (BDF).

The external rating agencies' alphanumeric credit rating scales and the risk weighting coefficients are reconciled in accordance with the note published by the ACPR: *Method for calculating prudential ratios within CRD IV (Capital Requirements Directive IV)*.

When a bank portfolio exposure does not have a directly applicable external credit rating, the Bank's client standards allow – on a case-by-case basis and after analysis – the application of a rating based partially on an internal or exposure rating of the issuer (or of the guarantor, if applicable).

# 3.2.4.7 Validation of internal models

# Validation of models

In accordance with regulatory requirements, Groupe BPCE has implemented policies and procedures for validating internal credit and counterparty risk assessment models applicable to Natixis. This independent model validation policy is part of its wider risk model management framework.

The Model Risk Management & Validation Wholesale Banking Department, which reports to Groupe BPCE's Chief Risk Officer, is responsible for the governance and standards governing the life cycle of a model. The various stages of a model's life cycle – design, IT development, validation, and use – are clearly presented and the roles and responsibilities of each participant specified and detailed.

Validation of internal counterparty risk models and the rating system is carried out by the validation teams of the Groupe BPCE Risk division. The model validation process is based on the following seven dimensions:

- data and parameters applied by the model: analysis of data quality and representativeness, integrity of controls, error reports, comprehensiveness of data, etc.;
- methodology and design: analysis of the model's underlying theory, analysis of estimates, sizing methods, risk indicators, aggregation rules, model benchmarking, analysis of precision and convergence;
- permanent monitoring: the validation teams ensure the existence of a monitoring methodology for the model and assess the risk associated with the implementation of this methodology;
- model performance: assessment of the risk related to the performance of the model both during the design phase and periodically;
- IT development: counter-implementation, code analysis, tests;
- documentation: analysis of the quality and comprehensiveness of the methodological documentation received;
- model governance: assessment of the model's compliance with internal standards throughout the model's life cycle.

The design, modification and ongoing management of the model are performed by the model designers on behalf of the model owner. The validation teams of the Groupe BPCE Risk division act independently and are consulted for any new model and for any modification or evolution of an existing model. On an annual basis, this team in charge of designing the rating models and, more generally, calculating credit or counterparty risk, regularly reviews the models which cover the analysis of backtesting and usage tests.

The third line of defense is the General Inspection Department, which annually reviews internal models and compliance with the risk model management framework and the correct application by Model Risk Management of its own policies and procedures.

The conclusions and results of the model validation process are communicated to the Risk Model Oversight Committee for validation, and then submitted to the Model Risk Management Committee.

The role of the Model Risk Management Committee is to supervise the management of the model risk and to ensure the coordination and implementation of appropriate actions for the management of the model risk. The Risk Model Oversight Committee is chaired by the Head of the Model Risk Management & Validation Wholesale Banking. The Model Risk Management Committee is chaired twice a year by the Chairman of the Management Board of Groupe BPCE and by the Chief Executive Officer in charge of Groupe BPCE via a delegation of authority.

# Rating tool performance monitoring (backtesting and benchmarking)

Backtesting and benchmarking are an integral part of the model validation process. Backtesting and performance monitoring programs are used at least once a year to ensure the quality and reliability of rating models, probability of default scales and LGD and EAD estimate models. They include a detailed analysis based on a range of indicators, e.g. differences in terms of severity and migration compared with agency ratings, changes in ratings before default, observed defaults and losses and changes in ratings prior to default, and the performance measurements of LGD models, based on the quantitative analysis of historical data and supplemented by qualitative analysis.

# Rating method performance monitoring and backtesting of PD

The rating methods are periodically checked and undergo external benchmarking to ensure the consistency of ratings produced using expert appraisal methods, as well as their robustness over time according to regulatory requirements. The monitoring methods are defined through a backtesting procedure tailored to each type of model.

For Natixis, Low Default Portfolios are sovereigns, banks and corporates (including structured financing) which are processed by dedicated rating tools. These portfolios are backtested in accordance with their specific nature, namely the low number of defaults and the difficulty in creating and maintaining a PD scale based on internal data.

The backtesting procedure, which draws on these data (and sometimes external data in the case of backtesting of the banking model or the major corporates rating grids particularly), consists of two stages: an analysis of the absolute performance, which is based on the default rate and internal migrations, and an analysis of relative performance, which is based on a comparison with external ratings. Alerts are triggered by performance rules and indicators as necessary.

The severities observed between internal ratings and agency ratings are studied. Natixis analyzes all internal ratings of counterparties, which are also rated by rating agencies (Standard and Poor's, Moody's and Fitch). The extent to which the risk assessments are aligned can be determined through these analyses.

The change in the portfolio's credit quality over one year is also analyzed by looking at internal rating migrations. Additional indicators are also calculated to verify the internal risk ranking (Gini Index, average rating, previous year's ratings, ratings of counterparties that have defaulted) and provide statistics as a supplement to the qualitative analyses.

# Monitoring and backtesting of internal LGDs, EADs (via CCFs) and ELBEs using advanced methods

The LGD, ELBE and EAD (CCF) (see glossary) levels for the different lending scopes are backtested at least once a year (based on internal data), as are the rating models and the associated PD, to verify the reliability of the estimates over time.

Backtesting of LGDs, EADs (CCFs) and ELBEs is carried out by the Risk division teams (Enterprise Risk Management) and makes it possible to:

- verify that the model is correctly calibrated;
- review the model's discrimination power;
- assess the model's stability over time.

The inputs of the models for the scope of specialized financing and collateral (financial or other) are regularly updated, so that they reflect actual conditions as accurately as possible. Both the market inputs and collection inputs are updated. The losses and estimates produced by the models are compared based on historical data covering as long a period as possible.

#### Backtesting of LGDs and PDs by exposure class

The indicators defined for backtesting are used both to validate the model and measure its performance. Two main types of indicators are used:

- population stability indicators: these analyses are used to check that the population observed is still similar to the population that was used to build the model. The model may be called into question if the segmentation variables or the LGDs result in excessively large distribution differences. All of these indicators are compared with the benchmark indicators (usually those calculated when the model was built or those from external data or agencies). These analyses are applicable to both expert appraisal-based models and statistical models;
- model performance indicators: the model's performance is measured to validate the segmentation and also to quantify, overall, the differences between the forecast and actual figures. This is achieved by using statistical indicators, which are compared against those calculated during modeling.

Loss given default models (internal LGD) are calculated:

- on expert models based on internal and external histories and external benchmarks for banks and sovereigns;
- on a statistical basis for the corporate asset class;
- using stochastic models if there is a claim against a financial asset.

The results of the backtesting may require recalibrating the risk input, where appropriate.

Once complete, a backtesting report is produced to provide:

- all the results of the backtesting indicators used;
- any additional analyses;
- an overall opinion of the results in accordance with the Group's standards.

The report is then submitted to the internal validation teams for their input, and subsequently presented to the various Committees to inform the bank's management.

		2022 backtesting figures				
	Observed LGDs	Model LGDs	Observed default rate	Estimated PD		
Sovereigns	40.20%	65.20%	0.52%	2.23%		
Banks	41.31%	64.96%	0.18%	0.50%		
Corporate	29.68%	32.57%	0.60%	0.67%		

This table provides a general summary of the system's performance but differs from the annual backtests carried out within the Group, which are conducted on a model-by-model basis and not overall by portfolio. However, this table allows a comparison of estimates and actual results for each internal input over an extended period and for a significant, representative percentage of each exposure class. The results come from data warehouses used for modeling. This is based on all performing clients for default rates and PD, and on all clients in default for LGD. These results also take into account the latest regulatory changes (guidance on probability of default (PD) estimates and loss given default (LGD) estimates). These checks are conducted by backtesting the various rating models once a year by scope and the results are presented to the Credit Risk Model Monitoring Committee (CRMMC) which meets at least quarterly. The results are then submitted to the internal validation team and then presented to the various Committees in order to inform the bank's management.

#### The CRMMC Committee:

 serves as a forum for presenting the results of performance and stability measurements;

- analyzes the indicators whose alert thresholds have been exceeded;
- decides on any measures to be taken to correct any deviations or anomalies. These measures may take different forms, including changing rating practices, methodologies, performance analyses or alert threshold values.

# Monitoring and backtesting of counterparty risk model

Backtesting and validation are key items of governance in the Internal Model Method approach. In accordance with general regulatory requirements, the reliability of internal models must be monitored regularly using a comprehensive backtesting program. This process is essential for ensuring the quality and relevance of the results obtained from the models that have been developed and used for both internal risk management, and to meet regulatory obligations.

The counterparty risk backtesting program is designed to validate the key assumptions on which the exposure model is built – stochastic processes for market risk factors, correlations and pricing models – and to identify notable discrepancies in specific model elements.

The framework developed is based on the following two backtests:

- market risk factor backtesting, i.e. to assess the predictive capacity of the stochastic processes used to describe the dynamics of unique risk factors;
- portfolio backtesting: i.e. to assess the full exposure model (stochastic process, correlations and pricing) for portfolios representing Natixis' exposures.

In respect of the market risk factor, backtesting uses historical trends to test risk factor predictions based on the stochastic processes. Backtesting can be performed ex post by taking the aggregate historical market data for the selected backtesting period, or, to expand the results over wider time horizons and/or cover a broader range of market conditions. It may also be performed retroactively: this specific approach is called retro-backtesting. Here, the aim is to demonstrate that the models would have worked correctly had they been implemented in earlier periods and are thus suitable for future use.

In terms of exposure, the backtest applies historical Mark-to-Market (MtM) values of static backtesting portfolios to test the predicted future MtM values. In terms of risk factors, exposures are backtested ex post by gathering the historical prices achieved, even though retro-backtesting capacities have been introduced for a sub-group of products. The ex post approach involves duplicating the transactions in the dedicated backtesting portfolios directly in the front-office systems. The ageing process is thus similar to that of real portfolios. Retro-backtesting uses a specific tool to retro-backtest MtM on the main product categories.

The results are factored in at transaction level for historical and retroactive approaches and at several aggregated levels, including the product type and the counterparty for the historical approach only. The transactions considered for static backtesting duplicated in the front-office portfolios were chosen in such a way as to ensure the representativeness of portfolios and are discounted on an annual basis. Present and future prices are taken from the CCR (Counterparty Credit Risk) model engine, current prices being reconciled every quarter with those of the front-office systems, acting as reference.

# 3.2.4.8 Main internal models used by Natixis

Main internal models: PD, LGD, CCF and volatility discounts (EU CRE)

Modeled input	Portfolio	Number of models	Description/Methodology
PD Sovereigns		1	Expert analysis-based rating models using macro-economic criteria and the assessment of legal and political risks
	Banks	3	Expert analysis-based rating models based on quantitative criteria (accounting balance sheet) and qualitative criteria (questionnaire). Model by type of counterparty and by geographic area
	Corporates (incl. SMEs)	12	Expert analysis-based rating models by business sector for corporates and statistical models for SMEs (scores)
	Specialized Financing	6	Expert analysis-based rating models by type of financed asset
	Retail SMEs	6	Statistical models by business sector
LGD	Sovereigns	1	Qualitative model based on internal and external defaults. The assessment of LGD during periods of decline is included insofar as all defaults are included for the LGD model
	Banks	1	Qualitative models based on internal and external defaults by type of counterparty. LGD assessed in this model include defaults occurring in periods of decline
	Corporates (incl. SMEs)	2	Statistical models (decision trees or assessment of recoverable assets) by type of financed asset. The safety buffers included in the LGD models serve to cover periods of decline (primarily via bootstrap techniques)
	Specialized Financing	4	Models used to assess assets on resale. Asset disposal assumptions are based on adverse scenarios
CCF	Corporate Financing (incl. SMEs), financial institutions and sovereigns	1	Model calibrated on internal defaults and segmentation by type of product and type of counterparty
Volatility correction	Financial and other collateral	4	Stochastic models based on historical market prices with assumptions based on internal data and expertise

## Main models used for counterparty risk

Calculating the EEPE (Effective Expected Positive Exposure) requires simulating the potential changes in risk factors at future dates over a large number of scenarios using a Monte Carlo approach. The Mark-to-Market value of each transaction is then remeasured at each simulated time horizon and under each scenario. At the level of netting and collateralization, exposure is then calculated by price aggregation taking into account the legal framework (master agreements and credit support annex) allowing for price netting and the inclusion of collateral in the exposure. The exposure value for a given counterparty is equal to the sum of the exposure values calculated for all offsetting sets, plus the non-clearing transactions.

The model mainly applies the following elements:

- pricing models for reassessing products on various trajectories;
- the modeling of the close out netting framework and the collateralization arrangements as specified in the credit support appendix;
- distribution models of the factors distributed and called during the valuation stage.

#### Model by asset class

Interest rate/currency distribution model	
Basis interest rate/currency distribution model	
Equity distribution model	
Commodity futures distribution model	
Credit distribution model	
Inflation distribution model	

# 3.2.4.9 Credit and counterparty risk mitigation techniques

(Data certified by the Statutory Auditors in accordance with IFRS 7)

Credit risk mitigation is a technique for mitigating the credit risk incurred by the bank in the event of partial or total counterparty default.

Credit risk mitigation (CRM) techniques are taken into account in the calculation of prudential capital requirements subject to their eligibility (compliance with the various criteria provided for by European Parliament and Council Regulation No. 575/2013 found in the bank's internal documentation). They include the recognition of netting agreements, collateral (assets given as collateral) and personal sureties (first demand guarantees, sureties, credit derivatives). For information, the criteria used to offset transactions on Natixis' balance sheet are described in Note [7.3] "Offsetting of financial assets and liabilities" in Section [5.1] – Consolidated financial statements and notes.

The CRMs are entered into dedicated applications and fed into the regulatory calculation tool. They must be taken into account in accordance with the recommendations of the prudential texts. The eligibility of guarantees is subject to control points defined throughout the granting process of an operation up to the calculation of the resulting capital requirements.

Natixis uses a number of credit risk mitigation techniques, including netting agreements, personal guarantees, asset guarantees or the use of credit-default swaps (CDS) for hedging purposes.

Credit risk mitigation techniques involve two types of guarantee:

non-financial or personal collateral:

one or more guarantors commit to pay the creditor in the event of borrower default. It includes personal guarantees, on-demand guarantees and credit derivatives;

• financial or real collateral, or secured loans:

financial collateral grants a creditor real security right to one or more assets belonging to the borrower or guarantor. Forms of collateral include cash deposits, securities, commodities (such as gold), real estate assets, mortgage-backed securities, life insurance policy pledges.

Collateral eligibility is governed by the following process:

- validation by the Legal Department of the documents relating to the collateral and the enforceability of the collateral;
- validation by the Risk division.

In accordance with regulatory provisions, the bank performs the valuation of guarantees, periodically reviews these valuations and carries out any necessary adjustments.

The collateral is adjusted for its volatility and type. Collections on collateral are estimated quarterly or annually on the basis of conservative valuations and haircuts and take into account the actual enforcement of such collateral in times of economic slowdown.

Depending on their nature, collateral guarantees must meet the following specific eligibility criteria:

- non-financial guarantee: the eligibility of personal guarantees depends on the quality of the guarantor and must fulfill several conditions:
- represent a direct claim on the guarantor and refer to specific exposures,
- be irrevocable and unconditional,
- if the counterparty defaults, the bank can take legal action against the guarantor within the permitted time frame to settle payment arrears under the legal document governing the transaction,
- the guarantee is an obligation secured by a legal document that establishes the guarantor's liability,
- the guarantor covers all types of payments to be made by the borrower in question;
- financial guarantee: eligibility is determined by the relevant legal framework, the nature of the guarantee (financial collateral, real collateral or netting agreement), borrower and liquidity. It must be valued at least once a year and meet several conditions:
  - all the legal documents are binding on all parties and are legally valid in all relevant jurisdictions,
  - the bank has the right to realize or take ownership of the collateral in case of default, insolvency or bankruptcy,
  - there is no material positive link between the quality of the counterparty credit and the value of the collateral,
  - the asset must be liquid and its value sufficiently stable over time for its realization to be certain.

In terms of monitoring, collateral and netting agreements are:

 analyzed, when a loan application is approved or reviewed, to ascertain the suitability of the instrument or guarantee provided as well as any associated improvement in risk quality;

- checked, processed and documented based on standard contracts or contracts approved by the Legal Department;
- subject to registration and monitoring procedures in the risk administration and management mechanisms.

Similarly, providers of sureties (via signature guarantees, CDS or private credit insurance) are examined, rated and monitored, as with debtors.

Natixis may take steps to reduce commitments in order to lower concentration risk by counterparty, sector and geographic area. Concentration risk is rounded out with an analysis, based on stress test methodologies (migration of ratings according to macro-economic scenarios). Natixis may buy credit-default swaps and enter into synthetic securitization transactions in order to reduce all or part of the credit risk exposure attached to some assets by transferring the risk to the market. Natixis bears the counterparty risk attached to the credit-default swap sellers, which are generally OECD banks. Transactions with non-bank third parties are fully collateralized in cash. These transactions are subject to decision-making and monitoring procedures that apply to derivative transactions.

### Mitigating counterparty risk

Natixis reduces its exposure to counterparty risk using three measures:

setting up a framework agreement with its counterparties enabling full termination-netting, where possible. One of the main objectives of a framework agreement is the ability of the parties to terminate all outstanding transactions in the event of default by one of the parties. The master agreement defines the methodology for valuing the underlying transactions and determining a final closing amount by offsetting all hedged transactions. The close-out netting mechanism reduces the credit risk vis-à-vis the other party.

The most widely used framework agreement for over-the-counter derivatives transactions is that of the International Swaps and Derivatives Association (ISDA) or, in the case of over-the-counter transactions under French law, that of the Fédération Bancaire Française (FBF);

- the addition to these framework agreements, of a collateral agreement defining the implementation of a collateral exchange that fluctuates according to the valuation of the portfolios of transactions with the counterparties concerned. The guarantee mechanism mitigates credit risk and potential losses on derivatives transactions resulting from market fluctuations. Collateral can take the form of cash or securities (e.g. government bonds) that are exchanged between the two parties after a margin call. The parties may add or modify the characteristics of the collateral exchange, by varying the type of eligible collateral, the frequency of margin calls, the threshold or the minimum transfer amount. The European Market Infrastructures Regulation ("EMIR") has made collateral agreements ("VM CSA") mandatory for derivatives that are not subject to mandatory clearing;
- initial margin trading. This initial margin was set up as part of the European Market Infrastructures Regulation ("EMIR") for derivatives that are not subject to mandatory netting. The regulation requires that in addition to variation margin ("VM" as defined above), which covers current credit exposure, initial margin ("IM") must be put in place to cover potential future credit exposure for the period between the last exchange of VM and the liquidation of the positions following counterparty default. Unlike VM, IM must

be separated and cannot be reused; This initial margin acts as a guarantee deposit to cover the change in value of transactions during the liquidation period, using an extreme estimate modeled on the basis of historical data with a confidence interval of 99% and for a liquidation period of 10 days;

 the use of clearing houses. The latter, by substituting for their members, bear most of the counterparty risks. To do this they use an initial margin and variation margin call system.

#### Use of clearing houses (CCP)

Netting is used by Natixis as part of the usual counterparty risk mitigation framework for its market activities (repo, derivatives) in accordance with EMIR and Dodd-Frank Act regulations.

Natixis only deals directly or indirectly with approved bodies with which it has signed appropriate legal documentation and which have a minimum internal rating of A (A- for brokers).

The clearing activity benefits from a specific framework and is accompanied by the establishment of specific thresholds on initial margin and default funds when Natixis is a member of the house.

When Natixis uses the intermediary services of a broker, the limit on the initial margin is added to the other limits that Natixis may have on this counterparty.

New requests for the establishment of thresholds as well as their annual reviews are validated by the credit committee according to Natixis' credit decision-making process.

Compliance with the thresholds is monitored daily by the Credit Risk Monitoring Department, which also updates the thresholds in the credit risk monitoring tool and produces a monthly CCP exposures dashboard. In addition, in the event of breaches noted, the department communicates this information in the weekly reports on market breaches and in the monthly breach Committee.

These limits are integrated into the systemic risk sensitivities of the bank, in particular for major risks and concentrations.

# 3.2.4.10 Commitment monitoring framework

(Data certified by the Statutory Auditors in accordance with IFRS 7)

### Concentration risk and monitoring

Concentration risk by group of counterparties is primarily managed by the major regulatory risks framework. The regulation relating to the control of large exposures is intended to avoid excessive concentration of risks on the same set of related counterparties such that it is likely that if one of them were to encounter financial difficulties, the others would also experience financing or repayment difficulties. The aggregate of risks to a single beneficiary may not exceed 25% of the institution's total equity. Natixis is below the concentration thresholds set by the regulations since the Internal Rules set limit exposure to a group of clients to a maximum of 10% of its equity.

The monitoring of country and geographic concentration risk is based on global limits that are reviewed annually.

The risk of sectoral concentration in the main sectors is controlled via the aforementioned global policy in section 3.2.4.2. The operational limits encompass all financing transactions involving counterparties in the corresponding sector.

#### Measuring and monitoring frameworks

Natixis' commitments are measured and monitored on a daily basis using dedicated consolidation systems. An IT system enables comprehensive consolidation of limits and credit risk exposures across a scope covering all of Natixis' exposure to credit risk and most of that of its subsidiaries.

The Risk division provides Senior Management and the Bank's business line heads with reports analyzing Natixis' risks: trend analyses, indicators, stress test results, etc.

Credit risk supervision is based on:

- the accountability of the business lines;
- various second-level control actions conducted by the Risk division's Credit Risk Department (e.g. rating and limit checks, etc.).

This supervision is based on a rigorous selection of loan applications, regular monitoring of counterparties and anticipation of their potential deterioration, notably through the "Credit Alert" system. This system is based on daily information sent to the analysts concerned (Front Office and risks) covering:

- financial data (e.g. unfavorable change in equity or cash flow from operations);
- market data (e.g. share price, external rating, CDS);
- events relating to the Company's development (e.g. placing on a watch list).

It incorporates a growing number of indicators thereby making it possible to act in advance of a deteriorating situation (e.g. review of the file, switch to watch list or default).

As regards limit breaches, the dedicated monthly committee analyzes changes in limit breaches using specific indicators (number, notional, duration, business lines concerned, etc.), and examines major breaches and monitors their remediation.

Since the implementation of the new European guidelines on default, Natixis has been sending BPCE its cases of unpaid bills, overdrafts, bankruptcy proceedings and forbearance on a daily basis and receives in return, after aggregation with the data reported by the other Group institutions, the status (sound, sensitive or default) applicable to all of its third parties.

Exposures showing deterioration in the level of risk are identified as they arise and reported immediately to the Risk division and the business concerned, in accordance with both the counterparty watchlist, specific provisioning and alert procedures.

They are then placed on the watchlist, as decided by the Risk division or the competent Credit Committee depending on the amount of exposure.

Corporate & Investment Banking risks are monitored by the Restructuring & Workout Department, which intervenes in difficult and default cases where necessary. The litigation department handles collections of loans in litigation.

# Monitoring of non-performing and disputed loans and provisioning mechanism

(Data certified by the Statutory Auditors in accordance with IFRS 7)

#### Individual provisions

The Natixis Watchlist and Provisions Committee meets once a quarter and covers all the bank's business lines. It reviews all non-performing loans under watch that may give rise to provisions or adjustments to existing provisions, and decides on the amount of provisioning necessary, based on the provision amounts submitted to it individually by the business lines, the Restructuring & Workout Department and the Risk division.

This Committee is organized by the Risk division and chaired by the Chief Executive Officer. It brings together the Chief Risk Officer, the members of the Senior Management Committee in charge of the business lines and finance, Financial Control division and the heads of the relevant support functions.

It draws on a structure of preparatory Committees that are jointly steered by the Risk division and each of the bank's business lines.

#### Provisions for expected credit losses

In addition to individual provisions, Natixis records provisions for expected credit losses (ECL) at initial recognition.

These financial instruments are divided into three categories depending on the increase in credit risk observed since their initial recognition. An impairment charge is recorded on outstanding amounts in each category.

Performing loans for which credit risk has increased materially since initial recognition are classified in Stage 2 (S2). The impairment or the provision for credit risk is determined on the basis of the instrument's expected credit losses at maturity (lifetime ECL).

Measurements of an increase in credit risk resulting in S2 classification are based on a combination of quantitative and qualitative criteria. The quantitative criterion is based on the change in rating since initial recognition. Additional qualitative criteria are used to categorize as Stage 2 any contracts included on a non-S3 watchlist, undergoing adjustments due to financial hardship (forbearance) or more than 30 days past due. Additional criteria based on the sector rating and the level of country risk are also used.

The sector and country rating process is centered on a Geo-Sector Committee comprising the Finance division, the Risk division and Corporate & Investment Banking representatives. The main objective of this Committee, established for the purpose of implementing IFRS 9, is to validate sector ratings as well as country and sovereign scores on a quarterly basis. These ratings are then used as the basis for calculating ECL. Sector ratings in particular are compiled on the basis of the work carried out as part of the half-yearly financial statements.

#### Stress tests

The credit stress test framework covers Natixis scopes subject to the A-IRB, F-IRB and standard approaches. It is based on choosing scenarios that replicate plausible crisis situations and high degrees of severity, in keeping with market practices, while taking past events, market trends and the environment into account so that purely historical or theoretical scenarios are eliminated.

The framework is a true risk management tool, with scenarios that are regularly introduced and revised. The Risk division regularly works on improving the methods used and adding to the scopes defined for the stress scenarios, with particular attention paid to the market stress tests requirements.

New scenarios were reviewed in 2022 and presented to the Global Risk Committee as well as to the Senior Management Committee. These internal credit stress test scenarios are based on macro-economic assumptions prepared in collaboration with economic research, country risk analysts and Groupe BPCE, and comprise three scenarios covering the period between 2023 and 2025:

- a baseline scenario based on the most probable macro-economic and financial context, based on external sources (e.g. consensus forecasts, central banks). This reference scenario is also used in the bank's provisioning policy; and
- two adverse credit scenarios: (i) European sovereign debt crisis and (ii) severe and sustainable inflation over the stress horizon, approximating to a stagflation scenario;

# 3.2.4.11 Quantitative information

# EAD, RWA and CR by Basel approach and exposure class (NX01)

	31/12/2022			31/12/2021		
(in millions of euros)	EAD	RWA	PFE	EAD	RWA	PFE
Credit risk						
Internal approach	160,524	45,773	3,662	167,129	57,934	4,635
Equities	2,655	7,187	575	5,890	18,360	1,469
Governments and central banks	56,389	742	59	59,524	707	57
Other assets	0	0	0			
Retail						
Corporates	90,751	34,861	2,789	91,738	36,458	2,917
Institutions	7,329	2,098	168	7,566	1,585	127
Securitization	3,399	885	71	2,412	824	66
Standard approach	107,474	12,423	994	116,614	11,592	927
Governments and central banks	5,197	1,429	114	7,184	1,306	104
Other assets	6,248	5,994	479	6,235	5,562	445
Retail	256	179	14	450	316	25
Corporates	2,962	2,120	170	3,263	2,135	171
Institutions	78,089	316	25	87,656	415	33
Defaulted exposures	57	72	6	45	64	5
Exposures secured by mortgages on immovable property	328	138	11	294	124	10
Exposures to institutions and corporates	020	100		274	121	10
with a short-term credit assessment	45	35	3	55	47	4
Securitization	14,292	2,140	171	11,432	1,624	130
Sub-total credit risk	267,998	58,195	4,656	283,743	69,526	5,562
Counterparty risk						
Internal approach	40,396	6,947	556	41,067	8,449	676
Governments and central banks	12,019	240	19	9,335	247	20
Corporates	14,415	3,826	306	16,498	4,593	367
Institutions	13,843	2,850	228	15,115	3,533	283
Securitization	119	31	2	120	76	6
Standard approach	23,746	374	30	19,428	608	49
Governments and central banks	362	27	2	1,096	170	14
Retail	0	0	0			
Corporates	626	38	3	391	105	8
Institutions	22,615	243	19	17,756	270	22
Defaulted exposures	0	0	0	2	3	
Exposures to institutions and corporates						
with a short-term credit assessment	97	58	5	149	55	4
Securitization	45	7	1	34	5	
CCP default fund contribution	607	242	19	364	145	12
Sub-total counterparty risk	64,748	7,562	605	60,859	9,202	736
Market risk						
Internal approach		7,170	574		5,571	446
Standard approach		6,701	536		7,772	622
Equity risk		399	32		527	42
Foreign exchange risk		3,918	313		3,003	240
Commodity risk		941	75		1,725	138
Interest rate risk		1,443	115		2,518	201
Sub-total market risk		13,871	1,110		13,343	1,067
CVA	12,348	2,488	199	9,730	2,296	184
Settlement-delivery risk		65	5		9	1
Operational risk (standard approach)		12,857	1,029		13,882	1,111
Amount of additional risk exposure related to Article 3 of the CRR		896	72			
Total		95,935	7,675		108,257	8,661

# Exposure and EAD by Basel exposure class (NXO3)

(Data certified by the Statutory Auditors in accordance with IFRS 7)

(in millions of euros)	Exposure			EAD	
Exposure class	31/12/2022	o/w off-balance sheet	31/12/2022	o/w off-balance sheet	2022 average
Corporates	137,142	80,594	108,766	52,914	114,737
Other than SMEs and SF	111,528	69,975	87,753	46,428	92,955
Specialized Financing (SF)	22,755	9,837	18,821	5,903	19,647
SMEs	2,859	782	2,193	583	2,135
Institutions	136,698	56,975	122,471	42,748	128,413
Governments and central banks	74,690	15,276	73,967	14,556	73,051
Central governments and central banks	73,268	14,708	72,657	14,097	71,491
Regional governments or local authorities	257	61	254	61	370
Public sector entities	1,165	506	1,056	398	1,190
Retail	625	139	256	23	352
Other than SMEs	431	78	139	14	217
SMEs	194	61	117	9	136
Securitization	18,213	12,437	17,855	12,437	15,500
Other assets	6,248		6,248		6,180
Equities	2,655	176	2,655	176	3,534
Collective investments undertakings					
Exposures secured by mortgages on immovable property	329	2	328	1	318
Exposures to institutions and corporates with a short-term credit assessment	150	107	142	98	195
Defaulted exposures	205	1	57		56
TOTAL AS AT 31/12/2022	376,956	165,706	332,746	122,954	342,336
TOTAL AS AT 31/12/2021	385,853	157,646	344,602	117,716	330,879

# EAD by geographic area and by Basel exposure class (NX05)

# (Data certified by the Statutory Auditors in accordance with IFRS 7)

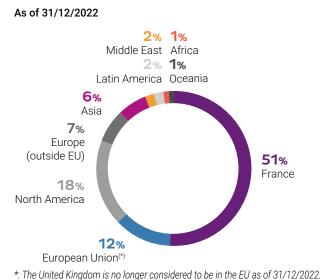
### (in millions of euros)

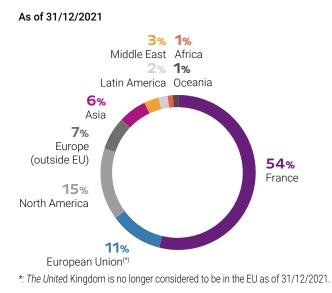
Exposure class	France	Europe	North America	Other	Total
Corporates	32,073	33,605	22,393	20,695	108,766
Other than SMEs and SF	27,361	26,746	17,554	16,092	87,753
Specialized Financing (SF)	3,421	6,257	4,808	4,335	18,821
SMEs	1,291	602	31	268	2,193
Institutions	85,962	18,115	10,953	7,440	122,471
Governments and central banks	39,160	7,480	15,900	11,426	73,967
Central governments and central banks	38,433	6,826	15,820	11,404	72,483
International organizations		174			174
Multilateral development banks					
Regional governments or local authorities	212	42			254
Public sector entities	515	438	80	23	1,056
Securitization	5,612	2,292	9,153	798	17,855
Other assets	5,904	166	122	57	6,248
Equity	1,358	452	762	84	2,655
Retail	166	30		60	256
Other than SMEs	109	28		3	139
SMEs	57	3		57	117
Exposures secured by mortgages on immovable property	323	2		3	328
Exposures to institutions and corporates with a short-term credit assessment	10	22	16	94	142
Defaulted exposures	35	19		2	57
Collective investments undertakings					
TOTAL AS AT 31/12/2022	170,605	62,183	59,300	40,659	332,746
TOTAL AS AT 31/12/2021	186,845	63,043	51,407	43,308	344,602

\* Europe = European Union + Europe (outside EU).

# EAD by geographic area (NX06)

(Data certified by the Statutory Auditors in accordance with IFRS 7)





З

# EAD by internal rating (S&P equivalent) (NX12)

(Data certified by the Statutory Auditors in accordance with IFRS 7)

The following table shows the breakdown of exposures at risk by internal rating (S&P equivalent) for asset classes measured using the IRB approach, excluding:

- exposures to equities (calculated using a simple weighting);
- pool-based exposures (acquired portfolios) and third parties grouped into homogeneous risk classes;
- securitization positions.

101	breakdown)
1%	preakdowni

Grade	Internal rating	31/12/2022	31/12/2021
Investment Grade	AAA	0.2%	
	AA+	5.3%	5.0%
	AA	17.5%	18.7%
	AA-	15.7%	13.4%
	A+	11.5%	7.1%
	А	8.9%	9.8%
	A-	7.8%	10.1%
	BBB+	5.9%	5.8%
	BBB	5.5%	6.4%
	BBB-	6.3%	7.1%
Investment Grade		84.5%	83.4%
Non-Investment Grade	BB+	4.7%	4.5%
	BB	3.0%	3.6%
	BB-	2.6%	3.2%
	B+	1.7%	1.7%
	В	0.8%	0.8%
	В-	0.8%	0.6%
	CCC+		
	CCC		
	CCC-		
	CC		
	С		
Non-Investment Grade		13.7%	14.3%
Unrated	Unrated	0.5%	0.5%
Default	D	1.3%	1.7%
TOTAL		100.0%	100.0%

# 3.2.5 Securitization transactions

# 3.2.5.1 General policy

(Data certified by the Statutory Auditors in accordance with IFRS 7)

Natixis offers its clients a securitization offering with the aim of accessing financing at attractive conditions, diversifying sources of financing, and improving balance sheet structure and ratios.

This offer may include different services that can be performed alone or in combination: transaction arrangement, market placement, temporary back-to-back financing (warehousing), an interest rate derivative entered into with a securitization vehicle. It is supplemented by a limited market-making activity in ABSs (Asset-Backed Securities) and CLOs (Corporate Loan-backed Obligations), which mainly concerns senior-level exposures, and which provides the expertise required to successfully place securities with investors and drive the market for its clients.

This offer is provided on the three platforms where this business line is present: Europe, the United States and Asia. The clients who subscribe can be of different types: banks, specialized credit institutions (credit card issuer, consumer financing, etc.), credit or Private Equity funds, insurance companies, asset managers, etc.

Although the portfolios on which these transactions are carried out are mostly homogeneous, the types of assets can be varied, for example:

- commercial receivables;
- lease receivables;
- residential or commercial mortgages;
- business loans;
- consumer loans or outstanding credit cards.

Natixis also carries out this activity on its own behalf as part of its financing and risk management.

When carrying out this activity, Natixis may be involved in different roles:

- either as an investor via a financing and/or interest rate derivative transaction for a client, or via the ABSs and CLOs market-making activity that it carries out. In the investor role, Natixis pursues a strategy of diversification both in terms of geography and the types of underlying assets and sectors;
- as a sponsor, i.e. on transactions for its clients to create and manage ABS programs;
- as an originator, as part of its funding activities or through synthetic securitization (whose objective is to transfer part of the credit risk of a portfolio of receivables to investors).

This activity is conducted under Natixis' general "Originate-to-Distribute" strategy. Asset-backed financing by securitization granted by Natixis to a client is generally for a limited period with the intention of being refinanced through a market transaction. The risk positions carried are not classified as "re-securitizations". All client financing projects by securitization follow the Natixis credit decision-making process. Three criteria are used: amount, maturity and credit quality (including the rating [external if available]). Each structured arrangement submitted for decision must include a reasoned request as well as a description of the arrangement, the collateral, the assignor/originator, the capital structure of the planned securitization (tranching) as well as an analysis of the associated protections and the various stress tests in accordance with regulations.

Securitization assets outside the trading book are subject to approval by the credit Committees.

A counter-analysis is then carried out by the Risk division and, if necessary, a quantitative analysis of the portfolio's default risks. Transactions are examined, and decisions are made based on all the loan application's parameters, including the expected profit margin on the loan, the capital burn and compliance with the current risk policy.

Like vanilla finance transactions, securitization structures and transactions are reviewed at least once a year, while transactions on the watchlist are re-examined at least once a quarter.

Natixis manages the risks associated with securitization positions through two mechanisms:

- the first involves the daily identification of all rating downgrades (where applicable) impacting Natixis' securitization positions as well as the associated potential risks and, if necessary, deciding on an appropriate course of action;
- the second is based on the analysis of securitization positions according to quantitative (resistance to portfolio downgrades and credit quality, rating if available, valuation) and qualitative criteria (analysis).

Market risk in the banking book:

This is of limited magnitude, as exposures are matched in currency and rates.

Liquidity risk of banking book assets:

Securitization positions are financed internally by Group treasury or via conduits sponsored by Natixis.

With regard to activities recognized in the trading book, Natixis may hold securitization positions (secondary market), resulting from purchase and sale transactions with its clients. The activity is governed by a Volcker manual as well as a limit mandate, which specifies the types of risks borne, as well as their holding procedures.

Natixis does not use the IAA (Basel Internal Assessment Approach) on its securitization positions.

# 3.2.5.2 Rating system

(Data certified by the Statutory Auditors in accordance with IFRS 7)

Natixis uses the SEC-IRBA, SEC-SA and SEC-ERBA methods, depending on the case, and chooses the appropriate category while respecting the hierarchy of methods.

Natixis relies on four external credit rating agencies, among others, for securitization transactions: Moody's, DBRS (Dominion Bond Rating Service), Fitch-IBCA and Standard & Poor's.

# 3.2.5.3 Securitization vehicles

Natixis acts as sponsor in ABCP-type securitization transactions through three vehicles, namely Versailles, Bleachers and Magenta. Of these vehicles, only two are consolidated in Natixis' scope of regulatory consolidation: Versailles and Bleachers. For both vehicles, Natixis plays a predominant role in the selection and management of acquired receivables as well as the management of the issue

# 3.2.6 Market risk

# 3.2.6.1 Objectives and policy

(Data certified by the Statutory Auditors in accordance with IFRS 7)

The Risk division, via the Market Risk Department, places great importance on the formal definition of all risk policies governing market transactions based on both a qualitative and forward-looking analysis. This approach is mainly based on the strategic review of global risk budgets, business targets and market trends and relies on a proactive early warning system for the most sensitive areas at risk.

These market risk policies focus on a set of methodological principles in terms of risk monitoring and supervision and provide a matrix approach to businesses by asset class and management strategy.

# 3.2.6.2 Organization of market risk management

(Data certified by the Statutory Auditors in accordance with IFRS 7)

Market risk control framework is based on a delegation framework that is overseen by the Global Risk Committee and in which the Market Risk Committee, chaired by the Chief Executive Officer or the delegated representative, plays an essential role.

The Risk division:

- defines the risk measurement methods, standards and procedures relating to market risks;
- examines annual limit reviews (including risk appetite) and ad hoc requests for modifications (VaR, stress tests, operational indicators, loss alerts);
- raises alerts for areas at risk to the business lines or to Senior Management;
- is responsible for the analysis and daily measurement of P&L (economic, hypothetical and actual), the measurement of the risks incurred, the daily reporting of all these metrics, and the notification of any exceeding of the allocated limits to the Group front office and management;
- independently verifies prices and their adjustments in accordance with regulations;
- determines the observability status of the parameters used in the valuation of financial products in position;
- validates and oversees the valuation and risk measurement models used by the front office in the management tools, as well as the models and methodologies relating to the bank's internal model.

program, thus giving it power over the conduits' relevant activities and influence over the amount of their returns. In contrast, given that Natixis is not part of the governing body holding the power to decide on Magenta's relevant activities, this conduit is not consolidated in Natixis' regulatory consolidation scope.

# 3.2.6.3 Market risk measurement methodology

(Data certified by the Statutory Auditors in accordance with IFRS 7)

Natixis' market risk management is based on a risk measurement methodologies that measures the risks incurred by each entity of the Company.

Different techniques are used to measure market risk. These measures enable identification of the risks incurred by the positions in the portfolio according to different shock waves:

- on a local basis, the sensitivity sets make it possible to identify potential losses resulting from small movements in the underlying risk factors;
- with unstressed daily shocks, the VaR is used to estimate a potential loss on the positions of the current portfolio to which the most significant shocks of the past rolling year are applied;
- with stressed daily shocks, the stressed VaR makes it possible to estimate a potential loss on the positions of the current portfolio on which the most significant shocks of recent past rolling years are applied;
- with shocks of greater magnitude through shocks of three days and ten consecutive days, stress tests (specific and global) make it possible to estimate exceptional immediate potential losses.

This set of risk measures is governed by a comprehensive monitoring framework and responds to Natixis' risk appetite, which is itself based on a framework of specific limits.

# Allocation of positions in the trading book

The bank's financial assets and off-balance sheet products must be classified in one of the two portfolios defined by prudential regulations: the trading book or the banking book. A position that is not included in the trading book falls under the banking book.

According to the regulations (Article 4(1)(86) of the CRR), the trading book includes "all positions on financial instruments and commodities held by an institution for trading purposes or for the purpose of hedging positions already held for trading purposes, in accordance with Article 104".

The allocation of transactions to the trading book is governed by a dedicated procedure, which is based in particular on the management intentions and liquidity of the instruments. This procedure applicable at Natixis level is part of the overall procedure established for Groupe BPCE. Reclassifications of positions between banking and trading portfolios are exceptional, subject to authorization by the Natixis Prudential Committee and ultimately approved by BPCE's ad hoc bodies.

The operational classification of positions is carried out at the portfolio level and the management intention is defined in the risk mandates of each operator.

#### Value at Risk (VaR)

Natixis' internal VaR model was approved by the French Prudential Supervisory Authority in January 2009. Natixis uses VaR to calculate capital requirements for market risks within approved scopes (mainly the Fixed Income scope), and to manage and supervise market risks. The model is based on a calculation by computer simulation, based on Monte Carlo-type methodology, taking into account a portfolio's potentially non-linear characteristics with respect to different risk factors.

VaR is calculated and monitored daily for all the Natixis trading portfolios (Global Market, ALM, Cash, discontinued activities). Market data used in the valuation of portfolios (share prices, indices, interest rates, exchange rates, commodity prices and the related volatility) are updated on a daily basis when available, and the statistical data used (standard deviation and correlations) are updated weekly.

All the trading portfolios are subject to appropriate risk monitoring and oversight mechanisms, in accordance with the market risk policies in force. A VaR limit is set at an overall level and for each business.

These measurements give a snapshot of VaR and help identify potential losses in each business, based on a predetermined confidence level (99%) and time period (one day).

To this end, a statistical model has been constructed to track the behavior of market parameters affecting portfolio value. The calculation method is based on an econometric model whose standard deviations are calculated as being the maximum (risk factor by risk factor) standard deviations calculated over rolling 12-month and 3-month periods. This method makes VaR more responsive if the markets suddenly become more volatile.

For the calculation of VaR, the portfolio's holding horizon is set at one day for risk monitoring and 10 days for the calculation of capital. The 10-day holding period involves extrapolating from the one-day VaR by multiplying it by the square root of 10.

For a set of products including the most complex products, VaR is measured by limited development via sensitivities.

VaR levels are managed by limits set at different levels of Natixis (desks, business lines) and thereby helping to reduce the bank's risk appetite from an operating perspective.

Portfolio valuation methods vary according to product and are either based on a total revaluation or on sensitivity to first or second order market inputs to factor in both linear and non-linear effects (in particular for derivative financial instruments).

General risk and specific risk are calculated according to a single model that incorporates the correlation between the risk factors.

Yields used by Natixis to simulate potential changes in risk factors are absolute yields for most risk factors. The exceptions to this rule are exchange rates, share prices and indices, precious metals prices and indices, commodity indices and commodity futures.

Moreover, the reliability of the VaR is measured regularly through comparison with the changes in the daily trading results, a process also known as backtesting. This exercise allows an ex post comparison of the potential losses, as projected ex ante by the VaR, with the actual losses.

## Stressed Value at Risk (SVaR)

Due to changing regulatory standards (Basel 2.5), Natixis implemented a daily stressed VaR model (SVaR), which is calculated based on a fixed econometric model over a continuous 12-month period including a representative crisis scenario relevant to its portfolio (over the same scope as for VaR). The calculation method is based on a historical simulation for a one-day horizon and a confidence level of 99%. However, unlike VaR, which uses 260 daily fluctuation scenarios on a sliding one-year period, stressed VaR uses a one-year historical window corresponding to a period of significant financial tension.

In the same way as the VaR, the stressed VaR is calculated by limited development through sensitivity by risk factor for the most complex products.

As is the case for the VaR, portfolio valuation methods vary according to product and are either based on a total revaluation or on sensitivity to first or second order market inputs to factor in both linear and non-linear effects (in particular for derivative financial instruments).

The stressed period currently used by Natixis covers the period between August 1, 2008 and July 31, 2009, as it is the most conservative one for calculating stressed VaR.

As is the case for VaR, the 10-day holding period used by Natixis involves extrapolating from the one-day stressed VaR by multiplying it by the square root of 10.

#### Monitoring of VaR, SVaR and VaR backtesting

Natixis' internal model is based on a calculation of VaR and stressed VaR.

To check that the calculation assumptions are respected, particularly the confidence interval of 99%, backtesting calculations are performed on the P&L on a daily basis.

These involve comparing 99% VaR levels with actual and hypothetical daily P&L levels.

The measurements are conducted on Natixis' consolidated accounts and across all of its main activities.

In the event that negative real or hypothetical P&L levels exceed the VaR calculation for the same day, an analysis is performed and explanations provided according to internally-defined criteria.

The regulator is subsequently contacted to inform them of any such exceptions within Natixis' authorized consolidation scope.

In the event of too many exceptions over a period of one year, on a year-on-year basis, an add-on is made to the multiplying factor applied in calculating VaR and SVaR during measurements of Natixis' capital.

#### Incremental Risk Charge (IRC)

The IRC is the capital charge required for the risk of rating migration and issuer default over a one-year horizon for products approved under VaR for specific interest rate risk, on debt instruments (bonds, credit default swaps and related derivatives). This capital expense is in addition to the expenses calculated on the basis of VaR and SVaR for all of Natixis' approved activities. Calculated using a Monte Carlo internal simulation model, the IRC is a 99.9% value at risk which corresponds to the largest risk after eliminating the 0.1% of worst outcomes over a period of one year. Rating and default migrations are simulated using an issuer correlation model and migration matrices over a capital horizon of one year. Positions are remeasured based on various scenarios. Thus, for each scenario, positions may be downgraded, upgraded or go into default.

The liquidity horizon, which represents the time required to sell a position or hedge it in unfavorable market conditions, used in the IRC calculation model is one year for all positions and all issuers.

The calibration of the transition matrix is based on Standard & Poor's historical transition data. For both corporates and sovereigns, the historical depth exceeds 20 years. For issuers not rated by S&P, restatements are performed internally.

Correlation assumptions are based on the rating of each issuer's creditworthiness within the IRC horizon (one year). The simulation process is based on intrasector correlation inputs.

This internal model is regularly monitored in several areas:

- analysis of IRC levels is carried out by the team in charge of production within Market Risk and allows for the regular certification of this metric. A weekly metric of sensitivities to the main parameters of the model is carried out and an analysis produced monthly ensures the consistency of the model;
- the model is subjected to stress tests impacting various parameters:
  - within the internal stress test framework for the needs of the normative ICAAP,
  - in order to meet regulatory requirements during EBA stress test exercises;
- the model is subjected to half-yearly model monitoring. This monitoring notably covers:
  - confidence interval taking into account the number of trajectories used,
  - for issuers without a rating, the default rating is estimated based on the Natixis portfolio. This assumption is subject to an impact measurement in accordance with the TRIM guide,
  - representation of the correlation by the model by comparing empirical and implicit correlations;
- a posteriori controls are carried out on the operational production process.

The internal IRC calculation model used by Natixis was approved by the French Prudential Supervisory Authority in 2012. The authorization was renewed in 2019. The same model is used for all portfolios submitted to the IRC.

In accordance with regulatory requirements, Groupe BPCE established an internal model validation policy as well as procedures. This model validation phase is a prerequisite for their use. The IRC model is periodically revalidated by the internal model validation team.

## Stress tests and operational indicators

In addition to VaR, SVaR and IRC measures, stress tests are used to simulate the impact of extreme market conditions on the value of Natixis' portfolios as well as operational indicators:

 stress tests to measure potential losses on portfolios in extreme market conditions. Natixis' framework is based on two categories of stress tests: overall stress tests and dedicated stress tests for each business.

Overall stress tests are subject to continuous review. They are performed daily and can be grouped into two categories:

- historic stress tests consist of reproducing sets of changes in market parameters observed during past crises in order to create an ex post simulation of the P&L changes recorded. While stress tests do not have any predictive value, they do make it possible to gauge the exposure of the portfolio to known scenarios. A set of three scenarios has been defined, taking into account the most significant events since 2008 with the Lehman bankruptcy, the sovereign crisis in 2011 and the last COVID crisis in 2020,
- hypothetical stress tests are used to simulate changes in market parameters for all the activities, based on plausible assumptions regarding one market's predicted response compared with another's, depending on the nature of the initial stress. Stresses are determined through a joint effort involving the Risk division, the front office and Economic Research. A set of five scenarios has been defined:
- 1. fall in stock market indices combined with a flattening of the yield curve and an increase in credit spreads,
- 2. strong rise in European interest rates in an inflationary environment,
- **3.** failure of a financial institution with a rise in credit spreads and interest rates and a moderate fall in equity markets,
- 4. commodity crisis based on a scenario of disruption to supply due to geopolitical events,
- liquidity crisis characterized mainly by a sharp widening of European interbank spreads, a widening of the liquidity spread and higher "peripheral" yields.

All scenarios are now being calculated exactly by revaluation of all positions.

Specific stress tests are also calculated daily in the management tools for all the portfolios and are governed by limits. They are set on the basis of the same severity standard and are aimed at identifying the main loss areas by portfolio.

An aggregate stress test measure representing a combination of specific stress tests calculated for each business line completes the overall framework. This summary indicator at the bank level results from the quadratic aggregation of various specific stress tests designed to reflect the specificities of each activity as well as the effects of diversification between the different business lines. In addition, this framework is supplemented by ad hoc stress tests characterizing a current event likely to generate significant market movements. Ad hoc stress tests use expected market trends based on economic research that is translated into overall stress-test scenarios. They measure the banks resilience to major current events, and allow hedging strategies to be adapted accordingly.

The stress test framework is defined by the Risk division, which is responsible for defining principles, methodology and calibration and scenario choices. The Stress Test Committee is responsible for the operational implementation of stress tests and meets on a bimonthly basis. The Committee approves work to be carried out, its workload and determines the annual IT budget;

- 2) loss alerts by portfolio and aggregated by business line, which alert management and the Risk division if losses reach a certain threshold over a given month or on a cumulative basis since the beginning of the year. These thresholds are set by the Market Risk Committee according to the characteristics of each portfolio, past performance and budgetary targets;
- 3) the limit framework also includes operational indicators on an overall and/or by business basis, which focus on more directly observable criteria (sensitivity to changes in the underlying and to volatility, correlation, nominals, etc.). The limits of these qualitative and quantitative indicators are set in line with the VaR and stress test limits.

## Independent valuation control

The valuation of Natixis' various market products forms part of the independent control framework made up of dedicated procedures.

In accordance with the provisions of IFRS 9, financial instruments recognized in the fair value through profit or loss category are valued at their market value (see *Chapter* [5] in Notes [5.6] and [7.5] for more information on the principles used to determine the fair value of financial instruments).

Fair value determination is subject to a control procedure aimed at verifying that the valuation of financial instruments is determined and validated by an independent function in terms of prices and/or valuation models.

### Independent price verification

Independent price verification is carried out by Market Risk's IPV (Independent Price Verification) teams which, in line with the division's policy, control the market inputs used in the valuation process for the bank's transactions. The review of market inputs may lead to valuation adjustments recognized in economic results and the financial statement.

IPV governance is based in particular on:

- a supervision framework built around Committees (Fair Value Level Committee, Valuation Committee, IPV Committee);
- a policy and set of procedures, explaining the validation and escalation framework;
- a set of weekly and monthly reports;
- dedicated tools.

# Validation of models

In accordance with regulatory requirements, Groupe BPCE has implemented policies and procedures for validating its internal market risk assessment models and valuation models applicable to the Natixis scope. This independent model validation policy is part of its wider risk model management framework.

The Model Risk Management & Validation Wholesale Banking division, which reports to Groupe BPCE's Chief Risk Officer, is responsible for the governance and standards governing the life cycle of a model. The various stages of a model's life cycle – design, IT development, validation, and use – are clearly presented and the roles and responsibilities of each participant specified and detailed.

Internal market risk models are validated by the validation teams of Groupe BPCE's Risk division. The validation process for the models used by Natixis focuses on the following seven dimensions:

- data and parameters applied by the model: analysis of data quality and representativeness, integrity of controls, error reports, comprehensiveness of data, etc.;
- methodology: analysis of the model's underlying theory, analysis of estimates, sizing methods, risk indicators, aggregation rules, model benchmarking, analysis of precision and convergence;
- permanent monitoring: the validation teams ensure the existence of a monitoring methodology for the model and assess the risk associated with the implementation of this methodology;
- model performance: assessment of the risk related to the performance of the model both during the design phase and periodically;
- IT development: counter-implementation, code analysis, tests;
- documentation: analysis of the quality and comprehensiveness of the methodological documentation received;
- model governance: assessment of the model's compliance with internal standards throughout the model's life cycle.

Specifically, the following aspects are assessed in respect of valuation models:

- the theoretical and mathematical validation of the model, the analysis of assumptions and their justification in model documentation;
- algorithm validation and benchmarking;
- the analysis of the model's stability and convergence of the numerical method in a stress scenario;
- the assessment of implied risk factors and calibration, the analysis of input, and the upstream identification of models;
- the measurement of model risk and validation of the related reserves methodology.

The design, modification and ongoing management of the model are performed by the model designers on behalf of the model owner. The validation teams of the Groupe BPCE Risk division act independently and are consulted for any new model and for any modification or evolution of an existing model. On an annual basis, the team in charge of designing internal or valuation models monitors the models' performance, notably through an analysis of backtesting and usage tests. The third line of defense is the General Inspection Department, which annually reviews internal models and compliance with the risk model management framework and the correct application by Model Risk Management of its own policies and procedures.

The conclusions and results of the model validation process are communicated to the Model Oversight Committees for validation, and then submitted to the Model Risk Management Committee.

The role of the Model Risk Management Committee is to supervise the management of the model risk and to ensure the coordination and implementation of appropriate actions for the management of the model risk. The Model Oversight Committees are chaired by the Head of the Model Risk Management & Validation Wholesale Banking. The Model Risk Management Committee is chaired twice a year by the Chairman of the Management Board of Groupe BPCE and by the Chief Executive Officer in charge of Groupe BPCE via a delegation of authority.

# Natixis' adjustment policy

The Risk division is tasked with defining and implementing the adjustment policy for capital market activities' management results.

The objective of this policy is to ensure the reliability of the result announced.

The adjustment policy thus defines the principles for calculating adjustments for market risks to financial instruments measured at fair value.

Adjustments for market risks are divided into:

- adjustments for the cost of position reversals/liquidity positions;
- adjustments for input uncertainty;
- adjustments for model uncertainty.

The shocks applied and methodologies used are updated on a continuous basis.

Adjustment amounts are updated on a monthly basis. Changes in methodology applied to adjustment calculations in respect of market and model-related uncertainties are submitted for independent validation by the Model Risk Management & Validation Wholesale Banking Department.

The following chart shows the VaR trading history between

December 31, 2021 and December 30, 2022 for the entire scope.

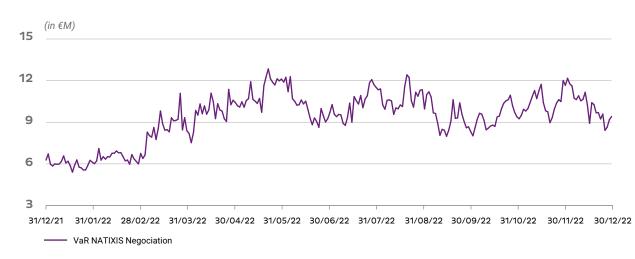
# 3.2.6.4 Quantitative market risk measurement data

(Data certified by the Statutory Auditors in accordance with IFRS 7)

#### Change in Natixis VaR

The VaR level for Natixis' trading books averaged  $\notin$ 9.4 million, bottoming out at  $\notin$ 5.4 million on January 18, 2022, with a peak of  $\notin$ 12.8 million on May 25, 2022 and standing at  $\notin$ 9.4 million as of December 30, 2022.

## Overall Natixis VaR - Trading portfolio (99% VaR 1 day)



# Breakdown of overall trading VaR by scope

(Data certified by the Statutory Auditors in accordance with IFRS 7) The following table presents the key VaR figures – (99% VaR, 1 day):

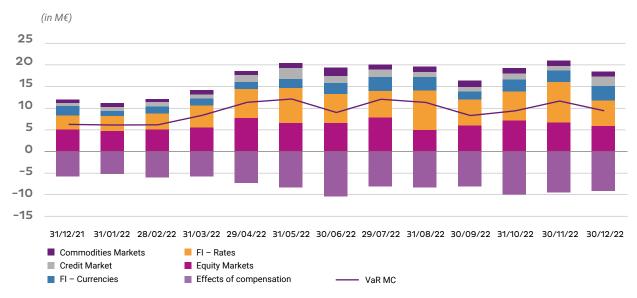
(in millions of euros)

Natixis trading book	VaR as at 30/12/2022
Natixis	9.4
0/W:	
Global Markets	8.8
Equity Markets	4.7
Commodities	1.2
FI – Credit Platform	2.3
FI – Rates & Currencies Markets	5.7
Global Securities Financing	6.3
Other run-off activities	0.8

As of December 30, 2022, the VaR by business was at a higher level than the previous year ( $\leq 9.4$  million compared with  $\leq 6.3$  million on December 31, 2021). This increase is mainly due to the events related to the conflict in Ukraine which led to an increase in the shocks used to calculate VaR during the year, in particular in terms of interest rate activity.

### Breakdown by business line and netting effect

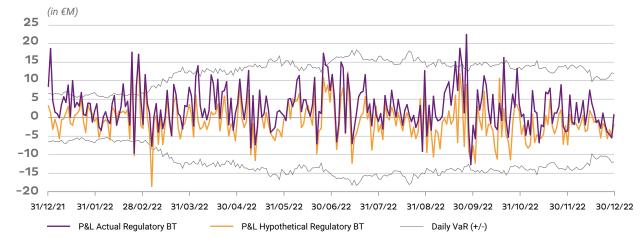
The breakdown of the VaR by business line provides a picture of the monthly contribution of the main risks and the netting effects in terms of VaR.



The increase in VaR is linked to the increase in the shocks used, in particular in terms of interest rate activity.

## Natixis backtesting on regulatory scope

The following chart shows the results of backtesting (ex post comparison of potential losses, as calculated ex ante by VaR (99%, 1 day), with hypothetical and actual P&L impacts) on the regulatory scope, and can be used to verify the solidity of the VaR indicator.



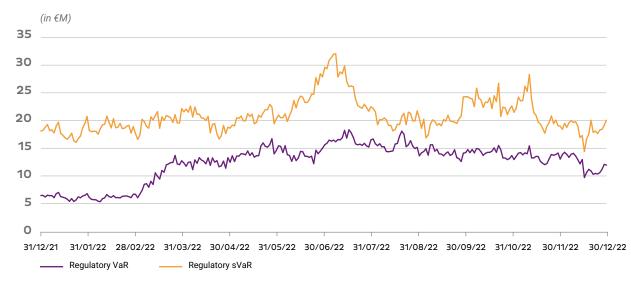
In 2022, one actual backtesting exception and three hypothetical backtesting events were noted at the Natixis regulatory level.

The three hypothetical backtesting exceptions were recorded on February 9 and 24, then on March 8. The real exception occurred on February 24. These follow the market disruptions observed – tensions generated on the  $\in$ STER yield curve – when Ukraine was invaded by the Russian army.

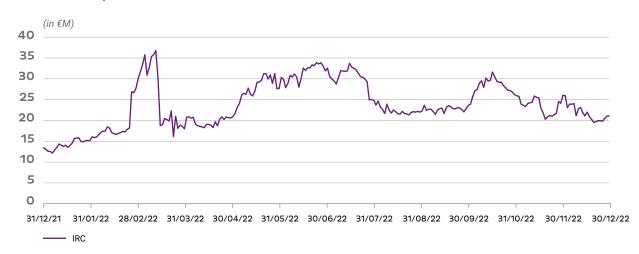
# Natixis regulatory stressed VaR

Natixis' regulatory stressed VaR averaged €20.9 million. It bottomed out at €14.4 million on December 15, 2022 and peaked at €32 million on July 11, 2022, and stood at €20.1 million as at December 30, 2022.

Change in regulatory VaR (99% VaR, 1 day) and stressed VaR (99% SVaR, 1 day):



# **IRC** indicator



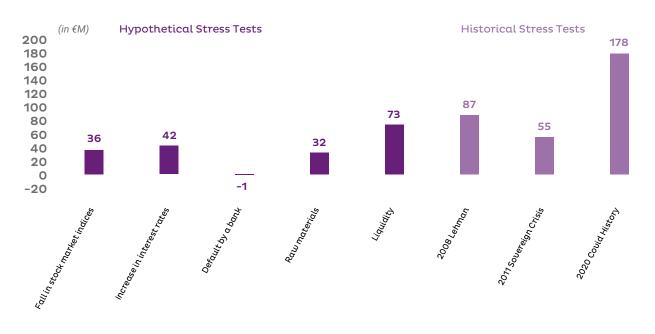
This indicator covers the regulatory scope. Natixis' IRC averaged €23.9 million, with a peak of €36.7 million on March 14, 2022, bottoming out at €12.2 million on January 6, 2022, and stood at €21 million at December 30, 2022.

### Stress test results for the Natixis scope

(Data certified by the Statutory Auditors in accordance with IFRS 7)

Overall stress test levels reached an average level of +63 million as at December 30, 2022, versus +625.2 million as at December 31, 2021. The historical stress test reproducing the default of a financial institution leads to the maximum loss (-1 million at December 30, 2022).

#### Overall stress tests as at December 30, 2022



# 3.2.7 Operational risks

# 3.2.7.1 Objectives and policy

As part of the definition of its risk appetite, and in accordance with Article 98 of the French Ministerial Order of November 3, 2014, Natixis defined its operational risk tolerance policy with a view to limiting losses related to operational risks and regularly reviewing actions to reduce risks. The policy sets out the governance established, the quantitative and qualitative management framework, and the monitoring performed thus far.

It defines the operational risk management criteria, including:

- quantitative indicators: one historical indicator measuring the cost of risk, one individual indicator identifying the occurrence of major incidents to be reported to the regulator (Article 98 of the French Ministerial Order of November 3, 2014), a specific individual indicator raising the alert on internal fraud events, and an operational risk management indicator measuring the progress of corrective actions;
- a qualitative indicator regarding the compliance of the governance of the framework;
- specific indicators monitoring Information and Communication Technology (ICT) risk, including cyber risk.

The risk management framework identifies, measures, monitors and controls the level of operational risks for all the Company's business lines and support functions in France and abroad.

# 3.2.7.2 Organization

The function in charge of operational risk ensures the monitoring and management of risks arising from failures attributable to operating procedures, employees and internal systems or arising from outside events.

Its duties, as described in the operational risk policies and procedures validated by the Operational Risk Committee, include:

- recording incidents via a network of Operational Risk Officers across all business lines and support functions;
- analyzing serious incidents using an escalation process;
- mapping potential risks, both qualitatively and quantitatively, based on a risk self-assessment and audits and controls carried out by the business lines;
- linking with other control functions;
- establishing key risk indicators and environmental variables of a predictive nature.

The framework is managed by the Operational Risk Committee which determines the operational risk policy, monitors Natixis' operational risk exposure and makes final decisions on hedging and reduction. It is the operational extension of the executive body and of which it has full decision-making powers for issues within its area of responsibility. This quarterly committee, in which the Finance division, the Compliance Department, including the Global Technology Risk Management business line, the Information Systems Department, including the Data Office, the Enterprise Risk Management Department, the General Inspection Department and the Operational Risk Department of Groupe BPCE take part, is chaired by the Chief Executive Officer, the Chief Risk Officer (or her deputy), with the Head of Operational Risks Department acting as secretary. The standing members of the Operational Risk function, apart from the Head of the department, are the departments' Heads of Operational Risk and the Standards, Reporting & Projects Officer.

The Operational Risk Committees of the business lines and support functions are a cascading of the Operational Risk Committee, which closely manages the operational risk exposure of each scope. These Committees are organized according to the function's governance matrix (location and business lines). They are facilitated by the Operational Risk Manager acting as Committee secretary. Each Committee is chaired by the Head or manager in charge of the Committee's scope (business line or support function, depending on the entity) with the participation of operational managers, and support function dedicated and compliance managers dedicated to the Committee's scope.

The structure of the function mirrors the organization of:

- the divisions under the responsibility of the operational risk managers;
- geographical locations under the responsibility of the operational risk managers of the North and South America, Europe-Middle East-Africa and Asia-Pacific platforms reporting hierarchically to the local risk manager and functionally to the operational risk manager;
- the support and control functions under the responsibility of an operational risk manager covering – in addition to the activities within his or her remit – overall and systematic operational risks (loss of access to premises or information systems, or loss of employee availability) to which Natixis is exposed.

58 FTEs are dedicated to operational risk management. Within their designated scopes (subsidiary, branch, business line or support function), they are responsible for instilling the operational risk culture, recording and analyzing incidents, mapping risks, proposing and following up corrective actions, compiling reports and escalating information to management. Analyses are carried out across the Bank where the support or control functions are involved, or where the processes have an impact on teams, whether in the front, middle or back office.

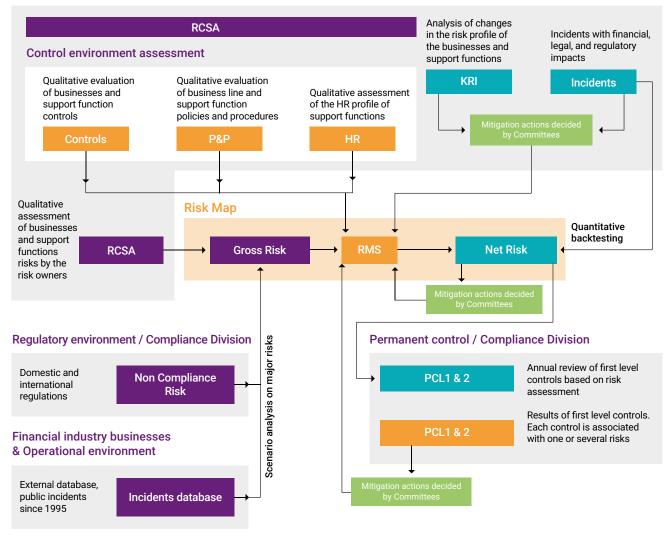
This framework is managed using a single information system that has been deployed across the Company's entities, business lines and support functions in France and internationally. This internal tool is available in French and English and hosts all the components of the operational risk supervision framework (incidents, risk mapping, risk management framework, key risk indicators, corrective actions, committees, etc.). The accuracy of the information entered or approved by the operational risk managers is ensured through reconciliation with information from other functions (finance, compliance, legal, Information Systems Security, data quality, insurance, etc.).

The calculation of capital requirements for operational risk is established using the standard method for all Natixis operating divisions in cooperation with Enterprise Risk Management division. For the purposes of managing its economic capital, Natixis uses an internal methodology to obtain an overall estimation of its level of exposure to operational risk by business line entity, geographic region and certain major risk situations. The methodology relies on a value at risk (VaR) calculation based on risk mapping, factoring in identified incidents for backtesting and known external losses.

# 3.2.7.3 Operational risk monitoring

# **Risk mapping**

Risk mapping is central to operational risk monitoring:



KRI: Key Risk Indicator RMS: Risk Management System RCSA: Risk Control & Self Assessment

HR: Human Resources

P&P: Policies and procedures

The department in charge of operational risks, together with each business line, entity or support function and in consultation with the other control functions, manages the review of the operational risk mapping. The latter is based on the identification and descriptive analysis of risks, the quantification of these risk situations (definition of an average frequency, an average loss and a maximum loss), taking into account existing risk management framework. This mapping, based on the analysis of processes, is carried out on all of the bank's activities. A history of internal incidents is used to check the consistency of the results obtained (backtesting), as well as the analysis of the findings of internal audits and results of permanent controls. The risk mapping process serves to identify Natixis' exposed business lines and its biggest risks in order to be able to manage them through corrective action and indicators.

The mapping of extreme risk situations (i.e. of very low frequency and severe impact, such as regulatory fines, major natural disasters, pandemics, terrorist attacks, etc.) is based on the use of external data including data on financial industry incidents. In addition to the risk mapping, more than 330 KRIs (key risk indicators) are set up, with limits and monitored at regular intervals, aiming to dynamically detect changes in operational risk exposure. They apply either to the Global Financial Services scope (overall indicators), to the business lines, or to the support functions that, with the operational risk manager, set the indicators as relevant early warning indicators during the mapping process. These indicators are submitted to the Operational Risk Committee for approval. Any breach of their thresholds, that is the subject of a systematic alert, may trigger action to be carried out immediately or requiring an Operational Risk Committee approval.

# Identifying losses and incidents

### Recording and analyzing incidents

Incidents are recorded throughout the year. From a threshold of declaration set at respectively €5,000 for the Corporate & Investment Banking and Asset Management business lines and €1,500 for the Wealth Management business lines. A single definition of "serious incident" is used, in compliance with Groupe BPCE standards (€300,000 gross). All serious incidents (above the defined threshold

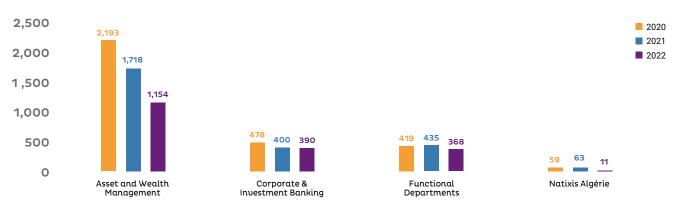
or deemed serious by the business line and the Head of the Operational Risk Department) are reported immediately to the business line's management and to the Chief Risk Officer.

Following an investigation involving all relevant parties, the operational risk manager of the business line compiles a standardized full report, including a factual description of the event, the analysis of the initial cause, the description of the impact and the proposed corrective actions. At all levels of the Company, the business line Operational Risk Committees review their serious incidents. They decide on the implementation of corrective actions, propose the associated deadlines and deliverables, and monitor progress. The entities and business lines can decide to apply these measures to their own threshold, which is lower than that of Natixis and consistent with its activity and level of risk.

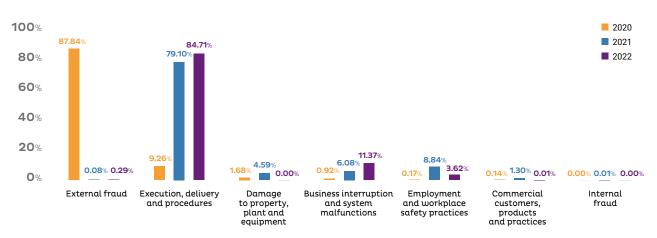
#### Overall trend of reported incidents

In 2022, over 1,900 incidents that occurred in the year (representing 2,400 single incidents) were entered into the recording tool by the Natixis business lines.

# Breakdown of the volume of incidents by activity and year of occurrence between 2020 and 2022



# Percentage breakdown of net incident volume by Basel category and year of occurrence between 2020 and 2022



#### Measures to reduce risk

Natixis has implemented measures in every business line and support function to monitor the corrective actions to reduce the Bank's exposure to operational risks. 87% of the 567 corrective actions identified in 2022 (of which 154 on CIB COO and 76 on Natixis support functions) were implemented by the business lines in charge and are monitored by the business line and central Operational Risk Committees. These actions, defined to reduce and resolve operational risk, are ranked according to three priority levels depending on the risks incurred. The Operational Risk Committee is alerted to any delay in a first-level priority corrective action; a justification for the delay must then be provided.

# 3.2.7.4 Risk profile

In 2022, a risk analysis was performed on all business lines and on the support and control functions.

The Corporate & Investment Banking and Asset & Wealth Management business lines account for the majority of risks under review owing to the extensive nature of the divisions' activities and operations in both France and internationally (with 2,059 and 1,633 risk situations validated as of end 2022, respectively).

Natixis' risk profile features two main risk categories in terms of high potential impact: cross-functional risk (regulatory, pandemic, technological, including cyber, legal and climate) and business line risk, concentrated under Corporate & Investment Banking to which the Company as a whole is exposed. Tailored risk management frameworks have been introduced to cover these risks, including the safeguarding of procedures and controls, raising employee awareness, Business Continuity Plans, Information Systems Security and insurance policies.

# 3.2.7.5 Operational risk insurance

The Groupe BPCE Corporate Insurance Department is responsible for:

- analyzing insurable operational risks; and
- taking out appropriate insurance coverage (direct insurance and/or transfer).

Natixis and its subsidiaries benefit from the guarantees provided in the following main insurance programs:

- coverage for its insurable operational risks; and
- which are pooled with Groupe BPCE.
- A/ Combined "Global Banking (Damage to Valuables & Fraud)" & "Professional Civil Liability" policy with a total maximum payout of €217 million per year of insurance including:
  - a) €92.5 million per year, combined "Global Banking/Professional Civil Liability/Cyber-Risks" and mobilizable under the guaranteed amounts indicated in b) and/or c) and/or d) below;
  - b) €48 million per claim and per year (sub-limited under "Fraud" to €35 million per claim), dedicated solely to "Global Banking" risk;
  - c) €25 million per claim and per year, solely reserved for "Professional Civil Liability" risk;
  - d) €51.5 million per claim and per year, combined "Global Banking/Professional Civil Liability" insurance available in addition to or after use of the amounts guaranteed set out in b) and/or c) above.

The maximum amount that can be paid out for any one claim under this arrangement is  $\leq 100$  million under "Professional Civil Liability" coverage and  $\leq 100.5$  million under "Fraud" coverage in excess of the applicable deductibles.

- B/ "Regulated Intermediation Civil Liability" (in three areas: Financial Intermediation, Insurance Intermediation, Real Estate Transactions/Management) with a total maximum payout of €10 million per claim and €13 million per year.
- C/ "Operating Civil Liability" covering €100 million per claim, as well as a "Subsidiary Owner Civil Liability"/"Post Delivery-Reception Civil Liability" coverage extension for up to €35 million per claim and per year of insurance.
- D/ "Company Directors Civil Liability" for up to €150 million per claim and per year of insurance.
- E/ "Material Damage" to Buildings and their contents (including IT equipment) & the consecutive "losses in banking activities", up to a total of €300 million per claim (sub-limited to consecutive "losses in banking activities" at a rate of €100 million per claim and €200 million per year).
- F/ "Protection of Digital Assets against Cyber-Risks" & the consecutive "losses in banking activities", for up to €100 million per claim and €156.5 million per year of insurance.

This coverage extends worldwide for initial risk or umbrella risk, subject to certain exceptions, mainly in terms of "Professional Civil Liability" where the policy does not cover permanent institutions based in the United States (where coverage is obtained locally by Natixis' US operations).

All the insurance policies mentioned above are purchased with deductibles (accepted retention level) in accordance with Natixis' retention capacity.

# 3.2.8 Balance sheet management

# 3.2.8.1 Governance and organization

(Data reported to Statutory Auditors in accordance with IFRS 7)

Natixis is affiliated with the central institution of the Caisses d'Epargne and the Banques Populaires (BPCE) banks, as defined by the French Monetary and Financial Code. Article L.511-31 of the French Monetary and Financial Code stipulates that central institutions are credit institutions and, as such, they must oversee the cohesion of their network and ensure the proper operation of affiliated institutions and companies. To this end, they take any necessary measures, notably to guarantee the liquidity and capital adequacy of all such institutions and companies as well as the network as a whole.

In accordance with Groupe BPCE's organization and the missions of the central body, the supervision of the management of structural balance sheet risks, ALM policies and strategies are placed under the authority of the Group Strategic ALM Committee. These policies and strategies are applied at the level of each affiliate, including Natixis. Within Natixis, the Asset and Liability Management Committee (the "ALM Committee") is a Senior Management Committee, chaired by the Chief Executive Officer, which acts as a relay for the Group Strategic ALM Committee for the activities it hosts. This bimonthly committee brings together members of the Senior Management Committee in charge of the Finance division, the Risk division and the CIB, representatives of the CIB business lines, the head of the BOAT ("buffer, financial operations, ALM and treasury"), the head of the BPCE/Natixis liquidity pool (of which Natixis treasury is a part), the members of SBSR (Structural Balance Sheet Risks), and representatives of Groupe BPCE's Financial Management division and Risk division.

The main missions of this Committee are:

- overseeing the implementation of ALM strategies and policies set by the central body within Natixis;
- overseeing the management of ALM constraints allocated by the Group to Natixis;
- validation of the liquidity envelopes allocated to the business lines as part of the annual budgetary procedure and in connection with the market footprint envelope allocated by the Group Strategic ALM Committee;
- pre-validation of Natixis' contribution to Groupe BPCE's annual medium-term financing program;
- validation of internal ALM sub-limits within the Natixis scope in line with the overall limits allocated by the Group;
- validation of the internal liquidity pricing policy;
- approval of ALM documentation (referentials, etc.);
- validation of SBSR management mandates, monitoring of delegations and the crossing of thresholds or limits under the SBSR management mandate.

The BOAT Department ensures the implementation of decisions taken by this Committee by executing or coordinating them with the other business lines. It thus exercises the first line of defense (LoD1) and operates under the control and within the mandates overseen by the second line of defense (LoD2) of the SBSR Department of the Risk division.

The Risk division, which is responsible for independently evaluating the structural ALM risk monitoring framework, second-level controls on cash and ALM indicators (dedicated SBSR Department), and the approval of identified ALM methods for use in a model (Model Risk Management & Validation Wholesale Banking department within the Risk division of Groupe BPCE). The Risk division also proposes the limits specified under the risk appetite framework, which are validated by the Board of Directors.

# 3.2.8.2 Management of liquidity and refinancing risk

## Targets and policy

(Data reported to Statutory Auditors in accordance with IFRS 7)

Groupe BPCE's financing policy, strategy and organization in which Natixis participates are placed under the aegis of the Group Strategic ALM Committee. They are based in particular on:

 a capital accumulation and preservation strategy to defend, strengthen and promote Groupe BPCE's credit signature and rating on international liquidity markets;

- centralization of liquidity management and access to the liquidity markets within a cross entity and cross-border liquidity pool supervised by BPCE and operating from the balance sheet of both BPCE S.A. and Natixis S.A. (e.g. via its EMEA, Americas and APAC platforms). This organization facilitates the application of a single pricing policy and optimizes the cost of financing and facilitates the liquidity circulation within the Group;
- a strategy of diversifying sources of financing by geographical area, currency, counterparty, maturity and product to ensure stable and long-term financing of activities regardless of currency or geographical location, while ensuring that the market footprint is contained;
- a risk policy aiming to promote adequacy in terms of maturity between uses and resources within the framework of the Group's risk appetite, in order to ensure the respect of its commitments towards its clients, and of its regulatory and economic constraints;
- a strategy of generating collateral and maintaining liquidity buffers to preserve business continuity in case of liquidity turmoil.

This policy, this organization, and this strategy apply to all affiliates and are applied to the Natixis scope, which is responsible in part for its execution through the common liquidity pool.

#### Monitoring framework

(Data reported to Statutory Auditors in accordance with IFRS 7)

The steering, management, measurement and oversight of this risk are based on the following Group-level framework:

- periodic measurement and monitoring of Natixis' contribution to the Group's market footprint in order to preserve Groupe BPCE's loan-to-deposit ratio and rating;
- periodic measurement and monitoring of gross unsecured liquidity consumption of each business line with the Treasury in order to contain the bank's financing needs within the framework of the financial resources and market footprint allocated by the Group;
- periodic measurement and supervision of the Natixis contribution to the short and medium-term liquidity mismatches of Groupe BPCE into liquidity in order to promote the adequacy of the maturity of resources with that of uses. It is supplemented internally by a measure of the ratios coverage between assets and liabilities;
- periodic liquidity stress measurements designed to test Groupe BPCE's resistance to adverse scenarios of a systemic, idiosyncratic or combined nature affecting its liquidity over different time horizons;
- measures with observation thresholds for Natixis' contribution to the Group's financing structure to oversight the Group's financing and diversification policy;
- periodic tests of the unsecured overnight market for assessing the depth of credit limits opened by investors on Groupe BPCE.

# Contingency funding plan under liquidity stress

(Data reported to Statutory Auditors in accordance with IFRS 7)

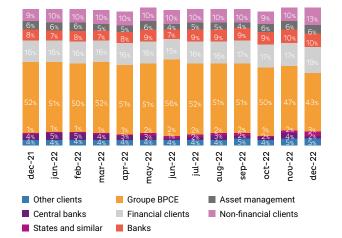
The business continuity plan in the event of a liquidity crisis known as the "Contingency Funding Plan" (CFP) refers to the body of documents describing the governance, organization, strategies and action levers to be used in the event of a liquidity crisis to preserve the Groupe BPCE's liquidity and ensure the continuity of its activities. It consists of:

- a permanent monitoring framework based on the daily publication of quantitative and qualitative indicators (the "Early Warning Indicators") with associated alert thresholds to facilitate the decision-making and escalation process regarding the activation or deactivation of the CFP;
- a description of the organization and governance to be implemented in the event of activation;
- a description of the strategies and action levers to be implemented;
- a quantification of the action levers to be implemented to free up liquidity.

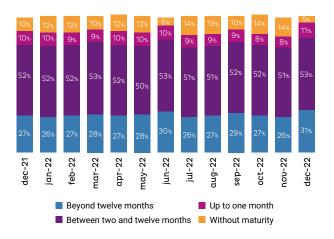
#### Refinancing structure for 2022

(Data reported to Statutory Auditors in accordance with IFRS 7)

#### By main counterparty category



By maturity



Given the organization of Groupe BPCE and in view of the responsibility of its central body, this plan is unique, covers the whole of Groupe BPCE and its affiliates and is placed under the responsibility of the BPCE Resolution Department. The Group CFP is broken down into sub-CFP for each basin to facilitate its operational execution. That of Natixis, also under the responsibility of the resolution function within the Natixis Finance division, is thus broken down into sub-CFPs by geographical platforms.

The Groupe BPCE's Resolution Department conducts regular tests to ensure its operationality, identify any weaknesses and propose areas for improvement. Natixis takes part in these exercises in the same way as the other affiliates of the Group.

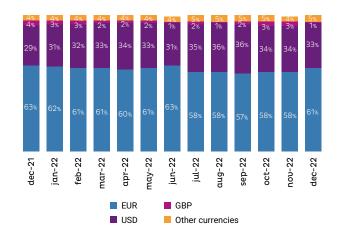
### Refinancing principles and structure

(Data reported to Statutory Auditors in accordance with IFRS 7)

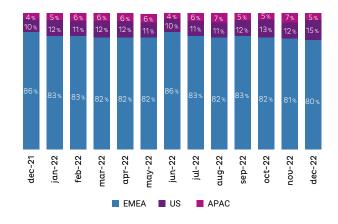
#### ALM Refinancing strategy

As mentioned in the section "Targets and policy" in the same chapter, the financing strategy is unique, defined and supervised by the Group Strategic ALM Committee. Natixis participates in the execution of this strategy through the BPCE/Natixis liquidity pool under the aegis of the BPCE Financial Management division.

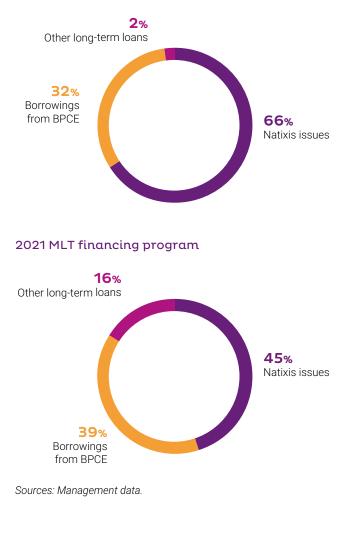
#### By currency



# By platform



#### 2022 MLT financing program



#### Refinancing

(Data reported to Statutory Auditors in accordance with IFRS 7)

#### Short-term refinancing

During the year 2022, inflation increased worldwide: a large number of economies lifted their restrictions related to the pandemic at the beginning of the year, resulting in robust demand that faced constraints in global offerings. At the same time, Russia's invasion of Ukraine has increased commodity market volatility and general uncertainty. Subsequently, new outbreaks of COVID-19 in China and the lockdowns that followed were another source of stress for the global economy and inflation. The realization by central banks that these price increases would be long-term and a fear of price-wage spirals led to a tightening of monetary policies. The Bank of England opened the way to the rate hike in December 2021, it was joined in March by the US Federal Reserve and in July by the European Central Bank. Finally, key rates were raised 4.25% in the United States (from 0% to 4.25% for the low rate of the monetary policy corridor) and 2.50% in the euro zone (from 0% to 2.50% for the main refinancing operations).

The decline in energy and commodity prices observed at the end of the year eased inflationary pressures in most Western economies. However, the increase in prices remains well beyond the comfort zone of central banks and the rate hike is set to continue in 2023. Central banks took action on rates to protect economies from rising prices and also began to reduce the size of their balance sheet by reducing their monthly purchases of fixed income securities on the financial markets.

This period of normalization of monetary policy has, of course, had repercussions on the debt markets. The rise in interest rates tends to make investors more cautious and encouraging them to favor investments with short maturities. Buyers have also shown a strong interest in variable rates, particularly in the United States, where issues indexed to SOFR rates have grown significantly. The other major event of this year, the Russian-Ukrainian conflict, also disrupted the short-term refinancing markets, in particular by promoting flight to quality, leading investors to focus their purchases on debts offering the best risk profile.

Despite this difficult environment, Natixis' outstanding short-term debt increased in 2022, from €32.98 billion at the end of December 2021 to €39.82 billion at the end of December 2022. Even though the dollar appreciation slightly favored the increase in outstandings expressed in euros, the appetite of European and American investors for the Group's signature has not weakened. Another favorable factor, the Fitch rating agency upgraded its rating on Natixis short-term debt programs from F1 to F1+ on October 19, 2022.

#### Natixis' short-term debt issuance program outstandings

(in millions of euros or euro equivalents)	Deposit certificates	Commercial papers
Program cap*	45,000	26,063
Outstandings at 31/12/2022	23,595	16,229

\* For certificates of deposit, the ceiling of the NEU CP (Negotiable EUropean Commercial Paper) program only.

#### Long-term financing

2022 was marked by a tightening of the monetary policies by most of the central banks to contain inflationary pressures (9.2% in the euro zone and 6.5% in the United States). The US Federal Reserve increased short-term rates in 2022, and began to reduce its balance sheet in June. The European Central Bank (ECB) also tightened its monetary policy, hiking key interest rates and also discontinuing net purchases of securities under the APP (Asset Purchase Program) from March 2023.

The action of central banks pushed long rates up: the German 10-year bond yield increased by +271 bps in 2022 (trading at 2.57% by year-end), US debt up +236 bps (3.87%). Macro-economic and

political factors weighed on the credit market. The rise in interest rates, combined with a reduced appetite for risk, led to an outflow in 2022 of funds invested in euros and dollars (-€8 billion for IG (Investment Grade) funds and -\$112 billion for those in dollars). Credit spreads in euros for the "preferred" debt widened on average by +30/+40 bps for the "core" banks in the euro zone.

In this market context, Natixis raised €13.8 billion in 2022 under its medium- and long-term financing program. As the Group's only long-term issuer of public issuances, BPCE financed Natixis for a total euro-equivalent amount of €4.5 billion.

#### Issues and outstandings of Natixis' medium- and long-term debt issuance programs

(in millions of euros or euro equivalents)	EMTN	NEU MTN	US MTN	Issues bondholders
Issues at 31/12/2022	5,281	0	0	8,092
Outstandings at 31/12/2022	14,833	122	97	14,642

#### 3.2.8.3 Structural foreign exchange risk

(Data reported to Statutory Auditors in accordance with IFRS 7)

#### Targets and policy

The policy of holding structural foreign exchange positions aims to desensitize the CET1 ratio to Fx rate changes. These positions, whose revaluation is accounted by OCI, make it possible to match the CET1 in foreign currency with the RWAs in foreign currency.

They are obtained by converting capital EUR based in foreign currencies when injecting it in foreign branches or subsidiaries, or by accumulating abroad retained earnings denominated in foreign currencies.

#### Structural foreign exchange position

	Structura	Structural change				
Currency (equivalent in millions of euros)	Opening position (31/12/2021)	Closing position (31/12/2022)				
USD	5,219	5,297				
DZD	158	171				
AUD	129	127				
JPY	28	62				
CNY	44	44				
HKD	34	38				
RUB	25	28				
TWD	19	19				
KRW	-	19				
CAD	102	4				
GBP	143	(11)				
Others	7	8				

## 3.2.8.4 Overall interest rate risk

#### General policy

(Data reported to Statutory Auditors in accordance with IFRS 7)

Natixis hosts Groupe BPCE's CIB and Wealth Management activities, which are mainly conducted and managed on a variable/floating rate basis. This structural specificity common to most investment banks preserves Natixis net revenues from interest rate changes. It accordingly constitutes a diversifying asset for Groupe BPCE relative to retail activities. Natixis' policy for managing overall interest rate risk is therefore not aimed at structurally holding directional interest rate positions in the banking book over the long term.

With some exceptions, fixed-rate financial assets and liabilities are returned against adjustable interest rates and, as part of the transition of indices, against so-called risk-free rates (RFR) via interest rate swaps. The overall interest rate positions are mainly centralized in the Treasury Department, and managed within the framework of mandates and limits granted by the Risk division's SBSR (Structural Balance Sheet Risk) Department. The accounting treatment of the hedging relationship follows IAS accounting standards.

# Overall interest rate risk management framework

(Data reported to Statutory Auditors in accordance with IFRS 7)

Natixis is subject to the interest rate risk measurement and monitoring framework laid down by the ALM Group, supplemented by a measurement and monitoring framework calibrated internally according to the specific needs of each entity. These mechanisms are produced for Natixis' consolidated banking portfolio from the consolidated ALM database.

The interest rate risk of Natixis' banking portfolio is managed and monitored under the authority of the ALM Committee, which is chaired by the Chief Executive Officer and attended by the members of the Senior Management Committee in charge of the Finance division, Risk division and the CIB division, as well as the Head of the Liquidity Pool, and the Head of Financial Management of Natixis and his BPCE counterpart. Three families of measurements are carried out:

- a static fixed interest rate gap; it represents the schedule of transactions until their next rate resetting date;
- sensitivity of economic value calculations (ΔEVE): this indicator measures the change in this value under different yield curve distortion scenarios (including those defined by the EBA);
- changes in net interest income calculations (ΔMNI): to assess the sensitivity of net interest income.

Limits were approved by the Group Strategic ALM Committee for these indicators. They are part of the Groupe BPCE mechanism but also of Natixis' internal risk appetite framework, with a low level of materiality.

The SBSR Department acts as a second line of defense and second-level controller of these indicators and their limits, which are reported in the ALM Committee and in the risk dashboard.

SBSR also calculates the sensitivity of income from instruments recognized at fair value in the banking book.

In addition to this mechanism, operational interest rate risk monitoring measures by portfolio are calculated daily by the front-office IT systems. Their monitoring and control is carried out by the SBSR Department.

In the case of subsidiaries, monitoring compliance with the rate limits is the responsibility of each local Risk division.

#### Quantitative information

(Data reported to Statutory Auditors in accordance with IFRS 7)

The Natixis contribution to the fixed rate gap of Groupe BPCE presented below consolidates all transactions in the prudential banking book. These transactions are matured in this indicator until their next rate refix date. This indicator is calculated on a quarterly basis.

#### Interest rate gap by maturity as at December 31, 2022

Maturity (in millions of euros)	1 year	3 years	5 years	7 years
Interest rate gap (fixed-rate)	(343)	(411)	51	(23)

The table below shows the sensitivity of the economic value ( $\Delta$ EVE) and the net interest income ( $\Delta$ NII) of Natixis' consolidated banking book according to the various regulatory scenarios of interest rate changes at the reporting dates:

#### Sensitivity of economic value and net interest income (IRRBB - Table B)

	ΔΕVΕ		40	411
Period (in millions of euros)	31/12/2022	31/12/2021	31/12/2022	31/12/2021
Parallel upward shift	0.5	(17)	58	98
Parallel downward shift	(11)	0.4	(55)	(34)
Steepening	(88)	(101)		
Flattening	32	65		
Rise in short rates	29	55		
Fall in short rates	(86)	(46)		
Maximum				
Period	31/12/202	31/12/2022 31/12/2021		
Tier-1 capital	13,090	13,090 14,635		

Stress tests are calculated using the progressive regulatory floor approach as well as the multi-currency aggregation method as per the EBA Guidelines of July 2018. The sensitivity presented below relating to the net interest income is that of the first year.

Given its nature, overall interest rate risk is a marginal risk for Natixis and calls for no special comments. The banking book is therefore not very sensitive to interest rate movements, with fixed-rate exposure concentrated on very short maturities.

The stress scenarios set by the European Banking Authority (200 bps parallel upward or downward shift in yield curves, steepening, flattening, rise or fall in short rates with a progressive floor) would lead to a variation of - $\in$ 88 million in the economic value of the banking book (using the EBA's currency offsetting rules) based on the upward yield curve scenario of December 31, 2022.

The sensitivity of Natixis' NIM to interest rate variations under various stress scenarios in 2022 was relatively stable. In the event of a parallel upward shift of +200 bps in the yield curves, the sensitivity was positive and represented less than 1% of CET1.

## 3.2.8.5 Breakdown of financial liabilities by contractual maturity

(Data reported to Statutory Auditors in accordance with IFRS 7)

#### Breakdown of financial liabilities by contractual maturity

	31/12/2022									
(in billions of euros)	Total	Demand	Less than 1 month	1 to 3 months	3 to 6 months	6 months to 1 year	1 year to 2 years	2 years to 5 years	Over 5 years	Undated
Due to central banks										
Other financial liabilities held for trading purposes – excluding trading derivatives	116.6	0.9	62.1	11.1	2.9	5.6	3.1	4.1	4.7	22.1
o/w Repurchase agreements	75.9	0.9	61.8	10.9	1.0	1.0	0.2	0.1	0.1	0.0
Secured debt	0.0	0.0	0.0	0.0	0.0	0.0	0.0	0.0	0.0	0.0
Unsecured debt	0.0	0.0	0.0	0.0	0.0	0.0	0.0	0.0	0.0	0.0
Financial liabilities at fair value through profit or loss	25.0	0.0	0.8	1.6	2.3	3.2	4.0	8.8	4.3	0.0
o/w Repurchase agreements	0.0	0.0	0.0	0.0	0.0	0.0	0.0	0.0	0.0	0.0
Secured debt	0.0	0.0	0.0	0.0	0.0	0.0	0.0	0.0	0.0	0.0
Unsecured debt	24.8	0.0	0.8	1.6	2.3	3.1	4.0	8.7	4.2	0.0
Trading derivatives	68.1	0.0	0.0	0.0	0.0	0.0	0.0	0.0	0.0	68.1
Hedging derivatives	0.3	0.0	0.0	0.0	0.0	0.0	0.0	0.0	0.0	0.3
Amounts due to credit institutions	113.7	6.0	6.8	7.1	7.9	14.7	56.7	7.6	2.0	4.8
o/w Repurchase agreements	1.7	0.0	0.5	0.0	0.7	0.3	0.0	0.0	0.2	0.0
Customer deposits	45.8	18.3	6.4	5.5	2.4	2.8	0.8	3.6	5.0	1.0
o/w Repurchase agreements	0.1	0.0	0.1	0.0	0.0	0.0	0.0	0.0	0.0	0.0
Debt securities	47.1	0.0	6.2	17.2	13.3	8.1	0.2	0.9	1.3	0.0
o/w Covered bonds	1.3	0.0	0.0	0.0	0.0	0.1	0.3	0.5	0.3	0.0
Revaluation adjustments on portfolios hedged against interest rate risk	0.0	0.0	0.0	0.0	0.0	0.0	0.0	0.0	0.0	0.0
Subordinated debt	3.6	0.0	0.0	0.3	0.0	0.0	0.0	1.5	1.4	0.0
TOTAL	420.2	25.2	82.2	42.9	28.8	34.5	65.1	26.5	18.6	96.3

Less (n billions of euros)         Total         Demand         1month         3 months         6 months         1year to to 1year         2 years 2 years         Oue to 5 years         Oue to 5 years         Oue to 5 years           Due to central banks         0.0         0 <td< th=""><th>Undated 24.6 0.0 0.0 0.0 0.0 0.0 0.0 0.0</th></td<>	Undated 24.6 0.0 0.0 0.0 0.0 0.0 0.0 0.0
Other financial liabilities held for trading purposes - excluding trading derivatives         126.1         17.0         51.8         17.4         2.9         4.8         1.6         2.5         3.5           o/w Repurchase agreements         87.6         17.0         51.2         17.4         1.7         0.3         0.0         0.0         0.1           Secured debt         0.0	0.0 0.0 0.0 0.0 0.0 0.0
for trading purposes - excluding trading derivatives         126.1         17.0         51.8         17.4         2.9         4.8         1.6         2.5         3.5           o/w Repurchase agreements         87.6         17.0         51.2         17.4         1.7         0.3         0.0         0.0         0.1           Secured debt         0.0 <td>0.0 0.0 0.0 0.0 0.0 0.0</td>	0.0 0.0 0.0 0.0 0.0 0.0
Secured debt         0.0 <t< td=""><td>0.0 0.0 0.0 0.0</td></t<>	0.0 0.0 0.0 0.0
Unsecured debt         0.0	0.0 0.0 0.0
Financial liabilities at fair value through profit or loss       25.3       0.0       1.1       1.8       2.5       3.1       5.0       9.3       2.5         o/w Repurchase agreements       0.0 <th< td=""><td>0.0</td></th<>	0.0
through profit or loss       25.3       0.0       1.1       1.8       2.5       3.1       5.0       9.3       2.5         o/w Repurchase agreements       0.0       <	0.0
Secured debt         0.0 <t< td=""><td></td></t<>	
Unsecured debt         24.9         0.0         1.0         1.8         2.5         3.1         4.9         9.3         2.4           Trading derivatives         51.9         0.0         0	0.0
Trading derivatives         51.9         0.0	
Hedging derivatives         0.3         0.0	0.0
Amounts due to credit institutions         136.3         9.4         20.8         6.2         9.4         13.9         62.9         12.3         1.4           o/w Repurchase agreements         6.0         0.0         3.1         1.7         1.2         0.0         0.0         0.0	51.9
institutions         136.3         9.4         20.8         6.2         9.4         13.9         62.9         12.3         1.4           o/w Repurchase agreements         6.0         0.0         3.1         1.7         1.2         0.0         0.0         0.0         0.0	0.3
	0.0
Customer deposits 354 207 59 36 11 09 01 03 14	0.0
	1.3
o/w Repurchase agreements 0.8 0.6 0.0 0.2 0.0 0.0 0.0 0.0 0.0 0.0	0.0
Debt securities         38.8         0.0         5.9         12.4         9.7         8.7         0.3         0.8         1.0	0.0
o/w Covered bonds 1.4 0.0 0.0 0.3 0.0 0.0 0.3 0.5 0.3	0.0
Revaluation adjustments         on portfolios hedged against         interest rate risk       0.1       0.0       0.0       0.0       0.0       0.0       0.0       0.0	0.1
Subordinated debt         4.4         0.0         0.0         0.0         0.0         1.1         0.4         1.4         1.4	0.1
TOTAL         418.6         47.0         85.5         41.4         25.5         32.6         70.3         26.6         11.3	78.3

-----

## 3.2.9 Non-compliance risk

For a definition of non-compliance risk, refer to section [3.2.3.7] Risk typology.

## 3.2.9.1 Organization of the compliance function

The Compliance Department is responsible for managing non-compliance risk, performing second-level controls, and contributes to the organisations of the first-level permanent control framework. It also includes supervision of IT risk and business continuity, as well as protection of personal data. Its scope of action encompasses Natixis and its subsidiaries and branches in France and abroad, thanks to its functional structure.

#### 2022 KEY EVENTS

#### Alignment with Groupe BPCE

2022 was marked by the strengthening of Groupe BPCE's oversight of Natixis, particularly with regard to compliance, permanent control coordination and security. Joint work with the Group Compliance Department (GCD) and Groupe BPCE's Permanent Control Coordination Department has increased the convergence of non-compliance risk mapping and internal control methodologies, and has enhanced consistency between tools, procedures and operating methods.

At the same time, Natixis' Compliance Department strengthened its supervision of the Corporate & Investment Banking and Asset & Wealth Management business lines, grouped within Groupe BPCE's Global Financial Services division. In the Asset & Wealth Management scope, this significant strengthening of Natixis' supervision resulted in the increasing integration of Natixis Investment Managers' compliance into the work of Natixis' compliance function and internal mobility.

## Strengthening of compliance framework

Several compliance frameworks were also further strengthened in 2022, particularly in terms of financial security (see section [3.2.9.4]), transaction monitoring and reporting, algorithmic trading and market infrastructures, whistleblowing, regulatory monitoring, and monitoring of interactions with regulators. The Compliance Department was also heavily involved in implementing regulations relating to sustainable finance.

#### Responsibilities

The Compliance Department advises and assists all Natixis employees on how to prevent non-compliance risks when performing their duties in the various business lines. It positions itself as a key player in the operational implementation of the principles set out in the Natixis Code of Conduct which, with respect to compliance, are included in Natixis' compliance policies and procedures.

The scope of the compliance function covers non-financial risks and, in particular, the legislative and regulatory provisions specific to banking and financial activities, as well as professional standards aimed at preventing any risk of non-compliance. It includes the compliance of the products or services provided, the integrity of the markets, financial security and the prevention of fraud, the supervision of technological risks and the processing of personal data.

In this context, the Compliance Department participates in the implementation of standards, policies and procedures and issues opinions, in particular for the management of new activities, new products or new organizations by ensuring their compliance with the applicable texts.

The Compliance Department also monitors regulations and carries out training and awareness-raising actions on the numerous regulatory changes, particularly concerning the fight against money laundering and the financing of terrorism, corruption and information security.

The Compliance Department coordinates first-level permanent controls of non-compliance risks. In addition, it sets up and implements second-level permanent controls to ensure that procedures are applied within the business lines and that non-compliance risks are managed, as part of a risk-based approach (see 3.2.1 Organization of Natixis internal control framework). To this end, Compliance maps non-compliance risks. Lastly, it ensures that any dysfunctions noted by the business lines concerned are corrected.

#### Governance

As defined in the French Ministerial Order of November 3, 2014, the Compliance Department verifies compliance independently of the operational departments (see section [3.2.1]). It reports to the General Counsel in charge of compliance, legal, sustainability, governance & regulatory affairs of Natixis, an Executive director and member of the Senior Management Committee, who is responsible for permanent control declared to the ACPR (French Prudential Supervisory Authority).

The Compliance Department reports to the members of Natixis' Senior Management Committee and the Board of Directors (Risk Committee) on the main risks detected, and on the implementation and effectiveness of the measures to address these risks. It participates in the preparation of various reports for the regulators.

The compliance function applies the operating and reporting principles of Groupe BPCE.

The operating rules of the Compliance Department are set out in a charter approved by Natixis' Senior Management Committee. This charter constitutes the minimum framework to be applied by the entire sector.

#### Global oversight

Natixis organizes its control functions on a global basis in order to ensure that the internal control framework is consistent throughout the Company. This organization aims to ensure compliance with the principle of strict independence between, on the one hand, the operational and functional units responsible for initiating and validating transactions, and, on the other hand, the units that control them.

The Natixis Compliance Department provides guidance, leadership and oversight to the compliance managers of the entities as part of its operations. This role is carried out through hierarchical reporting to Natixis, the parent company, and direct links to the branches and subsidiaries.

The compliance function is deployed across all Natixis entities, whether or not the activities or entities are regulated, provided that the entities concerned are under sole or joint control.

At least one Compliance Officer is appointed for each country in which Natixis operates.

#### Tools

The Compliance Department is equipped with a set of tools to cover all the areas within its remit, namely:

- operational surveillance tools used in conjunction with KYC tools to detect money laundering and internal fraud and prevent terrorist financing;
- systems allowing the comparison of data to control client databases and filter transactions in terms of compliance with international financial sanctions and embargoes;
- tools to track sensitive transactions, keep insider lists, manage conflicts of interest and detect instances of market abuse;
- tools to ensure all permanent second level controls incumbent on the compliance function; and
- tools for missions defined by compliance frameworks, namely whistleblower case management, relations with regulators and incident reporting.

#### 3.2.9.2 Professional ethics

#### Conflicts of interest

In the course of its business, Natixis may be confronted with situations where the interests of one of its clients could conflict with those of another client or with those of Natixis or one of its employees. Natixis has policies to prevent, detect and manage conflicts of interest.

Conflicts of interest are prevented by:

- using risk maps to identify situations posing a risk of conflict of interest;
- setting up and monitoring information barriers;
- checking compensation policies;
- being compliant with the rules of good conduct applicable to Natixis employees; and
- employee training.

Conflict of interest is managed through:

- compliance with the conflict of interest prevention framework;
- cooperation among the business lines, Compliance and Management in order to identify and manage conflicts of interest;
- close monitoring by Compliance with the help of a transactional conflict detection tool; and
- an escalation process for mediating unresolved conflicts of interest if needed.

Whenever the risk of compromising a client's interests becomes unavoidable in spite of the internal procedures in place, Natixis informs the client of the nature of the conflict of interest before taking action on the client's behalf. This allows the client to make an informed decision on whether to proceed with the transaction.

#### Circulation of information

Information barriers are put in place and reviewed each time the organizational structure changes in order to prevent the unwarranted circulation of confidential information. These barriers function as partitions between business lines and departments. They limit the circulation of information on a "need-to-know" basis, which means that information is transmitted only in the client's interest and only to employees who absolutely require the information to carry out their duties. These barriers may be organizational, physical or electronic and may be permanent or temporary. Natixis has set up permanent information barriers between its Asset Management activities and its other divisions.

Pursuant to regulations in force, the entry of sensitive transactions into a special tool that allows Compliance to rapidly identify issuers to be placed on the watchlist or on the prohibition list, as well as employees to be placed on the insider list.

#### Market integrity

In accordance with the requirements of the EU Regulation on market abuse, Natixis has set up a framework for detecting transactions likely to constitute market abuse. This framework is incorporated within its internal control framework. Alerts are processed and potential cases of market abuse are analyzed by a surveillance tool and dedicated teams. Transactions that could constitute market abuse are reported to the French Financial Markets Authority (AMF) or to local regulators, in accordance with the regulations in force.

#### Code of Conduct

Applicable to all Natixis employees, Natixis' Code of Conduct formalizes the general principles of conduct in force within the institution, and establishes guidelines for all employees regarding expected behavior when carrying out their duties and responsibilities.

In order to put the Code of Conduct into practice on a day-to-day basis, Natixis has established a compliance-led conduct framework. This framework includes dedicated global governance, Committees in each of the entities, including abroad, and a specific training program (see [3.2.3.3] Risk Culture).

# 3.2.9.3 Protection of clients and their interests

The protection of clients' interests is a core concern for Natixis that is reflected in the policies of every entity in France and abroad, as well as being included in its Code of Conduct. In all circumstances, employees are required to serve clients with diligence, loyalty, honesty and professionalism, and to offer financial products and services that are appropriate to clients' abilities and needs.

In this context, and in order to maintain a high level of client protection, Natixis establishes and maintains a body of procedures and carries out controls on this topic.

This resulted in the implementation of various systems used to manage KYC and other information, establish governance for products offered to clients and preserve their assets. Concerning the GDPR and the protection of clients' personal data, see section [3.2.9.6].

#### **Client information**

There is a client information procedure encompassing all the MiFID 2 obligations with respect to client onboarding, as well as the pre- and post-trade information due to clients based on their status as non-professional clients, professional clients or eligible counterparties as defined by regulations.

There is also a specific procedure for cost and expense information, and key information documents for packaged products to be provided to non-professional clients, thus ensuring Natixis' compliance with PRIIPS obligations.

#### Know Your Client (KYC)

Natixis implements policies and procedures so that the procedures for client onboarding are in line with the various regulatory requirements governing the prevention of money laundering and terrorist financing (AML-CTF) and compliance with embargoes and sanctions, the prevention of corruption (Sapin II) and the prevention of tax avoidance (FATCA, AIE, DAC6). The onboarding procedures are also designed to protect clients through compliance with MiFID, EMIR and the Dodd-Frank Act.

# Protection of client financial instruments and funds

When Natixis holds financial instruments or funds belonging to clients, it has a system of accounts and ledgers to preserve the ownership rights of said clients over their financial assets (account segregation).

Natixis does not use financial instruments belonging to its clients on its own behalf.

#### Product governance

MiFID 2 reinforced the principle of product governance, which aims to define and regularly review a target market for all financial instruments and insurance products sold by Natixis and to ensure that the product was sold to the intended target. This includes ensuring that the distribution strategy is consistent with, and appropriate for, the target market, and that it takes into account preferences in terms of sustainable finance. Product governance applies to all kinds of clients, regardless of their classification, and all products regardless of their level of complexity or trading venue.

Adapting product governance, especially the definition and validation of the target market, to operations is handled through dedicated Committees.

#### Handling of client complaints

This framework ensures that:

- clients receive transparent information on how their complaints are being handled;
- complaints are handled effectively; and
- corrective action is enforced to remedy any problems identified.

#### 3.2.9.4 Financial security

The Financial Security Department reports to the Compliance Department and manages the fight against money laundering and terrorist financing (AML/CTF), corruption and fraud prevention framework, and ensures that Natixis and its branches and subsidiaries comply with financial sanctions and embargoes.

#### 2022 KEY EVENTS

2022 was marked by the continuation of work to strengthen financial security frameworks:

- strengthening of the international sanction compliance framework, especially the mechanism for screening transactions and client databases, implemented in the context of the Ukraine conflict;
- review of the AML-CTF risk assessment methodology and sanctions by business line (Business Line Risk Assessment - BLRA);
- review of the KYC (Know Your Client) framework through the deployment of the new Digital Handbook Online (DHO), a tool that centralizes all global, regional and local KYC procedures as well as the review of the client risk scoring methodology (Client Risk Rating - CRR) from an LCB point of view and the country risk scoring methodology (Country Rating Methodology) from an LFT perspective;
- continuation of the deployment of the KYS (Know Your Supplier) project relating to the assessment of supplier risk in the last entities, in France and internationally, not yet fully covered by this system;
- ongoing work on the convergence of the financial security frameworks of the Asset Management entities and the Natixis M&A stores with the Natixis global system;
- deployment of a new anti-corruption e-learning course for all Natixis employees and the completion of face-to-face/remote training for employees exposed to AML-CTF, sanctions and corruption.

## Anti-money laundering and counter-terrorist financing

Natixis supplemented and enhanced its AML-CTF framework in 2022 by integrating the new requirements from laws and reports issued by French, European and international authorities and public bodies.

Thus, Natixis' AML-CTF framework comprises the following elements:

a system adapted to Natixis' structure and activities;

- in-depth and up-to-date information about the business relationship, both before onboarding and throughout the relationship;
- a risk-based approach allowing clients to be classified according to the money laundering and terrorist financing risks identified;
- a screening system for client databases and transactions that uses automated tools or requests;
- an oversight system using permanent and periodic controls;
- internal transmission of alerts and suspicious activity to the department authorized to report suspicious activity to the relevant financial intelligence units;
- a system for archiving and storing data relating to business relationships and transactions;
- an employee training and information system.

In addition, the criteria for AML-CTF referral to Natixis' financial security have been enhanced, as part of the strengthening of the supervision of crypto-assets. Accordingly, before a transaction or financing can be prepared, an opinion on cases that meet one or more criteria on the list of referral criteria must be provided by Natixis' Financial Security.

In terms of automated monitoring of transactions, a tool convergence project led in 2022 to the launch of a new global tool for monitoring AML-CTF transactions. Natixis continued work to strengthen its anti-terrorism financing framework, in particular by rolling out a terrorism financing risk assessment grid during client due diligence before and during relations and by developing an IT solution for analyzing flows on the basis of specific criteria. In addition, the geopolitical watch report is distributed internally, thereby keeping people informed of the latest developments in this area and providing them with guidelines on implementing appropriate vigilance measures and dedicated controls.

Lastly, in 2022, work was completed on Natixis' AML-CTF trade finance mechanism in response to ACPR recommendations.

## Compliance with financial sanctions and embargoes

Natixis has a framework of internal policies and procedures, screening tools, training and permanent supervision controls ensuring compliance with the financial sanction and embargo regulations to which it is subject.

The framework draws on measures for verifying client databases and screening transactions with a view to identifying, on an ongoing basis, any person or entity subject to financial sanctions, specifically account freezes or restricted access to bank financing. This makes it possible to freeze the accounts or transactions of Natixis clients as quickly as possible. It is also able to prevent any transactions linked to sectors, goods or technologies that are subject to restrictions or bans pursuant to embargo measures. Jurisdictions subject to embargo undergo constant supervision and heightened diligence as part of a prudent and restrictive approach.

Specific assistance and advice is provided to Natixis business lines and entities by experts dedicated to financial sanctions. In 2022, this framework made it possible to roll out the monitoring and implementation of the new measures taken against Russia and Belarus in response to the conflict in Ukraine, thanks to the action plan put in place. The Russia policy has been revised to incorporate the new rules concerning this country following the numerous updates of the European and American sanctions programs and Natixis' cautious approach. The tools have been updated to strengthen the monitoring and escalation of Russian cases. Alert peaks and reviews of client files were handled in coordination with the business lines concerned. Specific and additional monitoring and control measures were implemented to ensure the resilience of the compliance framework during the crisis period.

In addition, Natixis also strengthened this framework, notably with the implementation of new changes to its screening tools and lists, which have improved the alignment of the settings of these tools and the quality of the databases processed.

#### Prevention of corruption

In accordance with the requirements introduced by Article 17 of the law of December 9, 2016 on transparency, the fight against corruption and the modernization of the economy (known as the Sapin II law), and based on the recommendations and guides of the French Anti-Corruption Agency (AFA), Natixis has strengthened certain rules and procedures in its compliance framework to bring them up to the highest international standards in terms of preventing corruption.

Natixis' Chief Executive Officer is responsible for the corruption prevention program. The anti-corruption framework as a whole is managed and coordinated by a dedicated team within the Financial Security Department. It relies on a network of anti-corruption officers within all of Natixis' business lines, subsidiaries and branches, in France and abroad. Governance is ensured through dedicated Committees.

The anti-corruption framework includes:

- a regularly updated corruption risk map;
- standards and procedures. This includes a policy dedicated to the prevention and detection of corruption, communicated to all employees, as well as internal regulations incorporating the rules in this area and illustrations of the behaviors to be prohibited, resulting from the mapping exercise of corruption risk. The various high-risk situations are also managed through dedicated procedures, such as the procedures for preventing and managing conflict-of-interest situations, conducting anti-corruption due diligence when initiating business relationships with third parties (including clients, intermediaries and suppliers) and prior to forming partnerships or carrying out merger and acquisition transactions, and supervising recruitment. High-risk practices, including giving/accepting gifts or invitations, sponsorship initiatives, sponsoring, donations and third-party compensation, are also governed by specific procedures;
- a control framework. The corruption aspects are fully incorporated within the existing permanent control framework, particularly through specific controls covering high-risk situations and practices and they are included in accounting procedures and controls;
- a whistleblowing system. The corruption prevention program is based on Natixis' whistleblowing system. Natixis employees can use the whistleblowing system to report any facts or events they encounter that may indicate corruption or influence peddling;
- a training system. To ensure that these rules and procedures are disseminated and adopted, compulsory e-learning training has been rolled out for all employees and specific training sessions have been held for the members of Natixis' Senior Management Committee and employees who are most likely to be exposed to corruption risk.

In addition to the French regulations that apply to all Natixis entities, Natixis ensures strict compliance with the local regulations applicable to its foreign operations, such as the UK Bribery Act and the US Foreign Corrupt Practices Act.

The main rules and procedures of the corruption prevention program are reflected in the Natixis anti-corruption policy, available on the website *https://natixis.groupebpce.com/articles/fight-against-corruption/.* 

#### The fight against fraud

Natixis has a system for combating increasingly sophisticated fraud based on four fundamental pillars: prevention, detection, investigation and corrective action.

This global system is managed and coordinated by a dedicated central compliance unit which coordinates a network of anti-fraud correspondents in Natixis' subsidiaries and branches. A Fraud Oversight Committee was also set up in 2022. It is chaired by the General Counsel in charge of compliance, legal, sustainability, governance & regulatory affairs of Natixis and is responsible for reporting changes in the anti-fraud framework and the fraud risk management framework and to recommend and then monitor the implementation of plans to strengthen anti-fraud controls, both internal and external.

## 3.2.9.5 IT risk

In application of the directives of the European Banking Authority and the order of February 25, 2021 on IT risk, Natixis has strengthened its IT risk management framework. In particular, Natixis has set up two lines of defense, the proper coordination of which is guaranteed by the holding of a regular, global operational Committee Meeting to manage technological risks. The IT teams and correspondents within the business lines constitute the first level. The Global Technology Risks Management (G-TRM) department, which reports to Natixis' Compliance Department and is part of Groupe BPCE's security division, provides the second line of defense for Natixis, its branches and subsidiaries in France and abroad.

#### Information Systems Security

The G-TRM Department assesses the risks related to the information system. It employs a method which identifies, in terms of operational risk, the risk situations of concern to the business lines and their potentially vulnerable IT assets. Risk assessments may be conducted during the annual review or may be completed as part of work done to support another project. The business line projects monitored by G-TRM generally give rise to the expression of specific requirements in order to better manage risks.

In light of these risks, the G-TRM Department implements an annual second-level permanent control plan covering all areas of IT system security. Particular attention is paid to checks on access rights and intrusion tests on information assets exposed on the Internet.

The risk-based approach also helped to establish the Group's 2021-2024 strategic plan. This program aims to bring the level of maturity of the current system to that of the best market standards, to broaden our risk-based approach, to significantly strengthen the industrialization of the cybersecurity model, and to improve Natixis' ability to cope with a major cyber disaster and continue to protect our data.

Natixis applies the IT risk management policies and methods defined by the Groupe BPCE Security division and consolidates the management of IT risks in the Groupe BPCE tool. The Head of G-TRM is a permanent member of Groupe BPCE's IT Security Executive Committee.

#### **Business continuity**

Natixis' business continuity framework combines incident management based on their consequences (unavailability of the IT system, sites, or critical skills or suppliers) with emergency measures specific to local scenarios (Seine flood, cyberattack, etc.).

Natixis now has a large inventory of laptops that enables it to respond appropriately in the event of a slow-moving crisis (Seine flood, strikes, etc.). This enabled it to effectively manage the COVID-19 crisis by relying heavily and securely on remote working.

Natixis regularly tests this entire framework using first- and second-level controls, crisis management exercises and backup solution tests. In this context, Natixis carries out a multi-year test plan of its resilience capacities in the event of cyber-attacks.

Natixis applies Groupe BPCE's business continuity methods and standards and is integrated into the business continuity function managed by Groupe BPCE's Business Continuity.

#### Control of IT processes

Natixis has extended its technological risk management framework to include risks related to IT processes (IT governance and strategy, IT production, IT system development management).

The G-TRM Department has modified its risk mapping accordingly and has drawn up operational policies aimed at controlling all these risks.

These policies are now the responsibility of BPCE through the Group Security Department. Their deployment, having taken place in 2021 for all entities backed by the Natixis cross-functional information system, the first second-level control plan made it possible to verify their proper application.

#### 3.2.9.6 Personal data protection

Reporting to the Compliance Director, the Natixis Data Protection Officer (DPO) leads a community of "Data Privacy Liaisons" (DPLs) spread across the Group, all Natixis entities and business lines.

This unit aims to ensure that Natixis complies with all regulations relating to the protection of personal data in the countries in which it operates and, more specifically, to ensure compliance with the European Regulation on the protection of personal data (GDPR). The Natixis "Data Privacy" Committee was integrated into the related system at Groupe BPCE in fiscal year 2022, which monitors the activity of the sector and manages the residual compliance actions.

Natixis has a personal data register and procedures for key processes, such as handling data leaks, processing requests by individuals to exercise their rights, dealing with referrals to the authorities, updating and annually reviewing the register, carrying out the first and second-level control plan, managing training needs, conducting the regulatory watch and ensuring Privacy by Design/Default in projects.

## 3.2.10 Legal risks

Like many banking groups, Natixis and its consolidated subsidiaries are subject to legal and tax proceedings and may be investigated by regulatory authorities.

As assessed as of December 31, 2022, the financial consequences of these proceedings deemed likely to have, or which have in the recent past had, a material impact on the financial position of Natixis and/or Natixis and its consolidated subsidiaries as a whole, or on their profitability or their business, have been included in Natixis' consolidated financial statements.

The most significant legal and arbitration proceedings are described below. Their inclusion in the list does not indicate that they will necessarily have an impact on Natixis and/or its consolidated subsidiaries. The other proceedings, including those related to tax, are deemed unlikely to have a material impact on Natixis' financial position or profitability and/or that of Natixis and its consolidated subsidiaries as a whole, or have not reached a stage where it can be determined whether they will have such an impact.

# 3.2.10.1 Legal and arbitration proceedings

#### Madoff fraud

The outstanding Madoff amount is estimated at €339.7 million in exchange value at December 31, 2022, fully provisioned at that date, compared to €346.8 million at June 30, 2022. The effective impact of this exposure will depend on both the extent of recovery of down invested for Natixis and the outcome of the measures taken by the bank, notably in terms of legal proceedings. Furthermore, in 2011 a dispute emerged over the application of the insurance policy for professional liability in this case, which had been taken out with successive insurers for a total amount of €123 million. In November 2016, the Paris Court of Appeal vindicated the Commercial Court's prior ruling that primary insurers were liable to cover the losses incurred by Natixis due to the Madoff fraud, up to the amount for which the bank was insured. On September 19, 2018, the Court of Cassation subsequently annulled the judgment under appeal and referred the case back to the Paris Court of Appeal with a differently constituted bench. On September 24, 2019, the Court ruled against Natixis, overturning the ruling by the Commercial Court of Paris. Natixis filed an appeal with the Court of Cassation in December 2019. The Court of Cassation dismissed the appeal on November 4, 2021, so that the judgment of the Paris Court of Appeals of September 24, 2019, unfavorable to Natixis, became final and irrevocable.

Irving H. Picard, the court-appointed trustee for Bernard L. Madoff Investment Securities LLC (BMIS), submitted a restitution claim concerning the liquidation of amounts received prior to the discovery of the fraud through a complaint filed with the United States Bankruptcy Court for the Southern District of New York against several banking institutions, including a US\$400 million claim against Natixis. Natixis denies the allegations made against it and has taken the necessary steps to defend its position and protect its rights. Natixis has launched appeals, including a motion to dismiss the case on a preliminary basis, or prior to any ruling on the merits, and a motion to withdraw the reference to transfer certain matters to the United States District Court. These proceedings have been subject to numerous rulings and appeals and are still ongoing. A November 2016 ruling by the bankruptcy court dismissed a number of restitution claims initiated by the trustee on the grounds of extraterritoriality. In September 2017, the Second Circuit Court granted the BMIS liquidator and the defendants the right to appeal the bankruptcy court's ruling on the grounds of extraterritoriality directly through the Second Circuit, thereby avoiding the need to file an intermediary appeal with the district court. In February 2019, the Court of Appeals for the Second Circuit overturned the bankruptcy

court's extraterritoriality ruling. In August 2019, Natixis joined the group of defendants that filed a request for permission to appeal the Second Circuit Court's ruling before the Supreme Court. In June 2020, the Supreme Court refused to hear the case. On August 30, 2021, the court of the Second Circuit clarified the concept of "good faith" by deciding (i) that it is determined according to the standard of "inquiry notice" which is less favorable to the defendants, and (ii) that the burden of proof lies not with the liquidator of BMIS but with the defendants. These preliminary points having now been decided, the proceedings are continuing on the merits. The BMIS liquidator has initiated proceedings to split into two separate actions the claim for restitution brought initially against Natixis, one against Natixis S.A. (initial action amended to include only the buybacks of Fairfield Sentry shares) and the other. against Natixis Financial Products LLC (new action to be brought relating to the buyback of Groupement Financier shares). These initiatives are ongoing.

Furthermore, the liquidators of Fairfield Sentry Limited and Fairfield Sigma Limited have initiated a large number of proceedings against investors having previously received payments from these funds for redemptions of shares (over 200 proceedings have been filed in New York). Some Natixis entities have been named as defendants in some of these proceedings. Natixis deems these proceedings to be entirely unfounded and is vigorously defending its position. These proceedings have been suspended for several years, and in October 2016 the bankruptcy court authorized the liquidators to modify their initial claim. The defendants filed joint responses in May and June 2017. In August 2018, the bankruptcy court ruled on a motion to dismiss filed by the defendants (requesting that the case be dismissed on a preliminary basis and prior to any ruling on the merits). The judge only gave a ruling on one of the merits (that of personal jurisdiction), having found that the latter was missing from the claim made against the defendants. In December 2018, the judge ruled on the motion to dismiss, rejecting the liquidators' common law claims (unjust enrichment, money had and received, mistaken payment and constructive trust) as well as contractual claims. However, it overturned the motion to dismiss in respect of claims founded on British Virgin Islands' law, while reserving the right to file a plea for the application of Section 546(e) safe harbor provision. In May 2019, the liquidators appealed the bankruptcy court's ruling before the District Court. The defendants, including Natixis, submitted on March 9, 2020 a motion to dismiss this appeal and renewed this initial motion on March 16, 2020. The bankruptcy court asked the defendants to limit the motion to dismiss to arguments that can lead to the dismissal of all the actions of the liquidators (as per Section 546(e) of the safe harbor provision or impropriety of the initial petition). In December 2020, the bankruptcy court dismissed the action brought under the law of the British Virgin Islands, considering that the defendants, including Natixis, are covered by Section 546(e) safe harbor. In August 2022, the District Court upheld the bankruptcy court's decision dismissing the actions of the liquidators against all defendants, including Natixis. The liquidators appealed this decision to the Second Circuit. The case is ongoing.

#### Criminal complaint coordinated by ADAM

In March 2009, the Paris public prosecutor's office (Parquet de Paris) launched a preliminary investigation into a complaint filed by Natixis minority shareholders and coordinated by the Association de Défense des Actionnaires Minoritaires (ADAM – Association for the Defense of Minority shareholders). As the plaintiffs have initiated civil proceedings, a judicial investigation opened in 2010. On February 14, 2017, Natixis came under investigation for false and misleading information on account of two messages sent in the second half of 2007, at the beginning of the subprime crisis.

After judicial investigation, a committal for trial was ordered on June 28, 2019.

The committal concerns only one of the messages, disseminated on November 25, 2007, explaining the risks to which Natixis was exposed at the time as a result of the subprime crisis. The second message was dismissed.

The Paris Criminal Court, in a judgment handed down on June 24, 2021, condemned Natixis, deeming insufficient the information provided by said press release of November 25, 2007, and more specifically the risks to which the bank was exposed at the time due to the subprime crisis.

It imposed a fine of €7.5 million. The civil parties were awarded total compensation of around €2 million. Natixis, which considers that it has not committed any offense, appealed against this judgment, as the Paris Criminal Court did not take into account the arguments presented at the hearing.

#### Securitization in the United States

Since 2012, five separate legal proceedings regarding residential mortgage-backed security (RMBS) transactions executed between 2001 and mid-2007 have been initiated against Natixis Real Estate Holdings LLC before the New York Supreme Court.

Two of these five proceedings relate to accusations of fraud. One was dismissed in 2015 as time-barred. Some of the claims relating to the second case were also dismissed as time-barred and, in 2018, Natixis settled the outstanding claims before the court issued a final ruling on the merits of the case.

Three of these five proceedings have been brought against Natixis, purportedly on behalf of certificate holders, alleging that Natixis failed to repurchase defective mortgages from certain securitization transactions. Two of them were dismissed as time-barred, and the plaintiffs' appeals were also dismissed. As for the only action currently in progress, which involves a claim of approximately US\$820 million, Natixis believes that the claims against it are unfounded for a number of reasons. In particular because the actions against it are time-barred and because the plaintiffs do not have standing to act.

#### EDA – Selcodis

Through two complaints filed on November 20, 2013, Selcodis, on the one hand, and EDA, on the other, brought joint claims before the Commercial Court of Paris against Natixis and two other banking institutions for unlawful agreement, alleging that such actions led to the refusal to grant a guarantee to EDA and to the termination of various loans.

Under this lawsuit, Selcodis is claiming compensation for the losses purportedly suffered as a result of the court-ordered liquidation of its subsidiary EDA, and is requesting that the defendants be ordered to pay damages and interest, which it assesses to be  $\leq$ 32 million. For its part, EDA is requesting that the defendants be ordered to bear the asset shortfall in its entirety, with its amount being calculated by the court-appointed receiver.

Natixis considers all of these claims to be unfounded.

On December 6, 2018, after consolidating these claims, the Commercial Court of Paris found them to have expired and deemed them closed. The plaintiffs filed an appeal against this ruling in January 2019.

The judgment was delivered on June 22, 2020. The Court of Appeal dismissed the claim that the proceedings were time-barred. It was decided not to appeal to the Court of Cassation.

The resumption of proceedings took place in March 2021 to resume the action on the merits. The case is ongoing.

#### Formula funds

Following an inspection by the AMF in February 2015 with regard to Natixis Asset Management's (now Natixis IM International) compliance with its professional obligations, particularly the management of its formula funds, the AMF's Enforcement Committee delivered its decision on July 25, 2017, issuing a warning and a fine of €35 million. The Enforcement Committee found a number of failings concerning the redemption fees charged to funds and structuring margins.

Natixis IM International filed an appeal against this ruling with the French Council of State. In its decision of November 6, 2019, the French Council of State overturned the Enforcement Committee's decision, reducing the fine to  $\notin$ 20 million. It let the warning stand.

In addition, UFC-QUE CHOISIR, in its capacity as a consumer rights non-profit, brought claims before the Paris District Court on March 5, 2018 against the Asset Management company to obtain compensation for the financial losses suffered by the holders of the formula funds in question. The case is ongoing.

#### SFF/Contango Trading S.A.

In December 2015, the South African Strategic Fuel Fund (SFF) entered into agreements to sell certain oil reserves to several international oil traders. Contango Trading S.A. (a Natixis subsidiary) provided financing for the deal.

In March 2018, SFF filed a lawsuit before the South African Supreme Court (Western Cape division, Cape Town), primarily against Natixis and Contango Trading S.A., with a view to having the agreements invalidated, declared null and void, and to obtain fair and equitable compensation.

A judgment was delivered on November 20, 2020 declaring the nullity of the transactions and granting Contango Trading S.A. restitution and reparations in the amount of US\$208,702,648. On December 22, 2020, the judge authorized SFF and Vitol to appeal this judgment and at the same time SFF paid Contango Trading S.A. the sum of US\$123,865,600 in execution of the uncontested part of the judgment. This judgment was partially appealed. On March 11, 2021, Contango Trading S.A. decided to file a tort action in order to preserve its rights and avoid the statute of limitations on the tort claim. On April 13, 2022, the Court of Appeal rejected SFF's claims and upheld the judgment rendered at first instance. On May 9, 2022, SFF requested leave to appeal to the Constitutional Court. By judgment of January 17, 2023, the Constitutional Court rejected SFF's claim for authorization.

#### Lucchini Spa

In March 2018, Natixis S.A. was summoned, jointly and severally with other banks, by Lucchini Spa (under extraordinary administration) to appear before the Court of Milan, with Lucchini Spa's receiver alleging improprieties in the implementation of the loan restructuring agreement granted to Lucchini Spa.

In its decision on July 21, 2020, the Court of Milan dismissed all Lucchini Spa's claims and sentenced it to pay cost of proceedings for a total amount of  $\leq 1.2$  million, of which  $\leq 174,000$  for each bank or group of banks.

Lucchini Spa appealed against the judgment. According to the decision of December 28, 2022, the Milan Court of Appeal rejected Lucchini Spa's claim and ordered a set off on the costs of the proceedings between the parties. An appeal is still possible.

#### Competition Authority / Natixis

On October 9, 2015, a company operating in the meal voucher industry lodged a complaint with the Competition Authority (Autorité de la Concurrence) to contest industry practices with respect to the issue and acceptance of meal vouchers.

In its decision of December 17, 2019, the Competition Authority ruled that Natixis Intertitres had participated in a practice covering the exchange of information and a practice designed to keep new entrants out of the meal voucher market.

Natixis Intertitres was fined in its own right, along with two other fines totaling €78,962,000, jointly and severally with Natixis.

Natixis has appealed this decision and believes it has serious arguments in its defense with which to challenge it.

#### Bucephalus Capital Limited/Darius Capital Conseil

On June 7, 2019, Bucephalus Capital Limited (a company governed by English law) brought an action against Darius Capital Partners (a company governed by French law and renamed Darius Capital Conseil, a 70% held subsidiary of Natixis Investment Managers), jointly and severally with others, before the Paris Commercial Court, to contest the breach of various contractual obligations, particularly with respect to a framework agreement dated September 5, 2013 setting out their contractual relations and various subsequent agreements. Bucephalus Capital Limited claims a total of €178,487,500.

During proceedings, Bucephalus Capital Limited increased the amount of its claims and now seeks payment of  $\notin$ 418,492,588 or, in the alternative,  $\notin$ 320,645,136, in addition to  $\notin$ 100,000 under Article 700 of the French Code of Civil Procedure.

Darius Capital Conseil consider these claims to be unfounded. The case is ongoing.

#### European Government Bonds Antitrust Litigation

At the end of December 2019, Natixis was added as a defendant in a class action brought to the US District Court, SD New York, on allegations of violations in the market for European Government Bonds (EGBs) between January 1, 2007 and December 31, 2012. The class action was initially brought against several identified banks and banks of unknown identity ("John Doe") in March 2019.

Natixis, like the other defendants in this case, requested the dismissal of the action on a preliminary basis and before any decision on the merits on multiple grounds, a request which was denied at this stage.

Natixis intends to continue to defend itself vigorously, both on the merits and procedurally, against these allegations that it considers unfounded.

#### European Government Bonds - Cartel Decision

On May 20, 2021, the European Commission issued an infringement decision against Natixis and found that it had breached EU competition rules by participating in a cartel on the primary and secondary European Government Bonds market in 2008-2009.

As Natixis left the cartel more than five years before the Commission began its investigation, it benefited from the limitation period. No fines were thus imposed on Natixis.

On July 30, 2021, Natixis filed a request with the General Court of the European Union to set aside the Commission's decision. The appeal is based, in particular, on the argument that the Commission is only entitled to issue a decision on infringement if it can demonstrate a "legitimate interest" in doing so, and on the argument of infringement of Natixis' rights of defense.

## H2O carriers collective "Collectif porteurs H2O"

At the end of October 2021, a non-profit organization called "Collectif porteurs H20" and 85 natural persons and legal entities claiming to have invested in seven UCITS managed by the UK H20 AM LLP entity and the French H20 AM Europe entity, between 2015 and 2021 (hereinafter the "Funds"), brought proceedings against the Luxembourg entity Natixis Investment Managers S.A. before the President of the Paris Commercial Court, alongside the main players in the funds (managers, statutory auditor, custodian), as part of a summary action. This was not an action for damages, but a procedure aimed at obtaining the appointment of an expert and the production of evidence relating to the management of the Funds.

By decision of June 8, 2022, the President of the Paris Commercial Court exonerated Natixis Investment Managers S.A. (Luxembourg) and thus rejected all of the claims filed against it. This case has not been appealed.

#### ACPR/Natixis Interépargne

Natixis Interépargne was subject to a reprimand and a financial penalty of  $\in$ 3 million in a decision of the Sanctions Commission of the French Prudential Supervisory Authority (ACPR) on May 30, 2022, on the application of the law of June 13, 2014 on dormant bank accounts and dormant life insurance policies, which came into force on January 1, 2016 (known as the "Eckert Law"). The file is closed.

## 3.2.10.2 Tax proceedings

Natixis is subject to verifications of its accounts relating to prior years. The points proposed for reassessment for which Natixis does not agree are disputed with reasons.

## 3.2.10.3 Situation of dependency

Natixis is not dependent on any patent or license, or on any industrial, commercial or financial supply contract.

## 3.2.11 Other risks

## 3.2.11.1 Strategic risk

Strategic risks are defined as:

- the risk inherent to the strategy chosen; or
- resulting from Natixis' inability to implement its strategy.

Strategy risks are monitored by the Board of Directors, supported by its Strategic Committee, which examines the strategies guiding Natixis' activities at least once a year. The Board of Directors also approves strategic investment projects and any transactions, particularly acquisitions and disposals, that are likely to significantly affect Natixis' results, the structure of its balance sheet or its risk profile.

Senior Management is in charge of defining and steering Natixis' strategy, with assistance from the Senior Management Committee.

The membership of these various bodies is presented in Chapter [2] of this document. The Internal Rules of the Board of Directors, including the procedure for calling meetings, can be found in Chapter [2] paragraph [2.2.1.2].

## 3.2.11.2 Climate risks

Pursuant to Article 173 of the energy transition act, as of the 2016 fiscal year Natixis is required to report on the risks linked to climate change and on its low-carbon strategy.

The identification and management of risks linked to social and climate change are detailed in Chapter [7] of this universal registration document.

## 3.2.11.3 Environmental and social risks

The identification and management of environmental and social risks are detailed in Chapter [7] of this universal registration document.

# 3.3 Basel 3 Pillar III disclosures

# Regulatory framework for the Pillar III report

The report on Pillar III is prepared in accordance with the European Regulation (CRR II) No. 2019/876, in particular according to Articles 431 to 455 of the regulation, which detail the information to be published by institutions under Pillar III. The CRR II-CRD V legislative package was adopted on May 20, 2019 by the European Parliament and entered into force on June 28, 2021. The information to be provided under Pillar III has also been prepared in accordance with Implementing Regulation (EU) No. 2021/637 of the European Commission of March 15, 2021.

## Policy, validation and approval

Throughout the fiscal year ended December 31, 2022, and to date, Natixis has implemented a framework for controls and disclosure procedures to ensure the completeness and accuracy of the information provided in Natixis' Pillar III.

## 3.3.1 Capital management and capital adequacy

Regulation (EU) No. 2019/876 of the European Parliament and of the Council (Capital Requirements Regulation II known as "CRR II") requires reporting institutions to publish quantitative and qualitative information about their activities.

Natixis' risk management framework and level of risk exposure are described in this chapter, in Section [3.2] "Risk management" of this universal registration document.

### 3.3.1.1 Regulatory framework

Since January 1, 2014, the Capital Requirements Directive (CRD) IV and the Capital Requirements Regulation (CRR) have applied Basel 3 regulations in Europe.

As under Basel 2, the Basel 3 regulatory provisions are divided into three pillars:

- Pillar I: a set of rules defining the measurement of risks and capital based on various possible methodologies and minimum observable requirements;
- Pillar II: framework governing the role of the supervisory authorities. For each supervised institution, the competent authorities may define additional capital requirements according to the risk exposure, and internal governance and steering frameworks;
- Pillar III: requires institutions to disclose a large number of items highlighting the level of risks incurred, capital adequacy and the adequacy of their management.

The CRR/CRD IV package aims to strengthen the financial soundness of banking institutions, notably by proposing:

- a stricter definition of the capital items eligible to meet regulatory capital requirements;
- reinforced regulatory capital requirements, in particular for counterparty risk on derivatives;
- higher ratios to observe, specifically regarding CET1 capital and capital buffers:
- a capital conservation buffer, which represents 2.5% of total weighted risk exposures,

- a countercyclical capital buffer, i.e. the average of the countercyclical capital buffer of each country in which Natixis holds risk exposures, weighted by the amount of said exposures. The rate applied in France has been zero since the second quarter of 2020, Since the second half of 2022 and especially in 2023, the national macroprudential authorities in many countries have increased their countercyclical buffer rate. In France, the High Council for Financial Stability (HCSF) decided to raise the rate to 0.5% as from 7 April 2023 and then to 1% as from 2 January 2024.
- buffer for systemically important institutions: additional requirement for large institutions (G-SIBs/O-SIB), it aims to reduce their risk of bankruptcy. Natixis is not subject to this buffer,
- systemic risk buffer: its objective is to limit long-term non-cyclical systemic or macroprudential risks. It can be applied to all of the institution's exposures or to sectoral exposures. It is currently at 0%;
- in addition, other mechanisms have been introduced, including mechanisms to limit dividend payouts, interest on Additional Tier One (AT1) subordinated debt and variable compensation (Maximum Distributable Amount, or MDA).

Since November 2014, the supervision of major European banks has been exercised directly by the ECB. Based on the SREP process (or Supervisory Review and Evaluation Process) of Pillar II, the ECB sets for each institution the level of ratio to comply with in addition to the minimum requirements of the prudential regulations (applicable to all institutions supervised in a uniform manner): each subject institution is thus assigned an additional solvency requirement to be complied with (referred to as "P2R" or Pillar 2 Requirement) as well as a recommended additional requirement ("P2G" or Pillar 2 Guidance).

As of March 1, 2022, under the SREP process, Natixis must comply with a CET1 capital ratio of 8.50%, of which 2.5% under the capital conservation buffer of 1.41% under Pillar II (excluding P2G) and 0.04% for the countercyclical capital buffer; the latter, recalculated quarterly, is increased to 0.09% as of December 31, 2022.

## 3.3.1.2 Prudential consolidation scope

In accordance with Article 18 of the CRR, the prudential consolidation scope is established based on the following principles:

Fully consolidated entities or entities accounted for using the equity method in the statutory scope (see universal registration document 2022 – Note [16] in Chapter [5] "Consolidated financial statements and notes") are included in the scope of consolidation.

The Versailles conduit is accounted for as an associate in the prudential scope.

As part of the work on step-in risk, Natixis has not identified any structured entities or additional entities to be included in the prudential consolidation scope at December 31, 2022.

In agreement with the supervisor, Natixis uses the exemptions mentioned in Articles 7 and 8 of the CRR for its subsidiaries with credit institution status, located in France and for the parent company (Natixis S.A.). This exemption makes it possible to exempt the entities concerned from compliance with the prudential CRR requirements on an individual basis.

Restrictions on transfers or redemptions within the Group are presented in Note [3.3.2] to Chapter [5] "Consolidated financial statements".

## Differences between accounting and regulatory scopes of consolidation and the mapping of financial statement categories with regulatory risk categories (EU LI 1)

			Carrying amount of items:				
Assets (in millions of euros)	Carrying amounts as reported in published financial statements	Carrying amounts under scope of regulatory consolidation	Subject to the credit risk framework	Subject to the CCR framework	Subject to the securitization framework	Subject to the market risk framework	Not subject to regulatory capital requirements or subject to deduction from capital
Cash, central banks	44,661,312	44,661,312	44,661,312	0	-	-	-
Financial assets at fair value through profit or loss	212,586,435	212,509,779	22,859,616	143,516,558	5,357,491	186,022,486	-
Hedging derivatives	716,400	716,400	0	716,400	-	0	-
Financial assets at fair value through other comprehensive income	9,553,284	9,553,284	9,553,272	0	-	12	-
Debt instruments at amortized cost	1,434,140	1,475,007	1,475,007	0	144,994	-	-
Loans and receivables due from banks and similar items at amortized cost	74,676,292	74,645,479	73,112,704	1,532,775	-	-	-
Customer loans and receivables at amortized cost	72,676,258	68,758,597	67,070,504	1,688,093	1,592,147		-
Revaluation adjustments on portfolios hedged against interest rate risk	0	0	0	0	-	-	-
Insurance business investments	0	0	0	0	-	-	-
Current tax assets	345,045	345,045	345,045	0	-	-	-
Deferred tax assets	1,337,771	1,337,771	533,431	0	-	-	804,340
Accruals and miscellaneous assets	5,241,319	5,261,792	5,261,792	0	-	-	-
Non-current assets held for sale	77,010	0	0	0	-	-	-
Deferred profit-sharing		0	0	0	-	-	
Investments in associates	524,729	524,729	524,729	0	-	-	-
Investment property	108	108	108	0	-	-	-
Property, plant and equipment	1,046,991	1,058,884	1,058,884	0	-	-	-
Intangible assets	447,433	448,276	64,862	0	-	-	383,414
Goodwill	3,496,299	3,544,207	0	0	-	-	3,544,206
TOTAL ASSETS	428,820,825	424,840,670	226,521,267	147,453,825	7,094,632	186,022,498	4,731,960

Note: Carrying amounts under scope of regulatory consolidation do not equal the sum of risk type breakdown. An exposure can be subject to several risk types.

It should be noted that the entities of the Insurance division were transferred to BPCE during the first quarter 2022 (see Note 1.2.1 and Note 2.6 in Chapter [5.1] "Consolidated financial statements and notes").

			Carrying amount of items:				
Liabilities (in millions of euros)	Carrying amounts as reported in published financial statements	Carrying amounts under scope of regulatory consolidation	Subject to the credit risk framework	Subject to the CCR framework	Subject to the securitization framework	Subject to the market risk framework	Not subject to regulatory capital requirements or subject to deduction from capital
Central banks	0	0		0	-	-	-
Financial liabilities at fair value through profit or loss	205,394,300	205,396,117	941,103	143,954,884	948,847	161,666,992	38,897,360
Hedging derivatives	332,666	332,666	0	0	-	251	332,666
Deposits and loans due to banks and similar items	108,248,870	108,248,870	0	1,724,949	-	-	106,523,921
Deposits and loans due to customers	36,664,443	36,664,443	0	129,787	-	43,780	36,534,656
Debt securities	45,992,296	42,025,771	0	0	-	-	42,025,771
Revaluation adjustments on portfolios hedged against interest rate risk	10,139	10,139	0	0	-	-	10,139
Current tax liabilities	978,764	978,764	0	0	-	-	978,764
Deferred tax liabilities	446,513	453,581	0	0	-	-	453,582
Accruals and miscellaneous liabilities	6,775,552	6,794,677	34,268	0	-	-	6,760,409
Liabilities on assets held for sale	41,339	2	2	0	-	-	-
Liabilities related to insurance policies	0	0	0	0	-	-	-
Provisions	1,333,257	1,332,644	732,444	0	-	-	600,201
Subordinated debt	3,022,750	3,022,750	0	0	-	-	3,022,750
Shareholders' equity (Group share)	19,534,370	19,534,371	0	0	-	-	19,534,371
Share capital & related reserves	10,954,892	10,954,892	0	0	-	-	10,954,892
Consolidated reserves	5,494,266	5,494,267	0	0	-	-	5,494,267
Gains and losses recorded directly in equity	955,389	955,389	0	0	-	-	955,389
Non-recyclable gains and losses recorded directly in equity	330,278	330,278	0	0	-	-	330,278
Net income/(loss)	1,799,545	1,799,545	0	0	-	-	1,799,545
Non-controlling interests	45,479	45,788	0	0	-	-	45,788
TOTAL LIABILITIES	428,820,825	424,840,670	1,707,817	145,809,620	948,847	161,711,023	255,720,376

Note: Carrying amounts under scope of regulatory consolidation do not equal the sum of risk type breakdown. An exposure can be subject to several risk types.

It should be noted that the entities of the Insurance division were transferred to BPCE during the first quarter 2022 (see Note 1.2.1 and Note 2.6 in Chapter [5.1] "Consolidated financial statements and notes").

#### Differences between consolidation scopes (entity by entity) (EU LI3)

The table below lists the subsidiaries for which the method of regulatory consolidation is different from the method of accounting consolidation.

Name of entity	Method of accounting consolidation	Full consolidation	Proportionate consolidation	Equity method	Neither consolidated nor deducted Deducted	Description of the entity
VERSAILLES	Full consolidation			Х		Securitization vehicle

#### 3.3.1.3 Composition of capital

In accordance with the provisions introduced by the CRR and with the national provisions defined by the ACPR, regulatory capital (calculated on the basis of book shareholders' equity), comprises three categories, as described below.

Each category comprises liability items extracted from the consolidated financial statements and restated by automatically applying deductions, either directly or subject to thresholds.

In addition, until December 31, 2021, prudential capital was subject to the so-called phasing and grandfathering arrangements accompanying the implementation of the CRR.

With the entry into force of the CRR2 Regulation, from June 30, 2021, new eligibility criteria related to the powers of impairment of the Single Resolution Board and the absence of netting agreements were introduced for recognition of subordinated instruments in regulatory capital. These provisions have led to the introduction of new grandfathering rules, for instruments issued before June 27, 2019 that do not meet these additional conditions, until June 28, 2025.

#### Common Equity Tier One (CET1)

The Common Equity Tier 1 (CET1) is calculated using shareholders' equity (excluding reclassified hybrid securities), with the following restatements:

- estimated dividend;
- goodwill and intangible assets;
- recyclable unrealized gains and losses on hedging derivatives;
- own credit risk on debts issued and financial instruments (Debit Value Adjustment);
- prudent valuation adjustments;
- expected loss on equity positions and shortfall of provisions on expected losses on credit positions;
- revaluation adjustments on defined-benefit plan assets;
- non-bank non-controlling interests;
- bank non-controlling interests exceeding the limits set by regulations;
- company-controlled stock and cross-shareholdings;

- amount exceeding threshold 1 on non-material holdings of capital instruments issued by financial entities;
- amount exceeding threshold 2 on material holdings of capital instruments issued by financial entities;
- amount exceeding threshold 2 on deferred tax assets dependent on future earnings and resulting from temporary differences;
- amount exceeding threshold 3 common to amounts not deducted in respect of threshold 2;
- any surplus deduction of Additional Tier One capital (see below);
- deferred tax assets dependent on future earnings, but not related to temporary differences;
- insufficient hedging for non-performing exposures.

#### Additional Tier One (AT1) Capital

AT1 capital comprises:

- subordinated debt instruments recognized as AT1 after applying phase-in arrangements;
- deductions made from this category;
- any surplus deduction of Tier 2 capital (see below).

Detailed information on the debt instruments recognized in Additional Tier 1 capital and their characteristics as at December 31, 2022, as required by Commission Implementing Regulation No. 1423/2013 (Annex II) is available on the Natixis website (*www.natixis.groupebpce.com*).

#### Tier Two (T2) Capital

T2 capital comprises:

- subordinated debt instruments recognized as T2 capital after applying phase-in arrangements;
- deductions made from this category;
- any surplus provisions related to expected losses.

Detailed information on debt instruments recognized in Tier 2 capital and their characteristics as at December 31, 2022, as required by Commission Implementing Regulation No. 1423/2013 (Annex II) is available on the Natixis website (*www.natixis.groupebpce.com*).

As at December 31, 2022, the transition from shareholders' equity to prudential CET1 capital, Tier 1 capital and total capital after applying phase-in arrangements, is summarized in the table below.



## Composition of regulatory capital (EU CC1)

		Amount	Source based on balance sheet reference numbers/letters within the regulatory scope of consolidation
Commo	n Equity Tier 1 capital: instruments and reserves		
1	Capital instruments and the related share premium accounts	9,227	
	o/w ordinary shares	9,227	
	o/w instrument type 2		
	o/w instrument type 3		
2	Retained earnings	3,364	
3	Accumulated other comprehensive income (and other reserves)	2,880	
EU-3a	Fund for general banking risks	0	
4	Amount of qualifying items referred to in Article 484 (3), and the related share premium accounts subject to phase out from CET1	0	
5	Non-controlling interests (amount allowed in consolidated CET1)	0	
EU-5a	Independently reviewed interim profits net of any foreseeable charge or dividend	1,357	
6	Common Equity Tier 1 (CET1) capital before regulatory adjustments	16,829	
Commo	n Equity Tier 1 capital: regulatory adjustments		
7	Additional value adjustments (negative amount)	(643)	
8	Intangible assets (net of related tax liability) (negative amount)	(3,554)	
9	Empty set in the EU		
10	Deferred tax assets that rely on future profitability excluding those arising from temporary differences (net of related tax liability where the conditions in Article 38 (3) are met) (negative amount)	(872)	1
11	Fair value reserves related to gains or losses on cash flow hedges of financial instruments not measured at fair value	(106)	2
12	Negative amounts resulting from the calculation of expected loss amounts	(27)	
13	Any increase in equity that results from securitized assets (negative amount)	0	
14	Gains or losses on liabilities at fair value resulting from changes in own credit standing	(227)	
15	Defined-benefit pension fund assets (negative amount)	(35)	
16	Direct, indirect or synthetic holdings by an institution of own CET1 instruments (negative amount)	(8)	
17	Direct, indirect and synthetic holdings of the CET1 instruments of financial sector entities where those entities have reciprocal cross holdings with the institution designed to artificially inflate the equity of the institution (negative amount)	0	
	Direct, indirect and synthetic holdings by the institution of CET1 instruments of financial sector entities where the institution does not have a significant investment in those entities (amount above the 10% threshold and net of eligible short positions)		
18	(negative amount)	0	
19	Direct, indirect and synthetic holdings of CET1 instruments of financial sector entities where the institution has a significant investment in those entities (amount above 10% threshold and net of eligible short positions) (negative amount)	0	
20	Empty set in the EU		
EU-20a	Exposure amount of the following items which qualify for a risk weighting of 1,250%, where the institution opts for deduction	0	
EU-20b	o/w qualifying holdings outside the financial sector (negative amount)	0	
	o/w securitization positions (negative amount)	0	
EU-20d	o/w free deliveries (negative amount)	0	
	Deferred tax assets arising from temporary differences (amount above 10% threshold, net of related tax liability where the conditions of Article 38 (3) are met)	0	
21	(negative amount)	0	
22	Amount exceeding the 17.65% threshold (negative amount)	0	

		Amount	Source based on balance sheet reference numbers/letters within the regulatory scope of consolidation
23	o/w direct, indirect and synthetic holdings by the institution of the CET1 instruments of financial sector entities where the institution has a significant investment in those entities;	0	
24	Empty set in the EU		
25	o/w deferred tax assets arising from temporary differences	0	
EU-25a	Losses for the current fiscal year (negative amount)		
EU-25b	Foreseeable tax expenses relating to CET1 items, unless the institution correctly adjusts the amount of CET1 items when these tax expenses proportionally reduce the amount against which such items can be used to cover risks or losses (negative amount)	0	
26	Empty set in the EU		
27	Qualifying AT1 deductions that exceed the AT1 capital of the institution (negative amount)	0	
27a	Other regulatory adjustments to CET1 capital (including IFRS 9 phase-in arrangements if applicable)	(538)	
28	Total regulatory adjustments to Common Equity Tier 1 (CET1)	(6,010)	
29	COMMON EQUITY TIER 1 (CET1)	10,819	
Additio	nal Tier 1 (AT1) capital: instruments		
30	Capital instruments and the related share premium accounts	2,271	
31	o/w classified as equity under applicable accounting standards	2,271	
32	o/w classified as liabilities under applicable accounting standards		
33	Amount of qualifying items referred to in Article 484 (4) and the related share premium accounts which will be progressively excluded from AT1, in accordance with Article 486 (3) of CRR	0	
EU-33a	Amount of qualifying items referred to in Article 494 a (1) subject to exclusion of AT1	0	
EU-33b	Amount of qualifying items referred to in Article 494 b (1) subject to the exclusion of AT1 capital	0	
34	Qualifying Tier 1 capital included in consolidated AT1 capital (including non-controlling interests not included in row 5) issued by subsidiaries and held by third parties	0	
35	o/w instruments issued by subsidiaries subject to phase out		
36	Additional Tier 1 (AT1) capital before regulatory adjustments	2,271	
Additio	nal Tier 1 (AT1) capital: regulatory adjustments		
37	Direct, indirect or synthetic holdings by an institution of its own AT1 instruments (negative amount)	0	
38	Direct, indirect and synthetic holdings of the AT1 instruments of financial sector entities where those entities have reciprocal cross holdings with the institution designed to artificially inflate the own funds of the institution (negative amount)	0	
39	Direct, indirect and synthetic holdings of AT1 instruments of financial sector entities where the institution does not have a significant investment in those entities (amount above the 10% threshold and net of eligible short positions) (negative amount)	0	
40	Direct, indirect and synthetic holdings of AT1 instruments of financial sector entities where the institution has a significant investment in those entities (net of eligible short positions) (negative amount)	0	
41	Empty set in the EU		
42	Qualifying AT2 deductions that exceed the AT2 capital of the institution (negative amount)	0	
42a	Other regulatory adjustments to AT1 capital	0	
43	Total regulatory adjustments to Additional Tier 1 (AT1) capital	0	
44	Additional Tier 1 (AT1) capital	2,271	

 $\Box$ 

		Amount	Source based on balance sheet reference numbers/letters within the regulatory scope of consolidation
45	Tier 1 capital (T1 = CET1 + AT1)	13,090	
Tier 2 c	apital: instruments		
46	Capital instruments and the related share premium accounts	2,780	3
47	Amount of qualifying items referred to in Article 484 (5), and the related share premium accounts subject to phase out from T2	0	
EU-47a	Amount of qualifying items referred to in Article 494 a (2) subject to exclusion of T2 capital	0	
EU-47b	Amount of qualifying items referred to in Article 494 b (2) subject to the exclusion of T2 capital	105	3
48	Qualifying own funds instruments included in consolidated T2 capital (including non-controlling interests and AT1 instruments not included in rows 5 or 34) issued by subsidiaries and held by third parties	0	
49	o/w instruments issued by subsidiaries subject to phase out	0	
50	Credit risk adjustments	120	
51	Tier 2 (T2) capital before regulatory adjustments	3,005	
Tier 2 (	T2) capital: regulatory adjustments		
52	Direct, indirect or synthetic holdings by an institution of own T2 instruments and subordinated loans (negative amount)	0	
53	Holdings of the T2 instruments and subordinated loans of financial sector entities where those entities have reciprocal cross holdings with the institution designed to artificially inflate the own funds of the institution (negative amount)	0	
54	Direct and indirect holdings of the T2 instruments and subordinated loans of financial sector entities where the institution does not have a significant investment in those entities (amount above 10% threshold and net of eligible short positions)(negative amount)	0	
54a	Empty set in the EU		
55	Direct and indirect holdings of the T2 instruments and subordinated loans of financial sector entities where the institution has a significant investment in those entities (net of eligible short positions) (negative amount)	0	
56	Empty set in the EU		
EU-56a	Deductions of qualifying liabilities exceeding the bank's qualifying liabilities (negative amount)	0	
EU-56b	Other regulatory adjustments to Tier 2 capital	0	
57	Total regulatory adjustments to Tier 2 (T2) capital	0	
58	Tier 2 (T2) capital	3,005	
59	Total capital (TC = T1 + T2)	16,095	
60	Total risk exposure amount	95,935	
Capital	ratios and buffers		
61	Common Equity Tier 1 (as a percentage of total risk exposure amount)	11.3%	
62	Tier 1 capital (as a percentage of total risk exposure amount)	13.6%	
63	Total capital (as a percentage of total risk exposure amount)	16.8%	
64	Overall CET1 capital requirement of the institution (CET1 requirement in accordance with Article 92 (1), plus additional CET1 requirement that the institution is required to hold in accordance with Article 104 (1) (a) of Directive 36/2013/EU, plus the overall buffer requirement in accordance with Article 128 (6) of Directive 36/2013/EU) expressed as a percentage of the risk exposure amount	8.50%	
65	o/w capital conservation buffer requirement	2.50%	
66	o/w countercyclical buffer requirement	0.09%	
67	o/w systemic risk buffer requirement	0.0%	

Source based on balance sheet reference numbers/letters within the regulatory scope of consolidation Amount o/w global Systemically Important Institution (G-SII) or Other Systemically Important EU-67a Institution (O-SII) buffer 0.0% o/w additional capital requirements to address risks other than the risk of excessive EU-67b leverage 1.41% Common Equity Tier 1 available to meet buffer requirements (as a percentage of risk 68 exposure amount) 5.4% National minima (if different from Basel 3) (not relevant in EU Regulations) 69 70 (not relevant in EU Regulations) 71 (not relevant in EU Regulations) Amount below deduction thresholds (before risk weighting) Direct and indirect holdings of the capital and qualifying liabilities of financial sector entities where the institution does not have a significant investment in those entities (amount below 10% threshold and net of eligible short positions) 127 72 4 Direct and indirect holdings by the institution of the CET 1 instruments of financial sector entities where the institution has a significant investment in those entities 73 (amount below 10% threshold and net of eligible short positions) 635 5 74 Empty set in the EU Deferred tax assets arising from temporary differences (amount below 10% threshold, 75 533 net of related tax liability where the conditions in Article 38 (3) are met) Applicable caps on the inclusion of provisions in Tier 2 Credit risk adjustments included in T2 in respect of exposures subject to standard 76 approach (prior to the application of the cap) 0 77 Cap on inclusion of credit risk adjustments in T2 under standard approach 160 Credit risk adjustments included in T2 in respect of exposures subject to internal 78 ratings-based approach (prior to the application of the cap) 120 79 Cap for inclusion of credit risk adjustments in T2 under internal ratings-based approach 268 Capital instruments subject to progressive exclusion 80 Current cap on CET1 instruments subject to phase-out arrangements 0 Amount excluded from CET1 due to cap (excess over cap after redemptions 81 and maturities) 0 82 0 Current cap on AT1 instruments subject to phase-out arrangements Amount excluded from AT1 due to cap (excess over cap after redemptions 83 and maturities) 0 84 0 Current cap on T2 instruments subject to phase-out arrangements Amount excluded from T2 due to cap (excess over cap after redemptions 85 (45) and maturities)

## Reconciliation of regulatory own funds to balance sheet in the audited financial statements (EU CC2)

		Balance sheet as in the published financial statements	Transparent treatment of entities held for sale <sup>(a)</sup>	Other restatements	Balance sheet under regulatory scope of consolidation	Reference
		At Decemb	er 31, 2022		At December	31, 2022
As	sets – Breakdown by assets according to the balance sheet in th	ne published fina	incial statements			
1	Cash, central banks	44,661	0		44,661	
2	Financial assets at fair value through profit or loss	212,586	8	(85)	212,510	
	o/w holdings of CET 1 instruments of financial sector entities in which the institution does not have a significant investment				81	4
	o/w holdings of CET 1 instruments of financial sector entities in which the institution has a significant investment				28	5
3	Hedging derivatives	716	0		716	
4	Financial assets at fair value through other comprehensive income	9,553	0	0	9,553	
	o/w holdings of CET 1 instruments of financial sector entities in which the institution does not have a significant investment				29	4
	o/w holdings of CET 1 instruments of financial sector entities in which the institution has a significant investment				607	5
5	Debt instruments at amortized cost	1,434	0	41	1,475	
6	Loans and receivables due from banks and similar items at amortized cost	74,676	2	(33)	74,645	
7	Customer loans and receivables at amortized cost	72,676	0	(3,918)	68,759	
	o/w Subordinated loans to customers – when the institution does not hold a significant investment				17	4
8	Insurance business investments	0	0		0	
9	Current tax assets	345	0		345	
10	Deferred tax assets	1,338	0	0	1,338	
	Loss carryforwards				881	1
	Other temporary differences				456	
11	Accruals and miscellaneous assets	5,241	7	14	5,262	
12	Non-current assets held for sale	77	(77)		0	
13	Investments in Associates	525	0		525	
14	Investment property	0	0		0	
15	Property, plant and equipment	1,047	12		1,059	
16	Intangible assets	447	1		448	
17	Goodwill	3,496	48		3,544	
	Total Assets	428,821	0	(3,980)	424,841	
Lia	bilities – Breakdown by liability according to the balance sheet i	in the published	financial stateme	nts		
1	Central banks					
2	Financial liabilities at fair value through profit or loss	205,394	0	2	205,396	
	o/w Tier 2 subordinated loans at fair value net of discount					
3	Hedging derivatives	333	0		333	
4	Deposits and loans due to banks and similar items	108,249	0	0	108,249	
5	Deposits and loans due to customers	36,664	0		36,664	

		Balance sheet as in the published financial statements	Transparent treatment of entities held for sale <sup>(a)</sup>	Other restatements	Balance sheet under regulatory scope of consolidation	Reference
		At Decemb	er 31, 2022		At Decembe	er 31, 2022
6	Debt securities	45,992	0	(3,967)	42,026	
7	Revaluation adjustments on portfolios hedged against interest rate risk	10	0		10	
8	Current tax liabilities	979	0		979	
9	Deferred tax liabilities	447	7	0	454	
	o/w deferred tax liabilities associated with deferred tax assets that depend on future profits and do not result from temporary differences				9	1
10	Accruals and miscellaneous liabilities	6,776	34	(15)	6,795	
11	Liabilities on assets held for sale	41	(41)		0	
12	Liabilities related to insurance policies	0	0		0	
13	Provisions	1,333	0	(1)	1,333	
14	Subordinated debt	3,023	0		3,023	
	o/w subordinated loans under the regulatory Tier 2 category, net of discount				2,885	3
	Total Liabilities	409,241	0	(3,980)	405,260	
Sha	reholders' equity					
1	Shareholders' equity (Group share)	19,534		0	19,534	
	o/w Cash flow hedge reserve				106	2
2	Non-controlling interests	45		0	46	
	Total equity	19,580	0	0	19,580	

(a) The Asset Management company AlphaSimplex, held for sale to non-group members since the third quarter 2022 is presented as assets and liabilities on a dedicated line (assets/liabilities held for sale) in Natixis' statutory financial statements. Under the prudential approach, the underlying assets and liabilities must continue to be presented transparently according to their initial management intention (to be then broken down by Basel exposure categories or by market risk exposures).

# 3.3.1.4 Changes in regulatory capital, regulatory capital requirements and ratios in 2022

## Regulatory capital and capital adequacy ratio:

The CET1, Tier 1 and overall ratios at the end of 2022 are presented below, by major component. The same ratios at end-2021 are shown by way of comparison.

In accordance with the Basel 3/CRR regulatory framework, under Pillar I, these ratios must exceed the minimum limits of 4.5%, 6% and 8%, respectively, in addition to the cumulative safety buffers of 7.04%, 8.54% and 10.54%, respectively, for 2021, and of 7.09%, 8.59% and 10.59%, respectively, for 2022.

#### Total capital ratio

(in millions of euros)	31/12/2022	31/12/2021
Shareholders' equity (Group share)	19,534	20,868
Deeply subordinated notes (DSN)	2,181	2,248
Perpetual subordinated notes (PSN)	0	0
Consolidated shareholders' equity (Group share) net of DSNs and PSNs	17,353	18,620
Non-controlling interests (Amount before phase-in arrangements)	46	202
Intangible assets	(383)	(378)
Goodwill	(3,171)	(3,323)
Dividends proposed to the General Shareholders' Meeting and expenses	(442)	(789)
Deductions, prudential restatements and phase-in arrangements	(2,583)	(1,832)
Total Common Equity Tier 1 capital	10,819	12,499
Deeply subordinated notes (DSNs) and preferred shares	2,271	2,157
Additional Tier 1 capital	0	0
Tier 1 deductions and phase-in arrangements	0	(22)
Total Tier 1 capital	13,090	14,635
Tier 2 instruments	2,885	3,962
Other Tier 2 capital	120	27
Tier 2 deductions and phase-in arrangements	0	(1,110)
Overall capital	16,095	17,514
Total risk-weighted assets	95,935	108,257
Credit risk-weighted assets	68,246	81,024
Market risk-weighted assets	13,936	13,352
Operational risk-weighted assets	12,857	13,882
Other risk-weighted assets	896	0
Capital adequacy ratios		
Common Equity Tier 1 ratio	11.3%	11.5%
Tier 1 ratio	13.6%	13.5%
Total capital ratio	16.8%	16.2%

#### Geographical distribution of credit exposures used in the countercyclical buffer (CCYB1)

	Genera expos		Relevan exposure ris	– market				Capital rec	quirements				
(in millions of euros)	Exposure at default under the standard approach	Exposure at default under the IRB approach	Sum of long and short exposure positions in the trading book for the standard approach	Sum of long and short exposure positions in the trading book for the standard approach	Value of trading book exposures for internal models	Non- trading book exposure	Total exposure value	Relevant credit risk exposures - credit risk	Relevant credit exposures - securi- tization positions in the non trading book	Total	Risk- weighted exposure amount	Capital requi- rement weightings (in %)	Counter- cyclical buffer rate (in %)
010 Breakdown by country													
Bulgaria													1.00%
Czechia		7	0			7	0	0		0	2	0.00%	1.50%
Hong Kong	3	2,207	29		208	2,447	63	1	3	66	825	1.40%	1.00%
Luxembourg	155	6,715	44,771	176		51,817	241	1		243	3,033	5.13%	0.50%
Norway	0	284	4			288	5	0		5	66	0.11%	2.00%
Slovakia	0			29		30	0	0		0	1	0.00%	1.00%
Denmark	1	64	2	0		67	1	0		1	13	0.02%	2.00%
Iceland		0				0	0			0	0	0.00%	2.00%
Estonia													1.00%
Romania		0				0	0			0	0	0.00%	0.50%
United Kingdom	530	6,738	121	43	1,259	8,691	211	5	16	232	2,898	4.90%	1.00%
Sweden	1	61	14	0		77	4	1		6	69	0.12%	1.00%
Sub-total	690	16,076	44,941	250	1,467	63,424	525	9	18	553	6,908	11.68%	
Other countries with a 0% risk weighting	9,930	92,163	8,062	14,548	16,388	141,091	3,840	110	227	4,177	52,215	88.32%	
020 TOTAL	10,620	108,239	53,003	14,798	17,855	204,515	4,365	119	245	4,730	59,123	100.00%	

#### Amount of institution-specific countercyclical capital buffer (CCYB2)

(in millions of euros)

1	TOTAL RISK EXPOSURE AMOUNT	95,935
2	INSTITUTION-SPECIFIC COUNTERCYCLICAL CAPITAL BUFFER RATE	0.093%
3	INSTITUTION-SPECIFIC COUNTERCYCLICAL CAPITAL BUFFER REQUIREMENT	89

## Prudential valuation adjustments (PV1)

(in millions of euros)			Risk category					ory AVA – n uncertainty			
Cate	gory AVA	Equities	Interest rates	Foreign exchange	Credit	Raw materials	AVA relating to prepaid credit spreads	AVA relating to investment and financing costs	Full category AVA after diversification	o/w: Total main approach in the trading book	o/w Total main approach in the banking book
1	Market price uncertainty	65	14	5	37	1	44	37	102	59	43
3	Closeout cost	177	4	11	23	0	44		130	46	84
4	Concentrated positions	131			0				132	132	
5	Early termination										
6	Model risk	52	8	29	27		56		86	78	8
7	Operational risk	18	1	1	3	0			23	8	15
10	Future administrative costs	19	136	5	8	2			170	170	
12	TOTAL ADDITIONAL VALUE ADJUSTMENTS (AVA)	462	163	51	99	3	145	37	643	494	149

#### Non-deducted participations in insurance undertakings (EU INS1)

(in millions of euros)	Exposure at default	Risk exposure amount
Equity instruments held in insurance or reinsurance undertakings or insurance holding companies not deducted from equity	0	0

The change in regulatory capital under Basel 3/CRR over 2022 is shown below:

#### Changes in regulatory capital after applying phase-in arrangements for the period

(in millions of euros)	2022	o/w impact of the disposal of the Insurance and Payments entities to BPCE
Common Equity Tier 1 (CET1)	2022	
	12.400	
Amount at start of period New instruments issued (including issue premiums)	12,499 (76)	(81)
Instruments redeemed	0	(01)
		(1.002)
Retained earnings from previous periods	(2,402)	(1,902)
Net income/(loss) for the period	1,800	985
Gross dividend proposed	(442)	
Dividend payout in new shares		
Changes in other comprehensive income	000	(0)
Translation adjustments	303	(2)
Available-for-sale assets	(462)	(462)
Cash flow hedging reserve	59	2
Others	190	34
Others	(276)	
Non-controlling interests		
Filters and deductions not subject to the phase-in arrangements		
Goodwill and intangible assets	146	323
Own credit risk	(254)	
Other comprehensive income CFH	(59)	(2)
Prudent valuation adjustment	(97)	
Other	70	61
Other, including prudential adjustments and phase-in arrangements		
Deferred tax assets that rely on future earnings (excluding temporary differences)	(180)	1
Deductions in respect of breaches of capital thresholds	0	
Others	0	
Impact of phase-in arrangements	0	
o/w impact of changes in phase-in rate	0	
o/w impact of changes in base subject to phase-in arrangements	0	
Amount of Common Equity Tier 1 (CET1) at end of period	10,819	(1,042)
Additional Tier 1 (AT1) capital		
Amount at start of period	2,135	
New eligible instruments issued	403	
Redemptions during the period	(400)	
Other, including prudential adjustments and phase-in arrangements	133	
o/w impact of changes in phase-in rate	0	
o/w other impact of changes in base	133	22
Amount of Additional Tier 1 (AT1) capital at end of period	2,271	22
Tier 1 capital	13,090	(1,020)
Tier 2 capital		
Amount at start of period	2,879	
New eligible instruments issued	0	
Redemptions during the period	(1,003)	(1,003)
Other, including prudential adjustments and phase-in arrangements	1,129	(, , , ,
o/w impact of changes in phase-in rate	(45)	
o/w other impact of changes in base	1,174	1,110
Amount of Tier 2 capital at end of period	3,005	106
TOTAL REGULATORY CAPITAL	16,095	(914)

Common Equity Tier 1 (CET1 Capital) totaled €10.8 billion as at December 31, 2022, down -€1.7 billion over the year. This decrease is mainly due to the following changes:

- ordinary profit (excluding net income on the disposal of the Insurance and Payments activities to BPCE) for the period for +€0.8 billion;
- change in other comprehensive income (gains and losses recyclable and not recyclable directly recognized in shareholders' equity, including a favorable effect of translation adjustments for +€0.3 billion and an unfavorable impact of the revaluation of debt and equity instruments at fair value through other comprehensive income for -€0.2 billion) for +€0.2 billion;
- prudential deductions for goodwill and intangible assets for -€0.2 billion and the increase in the Prudential Valuation adjustment for -€0.1 billion;
- perpetual deeply subordinated notes (interest and conversion effect) for -€0.2 billion;
- proposed payment of the 2022 annual dividend of 12 cents per share, i.e. -€0.4 billion;
- deduction of guarantee deposits in respect of irrevocable payment commitments paid to the Single Resolution Fund and Deposit Guarantee Fund from CET 1 capital since March 31, 2022 for -€0.2 billion;
- additional dividend for 2021 on the new shares issued on March 22, 2022 by decision of the Combined General Shareholders' Meeting for -€0.1 billion;
- Risk-weighted assets flow statements (NX07)

- increase in the stock of deferred taxes on recoverable loss carryforwards, after the effect of netting, for -€0.2 billion;
- other deductions for -€0.2 billion (including insufficient coverage of non-performing exposures, deductions of pension fund assets and re-estimation of the cost of buyout commitments for certain non-controlling interests).

These changes were supplemented by a -€1.1 billion effect related to the disposal of the Insurance and Payments activities to BPCE S.A.: the contribution-distribution of -€3.7 billion in kind through the delivery of shares of BPCE Insurance and Payments holding companies partially offset by a capital gain on disposal of +€1 billion and a capital increase in cash of €1.7 billion completed on March 22, 2022.

Additional Tier 1 capital increased by + 0.1 billion to  $\in$  2.3 billion mainly due to a foreign exchange effect.

Tier 2 capital amounted to +€3.0 billion. The transitional CRR mechanism allowing the recognition of grandfathered instruments for -€0.1 billion ended at January 1, 2022. Following the novation on March 24, 2022 with BPCE of the Tier 2 subordinated loans granted to Natixis Assurances and initially deducted from Tier 2 (for +€1.1 billion), Natixis exercised a call on July 29, 2022 on a -€1 billion mirror resource subscribed by BPCE. Finally, the excess of book provisions over expected losses recognized in this category of equity varied over the fiscal year by +€0.1 billion.

At €95.9 billion, risk-weighted assets decreased by €12.4 billion during fiscal year 2022.

(in billions of euros)	Credit risk	CVA	Market risk	Operational risk	Total RWA
31/12/2021	78.7	2.3	13.4	13.9	108.3
Foreign exchange movements	1.3				1.3
Change in business activity	4.9	0.2		0.2	5.3
Change in risk parameters	(2.8)		0.6		(2.2)
Acquisitions and disposals of investments	(10.9)			(1.2)	(12.1)
Impact of guarantees	(4.8)				(4.8)
31/12/2022	66.6	2.5	14.0	12.9	95.9

The change in credit risks in 2022 is mainly due to the following factors:

- an increase in outstandings (+€4.9 billion) concentrated mainly in the Corporate & Investment Banking business lines;
- the effect of risk factors (-€2.8 billion), notably in connection with a decrease in weighted risks related to non-performing exposures;
- the impact of the appreciation of the dollar against the euro (+€1.3 billion);
- the disposal of the stake in H2O and the impact of the transfer Insurance and Payment activities to BPCE for -€10.9 billion;

■ a guarantee effect of -€4.8 billion, notably linked to the implementation of guarantees, with Groupe BPCE entities.

The slight increase in CVA risk of + $\in$ 0.2 billion is mainly explained by the evolution of exposures.

An increase in market risks of +60.6 billion, mainly due to market conditions in a tense geopolitical context in 2023.

Operational risk decreased by -€1 billion following the transfer transactions (-€1.2 billion) and the annual update in December 2022 (+€0.2 billion).

#### Basel 3 RWA by main Natixis business line (NXO2)

		Basel 3 RWA as of 31/12/2022				
Division (in millions of euros)	Total		Market <sup>(b)</sup>	Operational		
Corporate & Investment Banking <sup>(c)</sup>	77,712	57,676	12,846	7,190		
Asset & Wealth Management	13,514	8,727	254	4,533		
Corporate Center business lines	4,708	159	3,415	1,134		
TOTAL AS AT 31/12/2022	95,934	66,562	16,515	12,857		
TOTAL AS AT 31/12/2021	108,257	78,727	15,648	13,882		

(a) Including counterparty risk.

(b) Including €65 million in settlement/delivery risk and €2,488 million in respect of the CVA RWA.

(c) including Treasury and Collateral Management.

## 3.3.1.5 Capital planning

Capital planning consists of determining Natixis' target capital adequacy level, continually ensuring compliance with regulatory capital requirements in all compartments and capital adequacy in line with the risk appetite defined by the institution, and adapting capital allocation and measurement of business line profitability accordingly.

In 2022, Natixis' CET1 ratio was thus maintained above 10.5% after taking into account interim results (net of the forecast dividend distribution).

The steering framework adapts all processes with the aim of ultimately meeting the requirements of the supervisory authorities and BPCE S.A. or investors:

- continuously maintaining the targets set in terms of capital adequacy;
- the development of the Natixis internal capital adequacy assessment process (ICAAP), carried out using two approaches:
  - a so-called "normative" approach aimed at measuring the impact on Natixis of internal stress tests over a three-year period based on the Pillar I regulatory baseline;
  - a so-called "economic" approach which consists of identifying, quantifying and hedging risks with internal capital over a short-term horizon (one year) and using internal methodologies. At the Natixis level, the methodologies developed allow a better assessment of the risks already covered under Pillar I, and also an additional assessment of risks not covered by Pillar I.
- projecting/forecasting capital requirements specific to business lines, within the framework of Natixis' overall capital adequacy policy;
- anticipating regulatory changes and their impact on Natixis' business lines;
- implementing a mechanism for analyzing the capital consumption of the business lines and their profitability on the basis of Basel 3/CRR-CRR3 risk-weighted assets;
- allocating capital to the business lines, within the framework of strategic plan and annual budget procedures, taking into account business requirements, profitability and balance between the business lines.

#### Outlook

Capital management now anticipates future changes in the short/medium term, in particular the implementation of the revised Basel 3 framework.

## 3.3.2 Other regulatory ratios

#### 3.3.2.1 Leverage ratio

Since January 1, 2014, the leverage ratio must be calculated and reported to the European supervisor by the credit institutions. The leverage risk framework, introduced by the Basel Committee, was incorporated into the CRR Regulation: the leverage ratio is defined as the ratio between the institution's Tier 1 capital and the bank's balance sheet exposures (after taking into account certain restatements, in particular for derivatives and repurchase agreements) and off-balance sheet exposures (after applying balance sheet conversion factors). Its publication as part of the financial communication is mandatory since January 1, 2015.

From June 2021, with the CRR2 Regulation, the leverage ratio has become a requirement to be complied with at all times by institutions. This requirement, which amounts to 3% of Tier 1 capital, may trigger the activation of the Maximum Distributable Amount (MDA). To address the risk of excessive leverage, the supervisor may impose additional capital requirements.

The CRR2 Regulation modifies the rules for calculating the leverage ratio by excluding certain exposures (notably "incentive" loans and assets linked to central banks, subject to conditions). New rules for offsetting and calculating exposure to derivatives have also been introduced.

Natixis calculates and publishes its leverage ratio according to the CRR2 rules, and implements the actions needed to converge towards the target ratio under consideration.

3

#### Comparison of accounting exposures and leverage exposures (LR1)

(in million	s of euros)	Applicable amount
1	Total assets according to reported financial statements	428,821
2	Adjustment for entities consolidated from an accounting point of view but which do not fall within the scope of prudential consolidation	(3,980)
3	(Adjustment for securitized exposures that meet the operational requirements for transfer of risk)	
4	(Adjustment for temporary exemption of exposures to central banks (where applicable))	
5	(Adjustment for fiduciary assets recognized on the balance sheet in accordance with the applicable accounting framework but excluded from the total exposure measurement under Article 429 a (1) (i) of the CRR)	
6	Adjustment for normalized purchases and sales of financial assets recognized at the transaction date	
7	Adjustment for qualifying centralized cash management system transactions	
8	Adjustments for derivative financial instruments	(21,955)
9	Adjustment for securities financing transactions (SFTs)	9,961
10	Adjustment for off-balance sheet items (resulting from the translation of off-balance sheet exposures into credit equivalent amounts)	47,912
11	(Adjustment for valuation adjustments for prudent valuation purposes and specific and general provisions that reduced Tier 1 capital)	
EU-11a	(Adjustment for exposures excluded from the total exposure measurement under Article 429 a (1) (c) of the CRR)	(98,838)
EU-11b	(Adjustment for exposures excluded from the total exposure measurement under Article 429 a (1) (j) of the CRR)	
12	Other adjustments	(18,580)
13	MEASUREMENT OF TOTAL EXPOSURE	343,340

## 3.3.2.2 Oversight of the leverage ratio

Under the French Ministerial Order of November 3, 2014 on internal control by companies in the banking, payment services and investment services sector subject to the supervision of the ACPR, the companies in question are required to set overall limits and establish policies and processes to detect, manage and monitor excessive leverage risk.

Since 2015, Natixis has put in place a governance and an organization to oversee its leverage ratio, calculated according to the CRR2 standard since June 30, 2021. Senior Management has set a steering threshold above the regulatory minimum of 3%. This ratio is managed under the aegis of the Natixis ALM Committee. The BOAT department coordinates compliance with this constraint with the business lines under the control of the risk function.

The leverage ratio was included in the bank's risk appetite framework with a threshold and limit approved by the Board of Directors' Risk Committee.

#### Leverage ratio (LR2)

Leverag	e ratio exposures under the CRR (in millions of euros)	31/12/2022	30/06/2022
Balance	sheet exposures (excluding derivatives and SFTs)		
1	Items recorded on the balance sheet (excluding derivatives and SFTs, but including collateral)	278,681	293,675
2	Addition of the amount of collateral provided for derivatives, when they are deducted from balance sheet assets in accordance with the applicable accounting framework		
3	(Deduction of receivables recognized as assets for cash variation margin provided in derivative transactions)	(12,578)	(8,877)
4	(Adjustment for securities received in connection with securities financing transactions that are recognized as assets)		
5	(Adjustments for general credit risk of balance sheet items)		
6	(Amounts of assets deducted when determining Tier 1 capital)	(6,002)	(5,875)
7	TOTAL ON-BALANCE SHEET EXPOSURES (EXCLUDING DERIVATIVES AND SFTS)	260,101	278,922
Derivativ	re exposures		
8	Replacement cost of all SA-CCR derivative transactions (i.e. net of eligible cash variation margins)	18,273	18,758
EU-8a	Derogation for derivatives: contribution of replacement costs under the simplified standard approach		
9	Mark-up amounts for potential future exposure associated with SA-CCR derivative transactions	25,676	25,956
EU-9a	Derogation for derivatives: Contribution of potential future exposure under the simplified standard approach		
EU-9b	Exposure determined by applying the original exposure method		
10	(CCP leg exempted from exposures to client cleared transactions) (SA-CCR)		
EU-10a	(CCP leg exempted from exposures to client cleared transactions) (simplified standard approach)		
EU-10b	(CCP leg exempted from exposures to client cleared transactions) (original exposure method)		
11	Adjusted effective notional value of written credit derivatives	37,879	25,350
12	(Adjusted actual notional differences and add-on deductions for written credit derivatives)	(34,268)	(20,083)
13	TOTAL DERIVATIVE EXPOSURES	47,559	49,980
Exposure	e on securities financing transactions (SFTs)		
14	Gross SFT assets (excluding netting) after adjustment for transactions recognized as written	96,944	86,814
15	(Net value of cash payables and receivables of gross SFT assets)	(20,180)	(13,889)
16	Counterparty credit risk exposure for SFT assets	9,961	7,359
EU-16a	Derogation for SFTs: Exposure to counterparty credit risk in accordance with Article 429 e (5) and Article 222 of the CRR		
17	Exposures when the institution acts as agent		
EU-17a	(CCP leg exempted from client cleared SFT exposures)		
18	TOTAL EXPOSURE TO SECURITIES FINANCING TRANSACTIONS	86,725	80,284
Other of	f-balance sheet exposures		
19	Off-balance sheet exposures at gross notional value	102,718	109,419
20	(Adjustments for conversion into equivalent credit amounts)	(54,925)	(59,050)
21	(General provisions deducted when determining Tier 1 capital and specific provisions associated with off-balance sheet exposures)		
22	OFF-BALANCE SHEET EXPOSURES	47,793	50,368
Excluded	l exposures		
EU-22a	(Exposures excluded from total exposure measurement under Article 429 a (1) (c) of the CRR)	(98,838)	(108,413)
EU-22b	(Exposures exempted under Article 429 a (1) (j) of the CRR (on-balance sheet and off-balance sheet))		
EU-22c	(Exclusions of exposure of public development banks (or units of banks) – Public investments)		

Leverag	ge ratio exposures under the CRR (in millions of euros)	31/12/2022	30/06/2022
EU-22d	(Exclusions of exposure of public development banks (or units of banks) – Incentive loans)		
EU-22e	(Exclusions of exposures arising from the transfer of incentive loans by banks (or units of banks) that are not public development banks)		
EU-22f	(Exclusions of secured portions of exposures resulting from export credits)		
EU-22g	(Exclusions of excess collateral deposited with tripartite agents)		
EU-22h	(Exclusion of CSD services provided by institutions/CSDs, pursuant to Article 429 a (1) (o) o the CRR)		
EU-22i	(Exclusion of CSD services provided by designated institutions, pursuant to Article 429 a (1) (p) of the CRR)		
EU-22j	(Reduction of the exposure value of pre-financing or intermediary loans)		
EU-22K	(TOTAL EXEMPT EXPOSURES)	(98,838)	(108,413)
Capital a	Ind total exposure measurement		
23	TIER 1 CAPITAL	13,090	13,141
24	MEASUREMENT OF TOTAL EXPOSURE	343,340	351,141
Leverage	e ratio		
25	Leverage ratio (in %)	3.8%	3.7%
EU-25	Leverage ratio (excluding the impact of the exemption of public investments and incentive loans) (in %)	3.8%	3.7%
25a	Leverage ratio (excluding the impact of any applicable temporary exemption of central bank reserves) (in %)	3.8%	3.7%
26	Minimum leverage ratio regulatory requirement (in %)	3.0%	3.0%
EU-26a	Additional capital requirements to address excessive leverage risk (in %)		
EU-26b	o/w to be created with CET1 capital		
27	Leverage ratio buffer requirement (in %)		
EU-27a	Overall leverage ratio requirement (in %)	3.0%	3.0%
Choice o	f phase-in arrangements and relevant exposures		
EU-27b	Choice of phase-in arrangements for the definition of capital measurement		
Publicati	ion of average values		
28	Average daily values of gross SFT assets, after adjustment for transactions recognized as written and net of corresponding cash payables and receivables	109,671	104,178
29	End-of-quarter value of gross SFT assets, after adjustment for transactions recognized as written and net of corresponding cash payables and receivables	76,764	72,925
30	Total exposure measurement (including the impact of any applicable temporary exemption from central bank reserves) including the average values of gross SFT assets in line 28 (after adjustment for transactions recognized as written and net of corresponding cash payables and receivables)	376,246	382,395
30a	Total exposure measurement (excluding the impact of any applicable temporary exemption from central bank reserves) including the average values of gross SFT assets in line 28 (after adjustment for transactions recognized as written and net of corresponding cash payables and receivables)	376,246	382,395
31	Leverage ratio (including the impact of any applicable temporary exemption from central bank reserves) including the average values of gross SFT assets in line 28 (after adjustment for transactions recognized as written and net of corresponding cash payables and receivables)	3.5%	3.4%
	Leverage ratio (excluding the impact of any applicable temporary exemption from central bank reserves) including the average values of gross SFT assets in line 28 (after adjustment for transactions recognized as written and net of corresponding cash payables	0.50	
31a	and receivables)	3.5%	3.4%

"Over 2022, the ratio fell from 4.4% to 3.8%, mainly due to the end of the exemption from inclusion in the exposure bases of outstandings held in reserve with the ECB."

#### Breakdown of on-balance sheet exposures (excluding derivatives, SFT and exempt exposure) (LR3)

(in million	s of euros)	Leverage ratio exposures under the CRR
EU-1	TOTAL ON-BALANCE SHEET EXPOSURES (EXCLUDING DERIVATIVES, SFTS AND EXEMPT EXPOSURES), O/W:	193,529
EU-2	Trading book exposures	49,356
EU-3	Banking book exposures, o/w:	144,174
EU-4	Covered bonds	334
EU-5	Exposures considered as sovereign	58,378
EU-6	Exposures to regional governments, multilateral development banks, international organizations and public sector entities not considered as sovereign borrowers	604
EU-7	Institutions	13,087
EU-8	Exposures secured by mortgages on immovable property	767
EU-9	Retail exposures	486
EU-10	Corporates	53,857
EU-11	Defaulted exposures	2,546
EU-12	Other exposures (including equities, securitizations and other assets not corresponding to credit obligations)	14,114

## 3.3.2.3 Large exposures ratio

#### Large exposures ratio

The regulations relating to the control of large exposures were reviewed in 2014 when they were incorporated into the CRR. The objective of this regulation is to limit the exposure of a credit institution to the risks associated with a set of counterparties, grouped under a "Group Head". Compliance with these regulations is measured daily, ensuring that risk-weighted assets (RWA) relating to each "Head of Group" are systematically lower than the Large Exposure Limit, currently set at 10% of Natixis' Tier 1 capital. Natixis complied with these regulations throughout the last fiscal year.

## 3.3.3 Breakdown and changes in risk-weighted assets

## 3.3.3.1 Exposure to credit and counterparty risks

#### RWA overview (EU OV1)

			Total Risk Exposure Amount (TREA)		
(in millior	is of euros)	31/12/2022	30/06/2022	31/12/2022	
1	Credit risk (excluding CCR)	56,066	57,596	4,485	
2	o/w standard approach	10,283	10,595	823	
3	o/w foundation IRB approach (F-IRB)	1,234	1,120	99	
4	o/w referencing approach				
EU 4a	o/w equity under the simple risk-weighted approach	5,601	5,952	448	
5	o/w advanced IRB approach (A-IRB)	36,466	38,365	2,917	
6	Counterparty credit risk - CCR	10,013	10,289	801	
7	o/w standard approach	1,922	2,155	154	
8	o/w internal model method (IMM)	3,422	3,199	274	
EU 8a	o/w exposures on a CCP	473	371	38	
EU 8b	o/w credit valuation adjustment – CVA	2,488	2,731	199	
9	o/w other CCRs	1,707	1,833	137	
15	Settlement risk	65	23	5	
16	Securitization exposures in non-trading book (after cap)	3,063	2,816	245	
17	o/w SEC-IRBA approach	508	310	41	
18	o/w SEC-ERBA (including IAA)	223	199	18	
19	o/w SEC-SA approach	2,108	2,050	169	
EU 19a	o/w 1,250%	224	257	18	
20	Position, currency and commodity risks (Market risk)	13,871	15,161	1,110	
21	o/w standard approach	6,701	6,801	536	
22	o/w internal models approach	7,170	8,361	574	
EU 22a	Major risks				
23	Operational risk	12,857	12,670	1,029	
EU 23a	o/w elementary approach				
EU 23b	o/w standard approach	12,857	12,670	1,029	
EU 23c	o/w advanced measurement approach				
24	Amount below the deduction thresholds (subject to a weighting of 250%)	2,920	2,592	234	
29	TOTAL	95,935	98,556	7,675	

The data provided in line 24 are for information purposes only since the amounts indicated here are also included in line 1. However,  $\in$ 1,587 million of equities excluding the simple weighting method subject to a weighting of 250% could not be placed among the sub-totals defined for credit risk excluding CCR although included in the total in line 1.

### EAD by rating source - Standard approach (NX11 Bis)

Exposure class (in millions of euros)	FITCH	MOODY'S	STP	BDF	Total
Corporates	2	23	187	49	261
Institutions	3	233	113		348
Governments and central banks	155	3,116	1,107	105	4,484
Central governments and central banks	24	2,958	520		3,502
International organizations					
Multilateral development banks					
Regional governments or local authorities	3	17	33		54
Public sector entities	128	141	554	105	928
Retail				1	1
SMEs included in Retail category				1	1
Other exposures included in Retail category					
Exposures secured by mortgages on immovable property					
SMEs treated as collateralized exposures by a mortgage on real estate					
Other exposures secured by mortgages on immovable property					
DEFAULTED EXPOSURES					
Exposures to institutions and corporates with a short-term credit assessment	2	11	124	6	142
TOTAL AS AT 31/12/2022	162	3,382	1,532	161	5,236
TOTAL AS AT 31/12/2021	497	4,624	1,842	136	7,099

#### Guaranteed exposures by type and internal rating of guarantor (NX17)

	Type of guarantor				
S&P equivalent internal rating (in %)	Institutions	Corporates	Governments and central banks	Retail	
AAA			1.9%		
AA+, AA, AA-	8.6%	10.3%	87.5%	2.9%	
	82.8%	82.7%	0.5%		
BBB+, BBB, BBB-	8.2%	5.0%	9.6%	5.8%	
		1.0%	0.2%		
		0.5%			
C					
Unrated*	0.4%	0.6%	0.3%	91.4%	
TOTAL AS AT 31/12/2022	100.0%	100.0%	100.0%	100.0%	

\* Unrated: excluding exposures guaranteed by Groupe BPCE affiliates.

### Model for key indicators (EU KM1)

íin millior	ns of euros)	31/12/2022	30/09/2022	30/06/2022	31/03/2022*	31/12/2021
A	vailable own funds (amounts)					
C	Common Equity Tier 1 (CET1)	10,819	11,199	10,833	10,098	12,499
Т	ier 1 capital	13,090	13,628	13,141	12,298	14,635
Т	otal own funds	16,095	16,537	16,083	15,200	17,514
R	Risk-weighted exposure amount					
Т	otal risk exposure amount	95,935	97,947	98,556	99,488	108,257
C	Capital ratios (as a percentage of risk-weighted exposure amount)					
C	Common Equity Tier 1 ratio (in %)	11.3%	11.4%	11.0%	10.2%	11.6%
Т	ier 1 capital ratio (in %)	13.6%	13.9%	13.3%	12.4%	13.5%
Т	otal capital ratio (in %)	16.8%	16.9%	16.3%	15.3%	16.2%
A	Additional capital requirements to address risks other than excessive leverag	<b>je risk</b> (as a percenta	ge of the risk-weigh	ted exposure amou	int)	
	additional capital requirements to address risks other than excessive leverage is (in $\%)$	2.5%	2.5%	2.5%	2.5%	2.3%
U7b o	/w to be satisfied with CET 1 capital (in percentage points)	1.4%	1.4%	1.4%	1.4%	1.3%
	/w to be satisfied with Tier 1 capital (in percentage points)	1.9%	1.9%	1.9%	1.9%	1.7%
	otal SREP capital requirements (in %)	10.5%	10.5%	10.5%	10.5%	10.3%
	Total buffer requirement and total capital requirement (as a percentage of the					
	Capital conservation buffer (in %)	2.5%	2.5%	2.5%	2.5%	2.5%
C	boservation buffer arising from the macroprudential or systemic risk bserved at the level of a Member State ( $in \%$ )					
	nstitution-specific countercyclical capital buffer (in %)	0.1%	0.0%	0.0%	0.0%	0.0%
	Systemic risk buffer (in %)	0.1%	0.0%	0.0%	0.0%	0.0 /
	Slobal systemically important institution buffer( <i>in</i> %)					
	Other systemically important institution buffer (in %)					
	Overall buffer requirement (in %)	2.6%	2.5%	2.5%	2.5%	2.5%
	Total capital requirements (in %)	13.1%	13.1%	13.1%	13.0%	12.8%
C	ET1 capital available after compliance with total SREP capital requirements					
	in %)	5.4%	5.5%	5.1%	4.2%	5.8%
	everage ratio	040.040	075 007	051 1 41	0.40.000	000 500
	Aeasurement of total exposure	343,340	375,226	351,141	343,823	330,598
	everage ratio (in %)	3.8%	3.6%	3.7%	3.6%	4.4%
	Additional capital requirements to address the risk of excessive leverage (as	, ,	,	· · ·	00/	00
	Additional capital requirements to address excessive leverage risk (in %)	0%	0%	0%	0%	0%
	b/w to be satisfied with CET 1 capital (in percentage points)	0%	0%	0%	0%	0%
	otal SREP leverage ratio requirement (in %)	3.0%	3.0%	3.0%	3.1%	3.1%
	everage ratio buffer requirement and overall leverage ratio requirement (as	,	,	/		
	everage ratio buffer requirement (in %)	Not applicable	Not applicable	Not applicable	Not applicable	Not applicable
	Overall leverage ratio requirement (in %)	3.0%	3.0%	3.0%	3.1%	3.1%
	iquidity coverage ratios	(0(14	70 700	(7.00)	(0.(01	(2) E00
	Total High Quality Liquid Assets (HQLA) (weighted average)	68,644	70,723	67,996	69,621	63,583
	Cash outflows - Total weighted value	99,119	129,034	128,147	126,272	112,478
	Cash inflows – Total weighted value	49,432	60,514	67,147	60,466	52,736
	Total net cash outflows (adjusted value)	49,687	68,520	61,000	65,807	59,74
	iquidity requirement coverage ratio (in %) let stable financing requirement	138.2%	103.2%	111.5%	105.8%	106.4%
	Total available stable financing	148,328	156,740	159,882	151 612	154,236
	otal available stable mancing	148,328	156,740	159,882	151,613 149,920	154,230

\* Without taking into account the net income/(loss) for the period and the associated dividend forecasts

# 3.3.3.2 Credit risks

Credit risk management methodologies are described in Section [3.2.4] "Credit and counterparty risk management".

The principles adopted for defaulted outstandings and restructured loans are presented in Notes [5.1] and [5.3] of Chapter [5] "Consolidated financial statements and notes".

# A – Credit risk mitigation techniques

# Credit risk mitigation techniques (CR3)

				Guaranteed co	irrying amount	
		_			o/w guarantee guara	•
(in mili	lions of euros)	Carrying amount not guaranteed	amount not			o/w guaranteed by credit derivatives
1	Loans and advances	151,379	37,554	14,823	22,731	0
2	Debt securities	11,856	0	0	0	
3	TOTAL	163,234	37,554	14,823	22,731	0
4	o/w non-performing exposures	728	585	272	313	0
EU-5	o/w defaulted	728	585	272	313	0

## IRB - internal rating - effect on RWA of credit derivatives used as CRM techniques (CR7)

(in milli	ons of euros)	Risk weighted exposure amount before credit derivatives	Actual risk-weighted exposure amount
1	Exposures subject to the foundation IRB approach	1,234	1,234
2	Central governments and central banks	421	421
3	Institutions	16	16
4	Corporates	798	798
4.1	o/w Corporates – SMEs	281	281
4.2	o/w Corporates – Specialized lending		
5	Exposures subject to the advanced IRB approach	36,270	36,466
6	Central governments and central banks	286	321
7	Institutions	1,875	2,082
8	Corporates	34,109	34,063
8.1	o/w Corporates – SMEs	900	907
8.2	o/w Corporates – Specialized lending	6,742	6,421
9	Retail		
9.1	o/w Retail– SMEs – Guaranteed by real estate collateral		
9.2	o/w Retail– non-SMEs – Guaranteed by real estate collateral		
9.3	o/w Retail- qualifying revolving exposures		
9.4	o/w Retail– Other SMEs		
9.5	o/w Retail– Other non-SMEs		
10	TOTAL (INCLUDING SIMPLE AND ADVANCED EQUITY EXPOSURE)	37,505	37,700

# Sovereign exposures (GOV)

		Bankin	g book		Trading p	ortfolio	
(in millions of euros)	Assets at amortized cost	Financial assets at fair value through share- holders' equity	Financial assets under the fair value option	Financial assets to be at fair value through profit or loss	Transaction financial assets (excluding derivatives)	Derivative financial instru- ments	Total
Germany	110	615		10	2,916	(228)	3,423
Austria		390		0	114	43	547
Belgium		274		0	1,441	(167)	1,548
Spain		103		1	191	23	317
France	32,851	1,885		30	7,525	(368)	41,924
Greece						1	1
Ireland		81		0	31	(81)	31
Italy	0			6	1,509	(665)	850
Netherlands				1	355	109	465
Portugal		76			2		78
Other countries	413	2,101		4	546	857	3,921
Total euro zone	33,375	5,524		52	14,630	(475)	53,106
Other European Economic Area countries		90		1	1	(90)	1
Total others EEA	33,375	5,614		53	14,631	(564)	53,108
United Kingdom		251		1	475	342	1,070
United States	10,257	3,017		3	1,941	5,023	20,241
United Arab Emirates	333				3,310	4	3,646
Japan	2,939	151			862		3,952
Republic of China	33				8,192		8,225
Taiwan	1	73					74
Others	1,760	4,195		2	2,749	950	9,656
TOTAL	48,698	13,301		59	32,161	5,754	99,973

# B - Exposure to credit risks

# Maturity of exposures (CR1-A)

(in m	illions of euros)	Sight	<= 1 year	> 1 year <= 5 years	> 5 years	No due date declared	Total
1	Loans and advances	2,292	79,412	35,194	19,788	97,485	234,172
2	Debt securities	0	1,809	638	7,943	15,583	25,974
3	TOTAL	2,292	81,222	35,832	27,732	113,068	260,145

## Credit quality of forborne exposures (CQ1)

			g amount/nominal bearance measure			Accumulated im fair value	o/w collateral and financial guarantees		
(in mil	lions of euros)	Performing forborne	Non-performing forborne	o/w defaulted	o/w depreciated	On performing forborne exposures	On non-performing forborne exposures	Collateral and financial guarantees received on forborne exposures	received on non-performing exposures to which forbearance measures have been extended
005	Cash balances at central banks and other demand deposits	-	-	-	-	-	-	-	-
010	Loans and advances	1,286	1,058	1,058	1,052	(75)	(449)	1,109	393
020	Central banks	-	4	4	4	-	(4)	-	-
030	Government institutions	-	2	2	2	-	(2)	-	-
040	Banks	-	-	-	-	-	-	-	-
050	Other financial companies	-	55	55	55	-	(41)	7	7
060	Non-financial companies	1,286	990	990	985	(75)	(396)	1,101	385
070	Households	-	6	6	6	-	(4)	1	1
080	Debt securities	-	18	18	18	-	(4)	-	-
090	Loan commitments given	306	29	29	29	15	1	111	15
100	TOTAL	1,592	1,104	1,104	1,099	(90)	(453)	1,220	408

The principles and methodology for calculating impairment losses are described in Note [5.3] of Chapter [5] "Consolidated financial statements and notes".

## Credit quality of performing and non-performing exposures by days past due (CQ3)

						Gross ca	rrying amou	nt/nominal a	mount				
(in m	illions of euros)	Performing exposures	Not past due or past due ≤ 30 days	Past due > 30 days ≤ 90 days	Non- performing exposures	Payment unlikely, but not past due or past due ≤ 90 days	Past due >90 days ≤ 180 days	Past due >180 days ≤1 year	Past due >1year ≤2years	Past due > 2 years ≤ 5 years	Past due > 5 years ≤ 7 years	Past due > 7 years	o/w defaulted
005	Cash balances at central banks and other demand deposits	50,991	50,991	-	0	0	-	-	-	-	-	-	0
010	Loans and advances	137,001	136,708	293	2,255	1,626	6	288	95	137	18	85	2,255
020	Central banks	9	9	-	19	1	-	-	-	4	0	13	19
030	Government institutions	1,947	1,936	11	66	29	-	0	-	8	0	28	66
040	Banks	68,501	68,501	-	11	11	-	-	-	-	-	0	11
050	Other financial companies	12,847	12,824	23	92	63	-	-	-	1	-	29	92
060	Non-financial companies	52,852	52,600	252	2,050	1,514	б	287	88	123	18	14	2,050
070	o/w SMEs	3,922	3,840	83	75	28	1	10	19	5	0	13	75
080	Households	844	838	6	17	8	1	0	7	1	0	0	17
090	Debt securities	11,815	11,815	-	140	82	-	-	-	59	-	0	140
100	Central banks	35	35	-	-	-	-	-	-	-	-	-	-
110	Government institutions	4,791	4,791	-	-	-	-	-	-	-	-	-	-
120	Banks	3,637	3,637	-	-	-	-	-	-	-	-	-	-
130	Other financial companies	2,556	2,556	-	84	25	-	-	-	59	-	-	84
140	Non-financial companies	795	795	-	56	56	-	-	-	-	-	0	56
150	Loan commitments given	106,992	-	-	435	-	-	-	-	-	-	-	435
160	Central banks	113	-	-	-	-	-	-	-	-	-	-	-
170	Government institutions	2,120	-	-	-	-	-	-	-	-	-	-	-
180	Banks	8,317	-	-	3	-	-	-	-	-	-	-	3
190	Other financial companies	24,025	-	-	0	-	-	-	-	-	-	-	0
200	Non-financial companies	72,317	-	-	431	-	-	-	-	-	-	-	431
210	Households	99	-	-	1	-	-	-	-	-	-	-	1
220	TOTAL	306,799	199,514	293	2,830	1,708	6	288	95	196	18	85	2,830

The principles concerning overdue exposures are presented in Note [7.7.4] of Chapter [5] "Consolidated financial statements and notes".

			Gross car	rying amou	nt/nominal	amount					cumulated ne lit risk and pr		ir value	Partial disposal from consolidated balance sheet			
(in mi	Illions of euros)	Perfor- ming exposures	o/w step 1 <sup>(k)</sup>	o/w step 2 <sup>(a)(b)</sup>	Non- perfor- ming exposures	o/w step 2	o/w step 3 <sup>(b)</sup>	Perfor- ming exposures – accu- mulated impair- ments and provisions	o/w step 1	o/w step 2 <sup>(b)</sup>	Non- perfor- ming exposures – accu- mulated impair- ments, accu- mulated negative fair value variations due to credit risk and provisions	o/w step 2	o/w step 3 <sup>(2)</sup>	Received colla- terals and financial guaran- tees	On perfor- ming exposures	On non- perfor- ming exposures	
;	Cash balances at central banks and other demand																
	deposits	50,991	50,984	8	0	0	0	(3)	(1)	(2)	0	0	0	0	244	0	
	Loans and advances	137,001	123,779	12,087	2,255	0	1,693	(327)	(92)	(231)	(984)	0	(778)	(234)	36,969	585	
020	Central banks	9	0	9	19	0	15	0	0	0	(19)	0	(15)	0	0	0	
030	Government institutions	1,947	1,543	382	66	0	66	(3)	0	(3)	(35)	0	(35)	0	304	28	
040	Banks	68,501	68,324	178	11	0	б	(38)	(2)	(36)	(6)	0	(1)	0	296	0	
050	Other financial companies	12,847	11,775	995	92	0	75	(11)	(9)	(2)	(60)	0	(42)	0	4,434	26	
060	Non-financial companies	52,852	41,302	10,515	2,050	0	1,514	(273)	(80)	(190)	(851)	0	(671)	(234)	31,121	529	
070	o/w SMEs	3,922	3,260	662	75	0	74	(17)	(6)	(12)	(50)	0	(50)	0	2,660	15	
	Households	844	835	9	17	0	17	(2)	(1)	0	(14)	0	(14)	0	815	3	
	Debt securities	11,815	10,114	63	140	0	88	(1)	(1)	0	(98)	0	(88)	0	0	0	
100	Government	35	35	0	0	0	0	0	0	0	0	0	0	0	0	0	
110		4,791	4,745	44	0	0	0	0	0	0	0	0	0	0	0	0	
120	Banks Other financial companies	3,637 2,556	3,603	19	84	0	84	0	0	0	(84)	0	(84)	0	0	0	
140	Non-financial	795	701	0	56	0	4	(1)	(1)	0	(14)	0	(4)	0	0	0	
	Off-balance sheet exposures	106,992	98,827	7,876	435	0	430	178	50	111	19	0	19	0	47,622	234	
	Central banks	113	113	0		0		0	0	0	0	0	0	0	68	0	
	Government																
170		2,120	1,914	207	0	0	0	0	0	0	0	0	0	0	460	0	
180		8,317	7,707	610	3	0	3	2	1	1	0	0	0	0	448	0	
190	Other financial companies	24,025	23,052	973	0	0	0	3	3	1	0	0	0	0	14,200	0	
200		72,317	65,943	6,085	431	0	426	172	46	110	19	0	18	0	32,372	234	
	Households	99	98	1	1	0	1	0	0	0	0	0	0	0	75	1	
220	TOTAL	306,799	283,704	20,034	2,830	0	2,211	(509)	(144)	(345)	(1,101)	0	(884)	(234)	84,835	820	

# Performing and non-performing exposures and corresponding provisions (EU CR1)

Exposures recognized at amortized cost.
 Excluding depreciated assets upon origination or acquisition.

# Change in the stock of non-performing loans and advances (EU CR2)

(in millior	is of euros)	Gross carrying amount
010	Initial stock of non-performing loans and advances	3,098
020	Inflows of non-performing loans and advances	794
030	Outflows of non-performing loans and advances	(1,695)
040	Outflows due to write-offs	(467)
050	Outflows due to other situations	(1,228)
060	Final stock of non-performing loans and advances	2,255

# Quality of non-performing exposures by geographical area (EU CQ4)

(in millic	ins of euros)	Gross carrying amount/ nominal amount	o/w default	Accumulated impairment	Provisions for off-balance sheet commitments and financial guarantees given	Cumulative negative changes in fair value due to credit risk on non-performing exposures
010	On-balance sheet exposures	151,211	2,395	(1,408)		(2)
020	France	90,949	804	(408)		0
030	United States	13,327	182	(93)		0
070	Other countries	46,935	1,409	(907)		(2)
080	Off-balance sheet exposures	107,427	435		197	
090	France	42,503	35		129	
100	United States	28,802	212		24	
140	Other countries	36,122	188		44	
150	TOTAL	258,638	2,830	(1,408)	197	(2)

# Credit quality of loans and advances granted to non-financial companies by industry (EU CQ5)

(in millio	ns of euros)	Gross carrying amount	O/w non-performing	Accumulated impairment	Cumulative negative changes in fair value due to credit risk on non-performing exposures
010	A Agriculture, forestry and fishing	160	1	(1)	0
020	B Extractive industries	3.595	175	(102)	0
030	C Manufacturing industry	6,509	228	(144)	0
040	D Production and distribution of electricity, gas, steam and air conditioning	5,342	138	(29)	0
050	E Water supply	316	0	(1)	0
060	F Building and public works services	1,643	57	(35)	0
070	G Retail	7,377	516	(269)	0
080	H Transportation and storage	2,237	69	(41)	0
090	I Accommodation and catering	809	18	(55)	0
100	J Information and communication	1,796	17	(18)	0
110	K Financial and insurance activities	10,581	288	(252)	0
120	L Real estate activities	7,604	143	(65)	0
130	M Professional, scientific and technical activities	2,516	127	(31)	0
140	N Administrative and support service activities	2,171	138	(49)	0
150	O Public administration and defense, compulsory social security	0	0	0	0
160	P Education	30	1	(1)	0
170	Q Human health and social action	396	99	(12)	0
180	R Arts, entertainment and recreational activities	923	27	(14)	0
190	S Other services	897	7	(4)	0
200	LOANS AND ADVANCES	54,902	2,050	(1,124)	0

## Collateral obtained by taking possession and execution processes (EU CQ7)

#### Collateral obtained by taking possession

s of euros)	Value at initial recognition	Cumulative negative changes
Property, plant and equipment	0.0	0.0
Other than property, plant and equipment	153.4	(6.4)
Residential real estate	0.0	0.0
Commercial real estate	0.0	0.0
Movable assets	0.0	0.0
Shareholders' equity and debt securities	153.4	(6.4)
Others	0.0	0.0
TOTAL	153.4	(6.4)
	Property, plant and equipment         Other than property, plant and equipment         Residential real estate         Commercial real estate         Movable assets         Shareholders' equity and debt securities         Others	r of euros)recognitionProperty, plant and equipment0.0Other than property, plant and equipment153.4Residential real estate0.0Commercial real estate0.0Movable assets0.0Shareholders' equity and debt securities153.4Others0.0

At December 31, 2022, Natixis has assets on its balance sheet obtained by taking possession of guarantees. These are variable-income securities classified as financial assets at fair value through other comprehensive income for  $\leq$ 147 million at December 31, 2022 ( $\leq$ 153.4 million initial value) and corresponding to securities received as part of the exercise of a guarantee.

### C - Credit risk: standard approach

### Credit risk exposures: standard approach

### Standard approach - Credit risk exposure and CRM effects (EU CR4)

			before CCF ore CRM		s after CCF ter CRM	RWA and RWA density		
Ехр	osure classes (in millions of euros)	On-balance sheet exposures	Off-balance sheet exposures	On-balance sheet exposures	Off-balance sheet exposures	RWA	RWA density (in %)	
1	Central governments or central banks	3,914		4,063	12	1,334	33%	
2	Regional governments or local authorities	187		193		32	17%	
3	Public sector entities	619	216	659	107	63	8%	
4	Multilateral development banks							
5	International organizations	163		163				
6	Institutions*	68,881	3,807	73,565	4,524	316	0%	
7	Corporates	3,029	1,211	2,628	334	2,120	72%	
8	Retail	875	186	233	23	179	70%	
9	Exposures secured by mortgages on immovable property	327	2	327	1	138	42%	
10	Defaulted exposures	68	1	57	0	72	126%	
11	Particularly high risk exposures							
12	Covered bonds							
13	Institutions and corporates with a short-term credit assessment	43	8	44	1	35	76%	
14	Collective investments undertakings							
15	Equities							
16	Other items	6,248		6,248		5,994	96%	
17	TOTAL	84,355	5,431	88,179	5,004	10,283	11%	

\* Mainly exposures with Groupe BPCE institutions

# SA – Exposures (EAD) by asset classes and risk weighting (CR5)

								Risk	weighti	ng								o/w
Exposure clo (in millions of eu		0%	2%	4%	10%	20%	35%	50%	70%	75%	100%	150%	250%	370%	1,250%	Others	Total	unrated
Central gov 1 banks	vernments or central	3,541									0		533				4,075	40
Regional go 2 authorities	overnments or local	31				161											193	144
3 Public sect	or entities	483				265		16			1						766	34
4 Multilateral	development banks																	
5 Internation	al organizations	163															163	163
6 Institutions		75,832	1,732			294		16			215						78,089	77,779
7 Corporates	;	357				10	358	198	252		1,768	19					2,962	2,726
8 Retail expo	sures									256							256	255
Exposures 9 on immova	secured by mortgages ble property						175	153									328	328
10 Defaulted e	exposures										27	30					57	57
11 Particularly	high risk exposures																	
12 Covered bo	onds																	
	to institutions and with a short-term ssment					12		17			3	14					45	
Units or sh 14 for collectiv	ares of undertakings ve investment																	
15 Equity expo	osures																	
16 Other items	3	31									5,354					863	6,248	6,242
17 TOTAL		80,438	1,732			743	533	400	252	256	7,369	63	533			863	93,183	87,768

# D - Credit risk: internal ratings-based approach

## PD and LGD by geographic area (NX16)

Geographic area (in %)	EAD (in millions of euros)	PD MP	LGD MP
Africa	3,270	6.4%	42.0%
Others	8,744	2.2%	32.4%
Asia	14,138	1.9%	39.3%
Europe (outside EU)	17,089	2.0%	33.5%
European Union	31,631	1.3%	28.3%
North and South America	50,919	2.0%	23.6%
France	75,129	1.2%	17.4%
TOTAL AS AT 31/12/2022	200,919	1.6%	24.7%
TOTAL AS AT 31/12/2021	208,197	2.1%	23.9%

## RWA flow statements of credit risk exposures under the IRB approach (CR8)

(in m	illions of euros)	Risk-weighted exposure amount
1	RISK-WEIGHTED EXPOSURE AMOUNT AT THE END OF THE PREVIOUS REPORTING PERIOD (31/12/2021)	38,750
2	Asset size (+/-)	232
3	Asset quality (+/-)	315
4	Model updates (+/-)	
5	Methodology and policy (+/-)	
6	Acquisitions and disposals (+/-)	
7	Foreign exchange movements (+/-)	288
8	Others (+/-) *	(1,885)
9	RISK-WEIGHTED EXPOSURE AMOUNT AT THE END OF THE REPORTING PERIOD (31/12/2022)	37,700

\* -€914 million in notes for guarantees included in Others.

## IRB - internal rating - credit risk exposures by portfolio and PD range (CR6)

<b>A-IRB</b> (in millions of euros)		On- balance sheet exposures	Off- balance sheet exposures before CCF	Weighted average CCF	Exposures after CCF and after CRM	Weighted average PD (in %)	Number of obligors	Weighted average LGD (in %)	Weighted average maturity (in years)	Weighted exposure amount after supple- mentary factors	Density of weighted exposure amount	Amount of expected losses	Value adjust- ment and provisions
Central	0.00 to < 0.15	50,577	1,106	98.23%	51,856			9.23%		50	0.10%	0	(0)
govern- ments	0.00 to < 0.10	50,577	1,106	98.23%	51,856			9.23%		50	0.10%	0	(0)
or central	0.10 to < 0.15												
banks	0.15 to < 0.25	23			249			7.81%	3	1	0.45%	0	(0)
	0.25 to < 0.50	42	207	100.00%	303	0.02%		12.86%	4	12	4.00%	0	(0)
	0.50 to < 0.75				311			7.07%	3				(0)
	0.75 to < 2.50				1,331	0.01%		11.04%	3	30	2.22%	0	(0)
	0.75 to < 1.75				490			13.10%	3	16	3.17%	0	(0)
	1.75 to < 2.50				842	0.02%		9.84%	3	14	1.67%	0	(0)
	2.50 to < 10.00	236	108	100.00%	1,358	0.09%		11.37%	3	77	5.68%	1	(1)
	2.50 to < 5.00	236	108	100.00%	685	0.17%		10.45%	3	55	8.09%	1	(1)
	5.00 to < 10.00				672	0.01%		12.31%	4	22	3.22%	0	(0)
	10.00 to < 100.00	47			77	16.32%		38.05%	1	150	195.59%	8	(35)
	10.00 to < 20.00				30			7.10%	1				
	20.00 to < 30.00	47			47	26.76%		57.86%	1	150	320.78%	8	(35)
	30.00 to < 100.00												
	100.0 (default)	83			251	21.87%		28.92%	2	1	0.38%	65	(65)
	Sub-total	51,008	1,420	<b>98.62</b> %	55,737	0.12%		9.46%	0	321	0.58%	73	(101)

<b>A-IRB</b> (in million: of euros)		On- balance sheet exposures	Off- balance sheet exposures before CCF	Weighted average CCF	Exposures after CCF and after CRM	Weighted average PD (in %)	Number of obligors	Weighted average LGD (in %)	Weighted average maturity (in years)	Weighted exposure amount after supple- mentary factors	Density of weighted exposure amount	Amount of expected losses	Value adjust- ment and provisions
Insti-	0.00 to < 0.15	5,104	1,259	48.98%	4,983	0.04%		40.58%	1	506	10.16%	1	(0)
tutions	0.00 to < 0.10	5,104	1,259	48.98%	4,983	0.04%		40.58%	1	506	10.16%	1	(0)
	0.10 to < 0.15												
	0.15 to < 0.25	136	86	20.04%	170	0.18%		34.71%	1	40	23.80%	0	(0)
	0.25 to < 0.50	276	140	76.16%	391	0.29%		45.33%		158	40.26%	1	(0)
	0.50 to < 0.75	41	309	21.61%	407	0.17%		41.79%	1	142	35.04%	0	(0)
	0.75 to < 2.50	35	386	27.25%	656	0.27%		43.12%	2	288	43.96%	1	(1)
	0.75 to < 1.75	28	315	28.88%	478	0.31%		45.36%	2	240	50.12%	1	(0)
	1.75 to < 2.50	7	71	20.00%	177	0.17%		37.09%	2	48	27.32%	0	(0)
	2.50 to < 10.00	152	1,050	23.87%	572	2.09%		65.64%	1	929	160.000	10	(E)
	2.50 to < 5.00	132	996	23.87%	535	2.09%		66.26%	1	853	162.33% 159.46%	9	(5)
	5.00	142	990	24.00%	000	Z.UZ /0		00.20%	I	000	139.40%	9	(3)
	to < 10.00	10	55	20.51%	38	3.13%		56.87%	1	76	203.25%	1	(2)
	10.00 to < 100.00	0			12	0.18%		35.94%	2	3	25.17%	0	(0)
	10.00 to < 20.00	0			12	0.18%		35.94%	2	3	25.17%	0	(0)
	20.00 to < 30.00												
	30.00 to < 100.00												
	100.0 (default)	25	8	49.35%	68	42.33%		60.05%	2	14	21.23%	19	(19)
	Sub-total	5,769	3,238	36.05%	7,259	0.64%		43.15%	1	2,082	28.68%	32	(26)
Corpo-	0.00 to < 0.15	97	2	20.00%	0	0.14%		43.76%	1	0	21.54%	0	(0)
rates – SMEs	0.00 to < 0.10	97	0	20.00%	0	0.03%		43.76%	4	0	20.51%	0	(0)
	0.10 to < 0.15	0	2	20.00%	0	0.15%		43.76%	1	0	21.62%	0	(0)
	0.15 to < 0.25	12	3	20.00%	12	0.17%		42.09%		2	16.98%	0	(0)
	0.25 to < 0.50	45	118	99.46%	158	0.39%		20.01%	4	38	24.10%	0	(0)
	0.50 to < 0.75	180	161	98.65%	315	0.57%		36.11%	3	177	56.22%	1	(1)
	0.75 to < 2.50	548	171	96.47%	630	1.48%		39.39%	2	456	72.42%	4	(3)
	0.75 to < 1.75	477	148	97.60%	527	1.36%		41.23%	2	379	71.93%	3	(3)
	1.75 to < 2.50	71	23	89.06%	103	2.10%		29.95%	4	77	74.97%	1	(1)
	2.50 to < 10.00	230	75	96.89%	227	3.59%		36.83%	2	187	82.56%	3	(5)
	2.50 to < 5.00	201	71	96.95%	210	3.39%		36.36%	2	169	80.30%	3	(4)
	5.00 to < 10.00	29	4	95.85%	16	6.20%		42.85%	2	18	111.45%	0	(0)
	10.00 to < 100.00	13	19	68.62%	13	12.48%		42.01%	2	19	154.74%	1	(0)
	10.00 to < 20.00	13	18	72.01%	12	12.43%		42.01%	2	19	154.50%	1	(0)
	20.00 to < 30.00												
	30.00 to < 100.00		1	20.00%	0	30.95%		43.76%	1	0	244.84%	0	(0)
	100.0 (default)	26	8	88.25%	21	100.00%		43.65%	3	26	122.72%	9	(9)
	Sub-total	1,150	557	95.99%	1,378	3.12%		36.10%	2	907	<b>65.85</b> %	17	(18)

 $\Box$ 

<b>A-IRB</b> (in million of euros)		On- balance sheet exposures	Off- balance sheet exposures before CCF	Weighted average CCF	Exposures after CCF and after CRM	Weighted average PD (in %)	Number of obligors	Weighted average LGD (in %)	Weighted average maturity (in years)	Weighted exposure amount after supple- mentary factors	Density of weighted exposure amount	Amount of expected losses	Value adjust- ment and provisions
Corpo-	0.00 to < 0.15	1,329	675	92.87%	1,810	0.06%		17.82%	4	207	11.42%	0	(1)
rates – Specia-	0.00 to < 0.10	1,329	675	92.87%	1,810	0.06%		17.82%	4	207	11.42%	0	(1)
lized	0.10 to < 0.15												
Lending	0.15 to < 0.25	721	622	93.63%	1,235	0.16%		12.32%	3	168	13.57%	0	(1)
	0.25 to < 0.50	1,657	1,162	72.95%	2,048	0.30%		15.30%	3	425	20.74%	1	(2)
	0.50 to < 0.75	3,320	3,758	65.77%	4,683	0.52%		17.94%	3	1,339	28.59%	4	(3)
	0.75 to < 2.50	6,835	4,493	58.76%	6,927	1.24%		19.11%	3	3,168	45.74%	16	(39)
	0.75 to < 1.75	5,175	3,680	58.97%	5,506	1.04%		19.12%	3	2,372	43.07%	11	(18)
	1.75 to < 2.50	1,660	812	57.80%	1,422	2.00%		19.08%	3	797	56.05%	5	(20)
	2.50 to < 10.00	1,811	568	49.62%	1,311	4.21%		18.89%	2	831	63.37%	10	(47)
	2.50 to < 5.00	949	223	59.47%	728	2.99%		18.77%	2	400	54.97%	4	(13)
	5.00 to < 10.00	861	345	43.25%	583	5.73%		19.03%	3	431	73.87%	6	(34)
	10.00 to < 100.00												
	10.00 to < 20.00												
	20.00 to < 30.00												
	30.00 to < 100.00												
	100.0 (default)	376	160	66.64%	403	100.00%		60.43%	3	284	70.33%	106	(106)
0	Sub-total	16,050	11,438	66.07%	18,418	3.14%		18.70%	<b>3</b>	6,421	34.86%	138	(198)
Corpo- rates –	0.00 to < 0.15	11,862	23,689	68.45%	21,371	0.05%		36.25%		3,144	14.71%	4	(13)
Other	0.00 to < 0.10	11,848	23,548	68.32%	21,317	0.05%		36.26%	2	3,130	14.68%	4	(13)
	0.10 to < 0.15	5 157	141	90.23%	10.260	0.13%		33.04%	2	14	25.61%		(0)
	0.15 to < 0.25 0.25 to < 0.50	5,157	10,057 8,316	74.20%	9,892	0.12%		32.27%	2	2,232	21.76% 29.03%	6	(7)
	0.23 to < 0.30	6,191		68.48% 69.40%	7,784	0.22%		31.46% 32.41%	2	2,872 3,016	38.75%	10	(7)
	0.75 to < 2.50	4,031 8,186	9,127 9,880	64.07%	12,009	1.01%		31.75%	2	6,923	57.65%	40	(47)
	0.75 to < 2.50	6,438	6,937	64.07%	9,475	0.80%		31.75%	2	5,031	53.09%	25	(47)
	1.75 to < 2.50	1,747	2,943	62.90%	2,534	1.79%		31.07%	2	1,892	74.66%	15	
	2.50 to < 10.00	4,575	4,192	71.49%	6,414	3.88%		32.04%	3	6,620	103.22%	86	(20)
	2.50 to < 5.00	2,930	3,228	69.67%	4,361	3.04%		33.44%	3	4,129	94.69%	46	(100)
	5.00	2,500	0,220		.,	0.01.0				1,125			(07)
	to < 10.00	1,645	964	77.60%	2,053	5.68%		33.71%	3	2,491	121.32%	40	(90)
	to < 100.00	527	192	65.11%	572	7.79%		33.82%	1	479	83.77%	14	(10)
	to < 20.00	433	156	65.14%	461	6.45%		34.47%	1	373	80.83%	10	(7)
	to < 30.00 30.00	24	25	64.30%	35	24.77%		30.99%	2	62	175.11%	3	(2)
	to < 100.00 100.0	70	11	66.48%	75	8.07%		31.18%	1	45	59.13%	2	(1)
	(default)	2,116	254	31.48%	2,056	94.30%		41.72%	2	1,449	70.51%	1,079	(1,079)
	Sub-total	42,646	65,708	<b>68.85</b> %	70,357	3.45%		33.70%	2	26,735	38.00%	1,243	(1,328)

<b>A-IRB</b> (in millions of euros)		On- balance sheet exposures	Off- balance sheet exposures before CCF	Weighted average CCF	Exposures after CCF and after CRM	Weighted average PD (in %)	Number of obligors	Weighted average LGD (in %)	Weighted average maturity (in years)	Weighted exposure amount after supple- mentary factors	Density of weighted exposure amount	Amount of expected losses	Value adjust- ment and provisions
Retail -	0.00 to < 0.15												
Secured	0.00 to < 0.10												
by real estate	0.10 to < 0.15												
SME	0.15 to < 0.25												
	0.25 to < 0.50												
	0.50 to < 0.75												
	0.75 to < 2.50												
	0.75 to < 1.75												
	1.75 to < 2.50												
	2.50												
	to < 10.00 2.50 to < 5.00												
	5.00												
	to < 10.00												
	10.00 to < 100.00												
	10.00 to < 20.00												
	20.00 to < 30.00												
	30.00 to < 100.00												
	100.0 (default)												
	Sub-total												
Retail - Secured	0.00 to < 0.15												
by real	0.00 to < 0.10												
estate non-SME	0.10 to < 0.15												
	0.15 to < 0.25												
	0.25 to < 0.50												
	0.50 to < 0.75												
	0.75 to < 2.50												
	0.75 to < 1.75												
	1.75 to < 2.50												
	2.50 to < 10.00												
	2.50 to < 5.00												
	5.00 to < 10.00												
	10.00 to < 100.00												
	10.00 to < 20.00												
	20.00 to < 30.00												
	30.00 to < 100.00												
	100.0 (default)												
	Sub-total												
	Sub-total												



<b>A-IRB</b> (in millions of euros)		On- balance sheet exposures	Off- balance sheet exposures before CCF	Weighted average CCF	Exposures after CCF and after CRM	Weighted average PD (in %)	Number of obligors	Weighted average LGD (in %)	Weighted average maturity (in years)	Weighted exposure amount after supple- mentary factors	Density of weighted exposure amount	Value adjust- ment and provisions
Retail -	0.00 to < 0.15											
	0.00 to < 0.10											
revolving	0.10 to < 0.15											
	0.15 to < 0.25											
	0.25 to < 0.50											 
	0.50 to < 0.75											
	0.75 to < 2.50											 
	0.75 to < 1.75											
	1.75 to < 2.50											
	2.50											
	to < 10.00											
	2.50 to < 5.00											
	5.00											
	to < 10.00											
	10.00 to < 100.00											
	10.00 to < 20.00											
	20.00 to < 30.00											
	30.00 to < 100.00											
	100.0 (default)											
	Sub-total											
Retail -	0.00 to < 0.15											
Other SMEs	0.00 to < 0.10											
	0.10 to < 0.15											
	0.15 to < 0.25											
	0.25 to < 0.50											
	0.50 to < 0.75											
	0.75 to < 2.50											
	0.75 to < 1.75											
	1.75 to < 2.50											
	2.50 to < 10.00											
	2.50 to < 5.00											
	5.00 to < 10.00											
	10.00 to < 100.00											
	10.00 to < 20.00											 
	20.00 to < 30.00											
	30.00 to < 100.00											 
	100.0 (default)											 
	Sub-total											
	Sub-total											

<b>A-IRB</b> (in millions of euros)		On- balance sheet exposures	Off- balance sheet exposures before CCF	Weighted average CCF	Exposures after CCF and after CRM	Weighted average PD (in %)	Number of obligors	Weighted average LGD (in %)	Weighted average maturity (in years)	Weighted exposure amount after supple- mentary factors	Density of weighted exposure amount	Amount of expected losses	Value adjust- ment and provisions
Retail -	0.00 to < 0.15												
Other	0.00 to < 0.10												
non- SMEs	0.10 to < 0.15												
	0.15 to < 0.25												
	0.25 to < 0.50												
	0.50 to < 0.75												
	0.75 to < 2.50												
	0.75 to < 1.75												
	1.75 to < 2.50												
	2.50 to < 10.00												
	2.50 to < 5.00												
	5.00 to < 10.00												
	10.00 to < 100.00												
	10.00 to < 20.00												
	20.00 to < 30.00												
	30.00 to < 100.00												
	100.0 (default)												
	Sub-total												
A-IRB	0.00 to < 0.15	68,969	26,732	69.38%	80,020	0.02%		18.59%	1	3,907	4.88%	5	(15)
	0.00 to < 0.10	68,955	26,589	69.27%	79,966	0.02%		18.58%	1	3,893	4.87%	5	(15)
	0.10 to < 0.15	15	143	89.37%	55	0.13%		33.11%	2	14	25.59%	0	(0)
	0.15 to < 0.25	6,049	10,769	74.88%	11,926	0.12%		29.74%	2	2,443	20.49%	4	(8)
	0.25 to < 0.50	8,211	9,944	70.13%	12,792	0.23%		28.72%	2	3,505	27.40%	8	(10)
	0.50 to < 0.75	7,572	13,354	67.63%	13,501	0.42%		27.18%	2	4,675	34.63%	15	(11)
	0.75 to < 2.50	15,604	14,929	61.89%	21,554	1.01%		26.98%	2	10,866	50.41%	61	(91)
	0.75 to < 1.75	12,119	11,080	62.13%	16,477	0.86%		27.63%	2	8,037	48.78%	40	(49)
	1.75 to < 2.50	3,485	3,848	61.19%	5,077	1.51%		24.87%	2	2,828	55.70%	22	(42)
	2.50 to < 10.00	7,004	5,994	61.90%	9,882	3.29%		30.48%	3	8,645	87.48%	110	(214)
	2.50 to < 5.00	4,459	4,625	60.48%	6,520	2.66%		32.17%	3	5,607	86.00%	62	(88)
	5.00 to < 10.00	2,546	1,368	66.71%	3,363	4.53%		27.19%	3	3,038	90.34%	48	(126)
	10.00 to < 100.00	587	211	65.43%	673	8.71%		34.49%	1	651	96.74%	23	(45)
	10.00 to < 20.00	446	174	65.85%	516	6.07%		33.10%	1	395	76.59%	10	(8)
	20.00 to < 30.00	71	25	64.30%	82	25.91%		46.33%	1	212	258.27%	10	(36)
	30.00 to < 100.00	70	13	61.81%	75	8.08%		31.19%	1	45	59.21%	2	(1)
	100.0 (default)	2,626	429	45.94%	2,799	87.41%		43.72%	2	1,775	63.40%	1,278	(1,278)
TOTAL AS AT 31/12/2022	2	116,623	82,361	67.87%	153,148	2.07%		23.54%	2	36,466	23.81%	1,504	(1,670)



<b>F-IRB</b> (in millions of euros)	S PD scale	On-balance sheet exposures	Off- balance sheet exposures before CCF	Weighted average CCF	Exposures after CCF and after CRM	Weighted average PD (in %)	Number of obligors	Weighted average LGD (in %)		Weighted exposure amount after supple- mentary factors	Density of weighted exposure amount	Amount of expected losses	Value adjustment and provisions
Central	0.00 to < 0.15	3			3		1	45.00%	2				
govern- ments	0.00 to < 0.10	3			3		1	45.00%	2				
	0.10 to < 0.15												
banks	0.15 to < 0.25												
	0.25 to < 0.50	649			649	0.38%	3	45.00%	2	421	64.85%	1	(0)
	0.50 to < 0.75												
	0.75 to < 2.50												
	0.75 to < 1.75												
	1.75 to < 2.50												
	2.50												
	to < 10.00												
	2.50 to < 5.00												
	5.00 to < 10.00												
	10.00 to < 100.00												
	10.00 to < 20.00												
	20.00 to < 30.00												
	30.00 to < 100.00												
	100.0 (default)	(50			(50	0.00%		45.00%		401	CA 55%		(0)
Inchitu	Sub-total	652	0	E0.00%	652	0.38%	4	45.00%	2	421	64.55%	1	(0)
Institu- tions	0.00 to < 0.15		8	50.00%	4	0.07%	13	45.00% 45.00%	2	1	33.67%	0	(0)
	0.00 to < 0.10 0.10 to < 0.15		8	50.00%	4	0.07%	13	45.00%	2	1	33.67%	0	(0)
	0.15 to < 0.25		1	50.00%	1	0.20%	5	45.00%	2	0	59.56%	0	(0)
	0.15 to < 0.25 0.25 to < 0.50		0	50.00%	0	0.20%	1	45.00%	2	0	82.89%	0	(0)
	0.23 to < 0.30		86	74.91%	65	0.50%	2	11.38%	2	13	20.34%	0	(0)
	0.75 to < 2.50	0	1	50.00%	03	0.00%	3	45.00%	2	0	123.90%	0	(0)
	0.75 to < 1.75	0	1	50.00%	0	0.97%	3	45.00%	2	0	123.90%	0	(0)
	1.75 to < 2.50			00.00%	0	0.5770	0	40.00%	2		120.90%	0	(0)
	2.50									-			
	to < 10.00		0	50.00%	0	3.14%	1	45.00%	2	0	168.28%	0	(0)
	2.50 to < 5.00		0	50.00%	0	3.14%	1	45.00%	2	0	168.28%	0	(0)
	5.00 to < 10.00												
	10.00 to < 100.00												
	10.00 to < 20.00												
	20.00 to < 30.00												
	30.00 to < 100.00												
	100.0 (default) Sub-total	0	97	72.10%	70	0.57%	25	1 <b>4.02</b> %	2	14	22.33%	0	(0)
	Sub-total	U	3/	12.10/0	70	0.57%	20	14.02%	2	16	22.33%	U	(0)

<b>F-IRB</b> (in millions of euros)	S PD scale	On-balance sheet exposures	Off- balance sheet exposures before CCF	Weighted average CCF	Exposures after CCF and after CRM	Weighted average PD (in %)	Number of obligors	Weighted average LGD (in %)	Weighted average maturity (in years)	Weighted exposure amount after supple- mentary factors	Density of weighted exposure amount	Amount of expected losses	Value adjustment and provisions
Corpo-	0.00 to < 0.15												
rates – SMEs	0.00 to < 0.10												
SMES	0.10 to < 0.15												
	0.15 to < 0.25	0			0	0.17%	1	45.00%	2	0	36.20%	0	
	0.25 to < 0.50												
	0.50 to < 0.75												
	0.75 to < 2.50	2	0	20.00%	2	2.17%	5	44.43%	2	1	74.92%	0	(0)
	0.75 to < 1.75	0			0	1.69%	1	45.00%	2	0	115.92%	0	(0)
	1.75 to < 2.50	2	0	20.00%	2	2.19%	4	44.40%	2	1	72.83%	0	(0)
	2.50 to < 10.00	176	101	36.12%	202	4.31%	189	43.99%	2	229	113.38%	4	(2)
	2.50 to < 5.00	129	84	35.73%	150	3.54%	132	43.82%	2	167	110.68%	2	(1)
	5.00 to < 10.00	47	16	38.13%	51	6.57%	57	44.49%	2	62	121.27%	1	(1)
	10.00 to < 100.00	29	15	31.52%	32	21.64%	77	43.90%	2	51	158.36%	3	(2)
	10.00 to < 20.00	17	12	34.63%	20	12.17%	54	43.54%	2	29	145.06%	1	(1)
	20.00 to < 30.00												
	30.00 to < 100.00	11	3	20.00%	12	37.56%	23	44.51%	2	22	180.72%	2	(1)
	100.0 (default)	15	3	22.29%	16	100.00%	44	44.28%	2			7	(3)
	Sub-total	222	119	35.15%	252	12.48%	316	44.00%	2	281	111.80%	14	(7)
Corpo- rates –	0.00 to < 0.15												
Specia-	0.00 to < 0.10												
lized Lending	0.10 to < 0.15												
Ĵ	0.15 to < 0.25												
	0.25 to < 0.50												
	0.50 to < 0.75												
	0.75 to < 2.50												
	0.75 to < 1.75												
	1.75 to < 2.50												
	2.50 to < 10.00												
	2.50 to < 5.00 5.00												
	to < 10.00												
	10.00 to < 100.00												
	10.00 to < 20.00												
	20.00 to < 30.00												
	30.00 to < 100.00												
	100.0 (default)												
	Sub-total												



<b>F-IRB</b> (in millions of euros)	PD scale	On-balance sheet exposures	Off- balance sheet exposures before CCF	Weighted average CCF	Exposures after CCF and after CRM	Weighted average PD (in %)	Number of obligors	Weighted average LGD (in %)	Weighted average maturity (in years)	Weighted exposure amount after supple- mentary factors	Density of weighted exposure amount	Amount of expected losses	Value adjustment and provisions
Corpo-	0.00 to < 0.15												
rates – Other	0.00 to < 0.10												
e uner	0.10 to < 0.15												
	0.15 to < 0.25												
	0.25 to < 0.50												
	0.50 to < 0.75												
	0.75 to < 2.50	85	12	20.30%	87	1.90%	16	44.90%	2	104	119.14%	1	(0)
	0.75 to < 1.75	37	3	20.00%	38	1.52%	6	44.88%	2	42	112.08%	0	(0)
	1.75 to < 2.50	48	9	20.40%	49	2.19%	10	44.92%	2	62	124.50%	0	(0)
	2.50 to < 10.00	153	56	56.96%	178	4.36%	109	44.56%	2	253	142.43%	3	(1)
	2.50 to < 5.00	112	42	64.03%	132	3.42%	73	44.60%	2	178	134.49%	2	(1)
	5.00 to < 10.00	42	14	35.33%	45	7.12%	36	44.45%	2	75	165.80%	1	(0)
	10.00 to < 100.00	66	19	57.86%	74	16.98%	44	44.44%	2	160	216.46%	6	(2)
	10.00 to < 20.00	52	17	61.73%	60	12.07%	37	44.45%	2	128	211.65%	3	(1)
	20.00 to < 30.00												
	30.00 to < 100.00 100.0	13	2	20.00%	13	39.08%	7	44.41%	2	32	238.10%	2	(1)
	(default)	7	6	20.07%	9	100.00%	10	44.33%	2			4	(2)
	Sub-total	311	93	50.14%	347	8.79%	179	<b>44.61</b> %	2	516	148.80%	14	(5)
F-IRB	0.00 to < 0.15	3	8	50.00%	7	0.04%	14	45.00%	2	1	19.53%	0	(0)
	0.00 to < 0.10	3	8	50.00%	7	0.04%	14	45.00%	2	1	19.53%	0	(0)
	0.10 to < 0.15												
	0.15 to < 0.25	0	1	50.00%	1	0.20%	6	45.00%	2	0	59.56%	0	(0)
	0.25 to < 0.50	649	0	50.00%	650	0.38%	4	45.00%	2	421	64.86%	1	(0)
	0.50 to < 0.75		86	74.91%	65	0.60%	2	11.38%	2	13	20.34%	0	(0)
	0.75 to < 2.50	87	13	21.92%	89	1.90%	24	44.89%	2	106	118.20%	1	(0)
	0.75 to < 1.75	37	4	25.84%	38	1.52%	10	44.88%	2	43	112.21%	0	(0)
	1.75 to < 2.50	49	9	20.39%	51	2.19%	14	44.90%	2	63	122.64%	1	(0)
	2.50 to < 10.00	329	157	43.59%	379	4.33%	299	44.26%	2	482	126.98%	7	(3)
	2.50 to < 5.00	241	107	45.19%	283	3.48%	206	44.19%	2	345	121.84%	4	(2)
	5.00 to < 10.00	89	30	36.85%	96	6.83%	93	44.47%	2	137	142.07%	3	(1)
	10.00 to < 100.00	94	35	46.14%	106	18.40%	121	44.28%	2	211	198.76%	9	(4)
	10.00 to < 20.00	70	30	50.61%	81	12.10%	91	44.22%	2	157	194.90%	4	(2)
	20.00 to < 30.00												
	30.00 to < 100.00	24	5	20.00%	25	38.36%	30	44.46%	2	54	210.94%	4	(2)
	100.0 (default)	22	9	20.80%	24	100.00%	54	44.30%	2			11	(5)
TOTAL AS AT 31/12/202	2	1,185	310	51.26%	1,321	4.90%	524	43.07%	2	1,234	93.44%	29	(12)

# Internal rating - Post-control of PD by exposure category (fixed PD scale) (EU CR9)

## Advanced IRB

Number of obligors at the end	
of the previous year	

	PD scale	of the previous year					
Exposure classes			o/w number of obligors who defaulted during the year	Average default rate observed (in %)	Weighted average PD (in %)	Average PD (in %)	Average annual historic default rate observed (in %)
Central governments	0.00 to < 0.15	52					
or central banks	0.00 to < 0.10	52					
-	0.10 to < 0.15						
-	0.15 to < 0.25	4				0.2%	
-	0.25 to < 0.50	2			0.0%	0.4%	
	0.50 to < 0.75	£			0.0%	0.470	
-	0.75 to < 2.50				0.0%		
	0.75 to < 1.75				0.0%		
	1.75 to < 2.5				0.0%		
-	2.50 to < 10.00	8			0.1%	3.2%	
-							
-	2.5 to < 5	8			0.2%	3.2%	
-	5 to < 10				0.0%		
-	10.00 to < 100.00	7	1	14.3%	16.3%	23.4%	4.0%
-	10 to < 20						
-	20 to < 30	7	1	14.3%	26.8%	23.4%	4.0%
	30.00 to < 100.00						
	100.0 (default)	7			21.9%	100.0%	
Institutions	0.00 to < 0.15	193			0.0%	0.1%	
	0.00 to < 0.10	193			0.0%	0.1%	
_	0.10 to < 0.15						
-	0.15 to < 0.25	32			0.2%	0.2%	
-	0.25 to < 0.50	33			0.3%	0.3%	
-	0.50 to < 0.75	22	1	4.6%	0.2%	0.6%	0.7%
-	0.75 to < 2.50	40			0.3%	1.6%	
-	0.75 to < 1.75	21			0.3%	1.2%	
-	1.75 to < 2.5	19			0.2%	2.1%	
-	2.50 to < 10.00	51			2.1%	3.8%	
-	2.5 to < 5	42			2.0%	3.4%	
-	5 to < 10	9			3.1%	5.7%	
-	10.00 to < 100.00	1			0.2%	10.6%	
-							
=	10 to < 20	1			0.2%	10.6%	
-	20 to < 30						
-	30.00 to < 100.00						
	100.0 (default)	5			42.3%	100.0%	
Corporates – SMEs	0.00 to < 0.15	15			0.1%	0.1%	0.2%
-	0.00 to < 0.10	14			0.0%	0.1%	0.4%
-	0.10 to < 0.15	1			0.2%	0.2%	
-	0.15 to < 0.25	12			0.2%	0.2%	
_	0.25 to < 0.50	18	1	5.6%	0.4%	0.4%	0.2%
_	0.50 to < 0.75	38			0.6%	0.6%	0.2%
	0.75 to < 2.50	81	1	1.2%	1.5%	1.4%	0.4%
	0.75 to < 1.75	78	1	1.3%	1.4%	1.4%	0.4%
-	1.75 to < 2.5	3			2.1%	2.2%	
-	2.50 to < 10.00	167	3	1.8%	3.6%	3.8%	1.3%
-	2.5 to < 5	148	3	2.0%	3.4%	3.4%	1.1%
-	5 to < 10	19	î		6.2%	6.9%	1.9%
-	10.00 to < 100.00	39			12.5%	12.7%	3.3%
-	10 to < 20	37			12.4%	11.7%	2.7%
-	20 to < 30	57			12.770	11.770	9.4%
-		2			01.00/	21 00/	
-	30.00 to < 100.00				31.0%	31.0%	11.6%
	100.0 (default)	38			100.0%	100.0%	

		Number of obligors of the previou					
Exposure classes	PD scale		o/w number of obligors who defaulted during the year	Average default rate observed (in %)	Weighted average PD (in %)	Average PD (in %)	Average annual historic default rate observed (in %)
Corporates –	0.00 to < 0.15	48			0.1%	0.1%	
Specialized Lending	0.00 to < 0.10	48			0.1%	0.1%	
-	0.10 to < 0.15						
-	0.15 to < 0.25	45			0.2%	0.2%	
	0.25 to < 0.50	103			0.3%	0.3%	
	0.50 to < 0.75	193	1	0.5%	0.5%	0.5%	0.2%
	0.75 to < 2.50	259	1	0.4%	1.2%	1.3%	1.8%
	0.75 to < 1.75	196	1	0.5%	1.0%	1.1%	1.2%
	1.75 to < 2.5	63			2.0%	2.0%	3.1%
-	2.50 to < 10.00	95	6	6.3%	4.2%	3.9%	6.3%
	2.5 to < 5	63	6	9.5%	3.0%	3.0%	6.3%
-	5 to < 10	32	0	5.070	5.7%	5.7%	6.5%
-	10.00 to < 100.00	02			0.770	0.770	0.070
-	10 to < 20						
	20 to < 30						
-	30.00 to < 100.00						
		31			100.0%	100.0%	
	100.0 (default)						
Corporates – Other	0.00 to < 0.15	387			0.1%	0.1%	
	0.00 to < 0.10	378			0.1%	0.1%	
	0.10 to < 0.15	9			0.1%	0.2%	0.00
	0.15 to < 0.25	188			0.1%	0.2%	0.2%
	0.25 to < 0.50	178			0.2%	0.3%	
	0.50 to < 0.75	183	1	0.6%	0.4%	0.6%	0.6%
	0.75 to < 2.50	339	3	0.9%	1.0%	1.4%	0.8%
	0.75 to < 1.75	259	2	0.8%	0.8%	1.2%	0.8%
	1.75 to < 2.5	80	1	1.3%	1.8%	2.2%	1.0%
-	2.50 to < 10.00	467	6	1.3%	3.9%	4.2%	1.8%
	2.5 to < 5	351	5	1.4%	3.0%	3.4%	1.6%
	5 to < 10	116	1	0.9%	5.7%	6.9%	3.8%
	10.00 to < 100.00	156	4	2.6%	7.8%	12.7%	2.4%
	10 to < 20	149	4	2.7%	6.5%	11.9%	2.4%
	20 to < 30	1			24.8%	24.8%	6.9%
	30.00 to < 100.00	6			8.1%	31.0%	2.9%
	100.0 (default)	116			94.3%	100.0%	
Retail - Secured	0.00 to < 0.15						
by real estate SME	0.00 to < 0.10						
_	0.10 to < 0.15						
	0.15 to < 0.25						
	0.25 to < 0.50						
	0.50 to < 0.75						3.3%
	0.75 to < 2.50						1.6%
	0.75 to < 1.75						1.5%
	1.75 to < 2.5						1.8%
	2.50 to < 10.00						3.7%
	2.5 to < 5						3.3%
	5 to < 10						4.3%
-	10.00 to < 100.00						3.3%
	10 to < 20						4.6%
-	20 to < 30						3.2%
-	30.00 to < 100.00						
-	100.0 (default)						

	PD scale	Number of obligors at the end of the previous year				
Exposure classes		o/w number of obligors who defaulted during the year	Average default rate observed (in %)	Weighted average PD (in %)	Average PD (in %)	Average annual historic default rate observed (in %)
Retail – Secured by	0.00 to < 0.15					
real estate non-SME	0.00 to < 0.10					
-	0.10 to < 0.15					
-	0.15 to < 0.25					
-	0.25 to < 0.50					
-	0.50 to < 0.75					
-	0.75 to < 2.50					
-	0.75 to < 1.75					
-	1.75 to < 2.5					
-	2.50 to < 10.00					
-	2.5 to < 5					
-	5 to < 10					
-	10.00 to < 100.00					
-	10 to < 20					
-	20 to < 30					
-	30.00 to < 100.00					
-	100.0 (default)					
Retail – Qualifying	0.00 to < 0.15					
revolving -						
-	0.00 to < 0.10					
-	0.10 to < 0.15					
-	0.15 to < 0.25					
-	0.25 to < 0.50					
-	0.50 to < 0.75					
-	0.75 to < 2.50					
-	0.75 to < 1.75					
-	1.75 to < 2.5					
-	2.50 to < 10.00					
-	2.5 to < 5					
-	5 to < 10					
-	10.00 to < 100.00					
-	10 to < 20					
-	20 to < 30					
-	30.00 to < 100.00					
	100.0 (default)					
Retail – Other SMEs	0.00 to < 0.15					
	0.00 to < 0.10					
	0.10 to < 0.15					
	0.15 to < 0.25					
-	0.25 to < 0.50					0.1%
-	0.50 to < 0.75					0.5%
-	0.75 to < 2.50					0.3%
-	0.75 to < 1.75					0.2%
-	1.75 to < 2.5					0.5%
-	2.50 to < 10.00					0.8%
-	2.5 to < 5					0.4%
-	5 to < 10					1.1%
-	10.00 to < 100.00					3.2%
-	10 to < 20					1.6%
-	20 to < 30					3.6%
-						5.2%
_	30.00 to < 100.00 100.0 (default)					J.2%

		of the previous year	·				
Exposure classes	PD scale		o/w number of obligors who defaulted uring the year	Average default rate observed (in %)	Weighted average PD (in %)	Average PD (in %)	Average annual historic default rate observed (in %)
Retail – Other	0.00 to < 0.15						
non-SMEs	0.00 to < 0.10						
	0.10 to < 0.15						
	0.15 to < 0.25						
	0.25 to < 0.50						
	0.50 to < 0.75						
	0.75 to < 2.50						
	0.75 to < 1.75						
	1.75 to < 2.5						
	2.50 to < 10.00						
	2.5 to < 5						
	5 to < 10						
	10.00 to < 100.00						
	10 to < 20						
	20 to < 30						
	30.00 to < 100.00						
	100.0 (default)						
Advanced IRB	0.00 to < 0.15	695			0.0%	0.1%	0.0%
	0.00 to < 0.10	685			0.0%	0.1%	0.0%
	0.10 to < 0.15	10			0.1%	0.2%	
	0.15 to < 0.25	281			0.1%	0.2%	0.1%
	0.25 to < 0.50	334	1	0.3%	0.2%	0.3%	0.1%
	0.50 to < 0.75	436	3	0.7%	0.4%	0.6%	0.5%
	0.75 to < 2.50	719	5	0.7%	1.0%	1.4%	0.5%
	0.75 to < 1.75	554	4	0.7%	0.9%	1.2%	0.4%
	1.75 to < 2.5	165	1	0.6%	1.5%	2.1%	0.8%
	2.50 to < 10.00	788	15	1.9%	3.3%	4.1%	1.4%
	2.5 to < 5	612	14	2.3%	2.7%	3.4%	1.3%
	5 to < 10	176	1	0.6%	4.5%	6.6%	1.6%
	10.00 to < 100.00	203	5	2.5%	8.7%	13.1%	2.9%
	10 to < 20	187	4	2.1%	6.1%	11.9%	2.3%
	20 to < 30	8	1	12.5%	25.9%	23.6%	3.7%
	30.00 to < 100.00	8			8.1%	31.0%	5.5%
	100.0 (default)	197			87.4%	100.0%	

## Simple IRB

	PD scale	Number of obligors at the end of the previous year					
Exposure classes		osure classes PD scale		o/w number of obligors who defaulted during the year	Average default rate observed (in %)	Weighted average PD (in %)	Average PD (in %)
Central governments	0.00 to < 0.15	1					
or central banks	0.00 to < 0.10	1					
_	0.10 to < 0.15						
_	0.15 to < 0.25						
_	0.25 to < 0.50	3			0.4%	0.4%	
_	0.50 to < 0.75						
_	0.75 to < 2.50						
_	0.75 to < 1.75						
_	1.75 to < 2.5						
_	2.50 to < 10.00						
	2.5 to < 5						
_	5 to < 10						
_	10.00 to < 100.00						
_	10 to < 20						
_	20 to < 30						
_	30.00 to < 100.00						
_	100.0 (default)						

		Number of obligor of the previou					
Exposure classes	PD scale		o/w number of obligors who defaulted during the year	Average default rate observed (in %)	Weighted average PD (in %)	Average PD (in %)	Average annual historic default rate observed (in %)
Institutions	0.00 to < 0.15	11			0.1%	0.1%	
-	0.00 to < 0.10	11			0.1%	0.1%	
-	0.10 to < 0.15						
-	0.15 to < 0.25	2			0.2%	0.2%	
-	0.25 to < 0.50	3			0.4%	0.4%	
-	0.50 to < 0.75	1			0.6%	0.6%	
-	0.75 to < 2.50	4			1.0%	1.9%	
-	0.75 to < 1.75	1			1.0%	1.5%	
-	1.75 to < 2.5	3				2.0%	
-	2.50 to < 10.00	1			3.1%	4.4%	
-	2.5 to < 5	1			3.1%	4.4%	
-	5 to < 10						
-	10.00 to < 100.00						
-	10 to < 20						
-	20 to < 30						
-	30.00 to < 100.00						
-	100.0 (default)						
Corporates – SMEs	0.00 to < 0.15						
	0.00 to < 0.10						
-	0.10 to < 0.15						
-	0.15 to < 0.25				0.2%		
	0.25 to < 0.50						
-	0.50 to < 0.75						
-	0.75 to < 2.50				2.2%		2.0%
-	0.75 to < 1.75				1.7%		1.3%
-	1.75 to < 2.5				2.2%		5.8%
-	2.50 to < 10.00	169	4	2.4%	4.3%	4.5%	4.9%
-	2.5 to < 5	119	2	1.7%	3.5%	3.5%	3.7%
-	5 to < 10	50	2	4.0%	6.6%	6.8%	8.2%
-	10.00 to < 100.00	65	5	7.7%	21.6%	14.9%	3.5%
-	10 to < 20	57	4	7.0%	12.2%	12.0%	2.3%
-	20 to < 30	1				24.8%	
-	30.00 to < 100.00	7	1	14.3%	37.6%	37.6%	16.1%
-	100.0 (default)	47	· ·	1 1.0.0	100.0%	100.0%	10.110
Corporates -	0.00 to < 0.15						
Specialized Lending	0.00 to < 0.10						
-	0.10 to < 0.15						
-	0.15 to < 0.25					· · · · · · · · · · · · · · · · · · ·	
-	0.25 to < 0.50						
-	0.50 to < 0.75						
-	0.75 to < 2.50						
-	0.75 to < 1.75						
-	1.75 to < 2.5						
-	2.50 to < 10.00						
-	2.5 to < 5						
-	5 to < 10						
-	10.00 to < 100.00						
-	10 to < 20						
-	20 to < 30						
-	30.00 to < 100.00						
-	100.0 (default)						
	(doiddir)						

		Number of obligor of the previou					
Exposure classes	PD scale		o/w number of obligors who defaulted during the year	Average default rate observed (in %)	Weighted average PD (in %)	Average PD (in %)	Average annual historic default rate observed (in %)
Corporates – Other	0.00 to < 0.15						0.7%
	0.00 to < 0.10						0.4%
	0.10 to < 0.15						16.7%
	0.15 to < 0.25						
	0.25 to < 0.50						
	0.50 to < 0.75						
	0.75 to < 2.50	11			1.9%	2.2%	1.4%
	0.75 to < 1.75				1.5%		0.7%
	1.75 to < 2.5	11			2.2%	2.2%	7.8%
	2.50 to < 10.00	71	1	1.4%	4.4%	4.8%	2.0%
	2.5 to < 5	44			3.4%	3.5%	0.4%
	5 to < 10	27	1	3.7%	7.1%	7.0%	9.1%
-	10.00 to < 100.00	22	1	4.6%	17.0%	13.5%	2.3%
	10 to < 20	20	1	5.0%	12.1%	12.1%	2.4%
	20 to < 30	1				24.8%	
	30.00 to < 100.00	1			39.1%	31.0%	
	100.0 (default)	9			100.0%	100.0%	
Simple IRB	0.00 to < 0.15	12			0.0%	0.1%	0.5%
•	0.00 to < 0.10	12			0.0%	0.1%	0.3%
	0.10 to < 0.15						16.7%
	0.15 to < 0.25	2			0.2%	0.2%	
	0.25 to < 0.50	6			0.4%	0.4%	
	0.50 to < 0.75	1			0.6%	0.6%	
	0.75 to < 2.50	15			1.9%	2.1%	1.7%
	0.75 to < 1.75	1			1.5%	1.5%	1.0%
	1.75 to < 2.5	14			2.2%	2.2%	6.4%
	2.50 to < 10.00	241	5	2.1%	4.3%	4.6%	3.8%
	2.5 to < 5	164	2	1.2%	3.5%	3.5%	2.4%
	5 to < 10	77	3	3.9%	6.8%	6.9%	8.5%
	10.00 to < 100.00	87	6	6.9%	18.4%	14.6%	3.2%
	10 to < 20	77	5	6.5%	12.1%	12.0%	2.3%
	20 to < 30	2				24.8%	
	30.00 to < 100.00	8	1	12.5%	38.4%	36.8%	15.4%
	100.0 (default)	56			100.0%	100.0%	

## Scope of NA and SA approaches (EU CR6-A)

(in mil	lions of euros)	Exposure at default within the meaning of Article 166 of the CRR for IRB exposures	Total exposure at default of exposures under standardized and IRB approaches	Percentage of total exposure at default subject to permanent partial use of SA (in %)	Percentage of total exposure at default subject to IRB approach (in %)	Percentage of total exposure at default subject to deployment plan (in %)
1	Central governments or central banks	66,171	75,999	7.03%		92.97%
1.1	o/w Regional or local authorities		284	100.00%		
1.2	o/w Public sector entities		963	100.00%		
2	Institutions	24,696	178,633	65.66%	9.90%	24.44%
3	Corporates	119,419	138,503	2.78%	0.45%	96.77%
3.1	o/w Corporates – Specialized Financing, excluding referral approach		23,159			100.00%
3.2	o/w Corporates – Specialized Financing as part of the referencing approach					
4	Retail		1,259	100.00%		
4.1	o/w Retail- secured by SMEs real estate		209	100.00%		
4.2	o/w Retail – secured by non-SMEs real estate		119	100.00%		
4.3	o/w Retail – qualifying revolving exposures					
4.4	o/w Retail – other SMEs		150	100.00%		
4.5	o/w Retail – other non-SMEs		781	100.00%		
5	Equities	2,655	2,655			100.00%
6	Other assets not corresponding to credit obligations		6,248	99.33%	0.67%	
7	TOTAL AS AT 31/12/2022	212,942	403,297	33.21%	4.55%	62.23%
	TOTAL AS AT 31/12/2021	369,414	389,868	34.66%	4.17%	61.17%

# Internal rating – specialized lending and equities under the simple risk weighting method (excluding impact of thresholds) (CR10.1 to CR10.5)

## CR10.1

	Specialized lending: Project financing (referencing approach)									
Regulatory categories (in millions of euros)	Residual maturity	On-balance sheet exposures	Off-balance sheet exposures	Risk weighting	Exposure at default	Risk- weighted exposure amount	Amount of expected losses			
	Less than 2.5 years			50%						
Class 1	Equal to or more than 2.5 years			70%						
	Less than 2.5 years			70%						
Class 2	Equal to or more than 2.5 years			90%						
	Less than 2.5 years			115%						
Class 3	Equal to or more than 2.5 years			115%						
	Less than 2.5 years			250%						
Class 4	Equal to or more than 2.5 years			250%						
	Less than 2.5 years			-						
Class 5	Equal to or more than 2.5 years			-						
	Less than 2.5 years									
TOTAL as at 31/12/2022	2 Equal to or more than 2.5 years									
	Less than 2.5 years									
Total as at 31/12/2021	Equal to or more than 2.5 years									



# CR10.2

# Specialized lending: Revenue-generating properties and high-volatility commercial properties (referencing approach)

	(									
Regulatory categories (in millions of euros)	Residual maturity	On-balance sheet exposures	Off-balance sheet exposures	Risk weighting	Exposure at default	Risk- weighted exposure amount	Amount of expected losses			
	Less than 2.5 years			50%						
Class 1	Equal to or more than 2.5 years			70%						
	Less than 2.5 years			70%						
Class 2	Equal to or more than 2.5 years			90%						
	Less than 2.5 years			115%						
Class 3	Equal to or more than 2.5 years			115%						
	Less than 2.5 years			250%						
Class 4	Equal to or more than 2.5 years			250%						
	Less than 2.5 years			-						
Class 5	Equal to or more than 2.5 years			-						
	Less than 2.5 years									
TOTAL as at 31/12/2022	2 Equal to or more than 2.5 years									
	Less than 2.5 years									
Total as at 31/12/2021	Equal to or more than 2.5 years									

## CR10.3

#### Specialized Financing: Object financing (referencing approach)

Regulatory categories (in millions of euros)	<b>Residual maturity</b>	On-balance sheet exposures	Off-balance sheet exposures	Risk weighting	Exposure at default	Risk- weighted exposure amount	Amount of expected losses
	Less than 2.5 years			50%			
Class 1	Equal to or more than 2.5 years			70%			
	Less than 2.5 years			70%			
Class 2	Equal to or more than 2.5 years			90%			
	Less than 2.5 years			115%			
Class 3	Equal to or more than 2.5 years			115%			
	Less than 2.5 years			250%			
Class 4	Equal to or more than 2.5 years			250%			
	Less than 2.5 years			-			
Class 5	Equal to or more than 2.5 years			-			
	Less than 2.5 years						
TOTAL as at 31/12/2022	2 Equal to or more than 2.5 years						
	Less than 2.5 years						
Total as at 31/12/2021	Equal to or more than 2.5 years						

## CR10.4

#### Specialized Financing: commodities financing (referencing approach)

<b>Regulatory categories</b> (in millions of euros)	Residual maturity	On-balance sheet exposures	Off-balance sheet exposures	Risk weighting	Exposure at default	Risk- weighted exposure amount	Amount of expected losses
	Less than 2.5 years			50%			
Class 1	Equal to or more than 2.5 years			70%			
	Less than 2.5 years			70%			
Class 2	Equal to or more than 2.5 years			90%			
	Less than 2.5 years			115%			
Class 3	Equal to or more than 2.5 years			115%			
	Less than 2.5 years			250%			
Class 4	Equal to or more than 2.5 years			250%			
	Less than 2.5 years			-			
Class 5	Equal to or more than 2.5 years			-			
	Less than 2.5 years						
TOTAL as at 31/12/2022	2 Equal to or more than 2.5 years						
	Less than 2.5 years						
Total as at 31/12/2021	Equal to or more than 2.5 years						

#### CR10.5

#### Equity financing exposures subject to the simple weighting method

Classes (in millions of euros)	On-balance sheet exposures	Off-balance sheet exposures	Risk weighting	Exposure at default	Risk- weighted exposure amount	Amount of expected losses
Private Equity exposures	634	176	190%	810	1,539	6
Listed share exposures	521		290%	521	1,512	4
Other equity exposures	689		370%	689	2,550	17
TOTAL AS AT 31/12/2022	1,845	176		2,020	5,601	27

## Table CR10 - Equities: See Table CR10.5

## Breakdown of equity exposures by main Natixis business line (NX23)

	31/12/2	31/12/2021		
Division (in millions of euros)	Fair value	EAD	Fair value	EAD
Corporate & Investment Banking	317	317	247	232
Asset & Wealth Management	1,912	2,088	2,434	2,601
Corporate Center business lines (a)	158	250	2,965	3,057
TOTAL	2,387	2,655	5,646	5,890

(a) Including NCIB support.

## EAD by type and nature of exposure (excluding impact of thresholds) (NX24)

Type and nature of exposure	Equity	Mutual funds	Investments	Total as at 31/12/2022	Total as at 31/12/2021
Private Equity held in sufficiently diversified portfolios	810			810	882
Other equity exposures	364	15	310	689	3,198
Listed equities	11	413	97	521	816
Equity – standard approach					
TOTAL	1,186	428	407	2,020	4,896

## RWA by weighting (excluding impact of thresholds) (NX25)

Type and nature of exposure (in millions of euros)	IRB approach	Standard approach	Total as at 31/12/2022	Total as at 31/12/2021
Private Equity held in sufficiently diversified portfolios	1,539		1,539	1,676
Other equity exposures*	2,550		2,550	11,834
Listed equities	1,512		1,512	2,365
Equity – standard approach				
TOTAL	5,601		5,601	15,875

\* The transfer of the Insurance and Payments activities to BPCE contributed €9.9 billion to the decrease observed in 2022

## Information on loans and advances subject to legislative and non-legislative moratoria

Natixis has not granted moratoria as defined by the EBA (EBA/GL/2020/07 Guidelines).

# Information on new loans and advances provided under government guaranteed schemes in response to the COVID-19 crisis

Gross	carrying amount	Maximum amount of guarantee that may be considered	Gross carrying amount
	o/w: subject to restructuring measures	Public guarantees received	Capital inflows on non-performing exposures
1,405	335	1,236	0
0	0	0	0
0	0	0	0
1,405	335	1,236	0
22	0	0	0
0	0	0	0
	1,405 0 0 1,405	restructuring measures           1,405         335           0         0           0         0           1,405         335           1,405         22	Gross carrying amountguarantee that may be consideredo/w: subject to restructuring measuresPublic guarantees received1,4053351,2360000001,4053351,2361,4053351,2362200

# 3.3.3.3 Counterparty risks

Counterparty risk management methodologies are described in Section [3.2.4] "Credit and counterparty risk management".

## A – Counterparty risk exposure

## Analysis of exposure using counterparty credit risk approach (CCR1)

(in mi	llions of euros)	Replace- ment cost (RC)	Potential future exposure (PFE)	EEPE	Alpha used for computing regulatory exposure value	Exposure at default pre-CRM	Exposure at default post-CRM	Exposure at default	Risk- weighted exposure amount (RWEA)
EU-1	EU – original exposure method (for derivatives)				1.4				
EU-2	EU – simplified SA-CCR (for derivatives)				1.4				
1	SA-CCR (for derivatives)	1,117	2,938		1.4	21,279	5,677	5,677	1,764
2	IMM (for derivatives and SFTs)			16,931	1.4	113	23,702	23,702	3,398
2a	o/w securities financing transaction netting sets								
2b	o/w derivative & long settlement transaction netting sets			16,931		113	23,702	23,702	3,398
2c	o/w from contractual cross-product netting sets								
3	Financial collateral simple method (for SFTs)					27,056	23,143	23,143	1,887
4	Financial collateral comprehensive method (for SFTs)								
5	VaR for SFTs								
6	TOTAL					48,449	52,522	52,522	7,050

# SA (Standard Approach) - CCR EAD by regulatory portfolio and risk weight (CCR3)

							Risk wei	ighting					
Ex	posure classes (in millions of euros)	0%	2%	4%	10%	20%	50%	70%	75%	100%	150%	Others	Total exposure value
1	Central governments or central bank	S											
2	Regional governments or local authorities	11				50							61
3	Public sector entities	239				44	0			8			290
4	Multilateral development banks												
5	International organizations	11											11
6	Institutions	12,020	10,489			69	37			1			22,615
7	Corporates	197	395				3		0	27		4	626
8	Retail								0				0
9	Institutions and corporates with a short-term credit assessment					23	40			34			97
10	Other items										0		0
11	TOTAL EXPOSURE VALUE AT 31/12/2022	12,477	10,884			186	80		0	69	0	4	23,701
	TOTAL EXPOSURE VALUE AT 31/12/2021	6,270	12,087			791	86		0	157	2		19,394

# IRB - CCR exposures by portfolio and PD scale (CCR4)

<b>F-IRB</b> (in millions of euros)	PD scale	Exposure at default	Weighted average PD (in %)	Number of obligors	Weighted average LGD (in %)	Weighted average maturity (in years)	Risk-weighted exposure amount (RWEA)	Density of weighted exposure amounts
Central	0.00 to < 0.15	27		1	45%	2		
governments or central	0.15 to < 0.25							
banks	0.25 to < 0.50							
	0.50 to < 0.75							
	0.75 to < 2.50							
	2.50 to < 10.00							
	10.00 to < 100.0							
	100.0 (default)							
	Sub-total	27		1	45%	2		
Institutions	0.00 to < 0.15	42	0.06%	22	45%	1	7	16%
	0.15 to < 0.25	2	0.17%	4	45%	1	1	35%
	0.25 to < 0.50							
	0.50 to < 0.75							
	0.75 to < 2.50							
	2.50 to < 10.00							
	10.00 to < 100.0							
	100.0 (default)							
	Sub-total	45	0.07%	26	45%	1	7	17%
Corporates	0.00 to < 0.15	160	0.04%	50	42%	1	12	8%
	0.15 to < 0.25	26	0.16%	4	45%	1	7	28%
	0.25 to < 0.50	2	0.30%	3	45%	2	1	57%
	0.50 to < 0.75	0	0.52%	1	45%		0	50%
	0.75 to < 2.50	56	1.33%	1	45%		45	81%
	2.50 to < 10.00	8	4.01%	7	45%	2	12	147%
	10.00 to < 100.0							
	100.0 (default)							
	Sub-total	252	0.47%	66	43%	1	78	31%
F-IRB	0.00 to < 0.15	230	0.04%	73	43%	1	19	8%
	0.15 to < 0.25	29	0.16%	8	45%	1	8	29%
	0.25 to < 0.50	2	0.30%	3	45%	2	1	57%
	0.50 to < 0.75	0	0.52%	1	45%		0	50%
	0.75 to < 2.50	56	1.33%	1	45%		45	81%
	2.50 to < 10.00	8	4.01%	7	45%	2	12	147%
	10.00 to < 100.0							
	100.0 (default)							
TOTAL AS AT 31/12/2022		324	0.38%	93	44%	1	85	26%

<b>A-IRB</b> (in millions of euros)	PD scale	Exposure at default	Weighted average PD (in %)	Number of obligors	Weighted average LGD (in %)	Weighted average maturity (in years)	Risk-weighted exposure amount (RWEA)	Density of weighted exposure amounts
Central	0.00 to < 0.15	11,092		109	13%	3	24	0%
governments <sup>–</sup> or central <sub>–</sub>	0.15 to < 0.25	827	0.21%	5	37%		160	19%
banks	0.25 to < 0.50	46	0.38%	3	47%		20	43%
-	0.50 to < 0.75							
-	0.75 to < 2.50							
-	2.50 to < 10.00	27	3.19%	3	47%	2	37	135%
-	10.00 to < 100.0							
-	100.0 (default)							
=	Sub-total	11,992	0.02%	120	14%	3	240	2%
Institutions	0.00 to < 0.15	11,751	0.05%	303	42%	1	1,559	13%
-	0.15 to < 0.25	1,279	0.19%	99	47%	2	617	48%
-	0.25 to < 0.50	416	0.35%	75	48%	2	327	79%
-	0.50 to < 0.75	261	0.58%	31	49%	1	203	78%
-	0.75 to < 2.50	80	1.25%	34	59%	1	106	132%
-	2.50 to < 10.00	13	3.41%	16	73%	2	32	255%
-	10.00 to < 100.0							
-	100.0 (default)							
-	Sub-total	13,799	0.09%	558	43%	1	2,843	21%
Corporates	0.00 to < 0.15	8,955	0.05%	684	37%	1	784	9%
-	0.15 to < 0.25	1,361	0.16%	205	35%	2	473	35%
-	0.25 to < 0.50	754	0.31%	228	34%	2	305	40%
-	0.50 to < 0.75	698	0.55%	391	37%	1	377	54%
-	0.75 to < 2.50	1,730	1.25%	769	34%	1	1,092	63%
-	2.50 to < 10.00	649	4.42%	686	35%	2	693	107%
-	10.00 to < 100.0	13	11.91%	312	39%	2	23	169%
-	100.0 (default)	1	100.00%	42	74%	4	2	146%
-	Sub-total	14,162	0.47%	3,317	36%	1	3,748	26%
Retail	0.00 to < 0.15							
-	0.15 to < 0.25							
-	0.25 to < 0.50							
-	0.50 to < 0.75							
-	0.75 to < 2.50							
-	2.50 to < 10.00							
-	10.00 to < 100.0							
-	100.0 (default)							
-	Sub-total							
A-IRB	0.00 to < 0.15	31,798	0.03%	1,096	30%	2	2,367	7%
-	0.15 to < 0.25	3,467	0.18%	309	40%	2	1,249	36%
-	0.25 to < 0.50	1,216	0.33%	306	39%	2	651	54%
-	0.50 to < 0.75	959	0.56%	422	40%	1	579	60%
-	0.75 to < 2.50	1,810	1.25%	803	36%	1	1,198	66%
-	2.50 to < 10.00	688	4.35%	705	36%	2	762	111%
-	10.00 to < 100.0	13	11.91%	312	39%	2	23	169%
-	100.0 (default)	1	100.00%	42	74%	4	2	146%
TOTAL AS AT 31/12/2022		39,953	0.20%	3,995	32%	2	6,831	17%

IRB approach (in millions of euros)	PD scale	Exposure at default	Weighted average PD (in %)	Number of obligors	Weighted average LGD (in %)	Weighted average maturity (in years)	Risk-weighted exposure amount (RWEA)	Density of weighted exposure amounts
	0.00 to < 0.15	32,027	0.03%	1,169	30%	2	2,386	7%
	0.15 to < 0.25	3,496	0.18%	317	40%	2	1,258	36%
_	0.25 to < 0.50	1,217	0.33%	309	39%	2	652	54%
	0.50 to < 0.75	959	0.56%	423	40%	1	580	60%
	0.75 to < 2.50	1,866	1.25%	804	36%	1	1,243	67%
	2.50 to < 10.00	696	4.35%	712	36%	2	773	111%
	10.00 to < 100.0	13	11.91%	312	39%	2	23	169%
IRB approach	100.0 (default)	1	100.00%	42	74%	4	2	146%
TOTAL AS AT 31/12/2022		40,277	0.20%	4,088	32%	2	6,916	17%

# Composition of collateral for exposures (CCR5)

		Collater	al used in dei	rivative trans	actions		Collateral u	ised in SFTs	
		Fair value o rece		Fair value o prov		Fair value o rece		Fair value of collateral provided	
Тур	<b>be of collateral</b> (in millions of euros)	Segregated initial margin	Non- segregated initial margin	Segregated initial margin	Non- segregated initial margin	Segregated initial margin	Non- segregated initial margin	Segregated initial margin	Non- segregated initial margin
1	Cash – national currency		12,936		13,999		2,410		1,184
2	Cash – other currencies		1,555		6,695		4,758		1,357
3	National sovereign debt								
4	Other sovereign debt	1,821	318		106		82,302		85,790
5	General government debt	253	530		63		17,468		14,547
6	Corporate bonds	1,545	257		181		20,945		18,934
7	Equities	109					7,818		47,558
8	Other collateral								
9	TOTAL AS AT 31/12/2022	3,728	15,595		21,044		135,701		169,369

## Credit derivatives exposures (CCR6)

illions of euros)	Protection bought	Protection sold
ional		
Single-name credit default swaps	16,358	17,906
Index credit default swaps	21,243	19,240
Total swaps	1,432	
Credit options		
Other credit derivatives		
TOTAL NOTIONAL AMOUNTS	39,032	37,146
values		
Positive fair value (asset)	392	490
Negative fair value (liability)	(485)	(183)
	onal         Single-name credit default swaps         Index credit default swaps         Total swaps         Credit options         Other credit derivatives         TOTAL NOTIONAL AMOUNTS         values         Positive fair value (asset)	onal       16,358         Single-name credit default swaps       16,358         Index credit default swaps       21,243         Total swaps       1,432         Credit options       1,432         Other credit derivatives       1         TOTAL NOTIONAL AMOUNTS       39,032         values       9ositive fair value (asset)       392

# RWA flow statements of CCR exposures under Internal Model Method (IMM) (EU CCR7)

(in m	llions of euros)	Risk-weighted exposure amount (RWEA)
1	RWEA at end of previous reporting period (31/12/2021)	4,357
2	Asset size	555
3	Counterparties credit quality	(131)
4	Model updates (MMI only)	(134)
5	Methodology and policy (IMM only)	(84)
6	Acquisitions and disposals	
7	Foreign exchange movements	
8	Others	(1,141)
9	RWEA at the end of the current reporting period (31/12/2022)	3,422

# IRB approach - Information on the degree of use of ARC technique (EU CR7-A)

						,	Credit risk	Mitigation	technique	s			Mitig meth the calo	it risk ation ods in culation WEAs
						Funded c	redit Protec	tion (FCP)				 ed credit on (UFCP)		RWEA with
	-IRB n millions of euros)	exp c Fin of euros) exposures	Part of exposures covered by Financial Colla- terals (in %)	Part of exposures couered by Other eligible colla- terals (in %)		exposures couered by Recei-	Part of exposures couered by Other physical collateral (in %)	by Other funded credit	covered by Cash	Part of exposures covered by Life insurance policies (in %)	ments	Part of exposures covered by Credit Deriva- tives (in %)	substi- tution effects (reduction	substi- tution effects (both reduction and substi- tution effects)
1	Central governments and central banks	55.737		0.09%		0.06%	0.03%	0.07%	0.07%					321
2	Institutions	7.259		0.68%		0.0010	0.68%	0.25%	0.25%					2,082
3	Corporates	90,152	3.04%	27.94%	9.37%	12.23%	6.35%	1.89%	1.89%					34,063
3.1	o/w Corporates – SMEs	1,378		16.87%	4.14%	0.00%	12.73%	0.05%	0.05%			 		907
3.2	o/w Corporates – Specialized lending	18,418	0.00%	108.35%	38.91%	55.96%	13.48%	0.73%	0.73%					6,421
3.3	o/w Corporates – Other	70,357	3.89%	7.11%	1.73%	1.02%	4.36%	2.23%	2.23%					26,735
4	Retail													
4.1	o/w Retail – Immovable property SMEs													
4.2	o/w Retail – Immovable property non-SMEs													
4.3	o/w Retail – Qualifying revolving													
4.4	o/w Retail – Other SMEs											 		
4.5	o/w Retail – Other non-SMEs											 		
5	TOTAL	153,148	1.79%	16.52%	5.51%	7.22%	3.78%	1.15%	1.15%			 		36,466

							Credit risk	Mitigation	technique	s				Mitig method calculo	it risk ation 1s in the ation of 'EAs
				Unfunded credit Funded credit Protection (FCP) Protection (UFCP)								RWEA			
<b>F-II</b> (in m	RB nillions euros)	Total exposures	Part of exposures couered by Financial Colla- terals (in %)		Part of exposures covered by Immo- vable property Colla- terals (in %)	Part of exposures covered by Recei- uables (in %)	exposures couered by Other physical	Part of exposures covered by Other funded credit protection (in %)	Part of exposures couered by Cash	Part of exposures covered by Life insurance policies (in %)	Part of exposures covered by Instru- ments held by a third party (in %)	Part of exposures covered by Gua- rantees (in %)	Part of exposures covered by Credit Deriva- tives (in %)	RWEA t of without tres substi- red tution edit effects va- (reduction ves effects	with subst- itution effects (both reduction and subst- itution effects)
1	Central governments and central banks	652													421
2	Institutions	70													16
3	Corporates	599	4.48%	2.37%			2.37%								798
3.1	o/w Corporates – SMEs	252	7.51%	3.20%			3.20%								281
3.2	o/w Corporates – Specialized lending														
3.3	o/w Corporates – Other	347	2.28%	1.77%			1.77%								516
4	TOTAL	1,321	2.03%	1.08%			1.08%								1,234

# Exposures to CCPs (CCR8)

(in milli	ons of euros)	Exposure at default	Risk-weighted exposure amount (RWEA)
1	Exposure to qualifying central counterparties (total)		473
2	Exposures for trades at QCCPs (excluding initial margin and default fund contributions); o/w	5,995	120
3	(i) OTC derivatives	1,421	28
4	(ii) Exchange-traded derivatives	2,118	42
5	(iii) Securities Financing Transactions	2,456	49
6	(iv) Netting sets for which cross-product netting has been approved		
7	Segregated initial margin	0	
8	Non-segregated initial margin	4,957	111
9	Pre-funded default fund contributions	607	242
10	Unfunded default fund contributions		
11	Exposures to non-qualifying central counterparties (total)		
12	Exposures for trades at non-QCCPs (excluding initial margin and default fund contributions); o/w		
13	(i) OTC derivatives		
14	(ii) Exchange-traded derivatives		
15	(iii) Securities Financing Transactions		
16	(iv) Netting sets for which cross-product netting has been approved		
17	Segregated initial margin		
18	Non-segregated initial margin		
19	Pre-funded default fund contributions		
20	Unfunded default fund contributions		

## B - Capital requirements and risk-weighted assets

#### Capital requirements for credit valuation adjustments (EU CCR2)

		31/12	/2022	31/12/2021			
(in	millions of euros)	Exposure at default	Risk-weighted exposure amount (RWEA)	Exposure at default	Risk-weighted exposure amount (RWEA)		
1	Total transactions subject to the advanced method	8,241	1,381	5,425	1,187		
2	i) VaR component (including the 3× multiplier)		120		65		
3	ii) Stressed VaR component (including the 3× multiplier)		1,261		1,122		
4	Transactions subject to the standardized method	4,107	1,108	4,305	1,110		
EU	Transactions subject to the fall-back approach (based on the original -4exposure method)						
5	TOTAL TRANSACTIONS SUBJECT TO CAPITAL REQUIREMENT FOR CVA RISK	12,348	2,488	9,730	2,296		

# 3.3.3.4 Securitization

The risk management methodologies for securitization transactions are described in Section [3.2.5] "Securitization".

Natixis uses the three approaches described in Article 254 (1) of the CRR, according to the following situations:

- for synthetic securitizations (non-STS): Natixis is the originator of the underlying loans, and meets the conditions to use the SEC-IRBA approach on the selected exposures;
- for traditional securitizations (non-STS) where Natixis is the originator of the underlying loans and where Natixis retains the risk: Natixis uses SEC-IRBA when it is the sole originator and SEC-SA or SEC-ERBA when it is an originator among others;
- to process the exposures of the ABCP programs that the institution sponsors: Natixis uses the applicable SEC-SA or SEC-ERBA approach in an STS or non-STS framework depending on the ABCP transactions concerned after application of the cap in Article 268 of the CRR;
- for securitization transactions that the institution structures and partially finances as an investor: Natixis uses the SEC-SA or SEC-ERBA approach depending on the situation.

For all other exposures, particularly those classified in the trading book, Natixis uses the SEC-SA or SEC-ERBA approach, depending on the situation. Natixis only uses the weighting of 1,250%. As of December 31, 2022 :

- the following entities (i.e. US trusts (CMBS)) acquired real estate receivables originated by Natixis in the United States: CSMC 2016-NXSR; CGCMT 2017-P7; NCMS 2017-75B; CSAIL 2017-C8; CSAIL 2017-C8 85BD; CSAIL 2017-CX9; CSAIL 2017-CX10; CSAIL 2017-CX10 STAN; CSMC 2017 TIME; NCMS 2018-285M; NCMS 2018-TECH; NCMS 2018-ALXA; NCMS 2018-OSS; NCMS 2018-RIVA; NCMS 2018-20TS; NCMS 2018-FL1; NCMS 2018-FL1 WAN; NCMS 2018-FL1 NHP; NCMS 2018-FL1 ORP; NCMS 2018-SOX; CSAIL 2018-CX11; CSAIL 2018 CX12; UBS 2018-C11; UBSCM 2018-C12; UBS 2018-C13; CSAIL 2018 C14; UBS 2018 C14; UBS 2018 C15; NCMS 2019-NEMA; NCMS 2019-LVL; NCMS 2019-10K; BBCMS 2019-C3; BBCMS 2019-C4; NCMS 2019-FAME; NCMS 2019-AMZ7; BBCMS 2019-C5; UBS 2019-C18; NCMS 2019-MILE; NCMS 2020-2PAC; NCMS 2020-2PAC AMZ; BBCMS 2020-C7; BX 2021-MC; BBCMS 2021-C11; NCMS 2021-APPL; BX 2021-21M; BBCMS 2022-C14; NCMS 2022-JERI; NCMS 2022-RRI; BX 2022-IND; BBCMS 2022-C16; BX 2022-FOX2;
- the synthetic securitizations set up in Europe concern corporate receivables originated by Natixis in Europe through the following entities: FCT KUTANG PARIS; FCT KIBO PARIS; FCT LHOTSE.

All transactions with these entities have been notified to the European Supervisor (ECB) as part of the SRT process.

Natixis may be required to perform depositary functions in these CMBSs, and to retain risks to meet local obligations to align interests.

Natixis is the sponsor of the Versailles and Magenta conduits, which the institution supports entirely in liquidity ("fully supported ABCP programs" within the meaning of European Regulations).

In order to meet the obligations of the American regulator, Natixis, through its Natixis New York Branch, holds 5% of the commercial papers issued by the Versailles conduit (see 3.3.1.2).

In 2022, no entity owned by Natixis carried commercial papers issued by the Magenta conduit.

In addition, Natixis is also the custodian of securitization undertakings.

Natixis also manages two entities, Purple finance CLO 1 and Purple finance CLO2. These entities are prudentially consolidated at 31 December 2022.

In addition, Natixis also prudently consolidates the Bleachers finance entity.

In addition, from time to time, certain Natixis trading desks may carry the securities of operations that the institution has originated.

Lastly, Natixis has not provided implicit support for securitization transactions that are subject to a significant risk transfer (SRT).

#### A - Accounting methods

The securitization positions classified as Amortized cost are measured at amortized cost using the effective interest rate method as described in Note 5.1 to the accounting principles which can be found in Chapter [5] "Consolidated financial statements and notes". They are tested for impairment at each reporting date and an impairment charge is recorded in the income statement under "Cost of risk".

Securitization positions classified under "Fair value through shareholders' equity" are measured at their market value and any changes, excluding revenues recognized using the effective interest method, are recorded in a specific line in shareholders' equity. Securitization positions (classified as debt instruments) are tested for impairment at each reporting date and an impairment charge is recorded in the income statement under "Cost of risk".

In the event of a disposal of securitization positions (classified as debt instruments), Natixis transfers any changes in fair value for recognition in the income statement.

Positions classified under "Fair value through profit or loss" are measured at market value.

The market value is determined according to the principles set out in Note 5.6 of the accounting principles appearing in Chapter [5] "Consolidated financial statements and notes". Gains or losses on the disposal of securitization positions are recognized in line with the rules applicable to the category in which the positions sold were initially classified.

Securitized assets are derecognized when Natixis transfers the contractual rights to receive the financial asset's cash flows and nearly all the risks and benefits of ownership.

#### Banking book EAD by agency (NX33 BIS)

### B - External rating system

(Data certified by the Statutory Auditors in accordance with IFRS 7)

Natixis uses four external credit rating agencies for securitization transactions: Moody's, Fitch, Standard & Poor's and DBRS.

	EAD	(in millions of euros)	
Rating agencies	IRB approach	Standard approach	Total
Moody's	107	6,902	7,009
DBRS	13	1,397	1,409
Fitch IBCA	144	205	349
Standard & Poor's	70	504	575
Unrated	3,185	5,329	8,514
Transparency			
Regulatory method			
TOTAL AS AT 31/12/2022	3,518	14,337	17,855

## C - Natixis' securitization exposures

### Securitization exposures in the banking book (SEC1)

	Bank acting			originator Bank acting					g as spo	nsor	Bank acting as investor			
	Traditional Synthetic			Traditional			Traditional							
	STS	No	n-STS						-				-	
(in millions of euros)	o/ω TRS		o/w TRS		o/w TRS	Sub- total	STS	Non- STS	Syn- thetic	Sub- total	STS	Non- STS	Syn- thetic	Sub- total
TOTAL EXPOSURES		319	319	3,079	3,079	3,398	1,241	10,510		11,751	0	2,706		2,706
Retail (total)		11	11			11		2,576		2,576	0	821		821
Residential mortgages		11	11			11		2,164		2,164		550		550
Credit cards								204		204				
Other retail exposures								208		208	0	271		271
Re-securitization														
Wholesale (total)		308	308	3,079	3,079	3,387	1,241	7,934		9,175		1,884		1,884
Loans to corporates		17	17	3,079	3,079	3,096		6,827		6,827		1,659		1,659
Commercial mortgages		291	291			291						1		1
Leases and receivables							1,241	630		1,871		19		19
Other wholesale exposures								478		478		196		196
Re-securitization												10		10

# Securitization exposures in the trading book (SEC2)

	Bank acting as originator					Bank acting as sponsor				Bank acting as investor				
	Trad	itional	Synthetic		Trad	itional			Trad	itional				
	STS	Non-STS					-				-			
(in millions of euros)	o/w TRS	o/w TRS	o/ω TRS	Sub- total	STS	Non- STS	Syn- thetic	Sub- total	STS	Non- STS	Syn- thetic	Sub- total		
TOTAL EXPOSURES		0		0					21	247		267		
Retail (total)									17	88		105		
Residential mortgages										76		76		
Credit cards														
Other retail exposures									17	12		29		
Re-securitization														
Wholesale (total)		0		0					3	159		162		
Loans to corporates									1	146		147		
Commercial mortgages		0		0						8		8		
Leases and receivables										1		1		
Other wholesale exposures									3	4		7		
Re-securitization														

# Exposures securitized by the institution – Default exposures and adjustments for specific credit risks (EU SEC5)

		Securitized exposures by the institu The institution acts as originator or s							
	Total nominal amo	unt outstanding	Total amount of						
in millions of euros)		o/w exposures in default	specific credit risk adjustments made during the period						
ottal EXPOSURES         etail (total)         esidential mortgages         redit cards         ther retail exposures         e-securitization         'holesale (total)         pans to corporates	18,917	121	2						
Retail (total)	2,293	13							
Residential mortgages	1,964	2							
Credit cards	125								
Other retail exposures	204	12							
Re-securitization									
Wholesale (total)	16,624	107	2						
Loans to corporates	8,334	98	2						
Commercial mortgages	6,482								
Leases and receivables	1,507	10							
Other wholesale exposures	302								
Re-securitization									

## Re-securitization exposures before and after substitution (NX34)

Guarantor rating (in millions of euros)	Exposure	Protection	EAD
Sub-total			
Unsecured	10		10
TOTAL AS AT 31/12/2022	10		10
Total as at 31/12/2021			

## D - Capital requirements

Securitization exposures in the banking book and associated regulatory capital requirements – bank acting as originator or sponsor (EU SEC3)

	Exposure values (by RW bands)						Exposure values (by regulatory approach)				RWA (by regulatory approach)				PFE			
(in millions of euros)	<= 20%	> 20% to 50%	> 50% to 100%	> 100% to 1,250%	= 1,250%	SEC- IRBA ap- proach	SEC- ERBA ap- proach	SEC-SA ap- proach	Default ap- proach	SEC- IRBA ap- proach	SEC- ERBA ap- proach	SEC-SA ap- proach	Default ap- proach	SEC- IRBA ap- proach	SEC- ERBA ap- proach	SEC-SA ap- proach	ap-	
TOTAL EXPOSURES	14,973	108	14	36	19	3,266	291	11,575	17	508	111	1,703	214	41	9	136	17	
Traditional transactions	11,894	108	14	36	19	187	291	11,575	17	44	111	1,703	214	4	9	136	17	
Securitization	11,894	108	14	36	19	187	291	11,575	17	44	111	1,703	214	4	9	136	17	
Retail underlying	2,479	103	2	3		11	0	2,576		9	0	391		1	0	31	-	
o/w STS																	-	
Wholesale	9,415	5	12	33	19	176	291	8,999	17	36	111	1,312	214	3	9	105	17	
o/w STS	1,241							1,241				122				10		
Re-securitization																		
Synthetic transactions	3,079			0	0	3,079			0	464			0	37			0	
Securitization	3,079			0	0	3,079			0	464			0	37			0	
Retail underlying																		
Wholesale	3,079			0	0	3,079			0	464			0	37			0	
Re-securitization																	-	

# Securitization exposures in the banking book and associated regulatory capital requirements – bank acting as investor (SEC4)

(in millions of euros)	Exposure values (by RW bands)					Exposure values (by regulatory approach)				RWA (by regulatory approach)				PFE			
	<= 20%	> 20% to 50%		> 100% to 1,250%	= 1,250%	SEC- IRBA ap- proach	SEC- ERBA ap- proach	SEC-SA ap- proach	Default ap- proach	SEC- IRBA ap- proach	SEC- ERBA ap- proach	SEC-SA ap- proach	Default ap- proach	SEC- IRBA ap- proach	SEC- ERBA ap- proach	SEC-SA ap- proach	Default ap- proach
TOTAL EXPOSURES	2,512	74	94	25	1		209	2,496	1		112	404	10		9	32	1
Traditional transactions	2,512	74	94	25	1		209	2,496	1		112	404	10		9	32	1
Securitization	2,512	74	84	25	1		209	2,486	1		112	394	8		9	32	1
Retail underlying	789	0	32	0	0		119	702	0		31	115	0		2	9	0
o/w STS	0							0				0				0	
Wholesale	1,723	74	52	25	1		90	1,784	1		81	280	8		6	22	1
o/w STS																	
Re-securitization			10		0			10	0			10	1			1	0
Synthetic transactions																	
Securitization																	
Retail underlying																	
Wholesale																	
Re-securitization																	

#### 3.3.3.5 Market risk

#### A - Market risk measurement methodology

The methodologies for measuring market risks are described in Section [3.2.6] "Market risk".

#### B - Detailed quantitative disclosures

#### Market risk under the standard approach (EU MR1)

(in m	illions of euros)	RWEA
	Outright products	
1	Interest rate risk (general and specific)	1,116
2	Equity risk (general and specific)	355
3	Foreign exchange risk	3,810
4	Commodity risk	835
	Options	
5	Simplified approach	
6	Delta-plus method	113
7	Scenario approach	259
8	Securitization (specific risk)	212
9	TOTAL	6,701

#### VaR, stressed VaR, IRC on the regulatory scope (EU MR3)

(in millions of euros)	2022
VaR (10 day 99%)	
Maximum value	57.9
Average value	39.3
 Minimum value	17.0
Value at end of period	37.8
Stressed VaR (10 day 99%)	
Maximum value	101.3
Average value	66.1
Minimum value	45.6
Value at end of period	63.4
Incremental Risk capital requirement (99.9%)	
Maximum value	36.7
Average value	23.9
Minimum value	12.2
Value at end of period	21.0

#### Back testing on the regulatory scope (MR4)

Information on back testing is presented in Section [3.2.6] " Market risks".



#### Market risk exposures under the Internal Models Approach (EU MR2-A)

(in m	iillions of euros)	RWEA	Capital requirements
1	VaR (highest value between a and b)	2,608	209
a)	Previous day's VaR (t-1 VaR)		38
b)	Multiplication factor (mc) x average of the last 60 working days (VaRavg)		209
2	SVaR (highest value between a and b)	4,135	331
a)	Latest SVaR measurement available (SVaR t-1)		63
b)	Multiplication factor (ms) x average of the last 60 working days (SVaRavg)		331
3	IRC (highest value between a and b)	427	34
a)	Most recent IRC measurement		29
b)	Average IRC over 12 weeks		34
4	Overall risk measurement (highest value of a, b and c)		
a)	Most recent measure of overall risk		
b)	Average overall risk measurement over 12 weeks		
c)	Global risk measurement – Floor		
5	Others		
6	TOTAL AS AT 31/12/2022	7,170	574

# Statement of RWA flows relating to market risk exposures under the Internal Models Approach (EU MR2-B)

					Overall risk measu-		Total	Total capital require-
(in n	nillions of euros)	VaR	SVaR	IRC	rement	Others	RWEA	ments
1	RWEA AT THE END OF THE PREVIOUS PERIOD (30/06/2022)	3,020	4,761	580			8,361	669
1a	Regulatory adjustment	(2,426)	(3,593)				(6,019)	(482)
1b	RWEA at end of previous quarter (end of day)	594	1,168	580			2,342	187
2	Changes in risk levels	(121)	(375)	(212)			(708)	(57)
3	Model updates/changes							
4	Methodology and policy							
5	Acquisitions and disposals							
6	Foreign exchange movements							
7	Others							
8a	RWEA at end of reporting period (end of day)	473	793	368			1,634	131
8b	Regulatory adjustment	2,136	3,342	58			5,536	443
8	RWEA AT THE END OF THE REPORTING PERIOD (31/12/2022)	2,608	4,135	427			7,170	574

Effects are defined as follows:

• regulatory adjustment: delta between RWAs used to calculate regulatory RWAs and RWAs calculated on the last day of the period;

• changes in risk levels: changes linked to market characteristics;

 model updates/changes: changes related to significant changes to the model following an update of the calculation scope, methodology, assumptions or calibration;

• methodology and policies: changes related to regulatory changes;

• foreign exchange movements: changes in the exchange rate risk linked to the counter-valuation of the VaR if it were exceptionally expressed in a currency other than the euro, the currency used to calculate the VaR.

#### 3.3.3.6 Overall interest rate risk

The measurement and monitoring of interest rate risk is presented in Section [3.2.8] "Balance sheet management".

#### 3.3.3.7 Operational risk

The operational risk control framework is presented in Section [3.2.7] "Risk management – Operational risks".

#### Operational risk capital requirements and risk weighted exposure amounts (EU OR1)

		Relevant indicator				Risk
Bar	nking activities (in millions of euros)	Fiscal year n-3	Fiscal year n-2	Previous fiscal year	Capital requirements	exposure amount
1	Basic banking activity (BIA)					
2	Standard approach (TSA)/Standardized replacement (ASA) banking activities	5,662	8,004	7,559	1,029	12,857
3	Standard approach (TSA):	5,662	8,004	7,559		
4	Standardized replacement approach (ASA):					
5	Banking activity under advanced measurement approach (AMA)					

The information at the end of the fiscal year used to calculate the capital requirements is based on estimates because, at the date of the calculation, the 2022 financial statements are still under audit.

#### 3.3.4 Encumbered and unencumbered assets

Descriptive information about the impact of the business model on asset encumbrances and the significance of those encumbrances to the institution's financing model, which provides users with the context for the information required in the EU AE1 and EU AE2 models.

As at December 31, 2022, the total assets on the balance sheet and encumbered collateral received amounted to €227,553 million. These can be broken down by type and source of liabilities:

- securities transactions, including in particular securities lending and repurchase agreements, for a total of €202,049 million;
- encumbered receivables securing covered bond vehicles (Natixis Pfandbriefbank), for a total of €1,616 million;

#### Encumbered and unencumbered assets (EU AE1).

- encumbered receivables in vehicles other than covered bond asset pools, such as central bank refinancing or other market vehicles, for a total of €240 million;
- assets encumbered by the payment of margin calls on derivative positions, for a total of €13,647 million.

Natixis considers that the following assets may not be encumbered in the normal course of its business:

- call loans, 13% of unencumbered assets (€55 billion);
- derivatives, 16% of unencumbered assets (€68 billion).

		Carrying ar encumbere		Fair value of encumbered assets		Carrying amount of unencumbered assets		Fair value of unencumbered assets	
(in mill	ions of euros)		o/w theore- tically eligible EHQLA and HQLA		o/w theore- tically eligible EHQLA and HQLA		o/w EHQLA and HQLA		o/w EHQLA and HQLA
010	Assets of the institution publishing the information	75,828	48,356			359,378	2,609		
030	Equity instruments	30,823	21,580	30,823	21,580	1,138	302	1,138	302
040	Debt securities	29,501	26,776	29,501	26,776	2,472	2,308	2,472	2,308
050	) o/w: covered bonds	76	52	76	52	0	0	0	0
060	) o/w: securitization	418	0	418	0	0		0	0
070	) o/w: issued by general governments	15,942	15,672	15,942	15,672	830	830	830	830
080	) o/w: issued by financial corporations	11,512	10,946	11,512	10,946	1,702	1,702	1,702	1,702
090	) o/w: issued by non-financial corporations	1,972	145	1,972	145	165	0	165	0
120	Other assets	15,504	0			355,768	0		



#### Collateral and own debt securities issued (EU AE2)

					Unencumbered		
		collateral and or	Fair value of encumbered collateral and own encumbered debt securities issued		ateral received curities issued encumbrance		
(in millio	ns of euros)		o/w theoretically eligible EHQLA and HQLA		o/w EHQLA and HQLA		
130	Collateral received by the institution publishing the information	141,725	124,680	62,320	32,217		
140	Call loans	0	0	0	0		
150	Equity instruments	24,632	15,040	30,183	8,730		
160	Debt securities	117,093	109,640	26,900	23,486		
170	o/w: covered bonds	936	801	0	0		
180	o/w: securitization	1,103	20	0	0		
190	o/w: issued by general governments	96,507	95,582	6,490	6,490		
200	o/w: issued by financial corporations	16,737	11,574	17,749	17,749		
210	o/w: issued by non-financial corporations	4,460	2,621	3,747	0		
220	Loans and receivables other than call loans	0	0	3,126	0		
230	Other collateral received	0	0	2,111	0		
240	Own debt securities issued other than own covered bonds or securitizations	0	0	825	0		
241	Own covered bonds and securitizations issued and not yet pledged	d		0	0		
250	TOTAL SECURITIES RECEIVED AND OWN DEBT SECURITIES ISSUED	141,725	124,680				

#### Sources of encumbrance costs (EU AE3)

(in millio	ons of euros)	Associated liabilities, contingent liabilities or securities lent	Assets, collateral received and own debt securities issued, other than covered bonds and securitizations, encumbered
010	Carrying amount of selected financial liabilities	137,013	138,721

#### 3.3.5 Liquidity coverage ratios

#### A - Regulatory liquidity ratios

Since 2010, the Basel Committee introduced new liquidity risk measures:

- the Liquidity Coverage Ratio (LCR, January 2013) is a short-term liquidity ratio whose aim is to ensure that, in stress scenarios, banks hold enough liquid assets to cover their net cash outflows for a 30-day period;
- the Net Stable Funding Ratio (NSFR, October 2014) is a long-term structural liquidity ratio developed to strengthen the resilience of the banking sector by requiring banks to maintain a stable financing profile and by limiting maturity transformation to less than one year.

These rules are transposed in the European Union. For the LCR, Delegated Regulation (EU) No. 2015/61, published on October 10, 2014, entered into force on October 1, 2015. This regulation was amended by Delegated Regulation (EU) No. 2018/1620, published on July 13, 2018 and applicable from April 30, 2020.

The NSFR, which the Basel Committee wants to have applied as a minimum requirement from January 1, 2018, was implemented in Europe via Regulation (EU) No. 2019/876 (CRR2), which entered into force on June 28, 2021 for the NSFR portion.

To date, European Regulations require:

- compliance with the LCR since October 1, 2015; required minimum ratio of 80% at January 1, 2017 and 100% from January 1, 2018;
- compliance with the NSFR with a minimum requirement of a ratio of 100% since June 28, 2021.

Natixis determines its LCR and its NSFR on a consolidated basis and operationally manages its liquidity position and liquidity coverage requirements relative to these new metrics, having set minimum ratios of 100%.

#### LCR - Liquid asset buffers

Commission Delegated Regulation (EU) No. 2015/61 defines liquid assets and the criteria they must meet to be eligible for the liquidity buffer used to cover financing needs in the event of a short-term liquidity crisis.

Liquid assets must meet a number of intrinsic requirements (issuer, rating, market liquidity, etc.) and operational requirements (availability of assets, diversification, etc.) in a 30-calendar day liquidity stress scenario.

The liquid asset buffer – in the regulatory sense – is the numerator of the LCR (HQLA) and predominantly consists of:

- level 1 liquid assets, i.e. cash deposited with central banks;
- other level 1 liquid assets, consisting mainly of marketable securities representing claims on, or guarantees by, sovereigns, central banks and public sector entities, and high-rated covered bonds;
- level 2 liquid securities consisting mainly of covered bonds and debt securities issued by sovereigns or public sector entities not eligible for level 1, corporate debt securities and equities listed on active markets that satisfy certain conditions.

#### Presentation of LCR as at December 31, 2022

The data in the following table were calculated in accordance with European Banking Authority rules (EBA/GL/2017/11 guidelines), which the European Central Bank decided to enforce on October 5, 2017 by way of notification.

For the purposes of these rules, the data published for each quarter show the average monthly figures for the 12 preceding statements.

#### LCR (EU LIQ1)

In accordance with the provisions of implementing Regulation (EU) No. 2021/637, the amounts mentioned below are understood to be the average of the previous 12 months for each date observed.

The liquidity requirement coverage ratio was 110.2% at December 31, 2022.

The liquidity buffer (liquid assets) stood at €77 billion, up by +€8.9 billion between March 31, 2022 and December 31, 2022.

The change in net cash outflows of +€7.9 billion between March 31, 2022 and December 31, 2022 was mainly due to the following factors:

- the increase in cash outflows of +€11.1 billion, particularly on other contractual financing obligations (+€5.7 billion) and on exposures to derivatives and other collateral requirements (+€1.4 billion);
- cash inflows increased by +€3.2 billion between March 31, 2022 and December 31, 2022 mainly driven by guaranteed lending operations (+€1.9 billion) and other cash inflows (+€1.3 billion).

 $\Box$ 

Curren	cy and unit (in millions of euros)	Totalı	non-weight	ed value (av	erage)	Total weighted value (aver			age)
EU 1a	Quarter ended (DD/MM/YYYY)	31/12/2022	30/09/2022	30/06/2022	31/03/2022	31/12/2022	30/09/2022	30/06/2022	31/03/2022
EU 1b	Number of data points used to calculate averages	12	12	12	12	12	12	12	12
	uality Liquid Assets (HQLA)	12	12	12	12	12	12	12	12
						76.000	70 100	(0.000	(0.100
1	Total High Quality Liquid Assets (HQLA)					76,999	73,198	69,309	69,130
Cash o									
2	Retail deposits and deposits from small business customers, of which:	2,483	2,508	2,463	2,405	250	251	246	240
3	Stable deposits	0	0	0	0	0	0	0	0
4	Less stable deposits	2,483	2,508	2,463	2,405	250	251	246	240
5	Unsecured wholesale financing	63,714	62,514	59,290	59,927	46,801	46,307	43,921	45,220
6	Operational deposits (all counterparties) and deposits in cooperative banking networks	5,182	5,159	5,110	5,033	1,296	1,290	1,278	1,258
7	Non-operational deposits (all counterparties)	52,310	51,275	48,219	49,149	39,284	38,938	36,683	38,218
8	Unsecured receivables	6,222	6,080	5,961	5,744	6,222	6,080	5,961	5,744
9	Guaranteed wholesale financing					27,315	27,356	26,857	26,292
10	Additional requirements	62,430	61,501	60,086	58,665	23,720	22,582	21,683	21,132
11	Outflows related to derivative exposures and other collateral	10,947	11,187	11,423	11,354	8,576	7,932	7,515	7,223
12	Outflows related to financing losses on debt products	0	0	0	0	0	0	0	0
13	Credit and liquidity facilities	51,483	50,314	48,663	47,311	15,143	14,650	14,168	13,909
14	Other contractual financing obligations	33,138	32,860	31,936	27,764	32,560	32,249	31,290	26,854
15	Other contingent financing obligations	46,176	45,772	44,845	40,413	2,889	2,887	2,826	2,715
16	TOTAL CASH OUTFLOWS					133,535	131,632	126,823	122,453
Cash in	flows								
17	Guaranteed loan transactions (e.g. reverse repurchase agreements)	116,588	116,126	109,405	105,213	13,188	12,427	11,616	11,249
18	Inflows from fully performing exposures	17,715	18,163	18,201	17,744	16,261	16,730	16,795	16,346
19	Other cash inflows	37,783	39,034	39,416	36,996	34,183	35,179	35,339	32,886
EU-19a	(Difference between total weighted cash inflows and total weighted cash outflows resulting from transactions conducted in other countries applying restrictions on transfers or which are denominated in non-convertible currencies)					0	0	0	0
EU-19b	(Excess of cash inflows from a related lending institution)					0	0	0	0
20	TOTAL CASH INFLOWS	172,086	173,324	167,022	159,952	63,632	64,335	63,751	60,481
EU-20a	Fully exempt cash inflows	0	0	0	0	0	0	0	0
EU-20b	Cash inflows subject to 90% cap	0	0	0	0	0	0	0	0
EU-20c	Cash inflows subject to 75% cap	141,494	144,129	138,746	129,359	63,632	64,335	63,751	60,481
Total a	djusted value								
EU-21	Liquidity buffer					76,999	73,103	68,622	68,089
22	Total net cash outflows					69,902	67,296	63,073	61,972
23	Liquidity coverage ratio					110.2%	108.6%	108.8%	109.9%

#### Net stable financing ratio (EU LIQ2)

		Unu	eighted value by re	sidual maturity		
(in currenc		No deadline	< 6 months	6 months to < 1 year	≥1 year	Weighted value
Availabl	e stable financing items					
1	Capital items and instruments	18,632	0	0	2,705	21,336
2	Capital	18,632	0	0	2,705	21,336
3	Other capital instruments	0	0	0	0	0
4	Retail deposits	0	2,590	165	37	2,517
5	Stable deposits	0	0	0	0	0
6	Less stable deposits	0	2,590	165	37	2,517
7	Wholesale financing:	0	191,588	27,083	89,626	122,796
8	Operational deposits	0	6,665	0	0	729
9	Other wholesale financing	0	184,923	27,083	89,626	122,067
10	Interdependent liabilities	0	0	0	0	0
11	Other commitments:	1,159	6,719	30	1,663	1,678
12	Derivative commitments affecting the NSFR	1,159	0	0	0	0
13	All other capital commitments and capital instruments not included in the above categories.	0	6,719	30	1,663	1,678
14	Total available stable financing	0	0	0	0	148,328
Require	d stable financing items					
15	Total High Quality Liguid Assets (HQLA)	0	0	0	0	11,476
EU-15a	Encumbered assets with a residual maturity of one year or more in a cover pool	0	0	0	0	0
16	Deposits held with other financial institutions for operational purposes	0	388	0	0	194
17	Performing loans and securities:	0	131,408	18,572	96,215	111,097
18	Performing securities financing transactions with financial clients secured by high quality Level 1 liquid assets subject to a 0% discount.	0	25,154	1,994	2,501	3,882
19	Performing securities financing transactions with financial clients secured by other assets and loans and advances to financial institutions	0	85,371	11,965	28,194	41,183
	Performing loans to non-financial companies, performing loans to retail and small Corporates, and performing loans to sovereigns and public sector	<u></u>	10.000	0.005	10.000	15.100
20	entities, including:	0	13,092	3,995	42,682	45,102
	With a risk weighting less than or equal to 35% according to the standard Basel 2 approach for credit					
21	risk	0	39	242	1,860	2,001
22	Performing residential mortgages, of which:	0	0	0	0	0
23	With a risk weighting less than or equal to 35% according to the standard Basel 2 approach for credit risk	0	0	0	0	0
	Other loans and securities that are not in default and are not considered high quality liquid assets, including equities traded on the stock market and commercial			0		0
24	loan income recorded on the balance sheet	0	7,791	617	22,837	20,929
25	Interdependent assets	0	0	0	0	0
26	Other assets:	0	34,146	105	17,153	17,648
27	Commodities physically traded	0	0	0	0	0
28	Assets provided as initial margin in derivative contracts and as contributions to CCP default funds	0	0	0	7,176	6,100
29	Derivative assets affecting the NSFR	0	0	0	0	0
30	Derivative commitments affecting the NSFR before deduction of the variation margin provided	0	30,597	0	0	1,530
31	All other assets not falling within the above classes	0	3,549	105	9,977	10,019
32	Off-balance sheet items	0	97,673	0	0	4,986
33	Total required stable financing	0	0	0	0	145,408
34	Net stable funding ratio (in %)	0	0	0	0	102.0%

#### B - Reserves and operational management of ratios

#### Operational liquidity reserves

From an operational standpoint, Natixis has liquidity reserves that contribute to Groupe BPCE's reserves:

reserves of liquid assets eligible for central bank collateralized refinancing operations to secure intra-day settlements; denominated in EUR, US Dollar and JPY, these are located at Natixis Paris, Natixis New York and Natixis Japan Securities respectively, which are the access points to the drawing and deposit facilities of the Banque de France, the US Fed and Bank of Japan;

a liquidity reserve established in advance to meet a liquidity crisis similar to the one simulated by the LCR; it is mainly composed of cash deposited at the Central Bank deposit facilities. A portion of this reserve is allocated to a portfolio of HQLA level 1 and level 2 securities, the management of which is supervised by the "Buffer" Committee chaired by two members of the Senior Management Committee, respectively in charge of Finance division and Risks division and included in the Group's "Liquidity Management Plan" (LMP). This reserve includes a reserve carried by the American platform composed of cash, HQLA securities and receivables and held within the framework of the "Dodd-Frank regulation Enhanced Prudential Standards" and the "Borrower-in-Custody" program.

HQLA assets reported in the LCR numerator also include unencumbered HQLA securities temporarily carried by the Capital Markets activities. These securities are not considered as part of the ringfenced liquidity reserve and are not meant to be held over the long term. The outstanding amount and composition of these portfolios may vary considerably from one reporting date to the next, as prices fluctuate. However, they can be monetized on the repo and securities borrowing/lending market, and this monetization may be forced in the event the Group liquidity-stressed BCP is activated and executed.

In addition to these buffers, the aim of the internal policy governing the investment of residual surplus liquidity is either to reserve this liquidity for the deposit facility to ensure its continuous availability, with the result that this surplus liquidity is also included in the amount of assets reported in the LCR numerator, or to give it to the central body BPCE.

#### Oversight of the short-term liquidity ratio

Since June 2013, Natixis has implemented governance for the management of the LCR ratio, notably by setting an upper LCR limit. Management of the LCR ratio is integrated with that of BPCE. This oversight is coordinated by the ALM functions and carried out by the Joint Refinancing Pool under the delegation of financial management on the basis of landing estimates. In this context, within the Natixis limits, the LCR is managed on a daily basis, through adjustments with BPCE.

#### Monitoring of rating trigger clauses

In the event the Bank's external credit rating is downgraded, it may be required to provide additional collateral to investors under agreements that include rating triggers. In particular, in calculating the liquidity coverage ratio (LCR), the amounts of these additional cash outflows and additional collateral requirements are measured. These amounts comprise the payment the bank would have to make within 30 calendar days in the event its credit rating were downgraded by as much as three notches.

#### 3.3.6 Compensation policies

The compensation policy items required in respect of Regulation (EU) No. 575/2013 (CRR) are provided in Chapter [2] of this universal registration document.

#### 3.3.7 Cross-reference table

# Cross-reference table between Articles of the CRR, Basel Committee/EBA tables and statements, and the Pillar III report

CRR Article	Basel Committee/EBA tables and statements	Page of universal registration document
Article 438 (d)	EU OV1 – Overview of total risk-weighted asset exposures	176
Article 447 (a) to (g)		
Article 438 (b)	EU KM1 – Model for key indicators	178
Article 438 (f)	EU INS1 – Insurance holdings	168
Article 436 (c)	EU LI1 – Differences between the accounting and prudential consolidation scopes and mapping of the financial statements with regulatory risk categories	157
Article 436 (b)	EU LI3 – Summary of the differences between consolidation scopes (entity by entity)	159
Article 436 (b) and (d)	EU LIA – Explanation of differences between accounting and regulatory exposure amounts	157
Article 436 (f), (g) and (h)	EU LIB - Other qualitative information on the scope	157
Article 436 (e)	EU PV1 – Value adjustments for conservative valuation purposes (PVA)	168
Article 437 (a), (d), (e) and (f)	EU CC1 – Composition of regulatory capital	160
Article 437 (a)	EU CC2 – Reconciliation between regulatory capital and the balance sheet in the audited financial statements	164
Article 440 (a)	EU CCyB1 – Geographical distribution of relevant credit exposures used in the countercyclical capital buffer	167
Article 440 (b)	EU CCy82 - Amount of the institution-specific countercyclical capital buffer	167
Article 451 (1) (b)	EU LR1 – LRSum – Summary of the reconciliation between accounting assets and exposures for leverage ratio purposes	172
Article 451 (a) and (b) Article 451 (3)	EU LR2 – LRCom – Leverage ratio – common disclosure	173
Article 451 (1) (b)	EU LR3 – LRSpl – Breakdown of on-balance sheet exposures (excluding derivatives, SFTs and exempt exposures)	175
Article 451 (1) (d) and (e)	EU LRA - Publication of qualitative information on the leverage ratio	172
	zo zroni i donadani ori ganizario informazioni on une renergigi tako	
Article 435 (a)(4) Article 451 (1)	EU LIQA – Management of liquidity risk	219
Article 451 (a)(2)	EU LIQ1 – Quantitative information on the liquidity coverage ratio (LCR)	220
Article 451 (a)(2)	EU LIQIB – Qualitative information on the LCR ratio complementing the EU LIQ1 model	219
Article 451 (a)(3)	EU LIQ2 – Net Stable Financing Ratio	221
Article 442 (c) and (f)	EU CR1 – Performing and non-performing exposures and corresponding provisions	182
Article 442 (g)	EU CR1-A – Exposure maturity	180
Article 442 CRR (f)	EU CR2 – Changes in the stock of non-performing loans and advances	182
Article 442 (c)	EU CQ1 – Credit quality of forborne exposures	181
Article 442 (d)	EU CQ3 - Credit quality of performing and non-performing exposures by number of days past due	181
Article 442 (c) and (e)	EU CQ4 – Quality of non-performing exposures by geography	183
Article 442 (c) and (e)	EU CQ5 – Credit quality of loans and advances granted to non-financial companies by industry	183
Article 442 (c)	EU CQ7 – Collateral obtained by taking possession and execution processes	184
Article 453 (a) to (e)	EU CRC – Requirements to publish qualitative information on CRM techniques	122
Article 453 (f)	EU CR3 – Overview of CRM Techniques: disclosure of the Use of Credit Risk Mitigation Techniques	179
Article 444 (a) to (d)	EU CRD – Requirements to publish qualitative information on the standard approach	122
Article 453 CRR (g), (h) and (i)		
Article 444 (e)	EU CR4 – Standard approach – Credit risk exposure and Credit Risk Mitigation (CRM) effects	184
Article 444 (e)	EU CR5 – Standard approach	185
Article 452 (g) (i)-(v)	EU CR6 – IRB approach – Credit risk exposures by exposure class and PD range	186
Article 452 (b)	EU CR6-A – Scope of IRB and SA approaches	201
Article 453 (j)	EU CR7 – IRB approach – Effect on RWEA of credit derivatives used as CRM techniques	179
Article 453 (g)	EU CR7-A – IRB approach – Information to be published on the degree of use of CRM techniques	209
Article 438 (h)	EU CR8 – Statements of RWEA flows of credit risk exposures under the IRB approach	186
Article 452 (h)	EU CR9 – IRB approach – Post-exposure control of PD by exposure category	195
Article 438 (e)	EU CR10 – Specialized Financing and equities exposures using the simple risk-weighted asset method	201
Article 439 (a) to (d)	EU CCRA – Qualitative disclosures related to counterparty credit risk	123
Article 439 (f), (g) and (k)	EU CCR1 – Analysis of exposure using the CCR approach	204
Article 439 (h)	EU CCR2 – Transactions subject to capital requirement for CVA risk	211
Article 439 (I)	EU CCR3 – Standard approach – CCR exposures by regulatory exposure categories and weighting	205
Article 439 (I)	EU CCR4 – IRB approach – Credit risk exposures by exposure class and PD range	206
Article 439 (e)	EU CCR5 – Composition of collateral for CCR exposures	208
Article 439 (j)	EU CCR6 – Credit derivative exposures	208
Article 438 (h)	EU CCR7 – Statements of RWEA flows relating to CCR exposures under the IMM (internal model method)	208
Article 439 (i)	EU CCR8 – Exposures on a CCP	210
Article 449 (a) to (i)	EU-SECA – Qualitative disclosure requirements for securitization exposures	211
Article 449 (j)	EU-SEC1 – Securitization exposures in the non-trading book	212
Article 449 (j)	EU-SEC2 – Securitization exposures in the trading book	213
Article 449 (k) (i)	EU-SEC3 – Securitization exposures in the non-trading book and associated regulatory capital requirements – institution acting as an originator or as a sponsor	214
Article 449 (k) (ii)	EU-SEC4 - Securitization exposures in the non-trading book and associated regulatory capital requirements - institution acting as an investor	214
Article 449 (1)	EU-SEC5 – Exposures securitized by the institution – Defaulted exposures and specific credit risk adjustments	213
Article 435 (1) (a) to (g)	EU MRA – Requirements to publish qualitative information on market risk	129
Article 445	EU MR1 – Market risk under the standard approach	215



CRR Article	Basel Committee/EBA tables and statements	Page of universal registration document
Article 455 (e)	EU MR2-A – Market risk under the Internal Models Approach (IMA)	216
Article 438 (h)	EU MR2-B – Statements of RWEA flows of market risk exposures under Internal Models Approach (IMA)	216
Article 455 (d)	EU MR3 - IMA values for trading books	215
Article 455 (g)	EU MR4 – Comparison of VaR estimates with gains/losses	215
Article 435 (1) Article 446 Article 454	EU ORA – General qualitative data on the operational risk	137
Article 446 Article 454	EU OR1 – Capital requirements for operational risk and weighted exposure amounts	217
Article 443	EU AE1 – Encumbered and unencumbered assets	217
Article 443	EU AE2 – Collateral and own debt securities issued	218
Article 443	EU AE3 – Sources of expenses on assets	218
Article 443	EU AE4 – Additional information	217
Article 444 (a), (b) and (c)	EAD by rating source – Standard approach (NX11 Bis)	177
Article 453 (d)	Guaranteed exposures by type and internal rating of guarantor (NX17)	177
Article 99 (5) and Article 415 (3)	Sovereign exposures (GOV)	180
Article 452 (j)	PD and LGD by geographic area (NX16)	185
Article 449 (k)	Banking book EAD by agency (NX33 BIS)	212
Article 450 (1) (a), (b), (c), (d), (e), (f and (k) Article 450 (2) (a), (b), (c), (d), (e), (f	), (j)	
and (k)	EU REMA – Compensation policy	222
Article 450 (1) (h) (i)-(ii)	EU REM1 – Compensation granted for the fiscal year	222
Article 450 (1) (h) (v)-(vii)	EU REM2 – Special payments to staff whose professional activities have a significant impact on the institution's risk profile (identified staff)	222
Article 450 (1) (h) (iii)-(iv)	EU REM3 – Deferred compensation	222
Article 450 (i)	EU REM4 – Compensation of €1 million or more per fiscal year	222
Article 450 (1) (g)	EU REM5 – Special compensation to staff whose professional activities have a significant impact on the institution's risk profile (identified staff)	222

## 3.3.8 Table index

Subject	Title of table	Page of universal registration document
Capital management	EU LIB – Other qualitative information on the scope	157
and capital adequacy	EU LI1 – Differences between the accounting and prudential consolidation scopes and mapping of the financial statements with regulatory risk categories	157
	EU LIA – Explanation of differences between accounting and regulatory exposure amounts	157
	EU LI3 – Summary of the differences between consolidation scopes (entity by entity)	159
	EU CC1 – Composition of regulatory capital	160
	EU CC2 - Reconciliation between regulatory capital and the balance sheet in the audited financial statements	164
	EU CCyB1 – Geographical distribution of relevant credit exposures used in the countercyclical capital buffer	167
	EU CCyB2 – Amount of the institution-specific countercyclical capital buffer	167
	EU PV1 – Value adjustments for conservative valuation purposes (PVA)	168
	EU INS1 – Insurance holdings	168
Other regulatory ratios	EU LR1 – LRSum – Summary of the reconciliation between accounting assets and exposures for leverage ratio purposes	172
<u> </u>	EU LRA – Publication of qualitative information on the leverage ratio	172
	EU LR2 – LRCom – Leverage ratio – common disclosure	173
	EU LR3 – LRSpl – Breakdown of on-balance sheet exposures (excluding derivatives, SFTs and exempt exposures)	175
Breakdown	EU OV1 – Overview of total risk-weighted asset exposures	176
and changes in	EAD by rating source – Standard approach (NX11 Bis)	177
isk-weighted assets	Guaranteed exposures by type and internal rating of guarantor (NX17)	177
	EU KM1 – Model for key indicators	178
	EU CR3 – Overview of CRM Techniques: disclosure of the Use of Credit Risk Mitigation Techniques	179
	EU CR7 - IRB approach - Effect on RWEA of credit derivatives used as CRM techniques	179
	Sovereign exposures (GOV)	180
	EU CR1-A – Exposure maturity	180
		180
	EU CQ1 – Credit quality of forborne exposures	
	EU CQ3 – Credit quality of performing and non-performing exposures by number of days past due	181
	EU CR1 – Performing and non-performing exposures and corresponding provisions	182
	EU CR2 – Changes in the stock of non-performing loans and advances	182
	EU CQ4 – Quality of non-performing exposures by geography	183
	EU CQ5 – Credit quality of loans and advances granted to non-financial companies by industry	183
	EU CQ7 - Collateral obtained by taking possession and execution processes	184
	EU CR4 – Standard approach – Credit risk exposure and Credit Risk Mitigation (CRM) effects	184
	EU CR5 – Standard approach	185
	PD and LGD by geographic area (NX16)	185
	EU CR8 – Statements of RWEA flows of credit risk exposures under the IRB approach	186
	EU CR6 – IRB approach – Credit risk exposures by exposures class and PD range	186
	EU CR9 – IRB approach – Post-exposure control of PD by exposure category	195
	EU CR10 – Specialized Financing and equities exposures using the simple risk-weighted asset method	201
	EU CCR1 – Analysis of exposure using the CCR approach	204
	EU CCR3 – Standard approach – CCR exposures by regulatory exposure categories and weighting	205
	EU CCR4 – IRB approach – Credit risk exposures by exposure class and PD range	206
	EU CCR5 – Composition of collateral for CCR exposures	208
	EU CCR6 – Credit derivative exposures	208
	EU CCR7 – Statements of RWEA flows relating to CCR exposures under the IMM (internal model method)	208
	EU CR7-A – IRB approach – Information to be published on the degree of use of CRM techniques	209
	EU CCR8 – Exposures on a CCP	210
	EU CCR2 – Transactions subject to capital requirement for CVA risk	211
	EU-SECA – Qualitative disclosure requirements for securitization exposures	211
	Banking book EAD by agency (NX33 BIS)	212
	EU-SEC1 – Securitization exposures in the non-trading book	212
	EU-SEC2 – Securitization exposures in the trading book	213
	EU-SEC5 – Exposures securitized by the institution – Defaulted exposures and specific credit risk adjustments	213
	EU-SEC3 – Securitization exposures in the non-trading book and associated regulatory capital requirements – institution acting as an originator or as a sponsor	214



Subject	Title of table	Page of universal registration document		
Breakdown	EU-SEC4 - Securitization exposures in the non-trading book and associated regulatory capital requirements - institution acting	211		
and changes in risk-weighted assets				
	EU MRA – Requirements to publish qualitative information on market risk	129		
	EU MRB – Qualitative disclosure requirements for institutions using internal market risk models	132		
	EU MR1 – Market risk under the standard approach	215		
	EU MR3 – IMA values for trading books	215		
	EU MR4 – Comparison of VaR estimates with gains/losses	215		
	EU MR2-A – Market risk under the Internal Models Approach (IMA)	216		
	EU MR2-B – Statements of RWEA flows of market risk exposures under Internal Models Approach (IMA)	216		
	EU ORA – General qualitative data on the operational risk	137		
	EU OR1 – Capital requirements for operational risk and weighted exposure amounts	217		
Encumbered and	EU AE4 – Additional information	217		
unencumbered assets	mbered assets EU AE1 – Encumbered and unencumbered assets			
	EU AE2 – Collateral and own debt securities issued	217		
	EU AE3 – Sources of expenses on assets	218		
Liquidity coverage	EU LIQA – Management of liquidity risk	219		
ratios	EU LIQIB – Qualitative information on the LCR ratio complementing the EU LIQ1 model	219		
	EU LIQ1 – Quantitative information on the liquidity coverage ratio (LCR)	220		
	EU LIQ2 – Net Stable Financing Ratio	221		
Compensation policies	s EU REMA – Compensation policy	222		
	EU REM1 – Compensation granted for the fiscal year	222		
	EU REM2 – Special payments to staff whose professional activities have a significant impact on the institution's risk profile (identified staff)	222		
	EU REM3 – Deferred compensation	222		
	EU REM4 – Compensation of €1 million or more per fiscal year	222		
	EU REM5 – Special compensation to staff whose professional activities have a significant impact on the institution's risk profile (identified staff)	222		

# 3.3.9 Certification concerning the publication of the information required under Pillar III disclosures

I hereby certify that, to the best of my knowledge, the information provided in this document under Pillar III complies with Part 8 of CRR Regulation (EU) No. 575/2013 (and subsequent amendments) and that it was established in compliance with the internal control framework agreed at the level of the management body.

Paris, March 23, 2023

Stéphanie Paix Chief Executive Officer Nathalie Bricker Chief Financial Officer



# COMMENTS OF THE FISCAL YEAR

4.1	Significant events in 2022	228
4.1.1	Macro-economic context	228
4.1.2	Key events for Natixis' business lines	230
4.2	Management report as of December 31, 2022	232
4.2.1	Consolidated results	232
4.2.2	Analysis of Natixis business lines	233
4.3	Main investments and divestments performed	
	ouer the period	239

Post-closing events	240
Information about Natixis S.A.	240
Natixis S.A.'s income statement	240
Proposed allocation of earnings	241
Sumptuary and non-deductible expenses	241
Payment terms	241
Outlook for Natixis	242
Definitions and alternative performance indicators	243
	Information about Natixis S.A. Natixis S.A.'s income statement Proposed allocation of earnings Sumptuary and non-deductible expenses Payment terms Outlook for Natixis Definitions and alternative



#### 4.1.1 Macro-economic context

#### 4.1.1.1 Growth and monetary policies

The global economy, which suffered an energy crisis after the pandemic, gradually ran out of steam in 2022. At the peak of the increase in the summer of 2022, gas and electricity prices were multiplied by ten compared to the beginning of 2021. However, commodity prices eased in August, after the surge caused by the invasion of Ukraine on February 24, due to the economic slowdown. The economy has largely continued to benefit from the dynamic growth momentum generated by the strong post-COVID mechanical rebound of spring 2021. It has nevertheless suffered severely from a succession of new exogenous shocks, both geopolitical (conflict in Ukraine, Taiwan) and health-related, from structural labor shortages and, above all, from the spread of galloping inflation, particularly in the United States and Europe. This necessitated unprecedented monetary tightening on both sides of the Atlantic, which accelerated in the second half of the year, resulting in a violent bond crash, worse than that of 1994. The euro zone and France were thus increasingly threatened by a situation of stagflation, i.e. a combined regime of high inflation, persistently low growth and rising interest rates, similar to the situation in the 1970s.

China, whose GDP growth was only 3%, suffered from a deep real estate crisis and the zero-COVID lockdown strategy, which was eventually abandoned by the Chinese authorities in early December, leading to a total reopening of the economy and the lifting of the health constraints that had persisted for two years. The US economy grew by 2%, after 5.9% in 2021, while the euro zone's GDP grew by 3.3%, after 5.3% in 2021. The French economy, driven by the resilience of demand and the rebound in the services sector, grew by 2.5% in volume, after 6.8% in 2021.

Inflation accelerated sharply in 2022, reaching levels not seen for 40 years, in connection with the demand shock linked to the lifting of restrictions and the rise in commodity prices, which was accentuated by the conflict in Ukraine. Oil prices also averaged just over US\$100 per barrel for the year, well above the US\$70 per barrel forecast for 2021. The gas price shock was very brutal in Europe, with the price of gas on the European market (TTF) at nearly €130 per MWh over the year, i.e. 2.7 times its average level for 2021 (€47 MWh). The depreciation of the euro against the dollar also accentuated inflationary pressures in the euro zone. As a result, euro zone inflation rose from 5.0% in December 2021 to a peak of 10.6% in October 2022 and 9.2% in December. In the US, inflation peaked earlier, in June 2022 at 9%, and then gradually declined to 6.4% in December. The annual average was 8% for the US economy and 8.4% for the euro zone. World trade, penalized by the disorganization of value chains, geopolitical tensions and the sanctions imposed on Russia, has stalled, as has world demand for France.

One of the most striking developments in the euro zone concerns the dynamism of investment, which surprised many in the third quarter, and the resilience of household consumption, which, despite very poor confidence indices linked to the stalemate in the Ukraine, was able to draw on savings to counter the loss of real gross disposable income. Household savings rates have now returned to levels fairly close to those prevailing prior to the COVID pandemic in the first quarter of 2020, reaching 13.2% in the euro zone in the second quarter of 2022, its fourth quarter 2019 level.

In terms of the labor market, 2022 was marked by strong momentum. Job creation continued to be robust in both the United States and the euro zone. Employment continued to grow despite a less buoyant environment due to inflation weighing on demand and production constraints still affecting the manufacturing industry (supply problems, rising prices of intermediate goods and energy). As a result, unemployment rates have continued to fall and are at particularly low levels in certain countries: 3.7% in the United States and the United Kingdom, and 6.5% in the euro zone in October.

#### Monetary policy

Faced with sharply accelerating inflation in the major developed economies, central banks have significantly tightened their monetary policy.

The tightening took place first through the reduction of net asset purchases, as part of quantitative easing programs. Central banks have thus decided to no longer increase the size of their balance sheets, but to only reinvest the amounts of previously acquired securities reaching maturity. The European Central Bank (ECB) ended its Pandemic Emergency Purchase Program in March. Net purchases were reduced from around €40 billion on average per month in the first quarter of 2022 to almost zero at the end of the second quarter of 2022. The ECB also announced the end of net asset purchases from the third quarter of 2022 as part of its normal program (Asset Purchase Program), which it had initially increased in size in the first quarter of 2022 to accompany the end of the PEPP. Finally, the ECB announced in December 2022 that it will begin this net reduction phase of its asset purchase program (APP) from March 2023 by not reinvesting the equivalent of €15 billion per month of maturing securities until the end of the second quarter. The calibration of the reduction in its asset holding will be reassessed according to changes in economic indicators. Assets held in the maturing emergency asset purchase program (PEPP) will be reinvested until at least the end of 2024. Other central banks have also reduced the size of their balance sheets ("Quantitative Tightening") such as the central bank of Canada, Australia, but also the Fed

In addition to quantitative adjustments, a cycle of sharp rate hikes has been initiated by many central banks. With regard to the Fed, key rates rose by 425 bps between January and December 2022 to reach 4.50%. The ECB began its rate hike in July with a first increase of 50 basis points, then two increases of 75 bps in September and October and a further increase of 50 bps in December. The ECB's main key rates are 2.50% for the refinancing rate, 2.75% for the marginal lending facility and 2% for the deposit rate. The other major central banks have also made increases of more or less similar magnitude. The increased pace of hikes was accompanied by relatively harsh rhetoric conveying the messages that the bull cycle was not over and that rates will remain high for a long time. Indeed, it appears from the upward revisions of central bank inflation forecasts that they do not anticipate a rapid return of inflation to their targets over the next two years.

#### 4.1.1.2 Rates

The inflationary drift and the risks of unanchoring price expectations have forced central banks to normalize their monetary policies, by implementing key rate increases and balance sheet reductions, even if it means causing a recession. This sharp monetary shift has been undertaken more by the US Federal Reserve (Fed), the Bank of England and the central banks of emerging economies than by the Bank of Japan and the ECB. The Fed has raised its key interest rates very quickly, seven times since March, the most abruptly since the Volcker era, by a total of 425 basis points, to a range between 4.25% and 4.5%. It also ended its asset purchases and decided to gradually reduce its balance sheet. The ECB only started to raise interest rates, the fastest in its history, in July, in a context where the origin of price increases was more related to energy and disruptions in value chains than to dynamic domestic demand. However, in response to the euro's tendency to depreciate below parity with the dollar, leading to imported inflation, it raised its main policy rates by a total of 250 basis points on four occasions, in July, September, October and December, raising the refinancing rate to 2.5%. It also raised the interest rate applicable to TLTRO 3 operations at the end of October and set the remuneration of banks' reserve requirements at the deposit facility rate, in order to reduce windfall effects with these last two measures.

Monetary tightening and inflation have driven long rates up sharply on both sides of the Atlantic, while increasing interest rate differentials between countries in the euro zone, particularly between Germany and Italy. Very violent market movements brought the 10-year OAT to 3.1% on December 30, 2022, from 0.194% on December 31, 2021, an increase of more than 290 basis points in just one year. This rise was even faster than the one that occurred in 1994. This phenomenon, beyond the fluctuations, led to a real bond crash on both sides of the Atlantic. The price of bonds fell by 20% in one year for European securities with maturities between 7 and 10 years.

#### 4.1.1.3 Foreign exchange

2022 was marked by strong exchange rate volatility against a backdrop of heightened expectations of rate hikes throughout the year and the geopolitical context.

The euro has thus fallen by 6% since January 1 against the US. currency, ending the year at \$1.0696. The DXY dollar index has gained about 8% over 2022. The dollar thus benefited from its status as a defensive asset in a very tense geopolitical context due to the conflict in Ukraine. It has also been supported by the aggressive tightening of monetary policy by the Fed. The US central bank has been more aggressive than the ECB, which has helped make the US currency more attractive to investors. The euro hit a session low against the dollar on September 28 at \$0.9534. The dollar lost some of its gains at the end of the year, due to expectations of a slower pace of rate hikes in December, and also to expectations of rate cuts in the second half of 2023, although the latter scenario was rejected by the Fed.

The GBP lost against the USD and EUR. The sharp rise in uncertainties related to the energy crisis and the change in political leaders weighed on the currency. The arrival of the new Prime Minister Rishi Sunak and the announcement of a £55 billion budget deficit reduction plan barely allowed the GBP to stabilize at around 0.87 in October/November. But the Bank of England's timid response to high inflation and the prospect of a prolonged economic recession eventually weighed on the GBP again at the end of the year to a level of 0.886.

The mismatch between Japan's ultra-accommodating monetary policy and that of most of the world's major economies engaged in unprecedented monetary tightening has penalized the Yen throughout 2022. The JPY tested all-time lows of 152 per dollar during the 3rd quarter before rebounding at the end of the year. While the Bank of Japan intervened massively in the foreign exchange market to limit the depreciation of its currency to well over 150, the decline of the dollar in the last quarter was more effective in indirectly strengthening the JPY. At the end of the year, the announcement of an upward revision of its 10-year long rate cap also helped to strengthen the JPY up to 130 against the USD and up to 140 against the EUR.

The CHF, the safe-haven currency par excellence in times of crisis, has strengthened significantly against the euro since the beginning of the Ukrainian conflict and has exceeded the parity level (EUR/CHF). The year 2022 began with a relatively strong euro, with the currency pair still trading at a high of 1.06 EUR/CHF in early February. However, given the geopolitical and macro-economic context, investors favored safe havens such as the CHF. Faced with these pressures, the currency pair reached an all-time low of 0.9409 EUR/CHF at the end of September and finally closed the year at 0.988 EUR/CHF.

Finally, we note the weakness of the yuan throughout the year, with the USD/CNY exchange rate at 6.36 at the beginning of the year, peaking at 7.33 in early November and finally recovering to end the year with a USD/CNY exchange rate of 6.90. This movement observed in the last month of the year is mainly due to the decline in the dollar. But the questioning of the zero COVID strategy and the announcement of support measures for the real estate sector were also well received by the markets, which anticipate a faster economic recovery in 2023.



#### 4.1.1.4 Oil

The price of a barrel of Brent crude averaged US\$100.76 in 2022, 42.6% higher than in 2021 (US\$70.68/barrel) and almost two and a half times the level of 2020, the year of the COVID-19 crisis and lockdowns (US\$41.75). The annual average value of the Brent crude oil price had not crossed the US\$100/barrel mark since 2013 (US\$108.63/barrel).

Oil prices (of both Brent and WTI, the US benchmark crude) rose significantly in the first half of 2022, particularly after the start of Russia's invasion of Ukraine on February 24, reaching a peak in June of nearly US\$122.7/barrel, its highest monthly level since March 2012 (US\$125.45/barrel).

In the second half of 2022, oil prices, on the contrary, declined, notably due to the stability of Russian exports (down to the West but re-exports to China and India). The markets also anticipated a drop in demand due to a possible economic recession (and China's drastic lockdown measures in the face of the COVID-19 pandemic). The price of Brent crude oil reached its lowest point on December 8, at a level of US\$75/barrel, according to the US Energy Information Agency.

#### 4.1.1.5 Equities

After reaching record highs in 2021, the stock markets closed the year 2022 with a significantly negative performance but with comparisons largely in favor of the European indices. This is due to the sectoral composition of US assets, where growth stocks are proportionally more represented, the appreciation of the dollar, which has acted as a brake on US trade in relative terms, and the Federal Reserve's more rapid and aggressive monetary tightening. The equity markets indeed suffered from the rise in uncertainty and especially from the increase in long-term interest rates. In parallel with the bond crash, the Dow Jones fell by 8.7% and the Nasdaq by 33.1%. The CAC 40 lost 9.5% to 6,473.8 points on December 30, 2022, compared to 7,153 points on December 31, 2021, but after reaching a low of 5,676.9 points on September 29.

At the sector level in Europe, energy stood out with a positive performance of 35.8%. Finance and Health held up slightly better than the other sectors with -5.3% and -6.7%. The IT sector was by far the most negative with -29%. In the United States, energy performed even better with 58.1%. Utilities and consumer staples held up somewhat better than the others with -1.5% and -3.2%. Telecommunications recorded the worst performance with -41.3%

#### 4.1.2 Key events for Natixis' business lines

Lastly, as BPCE and Natixis announced as part of the strategic plan approved on July 8, 2021, Groupe BPCE is changing its organization by including the Insurance and Payments business lines of Natixis S.A. within BPCE, via the transfer to BPCE of all the shares held by Natixis in Natixis Immo Exploitation (NIE) and by modifying the organization of the support departments by grouping together within BPCE S.A. the activities intended to be pooled.

This change aims to accelerate the development momentum of all Groupe BPCE business lines by providing them with the means to increase their strategic maneuverability, their development in the service of clients and their performance, through a simplification of the organization.

The transaction, approved by the Board of Directors on February 10, 2022 and by the regulatory authorities, was completed on March 1, 2022 for the NIE entity and the support departments, and on March 22, 2022 for the transfer of the Insurance and Payments business lines.

This date marked the birth of the Global Financial Services (GFS) division, which brings together Groupe BPCE's global business lines: Asset & Wealth Management, notably through the Natixis Investment Managers (Natixis IM) brand, and Corporate & Investment Banking (notably via the Natixis Corporate & Investment Banking (Natixis CIB) brand).

In addition, at the beginning of 2022, Natixis successfully completed the sale of 10.04% stake in Coface, thus allowing Natixis' stake in Coface to be fully settled.

Throughout 2022, the **Global Financial Services division** continued to implement its strategic plan, consolidated its positions and continued the commercial development of its main business lines, focused both on clients of Groupe BPCE's networks and on its own clients.

**In Asset Management**, Natixis IM continued to strengthen its multi-affiliate model and continued to actively manage its affiliate portfolio. It completed the acquisition of the stakes that La Banque Postale held until now in Ostrum AM (45%) and AEW Europe (40%). Natixis IM and La Banque Postale also extended their institutional

Asset Management partnerships until the end of 2030. In addition, Natixis IM finalized the agreement signed with H2O AM on the termination of their partnership. It also entered into an agreement to sell its 100% stake in AlphaSimplex Group to Virtus Investment Partners and sold its block of shares in Fiera Capital while renewing its distribution agreement with the American company.

In addition, Natixis IM has continued to roll out its client feedback mechanism and launched a series of projects and initiatives focused on the client experience: deployment of its new Client Portal, launch of Asset Studio (a digital platform developed with seven fintechs) and development of Funds DLT solutions based on blockchain technology at Ostrum AM. These initiatives were recognized with the L'Agefi AM Tech Day 2022 award for the most innovative technological solution. Natixis IM also continued to roll out the Natixis IM Operating Services platform developed by Loomis Sayles to its US affiliates.

Mirova announced the acquisition of Asset Management company SunFunder, accelerating its development to become a global leader in impact investing.

The teams of DNCA, Loomis Sayles, WCM Investment Management and Harris Associates have won several Refinitiv Lipper Fund Awards that recognize the exceptional performance of their funds in Europe and the United States. Loomis Sayles was named Multi-Asset Manager of the Year at the Insurance Asset Risk Awards for North America. The DNCA Finance teams also won nine awards at the 2022 Grand Prix de la Finance.

Natixis Interépargne consolidated its position as a leading player in employee savings schemes and pension savings plans with more than 74,000 corporate clients and over 3 million savers. With a 24.6% share of the SRI employee and pension savings scheme market and a 27.8% share in socially responsible savings, it has consolidated its position as a leader in employee savings schemes through Socially Responsible Investment. Natixis Interépargne has signed up new emblematic clients, including Altice for the management of its PEE, Swiss Re for the management of PEEs, a PERCOL and the implementation of a PERCO for three of its companies, and Groupe Carrefour for its employee shareholding plan. In Wealth Management, Natixis Wealth Management continued its transformation program, particularly in Luxembourg where it repositioned its franchise, to better serve its direct clients in the "High Net Worth Individuals" segment. It strengthened the development of its activities in conjunction with Groupe BPCE, together with Natixis CIB, with which it launched a program to accelerate synergies. In this context, it successfully marketed a green debt security with a charitable dimension in which 0.20% of the total amount placed was donated to Institut Pasteur. The bank also pursued its ESG commitments by expanding the VEGA Investment Managers offering and strengthening its SRI management and monitoring framework. Lastly, it was voted best private bank by L'Agefi ("Prix de la gestion privée") and won the silver trophy ("Best affiliate private bank") at the Sommet du Patrimoine et de la Performance 2022.

In Corporate & Investment Banking, Natixis CIB continued to diversify its core industries and develop its client base in its three geographical platforms, which it supported in their environmental, technological and societal transition strategy.

Despite a complex environment, Natixis CIB maintained the performance of its sustainable and environmental activities, drawing on the expertise of its Green & sustainable hub.

It financed France's first offshore wind turbine off Saint-Nazaire, as well as the Provence Grand Large floating offshore wind turbine project. In the energy sector, it signed a €300 million credit line with EDF, indexed on climate and biodiversity criteria, and managed the IPOs of two green hydrogen producers, Haffner Energy and Lhyfe, while participating in market initiatives such as the creation of H40, the first index of French hydrogen start-ups and small caps.

In the healthcare sector, Natixis CIB led the inaugural Euro PP Sustainability-Linked issue of Ramsay Santé. It also led Sanofi's first bond issue indexed on a sustainable development indicator (amount of €650 million) and that of Valéo (amount of €750 million).

Natixis CIB also led a €750 million green bond issue dedicated to sustainable agriculture, enabling Banques Populaires to refinance their assets in this sector. It co-managed AFT's inaugural inflation-indexed green issue (the first of its kind issued by a sovereign issuer).

In addition, all the business lines contributed to Natixis CIB's strong sales momentum, as evidenced by the many commercial initiatives and successes:

- in Investment Banking, Natixis CIB played a co-lead role in numerous capital increases in France. The bank was very active in the bond market, particularly on long maturities (10- and 20-year issues by Bouygues for €2.2 billion; €1 billion 10-year issue for Sagess, etc.);
- the Global Trade business line supported its strategic clients in a complex context;
- Global Markets activities experienced strong volume growth, in line with the strategy of developing flow products and winning new clients, and supported the growing need for client hedging, particularly on the foreign exchange and interest rate markets. The repositioning of the equity derivatives activity initiated at the end of 2020 is bearing fruit, with very sustained commercial activity and a controlled risk profile;
- lastly, in a context of slowdown in business volumes, the Mergers
   & Acquisitions business line continued to develop its multi-boutique model;
- as part of the digital transformation of its financing operations, Natixis CIB partnered in March with nCino, a pioneer in cloud banking solutions, to extend the digitalization of its financing activities. In addition, Natixis CIB has entered into a partnership with Hello Tomorrow (as a worldwide partner), a Deep Tech player that helps start-ups and companies in this sector to build new solutions;
- Iastly, Natixis CIB received numerous awards, including: "Most impressive Bank for Insurance Debt", "Most impressive FIG originator Banker" (Global Capital Bond Award 2022); "Best Investment Bank, France" (Global Finance awards 2022), "Investment Bank of the Year for Sustainable Bonds" and "Investment Bank of the Year for Sustainability" (The Banker).

# 4.2 Management report as of December 31, 2022

For comparison purposes, following the sale of Coface's share capital and the gradual and orderly divestment of its partnership with H20, the contributions of Coface for 2021 and H20 AM are isolated at the bottom of the income statement.

Similarly, following the disposal of the Insurance, Payments and Natixis Immobilier Exploitation activities and the transfer of part of the support functions to BPCE S.A., their contributions are isolated at the bottom of the income statement in "residual items from discontinued operations". Lastly, pro forma management data refers to 2021 data after taking into account the restatements presented in Section 4.7.

#### 4.2.1 Consolidated results

		2021	Change 202	Change 2022 vs. 2021			
(in millions of euros)	2022	pro forma	Current	Constant			
Net banking income	7,114	7,497	(5.1)%	(9.6)%			
o/w business lines	7,092	7,437	(4.6)%	(9.2)%			
Banking operating expenses	(5,597)	(5,737)	(2.4)%	(6.6)%			
Gross operating income	1,516	1,761	(13.9)%	(19.2)%			
Cost of risk	(287)	(181)	58.4%				
Net operating income	1,229	1,579	(22.2)%				
Associates	13	12	8.2%				
Gains or losses on other assets	15	25	(41.0)%				
Change in the value of goodwill	0	0					
Pre-tax profit	1,256	1,616	(22.2)%				
Income taxes	(395)	(466)	(15.3)%				
Non-controlling interests	(56)	(82)	(31.0)%				
Net income excluding GS Divested activities, Coface & H2O AM	806	1,068	(24.6)%				
Contribution of Coface		7	(100.0)%				
Contribution of H2O	18	(58)					
Net contribution from discontinued operations	985						
Net income including GS Divested activities, Coface & H2O AM	1,809	1,018	77.7%				
Residual item from discontinued operations	(9)	385					
Net income (Group share)	1,800	1,403	28.3%				
Cost/income ratio	78.7%	76.5%					

# Analysis of changes in the main items comprising the consolidated income statement

#### Net banking income

Natixis' **net banking income** stood at  $\notin$ 7,114 million in 2022, down 5.1% compared to 2021 at current exchange rates and 9.6% at constant exchange rates.

Net revenues generated by the main business lines were down 4.6% at current exchange rates and 9.2% at constant exchange rates compared with 2021, to €7,092 million. The AWM and CIB divisions posted contrasting variations, with AWM revenues down 12.0% at current exchange rates and 17.0% at constant exchange rates in an environment marked by a significant decline in the equity and bond markets, while CIB revenues held up with a limited decline of 0.9% at constant exchange rates) compared with 2021.

**Corporate Center net banking income**, which now includes Natixis Algérie and Natixis Private Equity run-off activities, stood at +€21 million versus +€60 million in 2021. It includes in particular +€111 million in respect of the discounting at historical rates of DSN in foreign currencies, compared to +€69 million in 2021 due to the strong appreciation of the dollar over the period. Excluding exceptional items, the decline in NBI for the Corporate Center is attributable to NBI from DVA/FVA hedging, which fell by -€54 million between the two years.

#### Operating expenses and headcount

**Operating expenses** of €5,597 million were down 2.4% compared to 2021 at current exchange rates and 6.6% at constant exchange rates, including exceptional expenses of €78 million in 2022 and €146 million last year for the TEO program and real estate strategy. Excluding exceptional expenses, expenses fell by 1.3% at current exchange rates and by 5.5% at constant exchange rates.

Asset & Wealth Management expenses were down by 4.6% at current exchange rates and by 9.7% at constant exchange rates, mainly due to a reduction in variable compensation in line with the decline in revenues. Those of the CIB (excluding the exceptional items mentioned above) were up by 2% at current exchange rates but down by 1.5% at constant exchange rates. Corporate Center expenses (excluding exceptional items) were stable at current exchange rates at €392 million in 2022 and down by 2.4% compared to 2021 at constant exchange rates, including the contribution to the Single Resolution Fund at €229 million compared to €137 million in 2021.

**Headcount** at the end of the period stood at 14,030 FTEs (Full-Time Equivalents) at the end of December, up 6.7% year-on-year. Headcount increased by 2.4% for the Asset & Wealth Management division, by 8.1% for the CIB division and by 10.1% for the Corporate Center, with the strengthening of the control functions and the development of the teams in Porto.

#### Gross operating income

**Gross operating income** reached €1,516 million in 2022, down 13.9% at current exchange rates and 19.2% at constant exchange rates compared with 2021.

#### Pre-tax profit

The **cost of risk** amounted to  $\notin 287$  million in 2022, up compared to 2021 ( $\notin 181$  million) impacted by the conflict in Ukraine and the provisioning of direct and indirect Russian exposures. The cost of risk of the business lines in relation to outstandings was 36 basis points in 2022 compared to 27 basis points in 2021, including a strengthening of provisions for outstandings in stages 1 and 2 given the uncertainties related to the macro-economic context.

Revenues from **Associates** totaled €13 million in 2022 versus €12 million in 2021.

The **Gains and losses on other assets** amounted to  $\leq$ 15 million in 2022, corresponding to the capital gain on the disposal of buildings compared to  $\leq$ 25 million in 2021.

The change in the value of goodwill was nil in 2022.

**Income before tax** therefore totaled €1,256 million in 2022 versus €1,616 million in 2021.

#### Net income (Group share)

The tax expense amounted to €395 million in 2022.

Non-controlling interests amounted to -€56 million in 2022, of which -€48 million for the AWM division and -€11 million for the CIB division.

The **net contribution from discontinued operations** in 2022 amounted to +€985 million and corresponds to the capital gain on the disposal of the Insurance and Payment activities effective January 1, 2022.

The **residual net contribution from discontinued operations** in 2022 was -€9 million compared to +€386 million in 2021 proforma (insurance activities, payments and Natixis Immobilier Exploitation and impact of the transfer of part of the support functions to BPCE S.A.).

This resulted in **positive net accounting income** of  $\leq$ 1,800 million in 2022 compared with  $\leq$ 1,403 million in 2021.

#### 4.2.2 Analysis of Natixis business lines

#### 4.2.2.1 Asset & Wealth Management

		2021	Change 2022 vs. 2021			
(in millions of euros)	2022	pro forma	Current	Constant		
Net banking income	3,337	3,790	(12.0)%	(17.0)%		
Asset Management	3,158	3,606	(12.4)%	(17.7)%		
Wealth Management	178	184	(3.2)%	(3.2)%		
Banking operating expenses	(2,630)	(2,758)	(4.6)%	(9.7)%		
Gross operating income	706	1,033	(31.6)%	(36.2)%		
Cost of risk	5	(4)				
Net operating income	711	1,029	(30.9)%			
Associates	0	1	(72.1)%			
Gains or losses on other assets	0	14	(97.1)%			
Change in the value of goodwill	(11)	(8)	30.2%			
Pre-tax profit	701	1,036	(32.3)%			
Contribution of H2O	18	(58)				
Net income (Group share)	479	652	(26.6)%			
Cost/income ratio	78.8%	72.8%				

The interim management balances (from NBI to Pre-tax profit) do not include the H2O contribution.

The revenues of the Asset & Wealth Management division fell by -17% compared to 2021 at constant exchange rates (-12% at current exchange rates) to €3.3 billion.

Expenses fell by -10% at constant exchange rates (-5% at current exchange rates) to €2.6 billion.

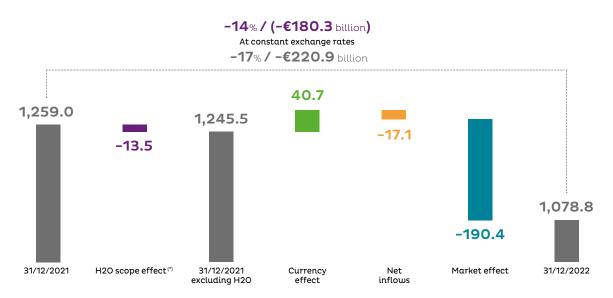
Gross operating income decreased by -36% at constant exchange rates (-32% at current exchange rates) to €706 million.



#### A – Asset Management

Assets under management at the end of December 2022 amounted to  $\notin 1,078.8$  billion, down by - $\notin 180.3$  billion or -14% at current exchange rates (-17% at constant exchange rates) compared to December 31, 2021, mainly due to a very unfavorable market effect (- $\notin 190.4$  billion), the exit from the scope of H2O outstandings (- $\notin 13.5$  billion) following the sale of 26.61% of the share capital in the first quarter of 2022 and net outflows (- $\notin 17.1$  billion), partly offset by a positive currency effect (+ $\notin 40.7$  billion).

#### Change in assets under management over the year (in billions of euros)



(\*) Disposal of H2O in the first quarter of 2022 (-€13.5 billion)

#### The business line recorded net outflows of -€17.1 billion over fiscal year 2022, of which -€21.9 billion for long-term products.

- In the United States, net outflows amounted to -€18.8 billion, mainly at Loomis Sales & Co. (in equity and bond products) and Harris Associates (mainly in equity products), mitigated by net inflows at Integrated Portfolio Implementation (diversified products) and Direct Indexing (equity products).
- Long-term net outflows in Europe were -€5.5 billion. It is the result of net outflows mainly at Ostrum Asset Management (life insurance and bonds) partially offset by net inflows at Mirova (equity, alternative and bond products), DNCA Finance (bond products), VEGA Investment Managers (diversified products) and AEW Europe (real estate products).
- Private Equity companies had net inflows of €1.8 billion, mainly in alternative products at Vauban Infrastructure Partners, MV Crédit, Flextone Partners, while Naxicap Partners had net outflows.
- In Distribution, inflows reached €1.0 billion thanks to Dynamic Solutions (equities and diversified products) and Private Debt (alternative products).
- The Asia region saw a net outflow of -€0.4 billion, mainly from Investors Mutual Limited (equity products).

Average outstandings at €1,066.0 billion in 2022 were down (-7%) compared to 2021 in constant euros. Excluding Ostrum, average outstandings fell by 6%. The interest rate on outstandings was 25.3 basis points, up 0.2 basis points compared with December 31, 2021. It amounted to 38.1 basis points excluding Ostrum Asset Management (-0.4 basis points) due to a lower average interest rate at Ostrum.

At December 31, 2022, net banking income of €3,158.3 million was down by €448.0 million (-12%) compared with December 31, 2021, despite a very favorable euro/dollar exchange rate effect (-18% at constant exchange rates) and, to a lesser extent, a scope effect linked to the contributions of AEW UK IM LLP, SunFunder and the creation of Loomis Capital Ré for €4.1 million. Excluding the

dollar effect, the decline in net banking income was strongly influenced by the decrease in performance fees, mainly in Europe at AEW Europe. Net management and distribution fees were also down at constant exchange rates in the United States and in Retail, while an increase was recorded in Europe and in Private Equity. Financial income was impacted by the unfavorable valuation of the seed money portfolio (mainly for the sponsorship activity) and by lower dividend revenues compared to 2021.

#### Expenses amounted to €2,461.6 million, down by €126.6 million (-5%) compared to December 31, 2021, (-10% at constant exchange rates) with a scope effect of AEW UK IM LLP, SunFunder and Loomis Capital Ré of €9.4 million.

The decrease in expenses is attributable to lower variable personnel costs, in line with the decline in recurring revenues, mainly in Europe (due in particular to lower performance fees at AEW Europe) but also in the United States and the Federation. At the same time, internal fixed personnel costs increased, reflecting the growth in headcount in all regions and salary increases, mainly in the United States and Europe.

Non-personnel expenses were up overall, mainly IT costs, due in particular to the increase in amortization of capitalized projects put into production and the improvement of infrastructures at Loomis and the holding company, travel and entertainment expenses with the resumption of face-to-face events with clients, documentation and market data expenses due to higher rates and increased volumes linked in particular to the increased need for ESG data, the relaunch of communication and advertising campaigns, but also consulting expenses, in particular in connection with corporate projects (mainly the sale of Fiera, the acquisition of SunFunder and the creation of the Loomis Capital Ré entity).

These increases were partly offset by the decrease in external personnel costs, particularly in Distribution, due to the renegotiation of administration and custody costs, combined with that of external subcontracting expenses and taxes and duties.

#### B - Wealth Management

In 2022, the net banking income of the business line, at **€178.2** million, was down by 3% (-€5.9 million) compared to 2021, which had recorded significant performance fees (€12.5 million in 2021 vs. €1.1 million in 2022). Adjusted for these items, recurring revenues were up by 3% (+€5.5 million) supported by the good dynamism of the financial margin.

**Expenses amounted to €168.6 million**, slightly down by 1% compared to 2021, mainly due to the decrease in non-recurring costs for the restructuring of the Luxembourg subsidiary and expenses related to the real estate master plan lower than 2021. Adjusted for non-recurring items, the business line expenses were up by a limited 1% (+€0.9 million) compared to 2021. The increase mainly relates to fixed internal personnel costs in connection with the increase in headcount and communication costs to support the development of the activity.

#### 4.2.2.2 Corporate & Investment Banking division

		2021	Change 2022 vs. 2021			
(in millions of euros)	2022	pro forma	Current	Constant		
Net banking income	3,756	3,646	3.0%	(0.9)%		
Global Markets	1,833	1,566	17.1%	14.7%		
Fixed Income	1,310	1,144	14.5%	12.3%		
Equity	534	420	27.1%	24.4%		
XVA desk	(11)	2				
Global Finance	1,463	1,482	(1.3)%	(6.8)%		
Investment Banking	469	613	(23.5)%	(26.6)%		
Other items	(10)	(14)	(33.3)%	(50.1)%		
Banking operating expenses	(2,530)	(2,491)	1.6%	(1.9)%		
Gross operating income	1,226	1,156	6.0%	1.3%		
Cost of risk	(252)	(167)	51.3%	46.1%		
Net operating income	973	989	(1.6)%	(6.2)%		
Associates	12	10	19.4%	19.4%		
Gains or losses on other assets	0	1				
Pre-tax profit	986	1,000	(1.5)%	(6.0)%		
Net income (Group share) (Restated)	726	724	0.3%	(4.2)%		
Cost/income ratio	67.4%	68.3%				

In 2022, Corporate & Investment Banking **net banking income** amounted to  $\notin$ 3,756 million, down 0.9% compared to 2021 at constant exchange rates.

Capital market revenues totaled €1,833 million in 2022, up 14.7% compared with 2021 at constant exchange rates.

At €1,310 million in 2022, revenue from Fixed Income, FX, Credit, Commodities and Treasury activities are up overall by 12.3% compared to 2021 at constant exchange rates and 14.5% at current exchange rates. The following changes were observed in each segment:

- revenues from Rates and Foreign Exchange activities were up by 42.3% to €414 million compared to 2021, which included an exceptional charge of -€18.5 million related to the provisioning of a dispute with a local authority. Excluding this exceptional item, revenues were up by 33.8% at constant exchange rates. Foreign Exchange activities were up sharply, with revenues up 2x to €226 million, benefiting from increased demand for hedging from clients in a volatile forex market context and offering higher margins, while Rates activities were down by a limited 3.8% to €189 million, due to unfavorable impacts in the first quarter of 2022 related to the rise in interest rates;
- revenues from GSCS credit activities were down by 5.6% compared to 2021 to €344 million, impacted by more difficult market conditions;
- repos revenues, now split 50/50 between Fixed Income and Equity, amounted to €346 million, up on 2021, having benefited from good activity at the end of the year in a context of rising rates and the repayment of TLTRO operations;
- with revenues of €534 million, up 24.4% at constant exchange rates compared with 2021, the Equity business continued the recovery begun in 2021 with dynamic commercial activity and also benefited from positive market impacts.

Revenues from joint ventures (i.e. with income shared equally between Global Markets and Investment Banking to ensure team alignment) showed a mixed performance in 2022.

The **Acquisition & Strategic finance** revenues were down by 55.8% to  $\notin$ 92 million, penalized by the recognition of discounts on current syndications and in a context of a sharp slowdown in primary activity.

**Bond market syndication** recorded revenues of €123 million, down slightly by 0.7% compared to 2021 in a primary bond issue market still dynamic in 2022 but nevertheless lower than in 2021.



At €1,463 million, revenues from **Financing** including **Global Trade** and **film industry financing** (Coficiné) were down by 6.8% compared to 2021 at constant exchange rates.

Revenues from origination and syndication activities in Real Assets amounted to  $\leq 203$  million, down 9.3% compared with 2021, due to a slowdown in activity in the second half of the year in the Infrastructure sector and to the negative impact of the valuation of positions pending securitization. At  $\leq 829$  million in 2022, the revenues of the **financing portfolio** were down by 13.1% at constant exchange rates with a decline in the net interest income. Revenues from **Global Trade** increased by 10.1% at constant exchange rates to  $\leq 407$  million, notably benefiting from a higher average oil price than last year.

Revenues from **Investment Banking** including **M&A** were down by 26.6% compared to 2021 at constant exchange rates for cumulative revenues of €469 million. After a record year in 2021, M&A activity was lower in 2022 in a sharply slower M&A market, with revenues of €279 million down 28.3% at constant exchange rates.

In 2022, Corporate & Investment Banking's **expenses** totaled  $\notin$ 2,530 million, down 1.9% at constant exchange rates compared with 2021. Excluding TEO program expenses of  $\notin$ 0.4 million in 2022 and  $\notin$ 9 million in 2021, expenses are down 1.9% at constant exchange rates, including a reduction in variable compensation compared with 2021. Excluding variable compensation, expenses increased by 2.9% at constant exchange rates, reflecting the continuation of investments, particularly in systems.

**Gross operating income** totaled  $\leq 1,226$  million, up 1.3% compared with 2021 at constant exchange rates. The **cost/income ratio** stood at 67.4% in 2022, up 0.9 points compared to 2021 (68.3%).

At  $\in$ 252 million, the **cost of risk** increased compared to 2021, impacted by the conflict in Ukraine and the provisioning of direct and indirect Russian exposures.

**Pre-tax profit** was €986 million, down 6.0% compared to 2021 at constant exchange rates.

#### 4.2.2.3 Corporate center

		2021	Change 2022	
(in millions of euros)	2022	pro forma	Current	
Net banking income	21	60	(64.8)%	
Algeria	61	55	9.4%	
NPE	(4)	1		
Cross-business functions	(36)	4		
Banking operating expenses	(437)	(488)	(10.6)%	
Gross operating income	(416)	(428)	(2.9)%	
Cost of risk	(40)	(11)		
Net operating income	(455)	(439)	3.7%	
Associates	0	0		
Gains or losses on other assets	14	10	41.2%	
Change in the value of goodwill	11	8	30.2%	
Pre-tax profit	(430)	(421)	2.3%	

Corporate Center **net banking income** from its business lines totaled +€21 million at end-December 2022 versus +€60 million at end-December 2021.

#### A – Natixis Algérie

Average short-term outstanding loans increased by 3% at constant exchange rates due to the increase in the financial and cash management needs of the Bank's corporate clients, while average medium- and long-term outstanding loans decreased by 17% at constant exchange rates compared to 2021. Customer deposits were down 3% due to a regulatory change (since April 2022, the Algerian state has repealed an obligation dating back to 2017 to establish a deposit for all imported merchandise intended for resale in state).

Off-balance sheet commitments increased by 14% at constant exchange rates, driven by documentary credits.

**Natixis Algérie** presents **net banking income** at + $\pm$ 61 million, up by 9% compared to the year 2021. Excluding the favorable foreign exchange effect of  $\pm$ 3.8 million, net banking income increased by 2% with an increase in (i) income from equity investments (+17%) from investments in treasury bills, and (ii) documentary credits (+30%).

These changes are partially offset by the reduction in the net margin (-9%) marked by (i) the decline in interest received (-5%) due to the interest rate effect and lower demand for equipment loans, and (ii) the increase in interest paid (+4%).

#### B – Natixis Private Equity (NPE)

**Natixis Private Equity's commitments** for the run-off portion amounted to  $\notin$ 19.6 million, down 41% (- $\notin$ 13 million) compared to fiscal year 2021.

This decrease is due to the decrease in cash-at-risk commitments, mainly on venture funds following the recording of the secondary disposal of one fund and the decline in the valuation of another fund.

Off-balance sheet commitments have been zero since December 31, 2021.

**Net banking income** amounted to - $\pounds$ 3.6 million, down by  $\pounds$ 4.7 million compared to 2021 due to the impairment losses recorded during the year, partially offset by various proceeds from disposals/distributions.

#### C – Cross-business functions

**Net Banking Income** of Cross-Business Functions mainly includes revenue from treasury and balance sheet management transactions. It stood at -€36 million at the end of 2022 compared to +€4 million at the end of 2021.

- Exchange rate fluctuations on deeply subordinated notes issued in dollars amounted to +€111 million at the end of 2022 compared to +€69 million the previous year.
- NBI from FVA/DVA hedging stood at -€43.8 million in 2022 compared with +€10.5 million in 2021.
- Disposal of the Insurance activities on January 1, 2022 released a surplus of Tier 2 resources with an additional cost of €37.9 million.

 The change in interest rate effects on other NBI items represented an impact of +€31 million.

Corporate Center **expenses** totaled  $\notin$ 436.8 million at the end of 2022 compared to  $\notin$ 488.4 million at the end of 2021.

- The contribution to the Single Resolution Fund totaled €228.9 million for 2022 versus €136.7 million in 2021.
- Excluding this item, expenses amounted to €207.9 million at the end of 2022, compared with €351.7 million at the end of 2021, mainly due to the costs of the real estate strategy, the TEO program and the Group's reorganization project.

**Gross operating income** stood at -€415.5 million at end-2022 versus -€427.9 million at end-2021.

The Corporate Center **cost of risk** was -€39.7 million at the end of 2022 compared to -€11.0 million one year earlier.

**Pre-tax profit** was -€430.3 million at the end of 2022 compared to -€420.6 million at the end of 2021.

#### 4.2.2.4 Cost of risk

The **cost of risk** was - $\in$ 287 million at December 31, 2022, of which - $\in$ 153 million was in respect of non-performing loans and - $\in$ 134 million in respect of performing loans. The cost of risk was - $\in$ 181 million at December 31, 2021, of which - $\in$ 168 million in respect of non-performing loans and - $\in$ 13 million in respect of performing loans.

#### Total cost of risk by division

(in millions of euros)	31/12/2022	31/12/2021
Corporate & Investment Banking	(252)	(167)
Asset & Wealth Management	5	(4)
Others	(40)	(10)
TOTAL COST OF RISK	(287)	(181)

#### Total cost of risk by geographic area

(in millions of euros)	31/12/2022	31/12/2021
EMEA	(236)	(143)
Central and Latin America	(16)	12
North America	(15)	7
Asia and Oceania	(20)	(57)
TOTAL COST OF RISK	(287)	(181)



# Appendix to 4.2.2 – Consolidated results

#### 1. Reconciliation of management results to consolidated results at December 31, 2022

	2022										
(in millions of euros)	Manage- ment vision excluding exceptional items	AWM	CIB	GFS Head Office	NCIB Support functions	Corpo- rate Center	Discon- tinued activities	2022 Restated (H2O, discon- tinued operations)	H2O reclassi- fication	Reclassi- fication Discon- tinued operations	2022 Reported
Net banking income	7,040		0		0	73		7,114	13	38	7,164
Banking operating expenses	(5,519)	(33)	0	(10)	(17)	(17)		(5,597)	(8)	(51)	(5,656)
Gross operating income	1,521	(33)	0	(10)	(18)	56		1,516	4	(13)	1,508
Cost of risk	(287)							(287)			(287)
Net operating income	1,234	(33)	0	(10)	(18)	56		1,229	4		1,234
Associates	13							13			13
Gains or losses on other assets	1	0				14		15	16		31
Change in the value of goodwill	0							0			0
Pre-tax profit	1,248	(33)	0	(10)	(18)	70		1,256	21	(13)	1,265
Income taxes	(396)	9	0	3	5	(15)		(395)	(1)	3	(393)
Non-controlling interests	(58)	1						(56)	(2)		(58)
Contribution of H2O		18						18	(18)		0
Contribution from discontinued operations							976	976		9	985
Net income (Group share)	794	(5)	0	(7)	(13)	56	976	1,800	0	0	1,800
Cost/income ratio	78.4%							78.7%			78.9%

#### 2. Reconciliation of management results to consolidated results at December 31, 2021

	2021			Nor	n-recurrin	g items			2021				
(in millions of euros)	Mana- gement vision excluding excep- tional items	AWM	CIB	GFS Head Office	NCIB Support functions	Corpo- rate Center	Coface	Discon- tinued activitie- s	Restated (H2O, Coface, discon- tinued opera- tions)	Coface reclassi- fication	H2O reclassi- fication	Reclassi- fication Discon- tinued opera- tions	2021 Reported
Net banking income	7,447		(18)		0	69			7,497		121	1,498	9,117
Banking operating expenses	(5,591)	(41)	(9)	(6)	(19)	(71)			(5,737)		(55)	(964)	(6,756)
Gross operating income	1,856	(41)	(28)	(6)	(19)	(2)			1,761		66	534	2,360
Cost of risk	(181)								(181)			(8)	(190)
Net operating income	1,675	(41)	(28)	(6)	(19)	(2)			1,579		66	526	2,171
Associates	12								12	7		7	26
Gains or losses on other assets	25	0							25	0	(84)	4	(55)
Change in the value of goodwill	0								0				0
Pre-tax profit	1,711	(41)	(28)	(6)	(19)	(2)			1,616	7	(19)	537	2,141
Income taxes	(491)	11	7	2	5	1			(466)		(14)	(151)	(632)
Non-controlling interests	(84)	3							(82)		(25)	0	(106)
Contribution of Coface							7		7	(7)			0
Contribution of H2O		(58)							(58)		58		0
Contribution from discontinued operations								385	385			(385)	0
Net income (Group share)	1,136	(85)	(21)	(4)	(14)	(2)	7	385	1,403	0	0	0	1,403
Cost/income ratio	75.1%								76.5%				74.1%

# 4.3 Main investments and divestments performed over the period

Business line	Investment description
Full year 2022	
Asset Management	Acquisition of 100% of SunFunder by Mirova, a private debt management company financing renewable energy projects in Africa and in Asia, in order to accelerate its development to become a global leader in impact investing.
Asset Management	Acquisition by Natixis IM of La Banque Postale's stakes in Ostrum AM (45%) and AEW Europe (40%) and extension of institutional partnerships in Asset Management until the end of 2030.
Full year 2021	
Asset Management	Acquisition of non-controlling interests (remaining 50%) of AEW UK Investment Management LLP.
Payments	Acquisition in June 2021 of Jackpot, a start-up specializing in the digitization of vouchers and the issue of e-gift cards, which will become the sole supplier for the entities of the Benefits business unit while continuing to offer its solution to companies outside Natixis.
Full year 2020	
Asset Management	The merger of the fixed-income and insurance management activities of Ostrum Asset Management and La Banque Postale Asset Management was completed on October 31, 2020. This merger marks the creation of a leader in Asset Management in Europe, with over €430 billion in assets under management and over €590 billion managed through its services platform at the end of September 2020.

In addition, a number of targeted disposals were carried out.

Business line	Divestment description
Full year 2022	
Natixis	Transfer by Natixis S.A. to BPCE S.A. of the Insurance and Payments business lines completed on March 22, 2022 and Natixis Immobilier d'Exploitation on March 1, 2022.
Natixis	Disposal by Natixis of the remaining stake in Coface (10.04%). Following this transaction, Natixis no longer holds any equity stake in Coface.
Asset Management	Announcement of the proposed sale of 100% of the capital of AlphaSimplex Group, an American Asset Management company specializing in liquid alternatives, to Virtus Investment Partners. Completion of the transaction scheduled for 2023.
Asset Management	Finalization of the agreement to unwind the partnership between Natixis Investment Managers and H2O AM: disposal of 26.61% of the shares in H2O AM then, within four years or no later than six years, of the remaining 23.4% of shares and resumption of the distribution activities by H2O AM.
Asset Management	Disposal of Natixis Investment Managers' minority stake in Fiera Capital and continuation of the distribution partnership enabling the two Asset Management companies to offer their clients a complementary range of investment strategies.
Full year 2020	
Natixis	Sale of a 29.5% stake in Coface to leading US insurance firm Arch Capital Group.
Asset Management	Announced divestment of Natixis Investment Managers' 50.01% stake in the capital of H2O Asset Management. Such transaction would be subject to consideration and approval by relevant regulatory authorities.



# 4.4 Post-closing events

For details of these post-closing events, please refer to Chapter [5] Section [5.1] Note [1.3].

# 4.5 Information about Natixis S.A.

#### 4.5.1 Natixis S.A.'s income statement

	2022					2021			
(in millions of euros)	Mainland France	2022 vs. 2021 (%)	Branches	2022 υs. 2021 (%)	Natixis S.A.	2022 vs. 2021 (%)	Mainland France	Branches	Natixis S.A.
Net banking income	2,093	9.6%	1,612	6.3%	3,705	8.2%	1,909	1,517	3,426
Operating expenses	(1,732)	(12.1)%	(788)	7.2%	(2,519)	(6.9)%	(1,970)	(735)	(2,706)
Gross operating income	361	N/A	824	5.5%	1,186	64.7%	(61)	781	720
Cost of risk	(93)	N/A	(49)	40.0%	(143)	(531.8)%	67	(35)	33
Net operating income	268	N/A	775	3.7%	1,043	38.5%	6	747	753
Gains/(losses) on fixed assets	64	N/A	1	N/A	66	(158)%	(119)	5	(114)
Income before tax	332	N/A	776	3.2%	1,109	73.6%	(113)	752	639
Income tax	(248)	N/A	(114)	86.9%	(361)	N/A	(23)	(61)	(84)
Provisions/reversal of financing for general banking risks and regulated provisions	0	N/A	0	N/A	0	N/A	0	0	0
Net income/(loss)	85	N/A	662	(4.2)%	748	34.7%	(136)	691	555

As at December 31, 2022, Natixis S.A.'s gross operating income stood at +€1,186 million, a +€466 million increase compared with December 31, 2021, as a result of the +€279 million increase in net banking income and the -€187 million decrease in banking operating expenses.

Within the net banking income, the net interest income decreased by -€621 million, mainly in France. Net fee and commission income decreased by -€135 million to stand at €293 million compared to €428 million in 2021. This change in fees and commissions includes a decrease of -€148 million on net fee and commission income on off-balance sheet transactions including the cost of intra-group guarantees put in place during the 2022 fiscal year. Commissions on client transactions, on the other hand, rose slightly, by +€13 million.

Revenues from variable income securities were up by €317 million including an increase in dividends paid by Natixis subsidiaries (+€311 million), including a +€421 million increase in dividends paid by Natixis Investment Managers. Conversely, taking into account the sale of the Insurance and Payments entities in the 1st quarter 2022, no dividends were received in 2022 on this scope. In 2021, these

entities contributed €48 million for Natixis Payment Solutions and €35 million for Natixis Assurances.

Gains on trading book transactions increased by  $+ \in 1,188$  million, broken down into  $+ \in 1,145$  million of positive change for the activity in Mainland France and an increase of  $+ \in 43$  million for the transactions of the branches abroad.

Gains on the investment portfolio fell by -€166 million, broken down into -€117 million of negative change for the activity of Mainland France and -€49 million of negative change for the activity of the branches.

Other operating banking income and expenses were down by -€304 million, notably including a decrease in rebilled expenses for services now provided by the Group as well as an increase in the central institution contribution paid to BPCE. In addition, other banking operating expenses include the proceeds from the sale of the subordinated loan portfolio taken out by the insurance, now carried by the Group.

General operating expenses were down by -€187 million, of which -€137 million in payroll costs resulting in particular from the transfer of employees to BPCE in the framework of the simplification of its organization implemented in 2022, the effects of which are mitigated by an increase of +€108 million in external service expenses including re-billing of services now provided by the Group. Depreciation, amortization and taxes and duties were up by a net €59 million, notably including an increase in the contribution to the SRF.

The net cost of risk decreased by -€176 million (of which -€160 million in Mainland France) to -€143 million. Excluding collective provisions (a reversal of €23 million in 2022 compared with a reversal of €103 million in 2021), the cost of risk was -€166 million in 2022 compared with -€70 million in 2021, a sharp deterioration in line with the change in the economic situation.

Together, these items brought operating income to +€1,043 million, up by +€290 million.

As at December 31, 2022, the gains or losses on fixed assets amounted to +€66 million, an increase of +€180 million. They include an amount of +€154 million in provisions for securities to be transferred to BPCE as part of the contribution of the Insurance and Payments divisions which occurred during the first quarter of 2022.

Net income after tax was +€748 million versus +€555 million in 2021.

As of December 31, 2022, the balance sheet totaled €377,701 million versus €403,268 million as of December 31, 2021.

#### 4.5.2 Proposed allocation of earnings

Natixis' parent company financial statements, as at December 31, 2022, showed positive net income of  $\notin$ 747,524,492.42 and, taking into account retained earnings of  $\notin$ 2,838,340,619.41, showed distributable earnings of  $\notin$ 3,585,865,111.84.

The third resolution that will be put before the General Shareholders' Meeting on May 23, 2023, proposes to:

- pay an ordinary dividend of €442,086,416.52;
- allocate the remaining distributable earnings to retained earnings, i.e. €3,143,778,695.32.

#### 4.5.3 Sumptuary and non-deductible expenses

In accordance with the provisions of Articles 223 quater and 223 quinquies of the French General Tax Code, please note that the financial statements for the past fiscal year do not include sumptuary expenses that are not deductible from taxable income.

#### 4.5.4 Payment terms

In accordance with Article D.441-4 of the French Commercial Code, the balance of supplier invoices that have been received but remain unpaid at the closing date (for a total amount including tax of €227.9 million, including €79.6 million of internal Group invoices) are as follows:

#### Invoices received and not paid at the end of fiscal year 2022

		Late payment tranches							
	0 days (indicative)	1 to 30 days	31 to 60 days	61 to 90 days	91 days and over	Total (*) (1 day and over)			
Total amount of invoices concerned including tax (in millions of euros)	141.4	28.9	39.9	7.6	10.2	86.6			
Percentage of total amount of purchases including tax for the fiscal year	7.51%	1.54%	2.12%	0.40%	0.54%	4.60%			
Number of invoices concerned	3,488					950			

(\*) mainly invoices issued by Groupe BPCE entities or Natixis subsidiaries and branches.

This information does not include banking transactions and related operations.

For debt and receivables associated with Natixis S.A. clients, please refer to Note 38 of Chapter [5.3] on assets and liabilities by maturity, which provides information on their residual maturity.

# 4.6 Outlook for Natixis

Economic forecasts have become more pessimistic as inflationary pressures and supply constraints have weighed on global and European activity. The recession, which could be amplified by a possible financial crisis, would affect one third of the world economy according to the IMF (International Monetary Fund). A quasi-recessionary stagnation of the economy is now considered inevitable in 2023 on both sides of the Atlantic, and even imminent in the euro zone, even if it were only technical and temporary, if not necessary, in order to break the drift of prices. The monetary shift, which the Fed has initiated more aggressively than the ECB, is consistent with this.

The scale of the imbalances to be resolved (mismatch between supply and demand, inflationary mechanism, excessive indebtedness), combined with numerous superimposed global risks, could tip the developed economies into a depressive spiral. These joint threats are mainly the following: geopolitical and health uncertainties (conflict in Ukraine, increased tension between Taiwan and China, effective questioning of the zero-COVID policy in China); the development of protectionist tendencies, particularly in the United States, as in the case of the Inflation Reduction Act (IRA); the delays in the negative impact on activity of successive monetary tightenings and reduced budgetary support; and the delayed renegotiation of contracts, particularly for natural gas and electricity in the euro zone.

Nevertheless, it does not appear that a severe recession is the most likely scenario. This easing of pressure has in fact already led to an easing of supply constraints and a decline in oil prices since mid-2022 and in gas and electricity prices to their pre-conflict levels, in addition to the effect of a mild winter and the rebuilding of gas stocks in Europe.

In the euro zone, a contraction of the economy could occur in the last quarter of 2022 and early 2023 before growth picks up again. This will be caused by the negative revenue shock facing the private sector. Significant support from governments, however, will ensure that the recession will only be short-lived. GDP growth of 0.3% in 2023 and then 1.8% in 2024 is expected. Inflation is expected to gradually decelerate until the end of 2024 with the reversal of inflationary factors linked to energy prices and the tightening of monetary policy. The ECB could thus increase its deposit rate to 3.5% by May-June 2023 and begin its quantitative tightening in March 2023 as announced in December 2022.

The United States could avoid recession in 2023 but will suffer from a sharp slowdown. GDP growth is expected to reach 0.5%. Despite an already visible slowdown in inflation, it will remain above the Fed's 2% target. It is expected to reach 3% in 2023. In the meantime, the Fed will continue its monetary tightening cycle at a more moderate pace that would lead to a terminal Fed Funds rate target of 5% in the first half of 2023. In the rest of the world, growth will slow in Latin America to 3.1% despite resilience in an environment where the outlook is deteriorating. Inflation will remain high even if it will also begin to decline gradually.

China is expected to experience a cyclical rebound thanks to the easing of COVID measures and despite structural brakes. GDP growth could reach 5.5% in 2023. This recovery could support the rest of Asia via imports and tourism. But rising interest rates and the slowdown in the United States and Europe will limit the momentum of growth.

As far as Natixis' business is concerned, 2023 will continue the deployment of the "BPCE 2024" strategic plan, announced on July 8, 2021. This strategic plan sets out the development priorities of the various Natixis divisions up to 2024.

As a reminder, the main 2024 ambitions of Natixis' Global Financial Services business lines (Asset & Wealth Management, Corporate & Investment Banking) are based on three principles:

- diversification, for the benefit of clients and development;
- commitment, to the energy transition and SRI finance;
- transformation and investment, to create sustainable value.

With regard to these three principles, each of Natixis' business lines has a clear ambition for 2024:

- Asset & Wealth Management: confirm Natixis Investment Managers as a global leader in Asset Management; for Private Banking, provide a high added-value offer to our direct High Net Worth Individuals (HNWI) clients and clients of the Banque Populaire and Caisse d'Epargne networks;
- Corporate & Investment Banking: make Natixis Corporate & Investment Banking the bank of choice for our clients in terms of our selective and diversified expertise.

The outlook for Natixis's business lines could also be impacted by the aforementioned context: Asset Management activities will remain exposed to the market effect on all asset classes, with arbitrages between asset classes as interest rates rise. For Corporate & Investment Banking, the context of high market volatility (interest rates, currencies, commodities) could continue to generate an increase in client hedging needs and the uncertain macro-economic and geopolitical environment could expose some companies to increased difficulties.

Finally, the financial outlook could be affected by the continuing conflict in Ukraine. As a reminder, Natixis owns a subsidiary in Russia, Natixis Moscow, with a total balance sheet equivalent to  $\notin$ 92.8 million of which the equivalent of  $\notin$ 28.1 million in shareholders' equity and the equivalent of  $\notin$ 50.6 million in subordinated debt to Natixis. The asset consists mainly of deposits with correspondents and the Central Bank of Russia.

# 4.7 Definitions and alternative performance indicators

The presentation of the income statement of Natixis has changed following the disposal of the Insurance and Payments activities carried out on March 22, 2022 and of Natixis Immobilier Exploitation on March 1, 2022 and the transfer of part of the support functions to BPCE S.A.

The quarterly series for 2021 have been updated. As the loss of control of these entities occurred prior to the date on which the shares were transferred, the net income of the subsidiaries disposed of no longer impacts Natixis' financial statements as of the first guarter of 2022.

For the comparison purposes with the latter, the quarterly series have therefore been restated for the contribution to the net income of these entities. In previous years, this contribution was also accompanied by expenses relating to the Insurance and Payments divisions (e.g. Executive Management/Corporate Secretary, Payments activity housed at Natixis S.A.) which still had a marginal impact on Natixis' financial statements in the first quarter of 2022.

For the comparison purposes, these expenses have been restated from the quarterly series and are therefore isolated outside recurring net income as residual income from discontinued operations (they are the subject of a reconciliation table with the accounting data).

In addition, the financial statements for the first quarter of 2022 were impacted by the transfer of the Insurance, Payments and Natixis Immobilier Exploitation activities to BPCE S.A. which resulted in the recording of a net capital gain on disposal, the recognition of a capital loss from the novation of the subordinated loans subscribed by the companies in the Insurance division, expenses related to the implementation of the transactions and tax adjustments (income tax) which will be classified as exceptional items in net income from discontinued operations (Corporate Center).

In addition to the elements described above, the implementation of this transaction resulted in:

- the reorganization of support functions with the transfer on March 1, 2022 to BPCE S.A. of part of Natixis S.A.'s support functions. These are reinvoiced by BPCE to the GFS division's business lines for the services provided by these teams for GFS (Global Financial Services comprising, as a reminder, the Asset & Wealth Management business lines, NIM and NWM, as well as Corporate & Investment Banking, NCIB) in the form of:
  - contribution from the central institution: representative of the expenses relating to sovereign functions, it is recognized as a deduction from NBI and reallocated at the level of 25% to the Asset & Wealth Management division, 25% to the Corporate & Investment Banking division and 50% to the Corporate Center of Natixis, with the exception of expenses relating to the risk function (Model Risk Management function) mainly reallocated to Corporate & Investment Banking,
  - dedicated services or group functions: these are reinvoiced as operating expenses according to the Corporate & Investment Banking support function allocation methods,
  - the creation of the "GFS Head Office", reinvoiced/reallocated 25% to the Corporate & Investment Banking division, 25% to the Asset & Wealth Management division and 50% to the Natixis Corporate Center;
- the abandonment of the concept of structural expenses and the reorganization of the methods for reallocating support function expenses between Asset & Wealth Management, Corporate & Investment Banking and the Corporate Center;

- the Corporate Center focuses on Natixis' centralized asset-liability management functions, the functions performed by Porto on behalf of activities outside the scope of consolidation of Natixis, activities relating to the Agency-subsidiaries, and to the Institutional Activity on behalf of the French State and Financial Investments (including mainly Natixis Algérie) and includes, within its expenses, the contribution to the Single Resolution Fund;
- the modeling of new services for Corporate & Investment Banking support functions implemented with the business lines sold following the transaction as well as the elimination of analytical services or reallocations rendered obsolete as a result;
- the classification as Net Banking Income of IT services that Natixis S.A. continues to provide to entities sold and now outside the Natixis consolidation group.

In addition, for comparability purposes, following the disposal of 29.5% of Coface's share capital and the divestment of the partnership with H2O, the contributions of Coface and H2O AM are isolated at the bottom of the income statement.

As a reminder, to comply with the requirements of the French law on the separation of banking activities, the Short-Term Money Market and Collateral Management activities, which used to be part of Global Markets, were transferred to the Finance division on April 1, 2017. However, to ensure comparability, in this management report, Corporate & Investment Banking or NCIB refers to CIB and the Short-Term Money Market and Collateral Management activities.

In addition, the standards used to **assess the performance of the divisions** are those defined for the "BPCE 2024" strategic plan:

- regulatory capital allocated to the business lines on the basis of 10.5% of Basel 3 average RWA;
- 1.5% rate of return on capital.

As a reminder, the earnings of the Natixis business divisions are presented in accordance with the Basel 3 regulatory framework.

## The conventions applied to determine the earnings generated by the various business divisions are as follows:

- business lines receive interest on the normative capital allocated to them. By convention, the rate of return on normative capital is 1.5%;
- the return on the issued share capital of the entities comprising the divisions is eliminated;
- the cost of Tier 2 debt subordination is charged to the divisions in proportion to their regulatory capital;
- the divisions are invoiced for an amount representing the bulk of Natixis' expenses. The uninvoiced portion accounts for less than 3% (excluding the Single Resolution Fund) of Natixis' total expenses. The Single Resolution Fund (SRF) contribution is covered by the Corporate Center and is not charged back to the divisions.

Deeply subordinated notes (DSNs) are classified as shareholders' equity instruments; interest expense on those instruments is not recognized in the income statement.



**ROE and ROTE** for Natixis and the business lines are calculated as follows:

The profit measure used to determine **Natixis' ROE** is net income (Group share) minus the post-tax interest expense on DSNs. Shareholders' equity capital is average shareholders' equity Group share as defined by IFRS, after payout of dividends, excluding average hybrid debt, and excluding unrealized or deferred gains and losses recognized in equity (OCI).

The calculation of **business line ROE** is based on:

- as the numerator, the business line's pre-tax profit, as per the aforementioned rules, to which a normative tax is applied. The normative tax rate is determined for each of the divisions by factoring in the tax liability conditions of Natixis' companies in the jurisdictions where they operate. It is determined once a year and does not factor in potential changes over the year linked to deferred taxes;
- as the denominator, normative capital, calculated on the basis of 10.5% of RWA assigned to the division, plus goodwill and intangible assets related to the business line.

**Natixis ROTE** is calculated by taking as the numerator net income (Group share) excluding DSN interest expenses on preferred shares after tax. The shareholders' equity capital is the average equity attributable to equity (Group share) as defined by IFRS, after payout of dividends, excluding average hybrid debt, average intangible assets and average goodwill, and excluding unrealized or deferred gains and losses recognized in shareholders' equity.

# 5

# **CONSOLIDATED** FINANCIAL STATEMENTS AT DECEMBER 31, 2022

## 5.1 Consolidated financial statements and notes

statements and notes	247
Consolidated income statement	247
Statement of net income and other total income	248
Breakdown of tax on unrealized or deferred gains or losses	249
Consolidated balance sheet - Assets	250
Consolidated balance sheet - Liabilities	251
Statement of changes in shareholders' equity Net cash flow statement	252 254

5.2 Statutory Auditors' report on the consolidated financial statements 380

5.3	Pro forma financial information	387
	Description of the transfer/disposal of certain business lines and activities to BPCE during the first quarter of 2022	387
	Impact of transfer/disposal transactions on Natixis' consolidated financial statements at December 31, 2022	387
	Comparative financial information - Construction assumptions	387
5.4	Statutory Auditors' report on the pro forma financial information for the fiscal year ended December 31, 2022	390





# 5.1 Consolidated financial statements and notes

#### Consolidated income statement

(in millions of euros)	Notes	31/12/2022	31/12/2021
Interest and similar income	6.1	4,398	2,645
Interest and similar expenses	6.1	(3,090)	(1,225)
Fee and commission income	6.2	4,916	5,518
Fee and commission expenses	6.2	(1,041)	(953)
Net gains or losses on financial instruments at fair value through profit or loss	6.3	1,987	1,531
Net gains or losses on financial instruments at fair value through shareholders' equity	6.4	49	128
Net gains or losses arising from the derecognition of financial assets at amortized cost	6.5	(52)	(8)
Net income from Insurance activities		0	0
Income from other activities	6.6	93	100
Expenses from other activities	6.6	(95)	(79)
Net banking income		7,164	7,658
Operating expenses	6.7	(5,390)	(5,509)
Depreciation, amortization and provisions for impairment of property, plant and equipment and intangible assets		(266)	(349)
Gross operating income		1,508	1,800
Cost of risk	6.8	(287)	(181)
Net operating income		1,221	1,618
Share in income of associates		13	19
Gains or losses on other assets	6.9	31	(56)
Change in value of goodwill		0	0
Pre-tax profit		1,265	1,582
Income tax	6.10	(393)	(452)
Net income on discontinued operations	6.11	985	379
Net income/(loss) for the period		1,857	1,509
o/w Group share		1,800	1,403
o/w attributable to non-controlling interests		58	106
Earnings/(loss) per share (in euros)			
Net income/(loss) attributable to shareholders (see Note 5.23) – Group share – per share, calculated on the basis of the average number of shares over the period, excluding treasury shares		0.47	0.41
Diluted earnings/(loss) per share (in euros)			
Net income/(loss) attributable to shareholders (see Note 5.23) – Group share – per share, calculated on the basis of the average number of shares over the period, excluding treasury shares and including shares that could be issued on the exercise of stock options and free shares		0.47	0.41



#### Statement of net income and other total income

(in millions of euros)	31/12/2022	31/12/2021
Net income	1,857	1,509
Items recyclable to income	(144)	301
Translation adjustments	298	351
Revaluation adjustments during the period	314	349
Reclassification to profit or loss	(15)	3
Other reclassifications		(1)
Revaluation of financial assets (debt instruments) at fair value through other comprehensive income	(50)	61
Revaluation adjustments during the period	(42)	95
Reclassification to profit or loss	(8)	(34)
Other reclassifications	-	0
Revaluation of available-for-sale financial assets	0	(0)
Revaluation adjustments during the period	-	-
Reclassification to profit or loss	0	-
Other reclassifications	-	(0)
Revaluation of hedging derivatives	76	45
Revaluation adjustments during the period	80	7
Reclassification to profit or loss	(4)	38
Other reclassifications	-	0
Share of gains and losses recorded directly in the equity of associates recyclable to income	7	3
Non-current assets held for sale*	(461)	(131)
Tax impact on items recyclable to income	(14)	(28)
Items not recyclable to income	255	206
Revaluation adjustments on defined-benefit plans	62	36
Revaluation of own credit risk of financial liabilities designated at fair value through profit or loss	431	7
Revaluation of shareholders' equity instruments recognized at fair value through other comprehensive income	(174)	216
Revaluation of hedging derivatives of financial assets recognized at fair value through other comprehensive income	-	0
Share of gains and losses recorded directly in the equity of associates not recyclable to income	-	(0)
Non-current assets held for sale*	28	(8)
Tax impact on items not recyclable to income	(92)	(45)
Gains and losses recorded directly in other comprehensive income (after income tax)	112	507
TOTAL INCOME	1,969	2,016
Group share	1,916	1,906
Non-controlling interests	53	110

\* Corresponds to the Insurance and Payments business lines, as well as Natixis Immo Exploitation, which were transferred to BPCE in the first quarter of 2022 (see Note 1.2.1 and Note 2.6).

## Breakdown of tax on unrealized or deferred gains or losses

	3	31/12/2022		3	31/12/2021	
(in millions of euros)	Gross	Income tax	Net	Gross	Income tax	Net
Translation adjustments	298	0	298	351	0	351
Revaluation of financial assets (debt instruments) at fair value through other comprehensive income recyclable to income	(50)	12	(37)	61	(14)	46
Revaluation of available-for-sale financial assets	0	0	0	0	0	0
Revaluation of hedging derivatives	76	(20)	56	45	(12)	34
Revaluation of own credit risk on financial liabilities designated at fair value through profit or loss	431	(111)	320	7	(2)	5
Revaluation of shareholders' equity instruments recognized at fair value through other comprehensive income	(174)	36	(138)	216	(37)	179
Revaluation of hedging derivatives of financial assets recognized at fair value through other comprehensive income	0	0	0	0	0	0
Revaluation adjustments on defined-benefit plans	62	(17)	45	36	(6)	30
Shares in unrealized or deferred gains/(losses) of associates	0	(0)	0	0	0	1
Non-current assets held for sale*	(593)	160	(433)	(185)	45	(139)
TOTAL CHANGES IN UNREALIZED OR DEFERRED GAINS OR LOSSES	50	61	112	532	(25)	507

\* Corresponds to the Insurance and Payments business lines, as well as Natixis Immo Exploitation, which were transferred to BPCE in the first quarter of 2022 (see Note 1.2.1 and Note 2.6).



#### Consolidated balance sheet - Assets

(in millions of euros)	Notes	31/12/2022	31/12/2021
Cash, central banks		44,661	48,882
Financial assets at fair value through profit or loss	7.1	212,586	212,025
Hedging derivatives	7.2	716	190
Financial assets at fair value through other comprehensive income	7.4	9,553	12,122
Securities at amortized cost	7.6.3	1,434	1,277
Loans and receivables due from banks and similar at amortized cost	7.6.1	74,676	86,732
Loans and receivables due from customers at amortized cost	7.6.2	72,676	70,146
o/w institutional operations		904	904
Revaluation adjustments on portfolios hedged against interest rate risk		0	0
Insurance business investments		0	0
Current tax assets		345	202
Deferred tax assets	7.8	1,338	1,226
Accruals and miscellaneous assets	7.9	5,241	4,637
o/w institutional operations		0	7
Non-current assets held for sale	7.10	77	125,880
Deferred profit-sharing		0	0
Investments in associates		525	522
Investment property		0	0
Property, plant and equipment	7.11	1,047	964
Intangible assets	7.11	447	348
Goodwill	7.13	3,496	3,440
TOTAL ASSETS		428,821	568,594

### Consolidated balance sheet - Liabilities

(in millions of euros)	Notes	31/12/2022	31/12/2021
Central banks		0	0
Financial liabilities at fair value through profit or loss	7.1	205,394	200,628
Hedging derivatives	7.2	333	288
Due to banks and similar items	7.14	108,249	135,863
o/w institutional operations		46	46
Customer deposits	7.14	36,664	34,355
o/w institutional operations		994	1,007
Debt securities	7.15	45,992	38,723
Revaluation adjustments on portfolios hedged against interest rate risk		10	133
Current tax liabilities		979	626
Deferred tax liabilities	7.8	447	454
Accruals and miscellaneous liabilities	7.9	6,776	6,435
o/w institutional operations		38	0
Liabilities related to non-current assets held for sale	7.10	41	124,366
Liabilities related to Insurance activities		0	0
Subordinated debt	7.16	3,023	4,073
Provisions	7.17	1,333	1,580
Shareholders' equity (Group share)		19,534	20,868
Share capital & related reserves		10,955	11,036
Consolidated reserves		5,494	7,233
Recyclable gains and losses recorded directly in shareholders' equity		955	1,093
Non-recyclable gains and losses recorded directly in equity		330	103
Net income/(loss)		1,800	1,403
Non-controlling interests		45	202
TOTAL LIABILITIES AND SHAREHOLDERS' EQUITY		428,821	568,594



### Statement of changes in shareholders' equity

(	Share capital & related reserves		Cr	Consolidated reserves		
(in millions of euros)	Share capital	Capital reserves <sup>(a)</sup>	Other shareholders' equity instruments issued <sup>(b)</sup>	Elimination of treasury stock	Other consolidated reserves	
Shareholders' equity as at December 31, 2020 after appropriation of income	5,050	5,986	1,978	(2)	5,517	
Implementation of the IFRS IC decision on IAS 19 (e)					1	
Capital increase	3	(3)				
Elimination of treasury stock				(6)	(1)	
Equity component of share-based payment plans					2	
2020 dividend paid in 2021					(189)	
Total activity related to relations with shareholders	3	(3)	0	(6)	(189)	
Issues and redemption of perpetual deeply subordinated notes			270			
Interest paid on perpetual deeply subordinated notes					(105)	
Change in gains and losses recorded directly in shareholders' equity						
Appropriation to own credit risk reserve during the period					(3)	
Appropriation to a reserve of income from the sale of shareholders' equity instruments at FV through other comprehensive income that cannot be reclassified completed during the period					6	
Change in actuarial gains and losses under IAS 19R						
Income/loss at December 31, 2021						
Impact of acquisitions and disposals <sup>(d)</sup>					(133)	
Others <sup>(f)</sup>					(101)	
Shareholders' equity at December 31, 2021	5,053	5,983	2,248	(8)	4,993	
Appropriation of 2021 net income/(loss)					1,403	
Shareholders' equity at December 31, 2021 after appropriation of net income	5,053	5,983	2,248	(8)	6,396	
Capital increase	842	859				
Elimination of treasury stock				0	0	
Equity component of share-based payment plans					0	
Distribution in 2022 to BPCE in respect of the contribution of the Insurance and Payments business lines		(1,782)			(1,868)	
2021 dividend paid in 2022					(920)	
Total activity related to relations with shareholders	842	. (923)	0	0	(2,789)	
Issues and redemption of perpetual deeply subordinated notes			(67)			
Interest paid on perpetual deeply subordinated notes					(133)	
Change in gains and losses recorded directly in equity						
Appropriation to own credit risk reserve during the period					1	
Appropriation to a reserve of income from the sale of shareholders' equity instruments at FV through other comprehensive income that cannot be reclassified completed during the period					27	
Change in actuarial gains and losses under IAS 19R						
Income/loss at December 31, 2022						
Impact of acquisitions and disposals <sup>(d)</sup>					(93)	
Others <sup>(f)</sup>					(88)	
SHAREHOLDERS' EQUITY AT DECEMBER 31, 2022	5,894	5,060	2,181	(8)	3,321	

(a)

(b)

(c)

Share premiums, legal reserve, statutory reserves, long-term capital gains reserve and other Natixis reserves. Other shareholders' equity instruments issued: these are undated deeply subordinated notes (see Note 11.3.1). Changes in fair value attributable to the own credit risk of financial liabilities designated at fair value through profit or loss recognized in shareholders' equity (unrealized and realized) are disclosed in Note 7.1.2.1. The impacts at December 31, 2021 and December 31, 2022 on shareholders' equity (Group share) are presented in Note 3.2 (including Insurance and Payments business lines, as well as the Natixis Immo Exploitation (see Note 1.2.1) and H2O (see Note 1.2.2) entities classified as 'Available-for-sale assets' at December 31, 2021). Corresponds to the impacts of the implementation of the IFRS IC decision on IAS 19 'Employee Benefits'. (d)

(e) (f)

Other movements mainly include the effects of a repayment line of perpetual subordinated notes at December 31, 2022 (see Note 11.3.1).

		Gains/(losses	) recorded direc	tly in equity							
	Recy	clable			Non-recyclable						
Translation adjustments	Available- for-sale assets	Revaluation of debt instruments at FV through OCI recyclable to income	Hedging derivatives	Revaluation of equity instruments at fair value through other comprehensive income	Revaluation of own credit risk on financial liabilities designated at fair value through profit or loss <sup>(c)</sup>	Revaluation adjustments on defined- benefit plans	Net income (Group share)	Shareholders' equity (Group share)	Non- controlling interests	Total consolidated shareholders' equity	
185	599	1	13	114	(100)	(114)	0	19,229	167	19,396	
						(0)		1		1	
								0		0	
								(7)		(7)	
								2	0	2	
								(189)	(50)	(239)	
0	0		0		0		0	(195)	(50)	(245)	
		-						270		270	
								(105)		(105)	
344	(131)	46	34	170	5			468	4	472	
					3			0		0	
				(6)				0		0	
						31		31	0	31	
							1,403	1,403	106	1,509	
3	(2)					(0)		(133)	(28)	(160)	
								(101)	2	(100)	
532	466	48	47	278	(92)	(83)	1,403	20,868	202	21,070	
							(1,403)	0			
532	466	47	47	278	(92)	(83)	0	20,868	202	21,070	
								1,701		1,701	
								0		0	
								0	0	0	
								(3,650)		(3,650)	
								(920)	(67)	(987)	
0	0	0	0	0	0	0	0	(2,869)	(67)	(2,936)	
								(67)		(67)	
								(133)		(133)	
320	(0)	(37)	57	(138)	320			521	(5)	516	
					(1)			0		0	
				(27)				0		0	
						45		45	0	45	
							1,800	1,800	58	1,857	
(17)	(462)		2	24		4		(541)	(143)	(683)	
	(4)	4						(88)	(0)	(88)	
836	0	14	106	138	227	(34)	1,800	19,534	45	19,580	

\_\_\_\_

### Net cash flow statement

The balance of cash and cash equivalents consists of the net balances of cash and amounts due from central banks, as well as on-demand deposits with and loans from credit institutions.

Changes in cash and cash equivalents resulting from operating activities include cash flows generated by Natixis' activities.

Changes in cash and cash equivalents related to investing activities result from cash flows related to acquisitions and disposals of consolidated and non-consolidated investments, property, plant and equipment and intangible assets.

(in millions of euros)	31/12/2022	31/12/2021
Pre-tax profit	1,265	1,582
+/- Net charge to depreciation and amortization of property, plant and equipment and intangible assets	266	220
+/- Impairment of goodwill and other non-current assets		(0)
+/- Net charge to other provisions (including insurance companies' technical reserves)	(299)	(293)
+/- Share in income of associates	(13)	(11)
+/- Net loss/(gain) on investing activities	(114)	(35)
+/- (Income)/expenses from financing operations	65	55
+/- Other activity	(6,899)	1,344
= Total non-cash items included in pre-tax profit and other adjustments	(6,994)	1,279
+/- Decrease/(increase) in interbank and money market items	(9,665)	18,553
+/- Decrease/(increase) in client items	2,780	4,343
+/- Decrease/(increase) in financial assets or liabilities	12,353	(4,738)
+/- Decrease/(increase) in non-financial assets or liabilities <sup>(e)</sup>	793	1,703
- Income taxes paid	(544)	(294)
= Net decrease/(increase) in operating assets and liabilities	5,716	19,568
Net cash provided/(used) by operating activities	(13)	22,429
+/- Decrease/(increase) in financial assets and equity interests (a)	(2)	56
+/- Decrease/(increase) in investment property	(0)	(0)
+/- Decrease/(increase) in property, plant and equipment and intangible assets	(124)	(492)
Net cash provided/(used) by investing operations	(126)	(437)
+/- Cash received from/(paid to) shareholders (b)	714	(239)
+/- Other net cash provided/(used) by financing operations (c)	(163)	(145)
Net cash provided/(used) by financing operations	550	(384)
Cash flow on assets and liabilities held for sale (d)	2	(477)
Impact of exchange rate fluctuations on cash and cash equivalents	374	568
Net increase/(decrease) in cash and cash equivalents	788	21,699
Net cash provided/(used) by operating activities	(13)	22,429
Net cash provided/(used) by investing activities	(126)	(437)
Net cash provided/(used) by financing operations	550	(384)
Cash flow on assets and liabilities held for sale	2	(477)
Impact of exchange rate fluctuations on cash and cash equivalents	374	568
Cash and cash equivalents at beginning of period	41,868	20,170
Cash and balances with central banks (assets & liabilities)	48,883	30,637
Interbank balances	(7,014)	(10,467)
Cash and cash equivalents at end of period	42,656	41,868
Cash and balances with central banks (assets & liabilities)	44,661	48,883
Interbank balances	(2,005)	(7,014)
CHANGE IN CASH AND CASH EQUIVALENTS	788	21,699

(a) Cash flows related to financial assets and equity investments, including:
 cash flows related to consolidated equity investments for -€282.4 million;

cash flows related to non-consolidated equity investments for +€280.2 million.

(b) Cash flows from or to shareholders include dividends paid to BPCE of €920.4 million and those paid to non-controlling interests for -€67 million as well as +€1,700.9 million in respect of the capital increase following the General Shareholders' Meeting of March 22, 2022.

(c) Cash flows from financing activities can be broken down as follows:

interest paid on subordinated notes for -€64.4 million;

interest paid on deeply subordinated notes recorded in shareholders' equity for -€98.9 million.

(d) Corresponds at December 31, 2022 to AlphaSimplex (see Note 2.6) and at December 31, 2021 to the Insurance and Payments business lines, as well as Natixis Immo Exploitation, which were transferred to BPCE in the first quarter of 2022 (see Note 1.2.1 and Note 2.3).

(e) Including cash flows in relation to lease liabilities, amounting to -€132.5 million at December 31, 2022.

#### Summary of the notes to the consolidated financial statements

Note 1	Gen	eral framework	257
	1.1	Accounting standards applied	257
	1.2	Significant events	258
	1.3	Post-closing events	259
	1.4	Consequences of the conflict in Ukraine	259
Note 2	Con	solidation methods and principles	260
	2.1	Consolidation scope	260
	2.2	The notion of control and consolidation methods	260
	2.3	Change in consolidation scope	261
	2.4	Treatment of put options granted to minority shareholders	261
	2.5	Business combinations and goodwill	261
	2.6	Subsidiaries held for sale	263
	2.7	Standardization of individual data and treatment of intra-group transactions	264
	2.8	Natixis' institutional operations	264
	2.9	Currency conversion of the statements of foreign subsidiaries and branches	264
Note 3	Sco	pe of consolidation	265
	3.1	Changes in the scope of consolidation since January 1, 2022	265
	3.2	Impact of acquisitions and disposals	266
	3.3	Interests in subsidiaries	267
	3.4	Interests in partnerships and associates	267
Note 4	Stru	actured entities	269
	4.1	Scope of the structured entities with which Natixis has dealings	269
	4.2	Interests held in non-consolidated structured entities	271
	4.3	Non-consolidated structured entities in which Natixis is involved only as a sponsor	272
	4.4	Financial support to structured entities	272

Note 5		ounting principles and valuation hods	273
	5.1	Financial assets (excluding derivatives)	273
	5.2	Leases	276
	5.3	Impairment of assets at amortized cost and at fair value through shareholders' equity and provisions for financing and guarantee commitments	277
	5.4	Derivative financial instruments and hedge accounting	280
	5.5	Transactions in foreign currencies	282
	5.6	Fair value of financial instruments	282
	5.7	Property, plant and equipment and intangible assets (excluding goodwill)	283
	5.8	Assets held for sale and discontinued operations	284
	5.9	Financial liabilities at fair value through profit or loss	285
	5.10	Liabilities	285
	5.11	Derecognition	285
	5.12	Offsetting off financial assets and liabilities	286
	5.13	Provisions	286
	5.14	Employee benefits	286
	5.15	Distinction between debt and shareholders' equity	287
	5.16	Share-based payments	287
	5.17	Treasury shares and treasury share derivatives	288
	5.18	Fees and commissions received	288
	5.19	Tax expenses	289
		Financing and guarantee commitments	289
	5.21	Contributions to banking resolution mechanisms	289
	5.22	Use of estimates and judgment	290
	5.23	Earnings/(loss) per share	295
Note 6	Note	es to the income statement	296
	6.1	Interest margin	296
	6.2	Net fee and commission income	296
	6.3	Gains and losses on financial assets and liabilities at fair value through profit or loss	297
	6.4	Gains and losses on financial assets at fair value through other comprehensive income	298
	6.5	Net gains or losses resulting from the derecognition of financial instruments at amortized cost	298
	6.6	Other income and expenses	298
	6.7	Operating expenses and depreciation, amortization, and impairments	299
	6.8	Cost of risk	300
	6.9	Gains or losses on other assets	300
	6.10	Reconciliation of the tax expense in the financial statements and the theoretical tax expense	301
	6.11	Net income from discontinued operations	301



Note 7	Note	es to the balance sheet	302
	7.1	Financial assets and liabilities at fair value through profit or loss	302
	7.2	Hedging derivatives	305
	7.3	Offsetting off financial assets and liabilities	307
	7.4	Financial assets at fair value through other comprehensive income	308
	7.5	Fair value of financial assets and liabilities carried at fair value in the balance sheet	310
	7.6	Financial assets at amortized cost	322
	7.7	Other information relating to financial assets	327
	7.8	Deferred tax assets and liabilities	329
	7.9	Accrual accounts, other assets and liabilities	330
	7.10	Non-current assets and liabilities held for sale	331
	7.11	Property, plant and equipment and intangible assets	332
	7.12	Assets obtained by taking possession of guarantees	333
	7.13	Goodwill	333
	7.14	Due to banks and customer deposits	334
	7.15	Debt securities	334
	7.16	Subordinated debt	335
	7.17	Provisions and impairment	336
	7.18	Breakdown of financial assets and liabilities by contractual maturity	337
	7.19	Financial instruments subject to the index reform	338
Note 8	Segr	nent reporting	339
	8.1	Asset & Wealth Management	339
	8.2	Corporate & Investment Banking	339
	8.3	Corporate Center	340
	8.4	Segment reporting	340
	8.5	Other disclosures	343

Risk	management	344
9.1	Credit risk and counterparty risk	344
9.2	Market risk, overall interest rate risk, liquidity risk and structural foreign exchange risk	346
		347
10.1	Headcount	347
10.2	Compensation and employee benefits	347
Сар	ital management	355
11.1	Share capital	355
11.2	Capital management and capital adequacy	355
11.3	Equity instruments issued	356
Com	imitments	357
12.1	Guarantee commitments	357
12.2	Financing commitments	359
Othe	er information	361
13.1	Leases where Natixis is the lessee	361
13.2	Leases where Natixis is the lessor	362
13.3	Related parties	363
Stat	utory Auditors' fees	367
Ope	rations by country	368
15.1	Entity operations by country at December 31, 2022	368
15.2	Net banking income, pre-tax profit, taxes and headcount by country at December 31, 2022	371
Com	parative consolidation scopes	372
16.1	Non-consolidated entities at December 31, 2022	379
16.2	Non-consolidated investments at December 31, 2022	379
	9.1 9.2 Head benu 10.1 10.2 Cap 11.1 11.2 11.3 Corr 13.1 13.2 13.3 Statt 0pe 15.1 15.2 Corr 16.1	<ul> <li>9.2 Market risk, overall interest rate risk, liquidity risk and structural foreign exchange risk</li> <li>Headcount, compensation and employee benefits</li> <li>10.1 Headcount</li> <li>10.2 Compensation and employee benefits</li> <li>Capital management</li> <li>11.1 Share capital</li> <li>11.2 Capital management and capital adequacy</li> <li>11.3 Equity instruments issued</li> <li>Commitments</li> <li>12.1 Guarantee commitments</li> <li>12.2 Financing commitments</li> <li>Other information</li> <li>13.1 Leases where Natixis is the lessee</li> <li>13.2 Leases where Natixis is the lessor</li> <li>13.3 Related parties</li> <li>Statutory Auditors' fees</li> <li>Operations by country <ul> <li>15.1 Entity operations by country at December 31, 2022</li> </ul> </li> <li>15.2 Net banking income, pre-tax profit, taxes and headcount by country at December 31, 2022</li> <li>Comparative consolidation scopes</li> <li>16.1 Non-consolidated entities at December 31, 2022</li> <li>16.2 Non-consolidated investments</li> </ul>

### Note 1 General framework

#### 1.1 Accounting standards applied

## 1.1.1 IFRS standards and IFRIC interpretations applied by the Group

As required by Regulation (EC) No. 1606/2002 of July 19, 2002, Natixis has prepared its consolidated financial statements for the fiscal year ended December 31, 2022 in accordance with IAS/IFRS standards and IFRIC interpretations as adopted by the European Union and applicable on that date<sup>(1)</sup>.

Natixis' consolidated financial statements for the fiscal year ended December 31, 2022 were approved by the Board of Directors on February 8, 2023. They will be submitted for approval to the General Shareholders' Meeting of May 23, 2023.

Natixis' consolidated financial statements include a balance sheet, income statement, statement of net income/(loss) and other comprehensive income, statement of changes in shareholders' equity, cash flow statement and notes to the financial statements.

The financial statements presented for comparative purposes were published by Natixis in the 2021 universal registration document filed with the French Financial Markets Authority (AMF) on March 11, 2021. In accordance with Regulation (EU) No. 2017/1129 relating to the publication of prospectuses and Commission Delegated Regulation (EU) No. 2020/980 relating to the information contained in prospectuses, the financial statements for the fiscal year ended December 31, 2020, which were published in the 2020 Registration Document filed with the AMF on March 9, 2021, are included for reference in this universal registration document.

As a reminder, Natixis elected to take the option offered by IFRS 9 not to apply the standard's provisions pertaining to hedge accounting and to continue applying IAS 39 for the purpose of recognizing hedging transactions, as adopted by the European Union, i.e. excluding certain macro-hedging provisions.

The standards and interpretations used and described in the annual financial statements as at December 31, 2021 were supplemented by the standards, amendments and interpretations for which application is mandatory for fiscal years beginning on or after January 1, 2022:

- the amendments to IAS 37 entitled "Onerous contracts contract execution costs" adopted by the European Union on July 2, 2021 and applicable from January 1, 2022. These amendments amend IAS 37 to specify that the costs of performing a contract include both incremental costs, such as direct labor and material costs, and the allocation of other costs directly related to the contract, such as the allocation of the depreciation expense relating to a tangible fixed asset used, among other things, to perform the contract. The application of these amendments has no impact on Natixis' financial statements;
- the amendments to IFRS 3 entitled "Reference to the Conceptual Framework", adopted by the European Union on July 2, 2021 and applicable to business combinations occurring as from January 1, 2022. These amendments remove from IFRS 3 the reference to the definition of financial assets and liabilities provided for in the previous version of the Conceptual Framework, to refer to the definitions of financial assets and liabilities in the new version of the Conceptual Framework, to refer to the definitions of financial assets and liabilities in the new version of the Conceptual Framework published in March 2018. As the update of this reference may have consequences that could generate gains or losses after accounting for the business combination, IFRS 3 has been amended to specify that, for transactions and other events falling within the scope of application of IAS 37 and IFRIC 21, an acquirer must apply these standards to identify the provisions to be recognized as part of a business combination.

These amendments also specify that an acquirer must not recognize any assets acquired through a business combination. The application of the amendments has no impact on Natixis' financial statements;

- the amendments to IAS 16 entitled "Property, plant and equipment: proceeds prior to intended use" adopted by the European Union on July 2, 2021 and applicable from January 1, 2022. These amendments clarify that it is prohibited to deduct from the cost of a fixed asset the proceeds of the sale of items that are produced while the asset is brought to the place and in the condition necessary to allow its operation as planned by management. As such, the proceeds from the sale and the production costs of these items are recognized in the income statement. The application of these amendments has no impact on Natixis' financial statements;
- the "Annual Improvements to IFRS Cycle 2018-2020" adopted by the European Union on July 2, 2021 and applicable from January 1, 2022. These amendments are part of the annual improvement process which aims to simplify and clarify international accounting standards. The following standards are amended: IFRS 1 "First-time adoption of International Financial Reporting Standards", IFRS 9 "Financial Instruments", IAS 41 "Agriculture", and IFRS 16 "Leases". The application of these amendments has no impact on Natixis' financial statements.

In addition, Natixis did not early apply the following texts, adopted by the European Union but not yet effective at December 31, 2022:

- the amendments to IAS 1 entitled "Information to be provided on accounting methods", adopted by the European Union on March 3, 2022 and applicable from January 1, 2023. The purpose of these amendments is to help entities identify the significant accounting policies to be disclosed in the notes to the financial statements and the usefulness of this information for users of the financial statements;
- the amendments to IAS 8 entitled "Definition of accounting estimates and errors", adopted by the European Union on March 3, 2022 and applicable from January 1, 2023. The purpose of these amendments is to facilitate the distinction between changes in accounting methods and changes in accounting estimates;
- the amendments to IAS 12 entitled "Information to be provided on accounting methods", adopted by the European Union on August 11, 2022 and applicable from January 1, 2023. The amendments clarify and reduce the scope of application of the exemption offered by IAS 12 not to recognize deferred tax at the time of the initial recognition of an asset and a liability.

## 1.1.2 Presentation of the consolidated financial statements

The consolidated financial statements have been prepared in accordance with the assessment and presentation principles set out in Notes 2 and 5 below.

#### 1.1.3 Closing date

The consolidated financial statements are based on the individual financial statements at December 31, 2022 of the entities included in Natixis' consolidation scope.

#### 1.1.4 Notes to the financial statements

Unless otherwise indicated, the figures given in the notes are expressed in millions of euros.

(1) The complete set of standards adopted within the European Union can be consulted on the European Commission website at the following address. http://ec.europa.eu/finance/company-reporting/ifrs-financial-statements/index\_fr.html.



#### 1.2 Significant events

#### 1.2.1 Transfer to BPCE of the Insurance and Payments business lines, the Natixis Immo Exploitation entity, and certain functional employees

As part of the project to develop business lines and simplify its functions:

#### a) Transfer of the Insurance and Payments business lines and the Natixis Immo Exploitation entity to BPCE

The transfer of the Insurance and Payments business lines was carried out as follows:

- contribution in kind, on March 1, 2022, respectively, of 100% of the shares of the Payments subsidiaries (i.e. NPS, Partecis and NPH) and 100% of the shares of Natixis Assurances to two holding companies wholly owned by BPCE, these contributions being remunerated by the issue of new shares in the two holding companies;
- ii. the distribution, on March 23, 2022, by Natixis to its shareholders of shares in Holding Assurance and Holding Paiements received as consideration, respectively, for the Insurance contribution and the Payment contribution; and
- **iii.** the acquisition by BPCE of all the shares of Holding Assurances and Holding Paiements received by the beneficiaries of free shares as a result of the exercise of the sales agreements provided for in the liquidity contracts.

At the end of the transaction, BPCE directly held all of the share capital and voting rights of Holding Assurance, renamed Assurance du Groupe BPCE, and Holding Paiements, renamed BPCE Payments.

The accounting treatment of a contribution-distribution between entities under common control is not specifically addressed in IFRS. As a result, in the absence of a specifically applicable standard or interpretation, the accounting treatment of the transaction used was based on the IFRIC 17 interpretation, which relates to the distribution of assets without consideration by an entity for the benefit of its owners and specifies that the assets distributed must be measured at their fair value.

The completion of these transactions therefore generated the recognition in the IFRS financial statements of a gain or loss on disposal equal to the difference between the fair value of the free shares allocated and the consolidated net carrying amount of the entities sold (including the recycling of revaluation reserves – OCI).

The distribution of the shares received by Natixis as consideration for the contributions resulted in a decrease in Natixis' shareholders' equity and consolidated reserves of €3,650 million, excluding the above-mentioned income, corresponding to the actual value of entities contributed from the Insurance (€2,700 million) and Payments (€950 million) divisions.

The comprehensive income from the transfer amounted to +€985.3 million at December 31, 2022.

At the same time as the aforementioned distribution, Natixis also carried out a capital increase which was fully subscribed by BPCE for approximately  $\leq 1.7$  billion.

At December 31, 2021, as the transaction was considered highly probable, the Insurance and Payments business lines were treated in accordance with IFRS 5 in Natixis' consolidated financial statements (see Note 2.6).

Control of the Insurance and Payments business lines was gradually transferred to BPCE in early 2022, which led Natixis to consider that the loss of control had occurred as at January 1, 2022. As a result, Natixis has not included in its consolidated financial statements of December 31, 2022, the income for the Insurance and Payments business lines until the effective disposal date.

In addition, Natixis sold all of the shares of Natixis Immo Exploitation (NIE) to BPCE. This transfer is part of a project to create a shared services center (Workplace "SSC") within BPCE S.A. bringing together all of the real estate-related expertise. All NIE shares were sold on March 1, 2022, followed by the transfer of the Workplace headcount.

Net income from the disposal of NIE amounted to  $+ \in 0.2$  million at December 31, 2022 (excluding tax impacts).

As a reminder, at December 31, 2021, Natixis had classified the assets and liabilities of the NIE entity in "Non-current assets held for sale" and "Liabilities related to non-current assets held for sale", respectively.

As with the Insurance and Payments business lines, Natixis did not include the net income of the NIE entity up to the effective date of sale in its consolidated financial statements at December 31, 2022.

## b) Natixis also transferred some functional employees to BPCE and its subsidiaries

Around 1,100 employees working in Natixis support functions were transferred to BPCE on March 1, 2022.

On February 15, 2022, a memorandum of understanding was signed between Natixis and BPCE and certain of its subsidiaries providing that the entities receiving these employees would assume the social obligations related to the transfer of the employees concerned, in return for payment by Natixis of the actuarial liability relating to these commitments. At the same time, the provisions made in its financial statements for these commitments were reversed, as Natixis no longer has a legal obligation to these employees. Thus, the transfer had no effect on Natixis' consolidated net income at December 31, 2022.

#### 1.2.2 Natixis Investment Managers and H2O Asset Management finalized the agreement to unwind their partnership

On March 25, 2022, Natixis Investment Managers (hereinafter "Natixis IM") and H2O Asset Management announced the entry into force of the agreement, signed on January 29, 2021 and amended on January 6, 2022, for the sale of Natixis Investment Managers' stake in the H2O Asset Management group (hereinafter "H2O"). The unwind takes place in two stages:

- the immediate disposal of 26.61% of the share capital;
- then, within four years and no later than six years, subject to the required regulatory approvals, the disposal of the remaining 23.4%.<sup>(1)</sup>

Natixis IM is no longer represented on the governance bodies of H2O and therefore has no decision-making power regarding the management of the company. As a result, Natixis IM no longer exercises control or significant influence within the meaning of IFRS 10. At December 31, 2022, H2O is no longer consolidated.

Income of  $\leq 15.3$  million was recognized on the line "Gains and losses on fixed assets" mainly related to the recycling in profit or loss of gains or losses recorded in "Other comprehensive income".

As a reminder, at December 31, 2021, the projected impacts of the disposal of H2O had been included in Natixis' financial statements and, as such, a provision representing the estimated capital loss on disposal had been recognized and presented on the line "Gains and losses on fixed assets".

In view of the agreements, Natixis IM did not receive any cash payments on the sale of the H2O shares. As a result, a receivable, representing the present value of all the sums that may be received by Natixis at the end of the agreements, was recognized for  $\pounds$ 15.5 million.

The valuation of this receivable will have to be reviewed at each reporting date until the loan is fully paid off in January 2031. Changes in fair value will be presented on the same line as the net capital gains/(losses) on disposal of H2O, i.e. in "Gains or losses on other assets" of Natixis' consolidated net income (income of  $+ \in 1.1$  million recognized in this respect at December 31, 2022).

The valuation of this receivable takes into account all amounts due to Natixis IM in connection with the sale of H2O.

## 1.2.3 Simplification of capital partnerships with La Banque Postale

As announced at the end of 2021, the project to simplify the capital-intensive partnerships with La Banque Postale ("LBP") was finalized on May 13, 2022. On that date, Natixis Investment Managers (Natixis IM) acquired the minority stakes held by LBP in Ostrum Asset Management (Ostrum AM) for €120 million (i.e. 45%) and AEW Europe for €120 million (i.e. 40%).

Following this transaction, Natixis IM holds all of the capital of the management companies Ostrum AM and AEW Europe.

The distribution and management agreements currently in force with CNP Assurance and LBP have been extended until 2030.

#### 1.2.4 Conflict in Ukraine

The impacts of the conflict in Ukraine on Natixis' financial statements at December 31, 2022 are detailed in Note 1.4.

#### 1.3 Post-closing events

No subsequent event occurred.

## 1.4 Consequences of the conflict in Ukraine

Since February 24, 2022, the 2022 fiscal year has been marked by the conflict in Ukraine. In concert, the European Union, the United States and many other states have adopted a series of unprecedented sanctions, including the freezing of foreign assets of the Russian Central Bank, the exclusion of certain Russian banks from SWIFT and the freezing of assets of numerous individuals and companies. Retaliatory economic measures and sanctions have been implemented by the Russian Federation.

As a result, this conflict is having repercussions on the Russian economy, Western economies and more generally on the global economy, with in particular significant impacts on energy and commodity prices but also a humanitarian impact due to food security risks for certain countries. The main impacts of this conflict on the financial statements at December 31, 2022 concern the following areas:

#### 1.4.1 Natixis Moscow

Natixis Moscow has ceased all new financing activities and continues to provide a limited number of technical flow transactions.

Loans in foreign currencies (dollars and euros) granted to Russian clients on the assets side of Natixis Moscow's balance sheet were transferred to Natixis between February 28 and March 3, 2022. Following these transfers, Natixis Moscow no longer holds any direct loans denominated in dollars or euros, with the exception of the reinvestment of cash with the Central Bank of Russia, for an amount of eq.  $\xi$ 36.4 million.

In addition to the above, the direct market risk on Russian or ruble assets is not material.

Natixis' exercise of control over its subsidiary has not been called into question by events and relations with the latter's teams continue to be carried out as part of their day-to-day management activities. As such, Natixis continues to fully consolidate Natixis Moscow in its consolidated financial statements at December 31, 2022.

# 1.4.2 Impairment of assets at amortized cost and provisioning of financing and guarantee commitments

In order to determine the amount of expected losses at December 31, 2022 for all of its exposures eligible for provisioning, Natixis applied the methodology relating to impairments or provisions for expected credit losses described in Notes 5.3 and 5.22, but with some changes to take into account the conflict in Ukraine.

In view of this context, the Ukrainian counterparties were classified in default and were provisioned in the financial statements at December 31, 2022.

Natixis benefits from guarantees in the form of credit insurance and collateral in the form of cash and agricultural products. For the latter, a discount has been applied before being taken into account in estimating the provisions.

The corresponding gross exposures amount to eq.  $\notin$  90.7 million, provisioned for eq.  $\notin$  35.0 million at December 31, 2022.

Regarding the Russian counterparties, some of them were classified as non-performing for a gross exposure of eq.  $\leq$ 146.9 million provisioned for eq.  $\leq$ 38.5 million.

The other Russian counterparties were classified as assets under watch (Stage 2) for a gross exposure of eq. €940.9 million. Given this classification as Stage 2, the calculation of provisions for performing loans was made on the basis of estimated credit losses at maturity, resulting in provisions of eq. €46.0 million at December 31, 2022.

In addition, the direct and indirect consequences of this conflict impacted the changes made to the economic scenarios and the sector ratings which are presented in Note 5.22.2.

 $\mathcal{L}$ 



### Note 2 Consolidation methods and principles

#### 2.1 Consolidation scope

Natixis' consolidated financial statements include the financial statements of Natixis and its main subsidiaries.

Only subsidiaries making a material contribution to the Group's financial statements are consolidated.

Materiality is determined based on specific thresholds for each of the Group's business lines and on a qualitative assessment of the relevance of each entity's contribution to the consolidated financial statements of Natixis. The main thresholds applicable are as follows:

Business lines (in millions of euros)	Total balance sheet	Net banking income	Net income
Corporate & Investment Banking	250	15	+/-2
Asset & Wealth Management	60	5	+/-2
Corporate Center	60	5	+/-2

By way of exception to the thresholds described above, and in order to comply with Article 19 of Regulation (EU) No. 575/2013, the consolidation threshold was €10 million (total balance sheet and off-balance sheet commitments excluding derivatives) for entities that meet the definition of financial institutions or ancillary services undertakings.

The consolidation scope includes all of the material entities over which Natixis exercises exclusive control, joint control or significant influence. The IFRS standards stipulate three types of control: exclusive control, joint control and significant influence. Determining the type of control that exists is not limited to identifying the voting rights held, but also involves an analysis of the economic and legal relations existing between the various entities being analyzed.

In determining whether it exercises control or has a significant influence, Natixis considers current voting rights and potential voting rights if they are exercisable or convertible at any time, and if they grant power over the entity's relevant activities. Potential voting rights arise from stock options on ordinary shares or from the conversion of bonds into new ordinary shares. However, potential voting rights are not taken into account when determining the percentage of ownership except if it is concluded that these voting rights provide access to economic benefits attached to the underlying shares.

The scope of Natixis' consolidated entities is provided in Note 16 to the financial statements.

The percentage of ownership and the voting rights held are indicated for each entity within the consolidation scope. The percentage of ownership represents the equity share directly and indirectly held by Natixis in the entities within the consolidation scope. The percentage of ownership is used to determine Natixis' share in the net assets of the company owned.

## 2.2 The notion of control and consolidation methods

#### 2.2.1 Control of an entity

The entities controlled by Natixis are consolidated using the full consolidation method, in accordance with IFRS 10. This standard defines a single audit model applicable to all entities, whether they are traditionally governed entities or structured entities (see Note 4). The control of an entity will be analyzed using three cumulative criteria:

- power over the entity's relevant activities;
- exposure or entitlement to variable returns by virtue of its relations with the entity;
- the ability to exercise its power over the entity to influence the variable returns obtained.

When voting rights or similar rights are fundamental to an entity's governance, control is generally understood to mean holding over 50% of voting rights.

If this is not the case, control is determined through the exercise of judgment and by taking into account all facts and circumstances, such as:

- the objectives, terms and circumstances surrounding the creation of the entity;
- the nature of the entity's relevant activities and the decision-making processes concerning these activities;
- the scope of Natixis' decision-making rights (from voting rights or contractual agreements) over the management of the entity's relevant activities (i.e. activities having a significant impact on the entity's returns);
- exposure to variability in the entity's returns (the significance of the returns received by Natixis compared with the returns received by the other investors, etc.);
- rights held by other parties (withdrawal rights, early redemption rights, rights regarding the dissolution of the entity, etc.).

If, after reviewing these criteria, Natixis concludes that its decision-making rights over the management of the entity's relevant activities enable it to influence the variable returns obtained, Natixis does have control pursuant to IFRS 10 and the entity in question will be subject to full consolidation.

Full consolidation involves replacing the carrying amount of investments with the full value of all of the subsidiary's assets and liabilities.

The share of non-controlling interests in shareholders' equity and in income appears separately on the balance sheet, the income statement and the statement of net income/(loss) and other comprehensive income.

## 2.2.2 Joint control: joint ventures and joint operations

Natixis exercises joint control if, by virtue of a contractual arrangement, decisions pertaining to the entity's relevant activities require the unanimous consent of the parties sharing control over the partnership, and if each partner has the ability to prevent the other partners from controlling the arrangement.

IFRS 11 distinguishes between two types of partnerships: joint ventures and joint operations. Joint ventures are partnerships in which the parties exercising joint control over the Company have rights over that company's net assets. They are consolidated using the equity method. Consolidation using the equity method involves replacing the carrying amount of investments in the owner's financial statements with Natixis' interest in the shareholders' equity and income of the entity owned. Investments are recognized at this

reassessed value on the asset side of the consolidated balance sheet in "Investments in associates". The difference between the investments' historical value and their reassessed value is recognized on the liability side of the balance sheet under "Shareholders' equity Group share", and in income under "Share in income of associates" in the consolidated income statement, and under "Share of gains/(losses) of associates recognized directly in equity" in the statement of net income/(loss) and other comprehensive income. Goodwill related to joint ventures is included in the carrying amount.

• These investments are subject to an impairment test whenever there is objective evidence of impairment. If the recoverable value of the investment is lower than its carrying amount, an impairment is recorded under "Share in income of associates" in the consolidated income statement.

If Natixis' share in the losses of a company consolidated using the equity method is greater than or equal to its interest in the Company, Natixis ceases to take its share in future losses into account. In such cases, the investment is presented as having zero value. Associates' additional losses are only provisioned if Natixis has a legal or implied obligation to hedge them or if it has made payments on behalf of the Company.

Joint operations are partnerships in which the parties exercising joint control of the operation have rights over its assets, and obligations with regard to its liabilities. An investment in a joint operation is recorded by including all of the interests held in the joint operation, i.e. the share in each of the assets, liabilities and other comprehensive income to which it is entitled. These interests are broken down by type across the various items in the consolidated balance sheet, consolidated income statement and statement of net income/(loss) and other comprehensive income.

#### 2.2.3 Significant influence over associates

Significant influence is the power to participate in the financial and operating policy decisions of the corporate entity owned without having control over such policies. A significant influence is presumed to exist if Natixis directly or indirectly owns at least 20% of the voting rights of the company in question. IAS 28 defines companies over which a significant influence is exercised as associates. These are consolidated using the equity method in accordance with the same terms as those applicable to joint ventures (see above), with the exception of Private Equity investments, which Natixis classifies under financial assets at fair value through profit or loss, in accordance with the option available under IAS 28.

#### 2.3 Change in consolidation scope

In the event of an increase in Natixis' percentage of ownership in an already-controlled entity, the difference between the acquisition cost of the additional percentage interest and the share in the entity's net assets acquired at this date is recorded in "Consolidated reserves". In the event that Natixis' percentage of ownership in an entity decreases without resulting in a loss of control, the difference between the selling price and the carrying amount of the percentage interest sold is also recorded in "Consolidated reserves".

The assumption of control through successive purchases of securities from an entity previously recognized in financial assets at fair value (through profit or loss or other comprehensive income) is shown as two transactions taking place upon the assumption of control:

- the disposal of securities previously recognized in assets at fair value through profit or loss; and
- the acquisition of all of the securities held after the assumption of control.

In such cases, goodwill is determined only once based on the fair value of the assets acquired and the liabilities assumed on the date that control over the entity is assumed.

In the event of the loss of control of a consolidated subsidiary, any equity share retained is measured at fair value and the gains or losses on disposal are recognized in "Gains or losses on other assets" in the consolidated income statement.

Gains or losses on disposals of associates are presented in "Gains or losses on other assets" in the consolidated income statement.

#### 2.4 Treatment of put options granted to minority shareholders

The granting of put options to minority shareholders by Natixis has no impact on the determination of Natixis' controlling interest in the subsidiary in question as long as the option is not exercised, unless Natixis also holds an immediately exercisable call option.

The granting of put options to minority shareholders has no impact on Natixis' percentage interest in the subsidiary in question unless the put option is associated with the holding of a call option by Natixis, and the call and put options give immediate entitlement to the economic benefits attached to the underlying shares.

The granting of a put option to minority shareholders which does not transfer the risks and benefits associated with the underlying shares to Natixis prior to the option's exercising, results in the recognition of a liability equal to the estimated present value of the option's exercise price. The corresponding receivable is booked to shareholders' equity, the carrying amount is deducted from non-controlling interests and the remainder is deducted from consolidated reserves (Group share). Subsequent changes in the liability related to adjustments to the exercise price of the put option are recorded in consolidated reserves (Group share).

Income generated from non-controlling interests subject to put options is presented in "Net income/loss for the period – share attributable to non-controlling interests" in the consolidated income statement.

## 2.5 Business combinations and goodwill

#### 2.5.1 Business combination

The following accounting treatment is applied to business combinations giving rise to control:

- IFRS 3 before revision if they occurred prior to January 1, 2010, except for those that occurred before January 1, 2004. On the initial application date of IFRS, Natixis chose the option offered by IFRS 1 "First-time adoption of IFRS" to not retrospectively restate business combinations made prior to January 1, 2004 in accordance with the provisions of IFRS 3;
- revised IFRS 3 (IFRS 3R) if they occur after January 1, 2010.
   IFRS 3R can be applied in a forward looking manner to business combinations if their acquisition date is the same or later than the adoption date of IFRS 3R.



In accordance with IFRS 3 (pre- or post-revision), business combinations are recorded using the acquisition method. Under the acquisition method, the identifiable assets and liabilities of the acquired entity are measured at their fair value at the valuation date.

The method used to measure non-controlling interests and goodwill may differ depending on whether IFRS 3 or IFRS 3R is applied.

- Application of IFRS 3 to business combinations carried out before January 1, 2010:
  - non-controlling interests are determined based on their share in the identifiable net assets of the acquired entity, measured at their fair value at the purchase date (partial goodwill method);
  - goodwill is the difference between the cost of the business combination and the share of the purchasing entity's interest in the net fair value of the identifiable assets, liabilities and contingent liabilities.
- Application of IFRS 3R to business combinations carried out after January 1, 2010:
  - for each business combination, Natixis chose to determine non-controlling interests:
  - either based on their share in the identifiable net assets of the acquired entity, measured at their fair value at the purchase date, and therefore without recognizing goodwill on the non-controlling interests (partial goodwill method), or
  - based on their fair value at the purchase date, resulting in the recognition of goodwill, both for the Group share and the non-controlling interests (full goodwill method);
  - hence, goodwill is a residual item determined as the difference between (i) the sum of the purchase price, the fair value at the purchase date of the percentage interest held in the acquired entity prior to the purchase date, and the amount of the non-controlling interests (determined using the partial goodwill method, in the majority of cases, or the full goodwill method) and (ii) the net amount of the assets and liabilities assumed, measured at their fair value at the purchase date.

Positive goodwill is recorded on a separate line on the asset side of the balance sheet if it relates to a controlled entity. It is allocated at the purchase date to one or more cash-generating units (CGUs) expected to benefit from the acquisition and is not amortized. It is tested for impairment at least once a year, and more often where there is objective evidence of impairment. The impairment test consists of comparing the net carrying amount of the CGU or group of CGUs including goodwill with its recoverable value.

A controlled entity's negative goodwill is immediately recognized in income under "Change in value of goodwill".

Goodwill related to an associate or joint venture is included in the carrying amount of "Investments in associates" under assets if it is positive; however, it cannot subsequently be amortized. It is tested for impairment at least once a year. If it is negative, it is immediately recognized in income under "Share in income of associates".

## Specific case of business combinations carried out under joint control

Combinations of entities or operations under joint control are understood to be combinations in which several operations are combined and all of the interested parties (entities or operations) are ultimately controlled by the same party or parties for a relatively long period before and after the combination. Such combinations do not fall within the scope of IFRS 3R.

Barring clarification of IFRS 3R on the accounting treatment of business combinations under joint control, Natixis applies a method based on historical carrying amounts to such transactions. According to this method, the difference between the price paid and Natixis' share in the historical carrying amounts of the assets and liabilities of the acquired entity is recorded as a deduction from shareholders' equity. In effect, in using this method, any goodwill and valuation differences resulting from the application of the acquisition method are deducted from shareholders' equity.

The carrying amounts used are those listed in the consolidated financial statements of the ultimate parent company at the date of completion of the transaction.

Transactions involving two entities controlled by Natixis and those involving an entity controlled by Natixis and an entity controlled by BPCE are considered to have been carried out by entities under joint control.

#### 2.5.2 Principles adopted for the measurement and recognition of the transactions resulting in the creation of Natixis in 2006

The assets contributed by the former CNCE to Natixis fall into two categories:

- shares in the Corporate & Investment Banking and service subsidiaries;
- a portion of the cooperative investment certificates (CICs) conferring entitlement to the share capital of the Caisses d'Epargne.

The contribution values used for consolidation purposes in respect of both categories of assets are the carrying amounts of these assets in the former CNCE's consolidated financial statements, restated in accordance with IFRS as adopted in the European Union.

Other transactions affecting the structure of the Group that led to the creation of Natixis were accounted for by the acquisition method for consolidation purposes, in accordance with IFRS 3.

Goodwill arising in connection with the above-mentioned business combination on December 31, 2006 was accounted for as follows:

## Differences concerning the contributed entities that make up Natixis in 2006

As the contributions were recognized at their net carrying amount under IFRS, no valuation adjustments have been recorded for the various assets and liabilities contributed. The difference between the acquisition cost and the Group's interest in the net assets of the contributed entities does not constitute goodwill within the meaning of IFRS 3, since the acquisition cost takes into account the real value of the shares, while the contributions were recognized at their net carrying amount. Each of the differences observed was recognized in "Consolidated reserves".

An amount of  $\in$ 3,170 million was charged against the share premium in this respect as at December 31, 2006.

#### Goodwill on other transactions

The goodwill arising from the transaction resulting in the creation of Natixis amounted to €484 million, which breaks down as follows: €229 million for the former IAMG, €21 million for the former IXIS CIB and €8 million for the former Novacrédit, plus the goodwill recorded in "Investments in associates" relating to the Caisse d'Epargne CICs for €190 million, and the Banque Populaire CICs for €36 million.

Since then, goodwill relating to the former IXIS CIB has been fully written-down.

In light of the sale of the cooperative investment certificates during fiscal year 2013, the associated goodwill is no longer included in the consolidated balance sheet.

#### 2.5.3 Goodwill

During the 2022 fiscal year, excluding translation adjustments ( $\notin$ 95 million), goodwill decreased by - $\notin$ 39 million (*see Note 7.13*).

#### 2.5.4 Goodwill impairment test

All items of goodwill are impaired, based on the value in use of the cash-generating units (CGUs) to which they have been allocated.

The determination of values in use primarily relied on the updating of the estimate of future flows of CGUs, using the Discounted Cash Flows (DCF) method, as determined by the latest forecasts for the results of the business lines reassessed in an unfavorable macro-economic environment.

As at December 31, 2022, the following assumptions were used:

- estimated future cash flows: forecast data from the latest multi-year profit trajectory forecasts for the business lines;
- perpetual growth rate: the perpetual rate set at 2% (compared to 2.5% in 2021) for the Asset & Wealth Management CGUs and for the M&A activity of CIB, due to the prospects for sustained growth in their activity;
- discount rate: use of a differentiated rate per CGU: 9.4% for Asset & Wealth Management (7.7% at December 31, 2021), 9.6% for CIB (9.2% as of December 31, 2021).

Market data is now calculated based on a five-year history.

In addition, and in more detail, the discount rates were determined by taking into account, for the Asset & Wealth Management and CIB CGUs, the average of the French and US ten-year Treasury bonds (French OAT), averaged over five years.

A risk premium calculated on the basis of a sample of companies representative of the CGU is then added to these rates, with an average over a depth of five years.

For CIB, the fact that goodwill comes exclusively from the M&A activity led to carrying out the valuation exercise on the sole scope of M&A while enriching the valuation methods used (multi-criteria approach including a DCF approach, as well as valuation methods by market multiples and comparable transactions) in line with the previous fiscal year.

These tests did not result in the recognition of impairment losses at December 31, 2022.

A 50 bp increase in discount rates (assumption based on the historical annual variability observed over one year using 2012-2020 historical data) combined with a 50 bp reduction in perpetual growth rates would reduce the value in use of CGUs by:

- -10% for the Asset & Wealth Management CGU;
- -10% for the Corporate & Investment Banking CGU (on M&A activity);

and would not lead to the recognition of any impairment losses for these CGUs.

The sensitivity to key assumptions does not significantly affect the recoverable amount of the CGUs:

- for Asset & Wealth Management, a 10% decline in the equity markets (uniform decline across all years) would have a -9% negative impact on the CGU's recoverable value and would not lead to the recognition of an impairment loss;
- for the Corporate & Investment Banking CGU (for the M&A activity), the sensitivity to the dollar would have an immaterial impact on the recoverable amount and would not lead to the recognition of an impairment.

#### 2.6 Subsidiaries held for sale

The assets and liabilities of controlled entities which Natixis intends to sell within a maximum period of 12 months, and for which it is actively seeking a buyer, are identified separately on two specific lines of the consolidated balance sheet as non-current assets and liabilities.

A group of assets and liabilities held for sale may be a group of CGUs, a CGU or part of a CGU. The group may include the entity's assets and liabilities, including current assets, current liabilities and assets that are outside the scope of the measurement provisions under IFRS 5. If a non-current asset within the scope of the measurement provisions under IFRS 5 is part of a group held for sale, the measurement provisions under IFRS 5 apply to the group as a whole, which means that the group is measured at the lower of its carrying amount or its fair value net of selling costs.

When the fair value of the group of assets and liabilities is lower than their overall net carrying amount, Natixis limits the amount of impairment to non-current assets (goodwill, intangible assets and property, plant and equipment) measured in accordance with IFRS 5.

#### Disposal of the stake in H2O Asset Management

In the fourth quarter of 2020, Natixis launched negotiations for the disposal of its entire stake in the H2O Asset Management entity, i.e. 50.01% of the share capital. Discussions continued during the 2021 fiscal year, resulting in a new version of the memorandum of understanding signed on January 6, 2022 (see Note 1.2.2).

Natixis maintained the full consolidation of the entity at December 31, 2021 and presented, in accordance with the provisions of IFRS 5 "Non-current assets held for sale and discontinued operations", the assets and liabilities of this entity grouped together under two separate balance sheet items: "Non-current assets held for sale", and "Liabilities related to non-current assets held for sale".

Following the entry into force of the memorandum of understanding relating to the disposal of Natixis Investment Managers' stake in the H2O Group, the latter is no longer included in Natixis' scope of consolidation.



## Transfer of the Insurance and Payments activities to BPCE

On September 22, 2021, the BPCE Supervisory Board and the Natixis Board of Directors approved the proposed transfer of Natixis' Insurance and Payments activities to BPCE, which is part of an ambitious corporate project to develop Natixis' business lines and simplify its functional departments (see Note 1.2.1). At December 31, 2021, Natixis had maintained the full consolidation of the subsidiaries concerned and presented, in accordance with the provisions of IFRS 5 "Non-current assets held for sale and discontinued operations", the assets and liabilities of these entities grouped under two separate balance sheet items: "Non-current assets held for sale" and "Liabilities related to non-current assets held for sale". The net income of these activities is presented on a separate line of the consolidated income statement "Net income on discontinued operations".

As the transfer was finalized in March 2022, the Insurance and Payments businesses are no longer included in Natixis' scope of consolidation. At December 31, 2022, the gain or loss on the disposal of these activities is included in the line "Net income on discontinued operations".

#### Disposal of Natixis Immo Exploitation to BPCE

As part of the project to create a shared service center (Workplace "SSC") within BPCE S.A., it was planned that Natixis S.A. would sell 100% of the shares comprising the share capital of the entity Natixis Immo Exploitation (NIE) to BPCE during the first quarter of 2022 (see *Note 1.2.1*). At December 31, 2021, Natixis had maintained the full consolidation of NIE and presented, in accordance with the provisions of IFRS 5 "Non-current assets held for sale and discontinued operations", the assets and liabilities of this entity grouped under two separate balance sheet items: "Non-current assets held for sale" and "Liabilities related to non-current assets held for sale".

As the disposal was completed during the first quarter of 2022, the entity is no longer included in Natixis' scope of consolidation since this date.

#### Disposal of AlphaSimplex

Natixis Investment Managers reached agreement to sell all the share capital of AlphaSimplex Group, its American management company specializing in liquid alternative assets, to Virtus Investment Partners, a US group comprising several management companies. AlphaSimplex will therefore remain in a multi-store universe. Virtus is to take over the two US funds and a fund domiciled in Luxembourg managed by AlphaSimplex. The transaction should be completed during the first half of 2023 subject to the lifting of the conditions precedent.

At December 31, 2022, Natixis, through Natixis Investment Managers, maintained the full consolidation of AlphaSimplex and presented, in accordance with the provisions of IFRS 5 "Non-current assets held for sale and discontinued operations", the assets and liabilities of this entity grouped under two separate balance sheet items: "Non-current assets held for sale" and "Liabilities associated with non-current assets held for sale".

# 2.7 Standardization of individual data and treatment of intra-group transactions

Prior to consolidation, the parent company financial statements of companies included in the scope of consolidation are restated, if necessary, to bring them into line with Natixis' accounting policies described below.

The impact on the balance sheet and income statement of internal transactions carried out between fully-consolidated entities is eliminated. The internal profits or losses of entities consolidated using the equity method are eliminated to the extent of Natixis' percentage interest in the joint venture or associate.

#### 2.8 Natixis' institutional operations

#### Until December 31, 2022

In accordance with Article 41 of the Amending Finance law for 1997 (No. 97-1239 of December 29, 1997), amended by Article 121 of the Amending Finance law for 2008 (No. 2008-1443 of December 30, 2008), Article 5 of the Amended Finance law for 2014 (No. 2014-1655 of December 29, 2014) and the agreement signed with the French State on December 24, 2019 and expired on December 31, 2022, Natixis manages certain public procedures on behalf of the French State, mainly consisting of loans and grants to foreign States conferred within the framework of Public Development Aid, non-concessional loans to foreign States, grants to the French "Fund for Private Sector Aid and Studies" and the stabilization of interest rates for export credits guaranteed by the State. The related transactions, some of which may be guaranteed by the State, are recognized separately in the financial statements. The State and other related creditors have a specific right over the Natixis assets and liabilities allocated to these public procedures. The bank's assets and liabilities relative to these operations are identified on the balance sheet under each of the headings concerned with these operations.

#### As at January 1, 2023

In accordance with Article 151 of the Finance Act for 2023 of December 30, 2022 published in the Official Journal on December 31, 2022, the activities carried out by Natixis, as agent of the State, are transferred to Bpifrance Assurance Export on January 1, 2023.

However, forward financial instruments entered into before December 31, 2022 by Natixis in its own name and on behalf of the French State to hedge the latter's interest rate risk (resulting from the interest rate stabilization procedure for export credits) are not transferred. Natixis remains responsible for managing these contracts until the end of the last contract on September 29, 2036.

#### 2.9 Currency conversion of the statements of foreign subsidiaries and branches

Natixis' consolidated financial statements are prepared in euros.

The balance sheets of foreign subsidiaries and branches whose functional currency is not the euro are translated into euros at the closing exchange rate, except for share capital, reserves and capital allocations, which are translated at the historical exchange rate. Income and expenses are translated at the average exchange rate for the period. Any resulting translation adjustments arising, regarding both balance sheet and income statement items, are recognized in shareholders' equity under "Translation adjustments" for the portion attributable to the Group and "Non-controlling interests" for the portion attributable to third parties.

In the event of the total or partial disposal of an entity or the capital repayment of an entity, translation adjustments are reclassified as income in proportion to the cumulative amount of the exchange differences recognized in recyclable shareholders' equity under "Translation adjustments".

Natixis elected to use the option available under IFRS 1 on first-time adoption, namely to transfer the cumulative balance of the translation adjustments existing as at January 1, 2004 to consolidated reserves. If a foreign entity is subsequently sold, the gain or loss on the disposal will include only those translation adjustments arising after January 1, 2004.

### Note 3 Scope of consolidation

#### 3.1 Changes in the scope of consolidation since January 1, 2022

The primary changes in scope that have taken place since January 1, 2022 are as follows:

#### 3.1.1 Corporate & Investment Banking

Newly consolidated entities

 Consolidation of the Korean branch of Natixis Asia Limited in the fourth quarter of 2022.

Changes in percentage of ownership

- The shareholding rate of the Vermilion entities (Vermilion (Beijing) Advisory Company Limited, Vermilion Partners (UK) Limited, Vermilion Partners LLP, Vermilion Partners (Holdings) Limited and Vermilion Partners Limited) increased from 51% to 71% following the acquisition of shares from the founders in the first quarter of 2022.
- Natixis Partners Iberia's shareholding rate increased from 85% to 89.22% following the buyback of shares from partners in the first quarter of 2022.
- The shareholding rate of Solomon Partners, LP and Solomon Partners Securities Company LLC increased from 53.28% to 58.49% following the exercise of put options by the partners in the second quarter of 2022.
- The shareholding rate of the entities Azure Capital Holdings Pty Ltd, Azure Capital Trust and Azure Capital Limited increased from 53.13% to 56.09% in the fourth quarter following the allocation of shares to non-controlling interests under the 2022 Plan. These are non-recourse loans granted to its beneficiaries. These loans will be repaid according to specific terms and conditions and fall within the scope of IAS 19 (and not within the context of put options on non-controlling interests).

#### Deconsolidated entities

- Deconsolidation of the securitization vehicle Natinium Financial Products in the second quarter of 2022 following its liquidation.
- Deconsolidation of FCT Liquidity Short 1 securitization vehicles and EOLE Collateral in the third quarter 2022 following their liquidation.
- Deconsolidation of Azure Capital Securities Pty Ltd in the fourth quarter following its liquidation.

#### 3.1.2 Asset & Wealth Management

#### Newly consolidated entities

- A new branch of the Luxembourg entity MV Credit SARL was created in France in February 2022 in order to eventually hold the CLO management activities of NIM, currently held within NIM International.
- As part of the redeployment of distribution activities in Europe, the operations of the branches of the Luxembourg entity NIM S.A. in the Netherlands, Sweden and Italy were transferred on January 1, 2022 to branches of the French entity NIM International, newly-created for this purpose. These new entities (Natixis Investment Managers International, Succursale Italiana, Natixis Investment Managers International, Nederlands and Natixis Investment Managers International, Nordics filial) are included in the scope of consolidation in first quarter of 2022. The operations of the branch of the Luxembourg entity NIM S.A. in Germany are also transferred to Natixis Investment Managers International, Zweigniederlassung Deutschland, included in the scope of consolidation in the fourth quarter of 2022, while the former branch remains consolidated pending its liquidation.

- Consolidation of the Loomis Sayles Euro Investment Grade Credit bond fund following the breach of the thresholds in the first quarter of 2022.
- In order to develop its activity in continental Europe, Seeyond created a branch in Milan in Italy in 2022.
- In June 2022, Mirova, an affiliate of NIM specializing in sustainable and impact investing, acquired all the capital of SunFunder, a private debt management company dedicated to financing renewable energy projects in Africa and Asia. As part of this transaction, a holding company was created in the United States, Mirova US Holdings LLC, to invest in SunFunder's parent company based in the United States, SunFunder Inc., which itself holds 100% of the capital of the main operating entity located in Kenya, SunFunder East Africa Ltd.
- In connection with the structuring of the AEW Asia Pacific Real Estate Fund (APREF), AEW Capital Management established a new Jersey-domiciled company, AEW APREF Investors LP, in June 2022. This wholly-owned entity was consolidated in the second quarter of 2022.
- As part of the redeployment of distribution activities in Europe, the operations of the branch of the Luxembourg entity NIM S.A. in Spain were transferred from August 2022 to a new branch of the French entity NIM International, set up for the purpose. This new entity, Natixis Investment Managers International, Sucursal en Espana, was included in the scope of consolidation in the third quarter, while the former branch remains in the scope pending its liquidation.
- When setting up the AEW Value Investors Asia V (VIA V) fund, AEW Capital Management set up a new company domiciled in Luxembourg, AEW VIA V GP Partners Sàrl, in August 2022. This wholly-owned entity was consolidated in the third quarter.
- In order to develop Natixis IM's activities in South Korea, the operations of Natixis Investment Managers Korea Limited (NIMKR) are being gradually transferred to a new company, Natixis IM Korea Limited (NIMKL), to facilitate regulatory approval. This wholly-owned entity was consolidated in the fourth quarter of 2022. The historical entity remains consolidated pending liquidation.
- In December 2022, Ostrum created a branch in Italy, Ostrum Asset Management Italia, wholly owned and consolidated in the fourth quarter of 2022. This branch will host the current activities of the Seeyond branch in Italy from 2023.
- In order to develop its activities in the Asia-Pacific region, AEW Capital Management has created a new subsidiary in Australia, AEW Australia Pty Ltd. This wholly-owned company was consolidated in the fourth quarter of 2022.
- When setting up the AEW Partners X fund, AEW Capital Management set up a new company domiciled in the United States in December 2022, AEW Partners X GP, LLC. This wholly-owned entity was consolidated in the fourth quarter of 2022.



Deconsolidated entities

- In the first quarter of 2022, Natixis IM sold a portion of its stake in H2O to its managers. Following this transaction, NIM retains a residual stake of 23.4% in the capital of H2O, but without any voting rights or representation on the H2O's management bodies. Consequently, all H2O companies are deconsolidated (H2O AM Europe, H2O Asset Management LLP, H2O Asset Management Corporate member, Poincaré Holdings Ltd, Poincaré Capital Management Ltd, H2O Asset Management Holding, H2O AM Monaco SAM, Prometheus Wealth Management SAM and H2O AM Asia Pte Ltd).
- AEW VIA INVESTORS, LTD and Mirova Natural Capital Limited, French branch, were deconsolidated in the first quarter of 2022 following their liquidation.
- As part of the redeployment of distribution activities in Europe, the operations of the branches of the Luxembourg entity NIM S.A. in the Netherlands, Sweden and Italy were transferred on January 1, 2022 to newly-created branches of the French entity NIM International, newly-created for this purpose. The former branches, Natixis Investment Managers, Nederlands, Natixis Investment Managers S.A., Succursale Italiana were liquidated and removed from the scope of consolidation in the third quarter.
- The Brazilian subsidiary of Mirova UK, Mirova Natural Capital Brazil Consultoria e Assessoria LTDA, was sold externally at the end of September 2022. It was therefore deconsolidated in the third quarter.
- Natixis Private Equity (NPE) investment in the Dahlia A Sicar fund was sold externally in October 2022. Consequently, this fund was deconsolidated in the fourth quarter.
- The Thematics Subscription Economy Fund and AEW Europe Partnership entities fell below the consolidation thresholds, leading to their deconsolidation in the fourth quarter of 2022.
- Loomis Sayles Operating Services LLC was liquidated in December 2022. It was therefore deconsolidated in the fourth quarter.

#### Changes in percentage of ownership

- Following the exercise of put options by Dorval managers in the first and third quarter of 2022, Natixis IM acquired an additional 10.2% stake in the entity. After these transactions, NIM's rate of control and interest in Dorval Asset Management increased to 99.4%;
- The shareholding of Ostrum AM and AEW Europe increased to 100% in the second quarter of 2022 following the buyout of non-controlling interests from LBP (La Banque Postale);
- Following the exercise of put options by managers of Investors Mutual Limited (IML) in the third quarter, Natixis IM acquired an additional stake of nearly 0.2% in the entity. After these transactions, Natixis IM's rate of control and interest in IML increased to 68.0%;
- The percentage of control in Ossiam increased by 11.5% in 2022, increasing to 82.4% following the exercise of put options by managers in the second and third quarters, combined with the sale of shares to Ossiam managers in the fourth quarter;
- Natixis IM acquired an additional 0.5% stake in the capital of Flexstone SAS, after the purchase in November 2022 of the shares held by a manager leaving the structure. Following this transaction, Natixis IM's ownership and interest in Flexstone SAS increased from 86.6% to 87.1%;
- The review of the mechanism for calculating the economic rights of the shareholders of Vauban Infrastructure Partners led to a regularization of the interest rate from 62% to 58.5%. The percentage of control remains unchanged at 61.4%.

#### Other transactions

 Alliance Entreprendre, wholly-owned by Naxicap, was absorbed by its parent company in April 2022, retroactive to January 1, 2022.

#### 3.1.3 Insurance

#### Deconsolidated entities

• All Insurance business line entities were transferred to BPCE in the first quarter of 2022 (see Note 1.2.1).

#### 3.1.4 Payments

#### Deconsolidated entities

 All Payments business line entities were transferred to BPCE in the first quarter of 2022 (see Note 1.2.1).

#### 3.1.5 Corporate Center

**Deconsolidated entities** 

 Natixis Immo Exploitation was sold to BPCE during the first quarter of 2022 (see Note 1.2.1).

## 3.2 Impact of acquisitions and disposals

The effects of acquisitions and disposals are as follows at December 31, 2022:

- concerning puts on non-controlling interests at the beginning of the fiscal year of -€59.9 million. These effects are related to the change in the fair value of these puts over the period for -€44.0 million, generated by the revaluation of the financial debt for -€38.8 million, mainly on the Natixis CIB division, on the Natixis CIB division for -€3.9 million and by the unwinding of the discount on this same financial debt for -€1.3 million for Natixis IM. The transfer of the change in the share of net non-controlling interests of these entities representing these puts was worth -€15.9 million over the period;
- the effects of changes in the percentage of interest without loss of control on consolidated entities of -€4.2 million, mainly corresponding to the dilution result following the acquisition of 13% of the non-controlling interests in Ossiam;
- reclassification of actuarial gains and losses as reserves resulting from the application of IAS 19R in connection with the loss of control of the Insurance and Payments business lines for -€4.4 million;
- the effects of the recycling in reserves of the revaluation stock of securities classified as non-recyclable OCI carried by the Insurance, Payments and Natixis Immobilier Exploitation business lines in connection with their loss of control for -€24 million.

The effects of acquisitions and disposals were as follows at December 31, 2021:

- concerning puts on non-controlling interests at the beginning of the fiscal year of -€127.9 million. These effects were related to the change in the fair value of these puts over the period for -€156.1 million, generated by the upward revaluation of the financial debt for -€147.2 million mainly on the AWM business line for -€91.7 million, -€55.5 million on the CIB division, and -€8.9 million generated by the unwinding of the discount on this same financial debt (on the AWM division). The transfer of the negative change in the share of net non-controlling interests of these entities representing these puts was +€28.2 million over the period;
- the recognition of new puts on non-controlling interests for -€9.6 million for the entity Vauban Infrastructure Partners.

This debt was revalued upwards by - $\epsilon$ 5.5 million. The transfer of the positive change in the share of the net minority interests of this entity representing the put was + $\epsilon$ 4.5 million over the period;

- changes in the percentage interest without loss of control of consolidated entities in the amount of +€4.9 million, mainly corresponding to the dilution following the disposal of 4% of Investors Mutual Limited in the fourth quarter of 2021;
- reclassification of actuarial gains and losses resulting from the application of IAS 19R as reserves in connection with the loss of control of Coface for +€0.2 million.

#### 3.3 Interests in subsidiaries

#### 3.3.1 Material non-controlling interests

As of December 31, 2022, Natixis held non-controlling interests for  $\notin$ 45 million ( $\notin$ 202 million as at December 31, 2021, of which  $\notin$ 155 million for the 49.99% minority interests in H2O). The profit allocated in 2022 to holders of non-controlling interests is  $\notin$ 58 million ( $\notin$ 106 million in 2021 of which  $\notin$ 25 million concerning H2O). Dividends paid in 2022 to non-controlling interests amounted to  $\notin$ 67 million ( $\notin$ 50 million in 2021).

At December 31, 2021, H2O summarized financial information was as follows: €384 million in total assets, €91 million in debt, €49 million in net income and €65 million in comprehensive income.

#### 3.3.2 Material restrictions

Legal, regulatory or contractual restrictions may restrict Natixis' ability to freely transfer or use assets between Natixis entities.

## Significant restrictions on subsidiaries' ability to transfer cash to another Natixis entity

In response to Russia's invasion of Ukraine, many countries introduced financial sanctions against Russia. Faced with the latter, Russia has reacted by imposing certain forms of capital controls. Thus, the repayment of loans contracted by Natixis Moscow with financial institutions in "unfriendly" countries (including its parent company Natixis S.A.) is limited to the monthly equivalent of 10 million rubles and must be subject to authorization by the Central Bank of Russia for higher amounts. Similarly, dividend payments cannot be made without the approval of the Central Bank of Russia.

Despite the application of exchange controls in some countries, Natixis did not encounter difficulties transferring the dividends of subsidiaries located in these countries during the period.

#### Significant restrictions related to liquidity reserves

Natixis is subject to liquidity risk supervision, which requires the creation of a liquidity reserve limiting the use of the assets of which it is composed (see Chapter [3] "Risk factors, risk management and Pillar III", and Note 3.2.8 "Balance sheet management" of the universal registration document).

Some entities are also subject to local regulations concerning liquidity and solvency.

## Significant restrictions on Natixis' ability to use certain assets

The share of encumbered assets that cannot be freely used is presented in Section 3.3 of Chapter [3] "Risk factors, risk management and Pillar III" of the universal registration document.

#### 3.4 Interests in partnerships and associates

#### 3.4.1 Types of partnerships and associates with which Natixis has dealings

#### Partnerships

#### (joint operations and joint ventures)

Natixis does not have interests in partnerships (joint operations and joint ventures) that have an impact on Natixis' consolidated financial statements.

#### Associates

The main equity investment held by Natixis at December 31, 2022 was EDF Investment Group (EIG).

#### Table summarizing investments in associates

		31/12/2022			31/12/2021	
(in millions of euros)	Value of the investments in associates	Net income	Gains and losses recorded directly in shareholders' equity <sup>(b)</sup>	Value of the investments in associates	Net income	Gains and losses recorded directly in shareholders' equity
Joint ventures		·				
Associates	525	13	(19)	522	19	(5)
EDF Investment Group (EIG)	524	12	0	522	10	0
Coface <sup>(a)</sup>	0	0	0	0	7	0
Other entities	1	1	(19)	1	1	(5)
TOTAL	525	13	(19)	522	19	(5)

(a) Coface's net income for 2021 corresponds to the net income recorded on the loss of significant influence.

(b) Of which -€19 million corresponding to the recycling of the unrealized reserves of BPCE IARD and Adir due to the contribution of the securities of the Insurance division to BPCE in the first quarter of 2022.



#### 3.4.2 Summarized financial information pertaining to material joint ventures and associates

The summarized financial data pertaining to material associates and/or joint ventures under significant influence are presented below.

	31/12/2022	31/12/2021
(in millions of euros)	EDF Investment Group (EIG)	EDF Investment Group (EIG)
Valuation method	Associate	Associate
Dividends paid	136	137
Main aggregates		
TOTAL ASSETS	6,988	6,984
TOTAL DEBT	39	49
Income statement		
Pre-tax profit	195	193
Income tax	(50)	(49)
Net income	146	144
Gains or losses recorded directly in shareholders' equity	(6)	(10)

The data for EIG established on December 31, 2022 comply with IFRS as adopted by the European Union on that date and with the accounting principles and valuation methods applied to Natixis' consolidated financial statements as presented in Note 5.

See below the financial information reconciliation table with the carrying amount calculated using the equity method.

	31/12/2022	31/12/2021
(in millions of euros)	EDF Investment Group (EIG)	EDF Investment Group (EIG)
Equity of the associate	6,949	6,935
Percentage of ownership	7.54%	7.54%
Natixis' share in the associate's shareholders' equity	524	522
Goodwill		
Impairment		
Value of the investment in the associate	524	522

#### 3.4.3 Nature and scope of restrictions

Natixis did not encounter significant restrictions on interests held in associates and joint ventures.

# 3.4.4 Risks associated with interests in joint ventures and associates held by entities

There are no unrecognized shares in the losses of joint ventures or associates over the period following the application of the equity method.

### Note 4 Structured entities

A structured entity is an entity that has been designed so that voting or similar rights are not the dominant factor in deciding who controls the entity, such as when any voting rights relate to administrative tasks only and the relevant activities are managed by means of contractual agreements.

Structured entities generally have one or more of the following characteristics:

- restricted and narrowly-defined activities and objectives;
- limited or non-existent shareholders' equity that is insufficient to allow it to finance its activities without subordinated financial support;
- financing in the form of multiple contractually linked instruments that create concentrations of credit or other risks (tranches);
- few or no employees.

## 4.1 Scope of the structured entities with which Natixis has dealings

#### 4.1.1 General principles

In accordance with IFRS 12, Natixis discloses information for all of the structured entities in which it holds interests and for which it acts in one or more of the following roles:

- originator/structurer/arranger;
- placement agent;
- manager of relevant activities; or
- any other role in which it has a decisive impact on the structuring or management of the transaction.

Interest in an entity is understood to mean a contractual or non-contractual relationship that exposes the entity to the risk of variable returns associated with the performance of the other entity. Interests in other entities may be evidenced by, among other things, ownership of equity instruments or debt securities, as well as by other links, such as financing, cash loans, credit enhancement and the issuing of guarantees or structured derivatives.

Consequently, the following are not included in the consolidation scope (IFRS 10) or in the scope applicable to the disclosure of additional information (IFRS 12):

- structured entities linked to Natixis solely through an ongoing transaction. This corresponds to an unstructured financial instrument which does not generally have a material impact on the variability of the structured entity's returns and which may be concluded by Natixis with structured entities or with traditionally-governed entities alike. Ongoing transactions are most commonly:
  - vanilla fixed-income/currency derivatives, derivatives with other underlying assets, and the lending/borrowing of securities and repos,
  - guarantees and plain vanilla financing granted to family SCIs or certain holding companies;
- external structured entities in which Natixis acts as a simple investor. These are:
  - investments in external mutual funds not managed by Natixis, with the exception of those in which Natixis owns virtually all of the units,

- interests held in external securitization vehicles for which Natixis acts simply as a non-controlling investor,
- a restricted scope of interests held in real estate funds and external Private Equity funds for which Natixis acts simply as a non-controlling investor.

The structured entities with which Natixis has dealings can be categorized into four groups: entities created within the context of Structured Financing, Asset Management funds, securitization vehicles and entities established for other types of transactions.

In accordance with IFRS 10, consolidation analyses of structured entities are performed taking into account all of the criteria referred to in Note 2.2.1.

#### 4.1.2 Structured Financing transactions

In order to meet financing requirements for movable assets (involving air, sea or land transportation), real estate, corporate acquisitions (LBO financing) or commodities, Natixis may be required to create structured entities for a specific financial transaction on behalf of a client.

These structures are, for the most part, self-managed. In the case of leasing contracts, the transaction must be structured such that its income always amounts to zero. This means that only default events are able to modify the structured entity's income, by leading to the disposal of the rights over the assets once the guarantees have been exercised. Natixis has the power to have the assets sold in the case of a default event, acting either alone or via the bank syndicate's agent. This right equates to a protective right because Natixis would never benefit from the income from the sale beyond the amount of the balance due under the loan agreement. Natixis does not therefore have power over such entities' relevant activities.

If auto-pilot mechanisms are not in place for these structures, it is generally the sponsor who oversees activities which are relevant and which generate returns. As previously, Natixis' rights as lender are protective rights limited to the amount of its receivable. Natixis does not therefore have power over such entities' relevant activities.

In addition, Natixis is rarely a shareholder in such entities and, when it is, it generally holds a non-controlling interest. The entities for which Natixis is the majority shareholder are limited in number and do not have a material impact on the consolidated financial statements.

### 4.1.3 Asset Management transactions

#### Mutual funds

In general, seed money investments held for less than one year were not consolidated.

#### 1. Non-guaranteed mutual funds

In the context of mutual funds, relevant activities are investment and divestment activities involving securities in fund assets. These activities are managed in a discretionary manner on behalf of investors by Natixis Investment Managers' and Natixis Wealth Management's management companies.

The compensation of Natixis Investment Managers and Natixis Wealth Management as managers is marginal compared with the returns generated for investors. Indeed, the management and incentive fees are obtained on the market and are consistent with the services rendered, since the Asset Management activity takes place on a competitive and international market.

In the absence of rights held by third parties (e.g. withdrawal or fund redemption/liquidation rights), the control of mutual funds managed by Natixis Investment Managers and Natixis Wealth Management is assessed according to the combined interests held by the Natixis' entities and business lines:

- as managers, Natixis Investment Managers and Natixis Wealth Management do not invest in the funds and generally own only a few units;
- other Natixis entities and business lines may hold minority interests, intended mainly to meet cash investment needs.

A fund is subject to consolidation:

- if Natixis acts as principal, i.e. if Natixis is a manager and is not revocable by a limited number of people and if Natixis holds a large enough material interest to conclude that it controls the fund; or
- if Natixis is not a manager but owns virtually all of the units.

Non-guaranteed mutual funds subject to consolidation but not consolidated due to their materiality are listed in Note 16.1.

#### 2. Guaranteed mutual funds

Natixis guarantees the capital and/or performance of certain mutual funds. These packaged funds are passively-managed funds. Once the structuring is established initially, it is fixed for the fund's entire lifetime. Natixis has relatively limited exposure to negative variable returns thanks to the fund's strict management by Natixis TradEx Solutions (formerly Natixis Asset Management Finance) and a robust risk control framework put in place upon structuring and monitored throughout the fund's lifetime. These controls significantly limit the risk of guarantee activation.

As with non-guaranteed mutual funds, guaranteed mutual funds are subject to consolidation under IFRS 10 whenever Natixis acts as principal (e.g., Natixis acts as a non-revocable manager and holds a material interest). Guaranteed mutual funds subject to consolidation but not consolidated due to their materiality are listed in Note 16.1.

#### Real estate funds

The relevant activities of these funds are those involving the investment and divestment of real estate assets. These funds are managed on behalf of investors by Natixis Investment Managers' management companies (AEW Europe, AEW Central Europe, etc.).

With regard to compensation, the returns received by Natixis include income received by Natixis as a management company (management fees, incentive fees, outperformance fees, etc.) and as an investor (dividends).

A fund is subject to consolidation if Natixis acts as principal (e.g., Natixis is a manager and is not revocable by a limited number of people and holds material variable returns). Real estate funds subject to consolidation but not consolidated due to their materiality are listed in Note 16.1.

#### Private Equity funds

As part of its Private Equity operations, Natixis makes equity investments in unlisted companies via Private Equity investment vehicles (Fonds Communs de Placement à Risque – FCPRs – Private Equity investment funds and SICARs – Sociétés d'Investissement à Capital Risque – venture capital companies) and limited partnerships which it typically manages.

The analysis criteria for IFRS 10 consolidation applied to Private Equity funds are the same as those applied to real estate funds. A fund is subject to consolidation if Natixis acts as principal (e.g., Natixis is a manager and is not revocable by a limited number of people and holds material variable returns). Private Equity funds subject to consolidation but not consolidated due to their materiality are listed in Note 16.1.

#### 4.1.4 Securitization transactions

#### Securitization vehicles

Securitization transactions are generally constituted in the form of structured entities used to segregate assets or derivatives representative of credit risks. Information on the risk management of securitization transactions is presented in Section 3.2.5 of Chapter [3] "Risk factors, liquidity and Pillar III".

The purpose of such entities is to diversify and tranche the underlying credit risks, most often with a view to their acquisition by investors seeking a certain level of compensation based on the level of risk assumed.

The assets of these vehicles, and the liabilities they issue, are rated by rating agencies, which continually monitor the suitability between the level of risk associated with each tranche sold and the rating attributed.

The following types of securitization are encountered at Natixis and involve structured entities:

- transactions through which Natixis (or a subsidiary) transfers credit risk relating to one of its asset portfolios to a dedicated vehicle in cash or synthetic form;
- securitization transactions on behalf of third parties. These transactions consist in placing the assets of a third-party company in a dedicated structure (generally a special purpose entity [SPE] or a conduit). The SPE issues units that may in some cases be subscribed to directly by investors, or subscribed to by a multi-seller conduit which refinances the purchases of its units by issuing short-maturity "notes" (treasury notes or commercial paper).

Natixis is mainly involved in these entities in its capacity as:

- structurer/arranger of securitization transactions;
- originator of securities or loans held as assets pending securitization;
- credit risk intermediary between the market and the securitization entity.

Natixis completed various securitization transactions in 2022, as in 2021, relating to commercial real estate financing originated by Natixis Real Estate Capital LLC.

Securitization vehicles subject to consolidation but not consolidated due to their materiality are listed in Note 16.1.

Natixis is also the sponsor of two ABCP (asset-backed commercial paper) conduits: Magenta and Versailles.

The Versailles conduit is consolidated, with Natixis holding power over activities relevant to the conduit enabling it to influence its returns, given its prominent role in choosing and managing acquired receivables as well as managing the issue program.

In contrast, given that Natixis is not part of the governing body holding the power to decide on the Magenta conduit's relevant activities, it is not consolidated in Natixis' financial statements.

## Management of CDO Asset Management structures

Natixis Investment Managers is involved in such funds as manager of the underlying portfolio for third-party investors. Its role is strictly defined by the portfolio management agreement, which never provides it with effective control of the structure but rather with the role of agent. Furthermore, neither Natixis Investment Managers nor any other Natixis entity holds a material interest in these funds. Natixis is therefore not significantly exposed to the variability of returns.

#### 4.1.5 Other transactions

Natixis controls a certain number of vehicles whose purpose is to manage operating property and non-operating property. The relevant activity is mainly the management of property as sources of returns for shareholders. Natixis generally has power over these activities. Such SPEs are consolidated once Natixis has a material interest and if they are material to the consolidated financial statements of Natixis.

- Natixis Coficiné has relationships with:
  - structured entities created by producers to host a film production. Coficiné is involved only as a lender. It has no stake in the entity, which is wholly owned by the producer. Coficiné does not participate in managing the entity, as activity falls within the remit of the producer. Coficiné, and therefore Natixis, has no power over the relevant activities of these structured entities and has no control under IFRS 10;
  - Film Industry Financing companies (SOFICA). Natixis holds a non-material stake in these SOFICAs and receives management fees at market rates consistent with the services rendered. Natixis does not hold any other interests in these structured entities. They are therefore not subject to consolidation under IFRS 10.

#### 4.2 Interests held in non-consolidated structured entities

The table below shows the (i) carrying amount of interests held by Natixis in structured entities, broken down by major activities, as well as (ii) the maximum exposure to the risk of loss attributable to these interests.

As well as the breakdown of Natixis' interests in these entities, the table below also provides information on the size of the entities. This information is reported on an aggregate basis, in which all entities that Natixis has an interest in, regardless of the level of the interest, are grouped together by business.

The size of structured entities equates:

- for Securitization, to the total issues on the liability side of the balance sheet;
- for Asset Management, to the fund's net assets;

- for Structured Financing, to the amount of the remaining outstanding loans due to banks in the pool (drawn outstandings);
- for other activities, to the balance sheet total.

The maximum risk exposure corresponds to the cumulative amount of interest recorded under balance sheet assets and commitments given, minus contingency reserves recorded under liabilities and guarantees received:

- the "Notional amount of derivatives" item corresponds to the notional amount of option and CDS sales agreed to by Natixis with structured entities;
- guarantees received are guarantees granted by third parties to Natixis to cover its exposure related to structured entities. They are only included on the "Guarantees received" line and are not deducted from the asset items.

			31/12/2022	2				31/12/2021		
(in millions of euros)	Securi- tization	Asset Manage- ment	Struc- tured Financing	Other activities	Total	Securi- tization	Asset Manage- ment	Struc- tured Financing	Other activities	Total
Financial assets at fair value through profit or loss	339	1,641	1,697	393	4,071	206	1,867	1,867	628	4,568
Trading derivatives	4	28	124	327	484	18	80	211	451	759
Trading instruments (excluding derivatives)	108	26	1,565	58	1,757	99	26	1,648	169	1,941
Financial instruments measured using the fair value option	-	-	0	-	0	-	-	0	-	0
Financial instruments to be valued at fair value through profit or loss	228	1,586	9	8	1,830	90	1,761	8	9	1,868
Financial assets at fair value through other comprehensive income	-	-	-	-	-	-	-	4	-	4
Financial assets at amortized cost	8,341	1,009	10,410	1,168	20,927	6,565	1,186	10,268	1,090	19,108
Other assets	18	24	5	2	49	13	34	8	2	58
TOTAL ASSETS	8,698	2,673	12,117	1,562	25,051	6,784	3,087	12,146	1,720	23,737
Financial liabilities at fair value through profit or loss (derivatives)	93	38	1,294	346	1,771	15	35	115	124	289
Provisions	2	0	10	2	14	4	0	11	2	17
TOTAL LIABILITIES	95	38	1,304	348	1,785	18	35	126	126	305
Financing commitments given	8,758	192	2,430	433	11,813	8,072	254	3,462	429	12,218
Guarantee commitments given	81	109	2,322	180	2,692	96	123	2,831	203	3,253
Guarantees received	1,880	-	7,751	165	9,796	1,660	-	7,678	189	9,527
Notional amount of sales of options and CDS	619	-	7,941	135	8,695	1,253	-	8,551	333	10,137
MAXIMUM EXPOSURE TO RISK OF LOSS	16,276	2,974	17,049	2,143	38,441	14,541	3,464	19,301	2,495	39,801

			31/12/2022	:				31/12/2021		
(in millions of euros)	Securi- tization	Asset Manage- ment		Other activities	Total	Securi- tization	Asset Manage- ment	Struc- tured Financing	Other activities	Total
Size of structured entities	95,582	214,589	43,301	1,987	355,460	87,768	232,846	78,621	1,693	400,928

5

## 4.3 Non-consolidated structured entities in which Natixis is involved only as a sponsor

With respect to information that must be disclosed under IFRS 12, Natixis sponsors a structured entity when both of the following indicators are met:

- Natixis is involved in the creation and structuring of the structured entity; and
- Natixis contributes to the entity's success by transferring assets to it or by managing the structured entity's relevant activities.

Where Natixis' participation is simply as an advisor, arranger, custodian or placement agent, the structured entity is presumed not to be sponsored by Natixis.

Natixis plays the role of sponsor for:

- mutual funds initiated by a Natixis management company and in which Natixis holds no stake or any other interest. Reported income includes management and incentive fees received by Natixis, as well as profits and losses resulting from ongoing transactions with these funds;
- a US activity consisting of originating and selling real estate loans to securitization vehicles, created by Natixis with third parties and in which Natixis holds no interest. Reported income includes structuring fees as well as capital gains and losses on the assignment of receivables.

	31/12/2022			31/12/2021			
(in millions of euros)	Securi- tization	Asset Manage- ment	Total	Securi- tization	Asset Manage- ment <sup>(a)</sup>	Total	
Revenues drawn from the entities	1	1,190	1,191	2	1,118	1,120	
Revenues net of interest	1	1	2	2	0	3	
Revenues net of fees and commissions	0	1,170	1,170	0	1,105	1,105	
Net gains or losses on instruments at fair value through profit or loss	0	19	19	(0)	12	12	
Carrying value of the assets transferred from the entity during the year*	679	0	679	368	0	368	

(a) Amounts restated in relation to the financial information published at December 31, 2021.

\* The carrying amount of assets transferred to these vehicles corresponds to the assets sold by Natixis during 2022 and 2021, if the information on the amounts sold by all of the investors is not available.

#### 4.4 Financial support to structured entities

Natixis did not grant any financial support to consolidated or non-consolidated structured entities.

### Note 5 Accounting principles and valuation methods

## 5.1 Financial assets (excluding derivatives)

In accordance with IFRS 9 "Financial instruments", on initial recognition, financial assets are recorded at amortized cost, at fair value through other comprehensive income, or at fair value through profit or loss. For debt instruments, the classification depends on the business model applicable to the instruments in question and the characteristics of their contractual cash flows (whether they represent Solely Payments of Principal and Interest [SPPI] or not).

#### 5.1.1 Business model

The business model represents the way in which Natixis manages its financial assets to produce cash flow and revenues. The entity must exercise judgment to determine the business model used.

The choice of business model must be made at a level which reflects the way in which groups of financial assets are managed collectively with a view to achieve a given economic objective. The business model is therefore not determined on an instrument by instrument basis, but rather at a higher level of aggregation, by portfolio.

The choice of business model must take into account all information regarding the manner in which cash flows were generated in the past, along with all other relevant information, for example:

- the way in which the performance of financial assets is assessed and presented to the main executive officers;
- the risks that have an impact on the business model's performance, in particular the way in which these risks are managed;
- the way in which executive officers are paid (for example, if pay is based on the fair value of assets under management or on the contractual cash flows received);
- the frequency, volume and purpose of sales.

IFRS 9 provides for three business models:

- <u>hold to collect model</u>: in this model, financial assets are held in order to receive contractual cash flows over the life of the assets. This model, under which the concept of "holding" is relatively similar to holding to maturity, remains valid if sales are made under the following conditions:
  - the disposals are due to an increase in credit risk;
  - the disposals occur just before maturity and at a price that reflects the contractual cash flows that are still owed;
  - other disposals may also be compatible with the "hold to collect" model's objectives if they are infrequent (even if their value is significant) or if their value is insignificant when considered both individually and overall (even if they are frequent).

Natixis has established procedures requiring the reporting, prior analysis and regular monitoring of all major plans to sell financial assets held under the hold to collect model to ensure that the conditions required to classify assets under this business model are met at all times.

For Natixis, the hold to collect model applies mainly to financing operations (excluding the loan syndication activity) carried out by the Corporate & Investment Banking business.

hold to collect and sell model: a mixed business model under which assets are managed with the objective of both receiving contractual cash flows and selling financial assets. In this model, financial assets are sold to achieve the purpose of the activity.

Natixis applies the "hold to collect and sell" model primarily to portfolio management activities for securities in the liquidity reserve.

 <u>other model</u>: a model intended for other financial assets, especially those held for trading, for which the collection of contractual cash flows is incidental.

This business model applies to the loan syndication activity and the Capital Markets activities carried out by Corporate & Investment Banking.

#### 5.1.2 The SPPI test

A financial asset is considered as basic if its contractual terms give rise, on specific dates, to cash flows that are solely payments of principal and interest on the outstanding amount due.

The "principal" amount is defined as the financial asset's fair value at its acquisition date. "Interest" is the consideration for the time value of money and the credit risk incurred on the principal amount, as well as other risks such as liquidity risk, administrative costs and the profit margin.

The instrument's contractual terms must be taken into account to assess whether contractual cash flows are solely payments of principal and interest. All elements that may cast doubts as to whether only the time value of money is represented must therefore be analyzed. For example:

- events that would change the amount and date of the cash flows;
- the applicable interest rate features;
- prepayment and extension options.

For the borrower or lender, a contractual option permitting prepayment of financial instruments does not violate the SPPI test for contractual cash flows if the prepayment amount mainly represents the unpaid amounts of principal and interest and, if applicable, a reasonable additional compensation for the early termination of the contract.

If a clear determination cannot be made through qualitative analysis, quantitative analysis (a "benchmark test") is carried out. This test involves comparing the contractual cash flows for the asset in question with the contractual cash flows of a benchmark asset.

Basic financial assets are debt instruments that include, in particular: fixed-rate or variable-rate debt securities, fixed-rate loans, variable-rate loans with no interest rate differential (mismatch) or indexation on a given rate value or a stock market index, as well as loans granted to support companies in their approach to sustainability through an incentive mechanism to revise the margin based on ESG criteria specific to the borrower or the achievement by the latter of sustainable development objectives.

Any contractual option that creates risk exposure or cash-flow volatility that is not consistent with a basic lending arrangement, such as exposure to fluctuations in the price of stocks or of a market index, or the introduction of leverage, would make it impossible to categorize contractual cash flows as "SPPI".

Non-SPPI financial assets include mutual fund units and convertible bonds or mandatory convertible bonds with a fixed conversion ratio.

Natixis has introduced the operational procedures necessary to analyze the SPPI status of financial assets when they are initially recognized. A specific cash flow analysis is also carried out for securitization fund units or any other financial assets issued by structures that establish an order of payment priority between bearers and create concentrations of credit risk (tranches). Determining the SPPI status of these instruments requires an analysis of the contractual cash flows and credit risk of the assets concerned and of the portfolios of underlying financial assets (according to the look-through approach).

#### 5.1.3 Financial assets at amortized cost

Financial assets recognized at amortized cost correspond to debt instruments, in particular loans and receivables due from credit institutions and customers as well as securities carried at amortized cost such as treasury bills and bonds.

They are measured at amortized cost if they meet the following two conditions:

- the asset is held in a business model whose objective is to collect and hold contractual cash flows; and
- the contractual terms of the financial asset give rise to cash flows that are solely payments of principal and interest on the outstanding amount due, on specific dates. In this case, the asset is considered basic and its cash flows are categorized as SPPI.

They are initially recorded at fair value plus or minus transaction costs. In the case of loans, transaction costs include fees and any expenses directly attributable to setting up the loan.

On subsequent balance sheet dates, they are measured at amortized cost using the effective interest method.

The "effective interest rate" is the rate that discounts estimated future cash flows to the value of the debt instrument at inception. This rate includes any discounts and any external transaction income or costs directly related to the issue of the loans, which are treated as an adjustment to the effective yield.

When loans are granted at below-market interest rates, a discount corresponding to the difference between the face value of the loan and the sum of future cash flows discounted at the market interest rate is deducted from the face value of the loan. The market rate of interest is the rate applied by the vast majority of financial institutions at any given time for instruments and counterparties with similar characteristics.

Interest accrued or received on debt instruments is recorded in income under "Interest and similar income" using the effective interest rate method. If the instruments are sold, the gain or loss is recorded in the income statement under "Net gains or losses resulting from the derecognition of financial instruments at amortized cost".

In the context of the COVID-19 crisis, Natixis granted SGLs (State-Guaranteed Loans) under the provisions of the amending finance law for 2020 and the conditions set by the order of March 23, 2020. This involved financing guaranteed by the State for a proportion of the amount borrowed of between 70% and 90% depending on the size of the borrowing company (with a waiting period of two months after the date of disbursement at the end of which the guarantee became effective). With a maximum amount corresponding, in general, to three months of revenue excluding taxes, these loans are accompanied by a one-year repayment

deductible. At the end of this year, the client can either repay the loan or amortize it over one to five additional years, with the possibility of extending the capital deductible by one year (in accordance with the announcements of the Minister of the Economy, Finance and Recovery of January 14, 2021) without extending the total duration of the loan. The guarantee compensation conditions are set by the State and are applicable by all French banking institutions: the bank retains only a portion of the guarantee premium paid by the borrower (the amount of which depends on the size of the company and the maturity of the loan) remunerating the risk it bears and which corresponds to the portion of the loan not guaranteed by the State (between 10% and 30% of the loan depending on the size of the borrowing company). The contractual characteristics of the SGLs are those of basic loans (SPPI criterion). The loans are held by Natixis under a management model aimed at collecting their contractual flows until maturity. As a result, the loans were recorded in the consolidated balance sheet under "Loans and receivables due from customers at amortized cost". The outstanding amounts of State-guaranteed loans are disclosed in Section 7.6.2.

The State guarantee is considered to be an integral part of the terms of the contract and is taken into account in the calculation of impairments for expected credit losses. The guarantee fee paid when the loan is granted by Natixis is recognized in profit or loss over the initial term of the SGL using the Effective Interest Rate (EIR) method. The impact is presented in the net interest margin.

Subsequent changes in the expected flows of these premiums resulting from the actual terms of repayment (depending on the choice of the borrowers at the end of the first year of the deductible and the possibility of extending the deductible for an additional year) give rise to immediate recognition in income (see impact disclosed in Note 6.1).

## Specific case of loans restructured due to the financial position of the debtor

"Restructured" loans correspond to loans with modified terms under which Natixis grants a concession to borrowers facing or likely to face financial difficulties. They are a combination of a concession granted by Natixis and financial difficulties experienced by the borrower.

The modified terms of restructured loans must put the borrower in a more favorable situation (e.g. suspension of interest or principal payment, extension of term, etc.) and are confirmed by the use of amendments that modify the terms of an existing contract or by the full or partial refinancing of an existing loan.

Financial difficulties are determined by observing a number of criteria such as amounts past due for more than 30 days or an at-risk rating. The implementation of "restructuring" does not necessarily mean the counterparty concerned by the restructuring is to be classified in the Basel defaults category. The default classification of the counterparty depends on the result of the viability test carried out during the restructuring of the counterparty.

In the context of the COVID-19 crisis, Natixis was required to grant concessions in various forms (temporary suspension of maturities, rescheduling, etc.) to some of its clients, in order to help them overcome the temporary cash flow difficulties caused by the crisis. A case-by-case analysis was carried out in order to determine whether the financial difficulties encountered by the client were purely fleeting and of the moment, and whether the resulting restructuring would enable the counterparty to get through the crisis without jeopardizing its ability to honor its contractual agreements at maturity. The classification of these outstandings as "loans restructured due to the financial position of the debtor" is carried out in accordance with the aforementioned general principles. Outstandings are disclosed in Note 7.6.2.

Furthermore, it is noted that Natixis did not grant any "en masse" (or "general") moratoria, meaning moratoria offered on a wide scale to a set of clients with no specific conditions.

For loans restructured by amending the terms of the existing contract, with no derecognition of the initial asset, a discount/premium must be recorded, corresponding to the difference between:

- the present value of the contractual cash flows initially expected; and
- the present value of the revised contractual cash flows discounted at the original effective interest rate.

This discount/premium is recorded in the income statement against the adjustment to the amortized cost of the balance sheet. It is then written back to net interest income in the income statement over the remaining life of the loan.

If the discount/premium is not material, the effective interest rate of the restructured loan is changed and no discount is recognized.

The restructured loan is reclassified as performing based on expert opinion when no uncertainty remains as to the borrower's capacity to honor the commitment.

A loan is no longer considered as restructured once the following conditions are met:

- a period of two years has passed since the date of the restructuring;
- the loan is recognized as a performing loan at the reporting date;
- no loan is past due by more than 30 days;
- regular and material repayments (principal and interest) have been made over a period of at least one year.

For restructured loans either fully or partially converted into a substantially different asset (such as an equity instrument or an instrument changing from fixed rate to variable rate and vice versa) or that have given rise to a change of counterparty:

- the new instruments are booked at fair value;
- the difference between the carrying amount of the derecognized loan and the fair value of the assets received in exchange is recorded in income under the cost of risk;
- any provision previously recorded on the loan is adjusted and fully reversed if the loan is fully converted into a new asset.

# 5.1.4 Financial assets at fair value through other recyclable and non-recyclable comprehensive income

Financial assets recognized at fair value through other comprehensive income mainly correspond to debt instruments: government securities and bonds.

A debt instrument is valued at fair value through shareholders' equity only if it meets the following two conditions:

- the asset is held in a hold to collect and sell model with the objective of both collecting contractual cash flows and selling financial assets; and
- the contractual terms of the financial asset give rise to cash flows that are solely payments of principal and interest on the outstanding amount due, on specific dates. In this case, the asset is considered basic and its cash flows are categorized as SPPI.

Debt instruments at fair value through shareholders' equity are initially recognized at their market value, including any transaction costs.

At the reporting date, they are measured at fair value by applying the market price to listed securities, and changes in fair value are recorded under "Gains and losses recorded directly in recyclable other comprehensive income".

Interest accrued or received on debt instruments is recorded in income under "Interest and similar income" using the effective interest rate method. In case of sale, changes in the fair value of debt instruments are transferred to income under "Gains and losses on financial assets at fair value through other comprehensive income".

#### Specific case of equity instruments

Equity instruments may be measured at fair value through other comprehensive income under an irrevocable option. This irrevocable option applies on a case-by-case basis and only to equity instruments not held for trading purposes.

At the reporting date, they are measured at fair value and changes in fair value are recorded under "Gains and losses recorded directly in non-recyclable other comprehensive income".

Realized and unrealized gains or losses continue to be recognized in shareholders' equity and are never recognized in income, except for dividends which impact income. Income from the disposal of equity instruments is transferred to "Consolidated reserves". No impairment is recorded on equity instruments measured at fair value through other comprehensive income.

## 5.1.5 Financial assets at fair value through profit or loss

Financial assets recorded in the fair value through profit or loss category correspond to:

- financial assets held for trading: these are debt and equity instruments acquired or originated by Natixis principally to be sold in the near term and those forming part of a portfolio of financial instruments that are managed together and for which there is evidence of a recent actual pattern of short-term profit-taking. Guarantee deposits and the corresponding margin calls relating to securities sold under repurchase agreements and derivatives transactions recorded under liabilities in the balance sheet are also included in this item;
- <u>financial assets under the fair value option</u>: these are SPPI instruments not held for trading. They are designated at fair value through profit or loss on initial recognition under IFRS 9 only if this option reduces a measurement inconsistency with a related financial asset/liability in income;
- financial assets at fair value through profit or loss because of their characteristics: these are debt instruments that do not meet the SPPI criteria (see Note 5.1.2), for example mutual fund units, which are considered debt instruments without SPPI characteristics under IFRS 9. NB: Non-SPPI debt instruments held for trading are presented with assets held for trading.

Non-consolidated investments in associates for which the irrevocable option of measurement at fair value through non-recyclable other comprehensive income has not been adopted are also classified in this category (see Note 7.1.1).



Financial assets at fair value through profit or loss are measured on initial recognition at market value, with transaction costs recognized in the income statement.

The market value is reviewed at each subsequent reporting date in line with the principles outlined in Note 5.6 "Fair value of financial instruments". Changes in value, including coupons, are recorded under "Net gains or losses on financial instruments at fair value through profit or loss" in the consolidated income statement, with the exception of interest accrued and due on non-SPPI financial assets, which is recorded under "Interest income".

## 5.1.6 Recognition date for securities transactions

Securities bought or sold are respectively recognized or derecognized on the settlement date, regardless of their accounting category.

Reverse transactions are also recognized on the settlement date. For repurchase and reverse repurchase transactions, a financing commitment respectively received or given is recognized between the transaction date and the settlement date when these transactions are recognized in "Liabilities" and "Loans and receivables" respectively.

When repurchase and reverse repurchase transactions are recognized in "Assets and liabilities at fair value through profit or loss", the repurchase commitment is recognized as a forward interest rate derivative.

#### 5.2 Leases

These are leases in which Natixis is the lessee.

Leases taken out by Natixis are recognized on the balance sheet under "right-of-use" on the asset side and under "financial liabilities" on the liabilities side in respect of rents and other payments made over the duration of the lease, unless the lease term is 12 months or less or the underlying asset has a low value, as provided for under IFRS 16.

#### Lease term

The use of rights is amortized on a straight-line basis and financial liabilities are amortized on an actuarial basis over the term of the lease. In accordance with IFRS 16, the lease term corresponds to the non-cancellable lease period plus any periods covered by termination options that the lessee is reasonably certain not to exercise. In general, the term is nine years for "3/6/9" real estate leases under French law. For contracts subject to tacit extension, the lease term is determined, firstly, on the basis of the establishment's judgment in view of its real estate strategy, and secondly, in the absence of ad hoc information, by limiting the duration on the basis of the timeframe set by Natixis' Medium-Term Plan (MTP), namely three years.

Outside France, and particularly in English-speaking countries (e.g. Natixis' US subsidiaries), the term of real estate leases may range from 10 to 15 years. It is stipulated that a lease is no longer enforceable when the lessee and the lessor each has the right to terminate the lease without permission from the other party with no more than an insignificant penalty.

Natixis assesses whether it is reasonably certain to exercise an option by considering all relevant facts and circumstances that create an economic incentive for it to exercise, or not to exercise, the option, such as:

 contractual terms and conditions for the optional periods compared with market rates (amount of payments for the lease including payments resulting from termination penalties and residual value guarantees);

- significant leasehold improvements undertaken;
- costs relating to the termination of the lease (negotiation costs, relocation costs, costs of identifying another underlying asset suitable for the lessee's needs, costs associated with returning the underlying asset in a contractually specified condition, etc.);
- the importance of the underlying asset for Natixis' operations considering whether it is a specialized asset, or its location;
- its past practice of renewing leases of similar assets, but also its strategy regarding the future use of the assets.

#### Measurement of lease liabilities

At the lease commencement date, payments taken into account to determine lease liabilities include payments for the right to use the underlying asset during the lease term that are not paid at the commencement date, i.e.:

- fixed payments (including in-substance fixed payments), less any lease incentives receivable. In-substance fixed lease payments are payments that may, in form, contain variability but that, in substance, are unavoidable;
- variable lease payments that depend on an index or a rate, initially measured using the index or rate as at the commencement date; and
- where applicable, any amounts expected to be payable by Natixis to the lessor under residual value guarantees, purchase options or payments of penalties for terminating the lease.

Payments taken into account to determine lease liabilities exclude value added tax and housing tax, which fall under the scope of interpretation of IFRIC 21 "Levies", as well as property tax and insurance premiums charged (where applicable) by the lessor, which constitute variable lease payments (where the amounts reimbursed are not contractually predetermined).

In accordance with IFRS 16, lease payments are discounted at the interest rate implicit in the lease, i.e. the lessee's incremental borrowing rate, which is the rate of interest that a lessee would have to pay to borrow over a similar term, and with a similar security, the funds necessary to obtain an asset of a similar value to the right-of-use asset in a similar economic environment. Natixis applies the marginal rate to its lease payments. This marginal rate depends on the contract term and currency. It also takes into account Natixis' credit spread and the entities being refinanced by Natixis.

Lease liabilities are booked under "Accrual accounts and other liabilities" in the consolidated balance sheet. The interest expense relating to the financial liability is recognized under "Interest and similar expenses".

#### Recognition of a right-of-use asset

At the inception of the lease, the right-of-use asset is recognized at a value equal to the lease liability amount at that date, adjusting for payments made to the lessor prior to or on that date and not therefore included in the measurement of the lease liability, less any lease incentives received. Where applicable, this amount is adjusted to take into account the initial direct costs incurred by the lessee and an estimate of the costs of dismantling and refitting, to the extent that the terms and conditions of the lease so require, in which case an outflow is likely and can be estimated to a sufficient degree of reliability.

Right-of-use assets are recognized under "Property, plant and equipment" in the consolidated balance sheet, within the same line item as assets of the same nature and which are wholly owned.

The right-of-use amortization expense is recorded in the income statement under "Depreciation, amortization and impairment of property, plant and equipment and intangible assets".

The value of rights of use may be subsequently adjusted in the event the lease is amended or the lease term re-estimated, and to factor in any contractual rent changes stemming from the application of an index or rate.

5.3 Impairment of assets at amortized cost and at fair value through shareholders' equity and provisions for financing and guarantee commitments

#### General principles

Debt instruments classified as financial assets at amortized cost or at fair value through other comprehensive income, loan commitments and financial guarantee contracts that are not recognized at fair value through profit or loss, as well as lease receivables, are impaired or covered by a provision for expected credit losses (ECL) as of the date of initial recognition.

These financial assets will be divided into three categories depending on the increase in credit risk observed since their initial recognition. An impairment charge shall be recorded on outstanding amounts in each category, as follows:

#### Stage 1 (or S1)

These are performing loans for which credit risk has not increased materially since initial recognition. Impairment or provision for credit risk on these loans is recorded in the amount of 12-month expected credit losses. Interest income on these loans is recognized in profit or loss using the effective interest rate method applied to the gross carrying amount of the instrument before impairment.

#### Stage 2 (or S2)

Performing loans for which credit risk has increased materially since initial recognition are transferred to Stage 2. The impairment or the provision for credit risk is determined on the basis of the instrument's expected credit losses at maturity (lifetime ECL). Interest income on these outstandings is recognized in income using the effective interest rate method applied to the gross carrying amount of the instrument before impairment.

#### Stage 3 (or S3)

Loans that are "impaired" as defined by IFRS 9 are classified in Stage 3. These are loans for which there is objective evidence of impairment loss due to an event that represents a counterparty risk occurring after the initial recognition of the instrument in question. The new definition of default, defined by the guidelines of the European Banking Authority (EBA) on the application of the definition of default under Article 178 of Regulation (EU) No. 575/2013 applicable from January 1, 2021, and the provisions of Regulation (EU) No. 2018/1845 of the European Central Bank relating to the threshold for assessing the importance of arrears on credit obligations, applicable no later than December 31, 2020, strengthened the consistency of practices of European credit institutions in identifying defaults. The definition of defaulted outstandings is thus clarified by the introduction of a relative threshold and an absolute threshold, to be applied to payment arrears to identify situations of default, the clarification of the criteria for returning to healthy outstandings with the imposition of a probationary period and the introduction of explicit criteria for classifying restructured loans in default (see *Note 5.1.3*). Natixis applies these new provisions for the identification of defaulted outstandings from October 22, 2020.

The internal parameters used to calculate expected credit losses will be monitored as part of dedicated backtesting exercises and as a sufficient history of defaults is built up according to this new definition. However, Natixis' exposures are to portfolios deemed to have a low number of defaults (Sovereign, Financial Institutions, Large Corporate and Specialized Financing), and estimates of the impact on the risk parameters induced by the application of the new provisions relating to outstandings in default have not resulted in a significant change in Natixis' consolidated financial statements.

The carrying amount of a financial asset is reduced when Natixis no longer has a reasonable expectation of recovery of all or part of the contractual cash flows remaining on this asset. This is a derecognition (total or partial) of the financial asset, which may take place prior to the completion of legal proceedings against the borrower.

The analysis was conducted individually, each situation being specific. Beyond the factors that clearly prove that all or part of the receivable will not be recovered (e.g. cessation of recovery actions, receipt of the certificate of non-recoverability), groups of indicators may also be taken into account, these assessments include entry into liquidation, the disappearance or insufficiency of residual assets and/or the absence of collateral.

When, in view of the status of the case, it is reasonably certain that all or part of the receivable will not be recovered, the amount to be written off is determined on the basis of the most objective possible external and internal factors.

The impairment or provision for credit risk is calculated according to the losses expected over the instrument's residual lifetime (expected losses at maturity) based on the recoverable value of the receivable, i.e. the present value of the estimated recoverable future cash flows after taking the impact of any collateral into account. Interest income is recognized in income based on the effective interest method rate applied to the net carrying amount of the asset after impairment.

In addition, the standard makes a distinction between purchased or originated credit-impaired (POCI) assets, which correspond to financial assets purchased or created and already impaired for credit risk at their initial recognition and for which the entity does not expect to recover all of the contractual cash flows at the date of initial recognition. POCI are impaired based on lifetime expected losses at the reporting date immediately following initial recognition.

For debt instruments recognized on the asset side of the balance sheet at amortized cost, impairments are recorded against the line on which the asset was initially shown in the balance sheet at its net value (irrespective of whether the asset is S1, S2, S3 or POCI). Impairment charges and reversals are recorded in the income statement under "Cost of risk".

For debt instruments recognized on the asset side of the balance sheet against recyclable other comprehensive income, impairments are carried on the liability side of the balance sheet in recyclable other comprehensive income, with a corresponding entry on the income statement under "Cost of risk" (irrespective of whether the asset is S1, S2, S3 or POCI).

For loan and financial guarantee commitments, provisions are recorded on the liability side of the balance sheet under "Provisions" (irrespective of whether the commitment is S1, S2, S3 or POCI). Changes in provisions are recognized in the income statement under "Cost of risk".

## Principles of recognition of impairment losses and provisions

#### Credit risk deterioration criteria

The principles for measuring the increase in credit risk and expected credit losses applicable to most of the Natixis' exposures are described below.

The significant increase in credit risk is valued on an individual basis by taking into account all reasonable and justifiable information and by comparing the default risk on the financial instrument at the closing date with the default risk on the financial instrument at the date of its initial recognition. Measuring an increase in the risk should, in most cases, lead to a downgrade to Stage 2 before the transaction is individually impaired (Stage 3).

More specifically, the change in credit risk is measured on the basis of the following criteria:

- for Large Corporates, Banks and Sovereigns loan books: an increase in credit risk is measured based on a combination of quantitative and qualitative criteria. The quantitative criterion is based on the change in rating since initial recognition. The additional qualitative criteria make it possible to classify as Stage 2 all contracts, whether 30 days past due, or recorded as assets on a non-S3 Watch List, i.e. undergoing financial hardship (forbearance). Additional criteria based on the sector rating and level of country risk;
- Individual Client, Professional Client, SME, Public Sector and Social Housing loan books: an increase in credit risk is measured based on a combination of quantitative and qualitative criteria. The quantitative criterion is based on the measurement of the change in 12-month probability of default (measured as a cycle average) since initial recognition. The additional qualitative criteria make it possible to classify as Stage 2 all contracts, whether more than 30 days past due, or recorded as assets on a non-S3 Watch List, i.e. in a situation of redevelopment whilst undergoing financial hardship (forbearance).

For the portfolios of Large Corporates, Banks and Sovereigns, which represent the largest portion of exposures, the quantitative criterion is based on the level of change in the rating since initial recognition. The deterioration thresholds for the Large Corporates and Banks portfolios are as follows:

Rating at origin	Significant deterioration
1 to 7 (AAA to A-)	3 notches
8 to 10 (BBB+ to BBB-)	2 notches
11 to 21 (BB+ to C)	1 notch

For Sovereigns, the deterioration thresholds on the eight-point rating scale are as follows:

Rating at origin	Significant deterioration
1	6 notches
2	5 notches
3	4 notches
4	3 notches
5	2 notches
6	1 notch
7	S2 directly (unless new contract originated)
8	S2 directly (unless new contract originated)

For the portfolios of individuals, professionals and small and medium-sized companies, the quantitative criterion is based on the measurement of the change in the probability of default at one year (cycle average) since the initial recognition.

The significant increase in credit risk is calculated on the basis of the following condition:

 $PD_(t_calcul)^{12} months) > \Delta + \mu \times PD_(t_octroi)^{12} months)$ 

The multiplicative ( $\mu$ ) and additive ( $\Delta$ ) criteria for the various portfolios are detailed below (transition to S2 if PD \_ (to date)>  $\mu$  × PD \_ (at grant)+ $\Delta$ ):

Portfolio	MU	Delta
SMEs	2	0.005
Professionals	1	0.06
Retail	1	0.03

For Specialized Financing: the criteria applied vary according to the characteristics of the exposures and the related rating mechanism. Exposures rated under the calculation engine dedicated to large exposures are treated in the same way as Large Corporates; other exposures are treated like Small and Medium Enterprises.

For all of these loan books, the ratings on which the measurement of the increase in risk is based are any available ratings produced by internal systems, as well as external ratings, particularly when an internal rating is not available.

In accordance with IFRS 9, the recognition of guarantees and sureties does not affect the assessment of the significant increase in credit risk: this is based on changes in the credit risk of the debtor, without taking into account guarantees.

In addition, a sectoral adjustment of the probabilities of default is made. This approach makes it possible to account for sector-specific aspects when assessing credit risk while strengthening the discrimination related to counterparty rating.

It should be noted that the granting or extension of a SGL or granting an individual moratorium in the context of the health crisis are not, in themselves, criteria for the deterioration of the risk resulting in a transition to Stage 2 or 3. For all of these loan books, the ratings on which the measurement of the increase in risk is based are any available ratings produced by internal systems, as well as external ratings, particularly when an internal rating is not available.

If there is no rating on the date the loan is granted or on the reporting date, it is automatically categorized as Stage 2.

The standard provides that the credit risk of a financial instrument has not increased materially since its initial recognition if this risk is considered to be low at the closing date. This provision is applied to certain investment grade debt securities managed under Natixis' liquidity reserve, as defined by Basel 3 regulations. "Investment grade" status refers to securities with a rating of BBB- or higher and equivalent at Standard and Poor's, Moody's or Fitch.

If the downgrading since the start is no longer recorded, the impairment is recognized in losses expected within 12 months.

Financial assets where there is objective evidence of impairment loss due to an event which represents a known counterparty risk and which occurs after their initial recognition are considered as being classified as Stage 3. Asset identification criteria are similar to those under IAS 39 and are aligned with the concept of default in prudential terms.

Accordingly, loans and receivables are categorized as Stage 3 if both of the following conditions are met:

- there are objective indications of impairment: these are "trigger events" or "loss events" that characterize a counterparty risk and occur after the initial recognition of the loans concerned. On an individual basis, probable credit risk arises from default events defined in Article 178 of Regulation (EU) No. 575/2013 dated June 26, 2013 relating to prudential requirements applicable to credit institutions. Objective evidence of impairment includes any payments exceeding the relative and absolute thresholds by €500 or 1% of gross exposure, that are past due by at least 90 consecutive days, or regardless of whether any payment has been missed, the observation of financial hardship experienced by the counterparty leading to the expectation that some or all of the amounts owed may not be recovered or to the initiation of legal proceedings. Restructured loans are classified as defaulted when the loss is greater than 1% of the difference between the net present value before restructuring and the net present value after restructuring:
- these events are liable to lead to the recognition of incurred losses, that is, expected losses for which the probability of occurrence has become certain.

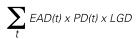
Debt instruments such as bonds or securitized transactions (ABS, CMBS, RMBS, cash CDOs) are considered impaired and are classified as Stage 3 when there is a known counterparty risk. The Group uses the same impairment indicators for debt securities classified at Stage 3 as those used for individually assessing the impairment risk on loans and receivables.

For perpetual deeply subordinated notes that meet the definition of financial liabilities within the meaning of IAS 32, particular attention is also paid if, under certain conditions, the issuer may be unable to pay the coupon or extend the issue beyond the scheduled redemption date.

#### Provision recording method

## Calculating expected losses on Stage 1 or Stage 2 assets

Expected credit losses on Stage 1 or Stage 2 assets are calculated using the following formula:



which is the sum, discounted for each projection year, of the product of the EAD, PD and LGD parameters:

- EAD(t) (Exposure At Default): the amount of loss that the institution may be exposed to on the loan in question during year t, including accelerated amortization and credit conversion factors where necessary;
- PD(t) (Probability of Default): the probability that the counterparty will default during year t;
- LGD (Loss Given Default): the amount of unrecovered contractual cash flows after the recovery phase in the event that the counterparty defaults on the loan in question.

Natixis draws on existing concepts and mechanisms to define these inputs, and in particular on internal models developed to calculate regulatory capital requirements (capital adequacy ratios) and on projection models similar to those used in the stress test mechanism. Certain adjustments are made to comply with the specifics of IFRS 9:

- IFRS 9 parameters therefore aim to provide an accurate estimate of losses for accounting provision purposes, whereas prudential parameters are more cautious for regulatory framework purposes. Several safety buffers included in the prudential parameters are therefore restated, such as the PD and LGD downturn add-on, regulatory floors and internal costs;
- the IFRS 9 parameters used to calculate provisions on loans classified as Stage 2 must enable lifetime expected credit losses to be calculated, whereas prudential parameters are defined for the purposes of defining 12-month default rates. 12-month parameters are thus projected over longer timescales;
- IFRS 9 parameters must be forward-looking and take into account the expected economic environment over the projection period, whereas prudential parameters correspond to the cycle's average estimates (for PD) or bottom-of-the-cycle estimates (for LGD and the flows expected over the lifetime of the instrument). The PD and LGD prudential parameters are therefore also adjusted based on the expected economic environment.

As indicated above, a sector adjustment on the PD is calculated based on the assessment of the rating of the economic sectors over 6-12 month forecasts.

The average sector-weighted forward-looking PD, produced from the transition matrices, is compared and adjusted to converge toward the equivalent PD in anticipation of the sector's rating.

Parameters are adjusted to economic conditions by defining three economic scenarios developed over a three-year period. For the purpose of consistency with financial management processes, the central scenario corresponds to the budget scenario of the strategic plan. Two variants – an optimistic view and a pessimistic view – are also developed around this scenario based on observations of macro-economic parameters.

The best case and worst case economic scenarios aim to represent the uncertainty surrounding the estimated economic variables in the central scenario.

The variables defined in each of these scenarios mean that PD and LGD parameters can be altered and an expected credit loss can be calculated for each economic scenario.

Parameters for periods longer than three years are projected on the principle of a gradual return to their long-term average. For consistency, the models used to alter the PD and LGD parameters are based on those developed in the stress test mechanism. These economic scenarios are associated with probabilities of occurrence, ultimately making it possible to calculate an average probable loss used as the IFRS 9 impairment amount.

The method for determining probabilities of occurrence is based on an analysis of the market economic consensus and a measurement of the distance between the Group's economic scenarios and this market consensus. This means that the closer an economic scenario is to the consensus, the higher its probability of occurrence.

All three scenarios are defined using the same organization structure and governance as for the budget process, with an annual review based on proposals from the Economic Research Department. In 2022, the scenarios were updated several times. The scenarios used at December 31, 2022 were updated and validated by the Group's bodies in October 2022; they accentuate the deterioration of parameters and are almost in line with the consensus forecast for November.

During the 2022 fiscal year, a change was made to the methods used to determine and apply weightings. It consists of determining weightings taking into account the specific geographical features and positioning of a geographical area in the macro-economic environment in relation to the defined scenarios. Separate weightings were established for three geographical areas: France, Europe excluding France, and the United States. The weightings used for the calculations relating to exposures not belonging to the above geographical areas are those used for the United States area, as GDP in these areas are more closely correlated with the United States. It should be noted that these geographical areas represent outstandings for which the share of EAD is less than 10% of Natixis' EAD, an additional criterion beyond which a specific weighting must be defined.

The parameters thus defined are used to assess the credit losses of all rated exposures.

However, certain entities whose own fund requirements are calculated using the standardized method and whose exposures are not integrated into a ratings system have implemented a methodology for calculating provisions on performing loans based on historical loss rates calibrated specifically by the entity.

The mechanism for validating IFRS 9 parameters is fully integrated in the validation mechanism for existing models within Natixis and Groupe BPCE. As such, model validation undergoes a review process by an independent internal model validation unit.

## Calculating expected credit losses on Stage 3 assets

Impairments for expected credit losses on Stage 3 financial assets are determined as the difference between the amortized cost and the recoverable value of the receivable, i.e. the present value of estimated recoverable future cash flows, whether these cash flows come from the counterparty's activity or from the potential execution of guarantees. For short-term assets (maturity of less than one year), there is no discounting of future cash flows. Impairment is determined globally, without distinguishing between interest and principal. Expected credit losses arising from Stage 3 financing or guarantee commitments are taken into account through provisions recognized on the liability side of the balance sheet. Specific impairment is calculated for each receivable on the basis of the maturity schedules determined based on historical recoveries for each category of receivable.

For the purposes of measuring expected credit losses, pledged assets and other credit enhancements that form an integral part of the contractual conditions of the instrument and that the entity does not recognize separately are taken into account in the estimate of expected cash flow shortfalls.

#### 5.4 Derivative financial instruments and hedge accounting

Derivative financial instruments are recognized at fair value on the balance sheet, regardless of whether they are held for trading or hedging purposes.

## 5.4.1 Derivative financial instruments held for trading purposes

Derivatives held for trading purposes are recorded in the balance sheet under "Financial assets at fair value through profit or loss" when their market value is positive, "Financial liabilities at fair value through profit or loss" when it is negative.

After initial recognition, changes in fair value are recorded in the income statement under "Net gains or losses on financial instruments at fair value through profit or loss". The interest accrued on such instruments is also included on this line.

## Special case of embedded derivatives for financial liabilities

An embedded derivative is a component of a host contract which causes some or all of the cash flows of that contract to change in response to changes in an underlying (interest rate, share price, exchange rate or other index).

When the hybrid instrument (host contract and derivative) is not measured at fair value through profit or loss, the embedded derivative is separated from the host contract if it meets the criteria for definition as a derivative and its economic characteristics and associated risks are not closely related to those of the host contract.

Derivatives separated from host contracts in this way are included in assets and liabilities at fair value through profit or loss.

#### 5.4.2 Hedging instruments

In line with the option offered by IFRS 9, Natixis has chosen to continue applying IAS 39 to account for its hedging transactions.

IAS 39 recognizes three types of hedging relationship: cash flow hedges, fair value hedges and hedges of net investments in foreign operations.

Derivatives may only be designated as hedges if they meet the criteria set out in IAS 39 at inception and throughout the term of the hedge. These criteria include formal documentation that the hedging relationship between the derivatives and the hedged items is both prospectively and retrospectively effective. Hedging relationships are presumed to be effective when, retrospectively, changes in the value of the hedging instrument offset changes in the value of the hedged item within a range of 80-125%.

#### Cash flow hedging

Cash flow hedging is used to hedge future cash flows from an existing or highly probable future transaction.

#### Hedging of variable-rate borrowings and issues

Natixis uses interest rate swaps borrowing at fixed rates to fix future costs of interbank borrowings and public/private issues.

#### Hedging of variable-rate loans

Natixis uses plain vanilla interest rate swaps lending at fixed rates to fix future variable-rate borrowing costs.

#### Overall hedging of interest rate risk

Cash flow hedges are mainly used to hedge Natixis' overall interest rate risk.

The documentation for these structural hedges is based on future variable cash management schedules for all variable-rate transactions.

Prospective hedge effectiveness tests involve establishing (by index and currency): cumulative variable-rate borrowings and fixed-rate borrower swaps by maturity bracket, cumulative variable-rate loans and fixed-rate lender swaps, by maturity bracket.

Hedging is demonstrated if, for each maturity, the nominal amount of the items to be hedged is greater than the notional amount of the hedging derivatives.

Retrospective hedge effectiveness tests are used to verify whether the hedge was effective at different reporting dates. At each such date, changes in the fair value of hedging instruments (excluding accrued interest) are compared with changes in the fair value of the hypothetical derivative instruments hedged (synthetic instruments representative of hedged assets or liabilities and management intentions). Changes in the fair value of hedging instruments must offset changes in the fair value of hedged items within a range of 80-125%. Outside these limits, the hedge would no longer qualify.

#### Accounting for cash flow hedges

The effective portion of the gain or loss on the hedge is recognized directly in shareholders' equity, while the ineffective portion is taken to income statement at each reporting date under "Net gains or losses on financial instruments at fair value through profit or loss". No specific entries are made for hedged items (other than those that would be made if they were not hedged).

When a hedging relationship is interrupted, in particular when the efficiency ratio is outside the limits [80%; 125%], the accounting treatment then consists of reclassifying the derivative under "Financial instruments at fair value through profit or loss" and reversing through profit or loss, as and when the hedged transaction has its effects in profit or loss, the amount of the efficiency accumulated in respect of previous hedging periods in shareholders' equity that can be recycled under "Gains and losses recorded directly in equity".

#### Fair value hedging

Fair value hedging is intended to hedge the exposure to changes in fair value of a recognized asset or liability or an unrecognized firm commitment.

#### Overall hedging of interest rate risk

The subsidiary Natixis Financial Products LLC documents overall hedging of its interest rate risk in accordance with fair value hedging rules. To account for these transactions, the subsidiary applies the carve-out provisions of IAS 39 as adopted by the European Union. The accounting treatment of derivative financial instruments designated for accounting purposes as structural fair value hedges is similar to that applied to fair value hedging derivatives. Changes in the fair value of portfolios of hedged instruments are reported on a specific line of the balance sheet ("Revaluation adjustments on portfolios hedged against interest rate risk"), with a corresponding entry in the income statement.

#### Hedging of fixed-rate loans and borrowings

Natixis uses plain vanilla interest rate swaps lending at fixed rates to protect itself against the impact of unfavorable changes in interest rates on its fixed-rate borrowings and issues. Plain vanilla swaps borrowing at fixed rates are used to protect it from the impact of unfavorable changes in interest rates on its fixed-rate loans and securities.

#### Documentation of fair value hedges

Prospective hedge effectiveness tests involve verifying that the financial characteristics of the hedged item and the hedging instrument are virtually identical: value date, maturity date, notional amount, fixed rate, and payment frequency.

Retrospective hedge effectiveness tests are used to verify whether the hedge was effective at different reporting dates.

At each such date, changes in the fair value of hedging instruments (excluding accrued interest) are compared with changes in the fair value of the hypothetical assets and liabilities hedged (synthetic instruments representative of hedged assets or liabilities). Changes in the fair value of hedging instruments must offset changes in the fair value of hedged items within a range of 80-125%.

Outside these limits, the hedge no longer qualifies for hedge accounting under IFRS.

#### Accounting for fair value hedges

Changes in the fair value of the derivatives are recognized as income for both the effective and ineffective portions.

Symmetrically, changes in the fair value of the hedged items are recognized as income.

Accordingly, only the ineffective portion of the hedge affects the income statement.

Changes in the fair value of hedging derivatives excluding accrued interest are recorded in income under "Net gains or losses on financial instruments at fair value through profit or loss". Accrued interest relating to these instruments is recorded under "Interest and similar income" or "Interest and similar expenses".

When a hedging relationship is discontinued, the hedging instrument is reclassified in "Financial instruments at fair value through profit or loss", while the unrealized gain or loss on the hedged item is fixed at its amount on the date the hedge is discontinued and recorded in income through to maturity.

## Hedging of a net investment in a foreign operation

Net investment hedges are used to hedge the exchange risk arising on net foreign currency investments (consolidated subsidiary or investment). They are accounted for in the same way as cash flow hedges. The effective portion of changes in the fair value of hedging instruments (monetary derivative or liability denominated in foreign currency) is recognized in shareholders' equity. These changes in fair value are offset against the translation adjustments recognized when the entity was consolidated (see Note 2.9). The ineffective portion of changes in fair value is recognized in the income statement. Unrealized gains and losses recorded directly in equity are transferred to income when all or part of the net investment is sold.

#### 5.4.3 Internal contracts

Many internal contracts involving derivatives used in hedge accounting exist between Natixis and its subsidiaries. To ensure that the transactions meet the hedge accounting criteria for consolidation purposes, Natixis regularly verifies that they have been correctly hedged on the market.

#### 5.4.4 Credit derivatives

Credit derivatives used by Natixis are not considered as financial guarantees but as derivatives falling within the scope of IAS 39. They are classified as assets or liabilities at fair value through profit or loss.

## 5.5 Transactions in foreign currencies

The method used to account for assets and liabilities relating to foreign currency transactions entered into by Natixis depends upon whether the asset or liability in question is classified as a monetary or a non-monetary item.

Monetary assets and liabilities denominated in foreign currencies are translated into the functional currency at the spot rate prevailing at the reporting date. Exchange differences resulting from this conversion are recognized in profit or loss. There are two exceptions to this rule:

- only the portion of the foreign exchange gains and losses calculated based on the amortized cost of financial assets at fair value through other comprehensive income is recognized in income, the remainder being recognized in "Gains and losses recorded directly in equity";
- foreign exchange gains and losses from monetary items designated as cash flow hedges or part of a net investment in a foreign entity are recognized in "Gains and losses recorded directly in equity".

Non-monetary items denominated in foreign currencies and measured at historical cost are translated at the exchange rate on the transaction date (or the date of reclassification in shareholders' equity for undated deeply subordinated notes issued: see Note 11.3.1).

Non-monetary items denominated in foreign currencies and measured at fair value are translated at the prevailing exchange rate at the end of the closing date. Gains or losses on a non-monetary item (e.g. equity instruments) denominated in a foreign currency are recognized as income if the asset is classified as "Financial assets at fair value through profit or loss" and in equity if the asset is classified as "Financial assets at fair value through other comprehensive income", unless the financial asset is designated as a hedged item in a fair value hedge, in which case foreign exchange gains and losses are recorded in income.

## 5.6 Fair value of financial instruments

#### General principles

The fair value of an instrument (asset or liability) is the price that would be received to sell an asset or paid to transfer a liability in a standard arm's length transaction between market participants at the measurement date.

Fair value is therefore based on the exit price.

The fair value of an instrument on initial recognition is normally the transaction price, i.e. the price paid to acquire the asset or received to assume the liability.

In subsequent measurements, the estimated fair value of assets and liabilities must be based primarily on observable market data, while ensuring that all inputs used in the fair value calculation are consistent with the price that market participants would use in a transaction.

In this case, fair value consists of a mid-market price and additional valuation adjustments determined according to the instruments in question and the associated risks.

The mid-market price is obtained based on:

- the quoted price if the instrument is quoted on an active market. A financial instrument is regarded as quoted on an active market if quoted prices are readily and regularly available from an exchange, dealer, broker, industry group, pricing service or regulatory agency, and those prices represent actual and regularly occurring transactions on an arm's length basis on the main market or, failing that, the most advantageous market;
- If the market for a financial instrument is not active, fair value is established using valuation techniques. The techniques used must maximize the use of relevant observable entry data and minimize the use of non-observable entry data. They may refer to observable data from recent transactions, the fair value of similar instruments, discounted cash flow analysis and option pricing models, proprietary models in the case of hybrid instruments or non-observable data when no pricing or market data are available.

Additional valuation adjustments incorporate factors related to valuation uncertainties, such as market and credit risk premiums in order to account for the costs resulting from an exit transaction on the main market.

The main additional Funding Value Adjustments are as follows:

#### Bid/ask adjustment – Liquidity risk

This adjustment is the difference between the bid price and the ask price corresponding with the selling costs. It reflects the remuneration requested by a market player in respect of the risk of acquiring a position or of selling at a price proposed by another market player.

#### Model uncertainty adjustment

This adjustment takes into account the imperfections of the valuation techniques used – in particular, the risk factors that are not considered, even when observable market inputs are available. This is the case where risks inherent to various instruments differ from those considered by the observable inputs used in valuation.

#### Input uncertainty adjustment

Observing certain prices or inputs used in valuation techniques may be difficult or the price or input may be too regularly unavailable to determine the selling price. Under these circumstances, an adjustment may be necessary to reflect the probability of different values being used for the same inputs when evaluating the fair value of the financial instrument adopted by the market participants.

#### Credit Valuation Adjustment (CVA)

This adjustment applies to valuations that do not account for the counterparty's credit quality. It corresponds to the expected loss related to the risk of default by a counterparty and aims to account for the fact that Natixis cannot recover all of the transactions' market value.

The method for determining the CVA is primarily based on the use of market inputs in connection with professional market practices for all counterparty segments included in this calculation. In the absence of liquid market inputs, proxies by type of counterparty, rating and geographic area are used.

#### Funding Valuation Adjustment (FVA)

The purpose of an FVA is to take into account the liquidity cost associated with non-collateralized or imperfectly collateralized OTC derivatives. It is generated by the need to refinance or finance margin calls to be paid or received in the future, associated with hedging derivatives which are collateralized. Measuring a future financing/refinancing requirement (i.e. until the maturity of the exposures), it is based on expected future exposures concerning non-collateralized derivatives and a liquidity spread curve.

#### Debit Valuation Adjustment (DVA)

The DVA is symmetrical to the CVA and represents the expected loss, from the counterparty's perspective, on liability valuations of derivative financial instruments. It reflects the impact of Natixis' credit quality on the valuation of these instruments. The adjustment is made by observing "zero-coupon" spreads on a sample of comparable entities, taking into account the liquidity of BPCE's "zero coupon" spread over the period. The financing valuation adjustment (FVA) is taken into account in the DVA calculation.

#### Identifying an active market

The following criteria are used to determine whether a market is active:

- the level of activity and trend of the market (including the level of activity on the primary market);
- the length of historical data of prices observed in similar market transactions;
- scarcity of prices recovered by a service provider;
- large bid-ask price spread;
- steep price volatility over time or between different market participants.

The valuation control procedures are presented in Section 3.2.6 "Market risks" of Chapter [3] "Risk factors, risk management and Pillar III".

Financial assets and liabilities measured and presented at fair value are categorized based on the following scale:

- level 1: market value is determined directly using prices quoted on active markets for identical assets and liabilities;
- level 2: market value is determined using valuation techniques based on significant data that may be directly or indirectly observed on the markets;

 level 3: market value is determined using unrecognized models and/or models based on non-observable market data, where they are liable to materially impact the valuation.

Financial assets and liabilities categorized according to the fair value hierarchy and a description of the key models are presented in Note 7.5.

#### 5.7 Property, plant and equipment and intangible assets (excluding goodwill)

Fixed assets recognized on the balance sheet include property, plant and equipment, intangible assets, and investment property. The rights of use in respect of leased assets (of which the main items are described in Note 5.2) are presented under fixed asset lines corresponding to similar assets owned of which Natixis has full ownership.

#### Measurement on initial recognition

When IFRS standards were first applied, property, plant and equipment were maintained at their historical cost pursuant to IFRS 1.

Property, plant and equipment are recorded at their purchase price, including directly attributable costs (transfer duties, fees, commissions and registration expenses) as well as borrowing costs when these meet the criteria for capitalization set out in IAS 23 "Borrowing costs".

Computer software developed in-house is recognized under "Intangible assets" at its direct cost of development, which includes the related hardware costs, service costs, payroll costs directly attributable to the production and preparation of the software for use, and borrowing costs when these meet the criteria for capitalization set out in IAS 23 "Borrowing Costs".

Expenses incurred during the development phase are capitalized if they meet the criteria for recognition as intangible assets set out in IAS 38: these include technical feasibility, the intention to complete the asset and use or sell it, the probability that the asset will generate future economic benefits, the availability of resources, and the ability to reliably measure the expenditure attributable to the asset's development. Costs incurred during the research phase are not capitalized but are recognized in expenses.

#### Subsequent measurement

After acquisition, fixed assets are carried at cost less any cumulative impairment, amortization and impairment losses.

#### Depreciation and amortization

As soon as they are in a condition to be used by Natixis in the manner in which they were intended, property, plant and equipment and intangible assets are depreciated or amortized over their estimated useful lives on a straight-line, declining or increasing balance basis, whichever best reflects the pattern in which the economic benefits are consumed. The residual value of the asset is deducted from its depreciable or amortizable amount when it can be measured reliably. Natixis does not believe it can reliably measure the residual value of items other than land and non-destructible buildings classified as historical monuments. They are therefore assigned a residual value of zero.

In line with IAS 16, a specific depreciation schedule is defined for each significant component of an item of property, plant and equipment which has a different useful life or is expected to consume future economic benefits differently from the item as a whole. For buildings used in the business the following components and depreciation periods have been identified:

Component	Depreciation period
Land	NA
Non-destructible buildings classified as historical monuments	NA
Walls, roofs and waterproofing	20-40 years
Foundations and framework	30-60 years
External rendering	10-20 years
Equipment and installations	10-20 years
Internal fixtures and fittings	8-15 years

Other items of property, plant and equipment are depreciated over their estimated useful lives, generally five to ten years.

When the fixed assets relate to a leased building, their depreciation period is made consistent with that of the leases.

Purchased software is amortized on a straight-line basis over its estimated useful life, which in most cases is less than five years. Internally generated software is amortized over its estimated useful life, which cannot exceed 15 years.

Other intangible assets mainly comprise client portfolio values amortized over the life of the contracts (terms generally ranging from five to ten years).

Other intangible assets consist mainly of client portfolio values amortized over the life of the contracts (terms generally ranging from five to ten years).

Depreciation periods must be reviewed annually and, where applicable, the impact of any change in estimate is recognized prospectively, in the income statement, from the date of the change.

Depreciation and amortization of fixed assets are presented under the item "Depreciation, amortization and impairment of property, plant and equipment and intangible assets" in the consolidated income statement.

#### Impairment

Assets are tested for impairment whenever there is objective evidence that they may be impaired and at least annually in the case of intangible assets with an indefinite useful life. Natixis considers whether there is any evidence of impairment at each reporting date. If any such evidence exists, the recoverable value of the individual asset is estimated wherever possible; otherwise the recoverable value of the CGU to which the asset belongs is estimated. The recoverable value is the higher of fair value less selling costs and value in use, which is the present value of future cash flows. If the recoverable value of the asset or CGU is lower than its carrying amount, an impairment loss is recognized in income under "Depreciation, amortization and impairment of property, plant and equipment and intangible assets".

Impairments may be reversed if there has been a change in the conditions that initially resulted in the impairment (for example there is no longer any objective evidence of impairment).

#### Gains or losses on disposals

Gains or losses on disposals of assets used in the business are recognized in the income statement under "Gains or losses on other assets", while gains and losses on disposals of investment property are recorded within "Income from other activities" or "Expenses from other activities".

## Scrapping or discontinuation of fixed assets under construction

The expense incurred from the scrapping of a fixed asset is booked to "Depreciation, amortization and impairment of property, plant and equipment and intangible assets" in the consolidated income statement.

The discontinuation of IT projects under development results in their derecognition. A corresponding expense is posted to "Gains or losses on property, plant and equipment and intangible assets" on the consolidated income statement.

#### 5.8 Assets held for sale and discontinued operations

A non-current asset (or group of assets) is meant to be disposed of when its carrying amount is recovered by means of a sale. This asset (or group of assets) must be immediately available for the sale, and it must be highly likely that the sale will happen within 12 months.

A sale is highly likely if:

- a plan to sell the asset (or group of assets) involving active marketing is made by management;
- a non-binding offer has been submitted by at least one potential buyer;
- it is unlikely that significant changes will be made to the plan or that it will be withdrawn.

The relevant assets are classified in the "Non-current assets held for sale" line item and cease to be amortized as soon as they are reclassified. An impairment loss is recognized if their carrying amount is higher than their fair value less selling costs. Associated liabilities are also identified on a separate line of the balance sheet.

A group held for sale may be a group of CGUs, a CGU or part of a CGU. The group may include the entity's assets and liabilities, including current assets, current liabilities and assets that are outside the scope of the measurement provisions under IFRS 5. If a non-current asset within the scope of the measurement provisions under IFRS 5 is part of a group held for sale, the measurement provisions under IFRS 5 apply to the group as a whole, which means that the group is measured at the lower of its carrying amount or its fair value net of selling costs.

When the fair value of the group of assets and liabilities is lower than their overall net carrying amount, Natixis limits the amount of impairment to non-current assets (goodwill, intangible assets and property, plant and equipment) measured in accordance with IFRS 5.

If the sale has not taken place within 12 months of classification in "Non-current assets held for sale", the asset or group of assets ceases to be classified in this category, barring special circumstances independent of Natixis' control.

The subsidiaries for which Natixis has committed to a plan to sell assets are listed in Note 2.6 "Subsidiaries held for sale".

A discontinued operation is a clearly identifiable component of an entity that either has been disposed of, or is classified as held for sale, and:

- represents a separate major line of business or geographic area of operations;
- without constituting a separate major line of business or geographic area of operations, the component is part of a single coordinated plan to dispose of a separate major line of business or geographic area of operations; or
- is a subsidiary acquired exclusively with a view to resale.

Assets and liabilities relating to discontinued operations are accounted for in the balance sheet in the same way as groups of assets held for sale. Gains or losses from these operations are presented on a separate line of the income statement and include the net income/(loss) after tax resulting from operations discontinued before disposal and from the sale or valuation of assets or groups of assets held for sale at fair value less selling costs.

## 5.9 Financial liabilities at fair value through profit or loss

These are financial liabilities held for trading (including derivatives) or classified in this category on a voluntary basis at initial recognition using the fair value option available under IFRS 9.

Cash guarantee deposits and margin calls with collateral status set up in connection with repurchase agreements and derivative transactions recognized in instruments at fair value through profit or loss are also included in financial liabilities held for trading, as they are closely linked to the activities or instruments that they cover and are an integral part of the business model of the activity to which they relate.

Securities valued under this irrevocable option fall into one of the following three categories:

- instruments that are part of a group of financial assets measured and managed at fair value: the option applies to liabilities managed and measured at fair value, provided the management follows a fair value risk management policy;
- instruments showing an accounting mismatch with a related financial asset/liability: applying the option enables the elimination of accounting mismatches stemming from the application of different valuation rules to instruments managed under a single strategy;
- hybrid instruments with one or more significant, separable embedded derivatives: an embedded derivative is the component of a financial or non-financial hybrid instrument that qualifies as a derivative. The option allows the entire instrument to be measured at fair value, and therefore avoids the need to extract, recognize or separately measure the embedded derivative.

Financial liabilities in this category are carried at fair value at the reporting date and shown in the balance sheet as "Financial liabilities at fair value through profit or loss". Changes in fair value are recognized in income for the period under "Net gains or losses on financial instruments at fair value through profit or loss", except for changes in fair value attributable to own credit risk on financial liabilities at fair value through profit or loss, as such recognition does not create or increase an accounting mismatch. Changes in value attributable to own credit risk of financial liabilities designated at fair value through profit or loss" under "Gains and losses recognized directly in other comprehensive income".

In the event of early redemption of financial liabilities designated at fair value through profit or loss, realized fair value gains or losses attributable to own credit risk are directly transferred from "Revaluation of own credit risk of financial liabilities designated at fair value through profit or loss" to "Consolidated reserves" under equity.

#### 5.10 Liabilities

Debt originated by Natixis that is not classified within financial liabilities at fair value through profit or loss is measured using the amortized cost method and recognized in the balance sheet under "Deposits from banks", "Customer deposits", "Debt securities in issue" or "Subordinated debt".

Long-term refinancing transactions (TLTRO 3) with the ECB through BPCE are recognized at amortized cost in accordance with the rules of IFRS 9. Interest is recognized in profit or loss using the effective interest rate method estimated on the basis of assumptions about the achievement of the loan production targets set by the ECB.

As this is an adjustable rate of return, the effective interest rate applied varies from one period to another. Groupe BPCE achieved the loan production targets set by the ECB. As a result, the -0.50% bonus was recognized in income over the 12-month period in guestion.

On October 28, 2022, the ECB announced a change in the remuneration of the TLTRO 3:

- between June 23, 2022 and November 22, 2022, the applicable rate was the ECB's average deposit facility rate from the TLTRO 3 start date until November 22, 2022;
- from November 23, 2022, the applicable rate is the average ECB deposit facility rate applicable until the maturity date or the early redemption date of each TLTRO 3 transaction in progress. In the consolidated financial statements at December 31, 2022, the effective interest rate is the last known deposit facility rate (2% since December 21, 2022).

The effect of this change was recognized as an adjustment to income for the period from June 23, 2022 to November 22, 2022 and prospectively for the new period from November 23, 2022.

On initial recognition, debt securities are measured at their issue price including transaction costs. They are subsequently measured at amortized cost, with issue expenses recognized over the term of the instruments used.

#### 5.11 Derecognition

Natixis derecognizes all or part of a financial asset if the contractual rights over the cash flows from the financial asset expire. Natixis also derecognizes all or part of a financial asset if these contractual rights or substantially all of the risks and rewards of ownership are transferred.

If Natixis has neither transferred the contractual rights nor substantially retained all of the risks and rewards, Natixis then determines whether it has transferred control of the asset. If control is lost, the asset is derecognized. While Natixis retains control, the asset remains on the balance sheet up to the level of "continuing involvement".

Under the principle of "continuing involvement", a link is maintained with the financial asset transferred, in particular if the contractual conditions of the transfer provide for:

- an option or obligation to repurchase the assets transferred;
- collection of financial compensation linked to the performance of the asset transferred.

A financial liability is derecognized when it is settled, canceled or expires.



#### 5.11.1 Repurchase agreements

#### a) Assignor

Securities sold are not derecognized. Natixis recognizes a liability representing the commitment to return funds received ("Securities sold under repurchase agreements").

#### b) Assignee

Securities bought are not recognized but a receivable due from the assignee is recorded representing the funds lent. The amount disbursed in respect of the asset is recognized under "Securities acquired under repurchase agreements".

At subsequent reporting dates, the securities continue to be valued by the assignor in accordance with the rules applicable to the category in which they were initially classified. In the assignee's accounts, the amount receivable from the assignor continues to appear in the balance sheet.

#### 5.11.2 Securities lending and borrowing

Securities lending/borrowing transactions do not involve the transfer of a financial asset within the meaning of IFRS. Consequently, these transactions do not lead to the derecognition of the securities loaned. Securities loaned are not identified in IFRS: they remain recorded in their original IFRS category and are measured accordingly. Borrowed securities are not recognized by the borrower.

## 5.12 Offsetting off financial assets and liabilities

In accordance with IAS 32, Natixis offsets financial assets and liabilities, and a net balance is presented on the balance sheet, on the twofold condition that it has the legally enforceable right to offset the recorded amounts, and the intention either to settle the net amount or to simultaneously realize the asset and settle the liability.

Transactions on derivatives and repurchase agreements carried out with clearing houses, whose operating principles meet the two criteria mentioned above, are offset in the balance sheet (see Note 7.3).

#### 5.13 Provisions

A provision is a liability of uncertain timing or amount. A liability is a present obligation arising from past events, the settlement of which is expected to result in an outflow of resources embodying economic benefits that can be reliably measured.

The amount recognized as a provision should be the best estimate of the expenditure required to settle the present obligation at the closing date. This amount is discounted when the effect of discounting is material. Provisions are reviewed at each closing date and adjusted if necessary. Provisions recognized on the balance sheet, other than provisions to cover employee benefits, mainly concern provisions for restructuring and provisions for risks and litigation.

#### a) Restructuring provision

A provision for restructuring costs is recognized when the following standard criteria for recognizing provisions and the two following conditions are met:

- there is a detailed formal plan for the restructuring on the closing date, identifying at least:
  - the activities concerned,

- the principal locations affected,
- the location, function, and approximate number of employees who will be compensated upon termination of their services,
- the expenses that will be incurred, and
- the date the plan will be implemented;
- Natixis has raised a valid expectation in those affected that it will carry out the restructuring by starting to implement that plan or announcing its main features on the closing date.

Provisions for restructuring costs include only expenditures directly related to the restructuring.

#### b) Provisions for risks, procedures and litigation

A description of the main risks and procedures to which Natixis is exposed is given in Section 3.2.10 of Chapter [3] "Risk factors, risk management and Pillar III".

Changes in provisions are recognized in the income statement on the line items corresponding to the type of future expenditure.

Provisions recognized as liabilities in Natixis' financial statements at December 31, 2022 and at December 31, 2021 are presented in Note 7.17 "Summary of provisions" and any allowances are specified in Note 6.6 "Other income and expenses", in Note 6.7 "Operating expenses and depreciation, amortization, and impairments" and in Note 6.8 "Cost of risk".

#### 5.14 Employee benefits

In accordance with IAS 19, employee benefits are classified in one of four categories:

- "short-term benefits", including salaries, social security contributions, annual leave, employee profit-sharing, incentive plans, top-up contributions and bonuses payable for the period;
- "severance payments", comprising employee benefits granted in return for termination of a staff member's employment before the normal retirement age, resulting from a decision by the entity, or a decision by the employee to accept a severance package in exchange for terminating their employment;
- "post-employment benefits", such as pensions, other supplementary retirement benefits applicable to the banking industry, end-of-career awards and other contractual benefits payable to retirees;
- "other long-term benefits", including long-service awards, amounts due under the Time Savings Account and deferred compensation paid in cash and cash indexed to a valuation formula that does not represent fair value (see Note 5.16).

Short-term employee benefits are recognized as an expense in the period in which the employee provides the service in exchange for said benefits.

A provision is accrued for termination benefits when the employer is demonstrably committed to providing such benefits, or when the employer recognizes the costs of restructuring providing for the payment of such benefits.

In accordance with the principles of recognition set out in IAS 19, Natixis has identified the following types of post-employment benefit:

 defined contribution plans, under which an entity has no obligation to pay a specified benefit amount; • defined benefit plans, under which Natixis has a legal or constructive obligation to pay a specified benefit amount.

Contributions paid under defined contribution plans are expensed in the period in which the employee rendered the service in exchange for said contributions.

A provision is set aside for defined-benefit plans based on an actuarial assessment of the commitment using the projected unit credit method. This method draws on demographic and financial assumptions. The value of plan assets is deducted from the actuarial debt. These valuations are carried out regularly by independent actuaries.

Insurance contracts taken up with a related party to Natixis and intended to finance all or part of Natixis' defined-benefit plan commitments are recorded in the asset side of the balance sheet as "Accruals and other assets".

Revaluation adjustments for actuarial debt related to changes in actuarial assumptions and experience adjustments (impact of differences between actuarial assumptions and actual experience) are booked under items not recyclable to income among "Gains and losses recorded directly in equity".

The annual payroll costs recognized in respect of defined-benefit plans consist of:

- the costs of services rendered, representing rights vested by beneficiaries over the period;
- past service costs, arising from possible plan changes or curtailments as well as the effects of possible plan settlements;
- the net interest cost reflecting the impact of unwinding the discount on the net obligation.

Other long-term benefits are valued using the same actuarial method as that applied to post-employment benefits under defined benefit plans, except that liability revaluation items are recognized directly as an expense.

The estimated amount of the expense related to cash-settled variable compensation, subject to the employee's continued service in accordance with the deferred variable compensation plans, is recognized over the vesting period.

### 5.15 Distinction between debt and shareholders' equity

In accordance with IAS 32, issued financial instruments are classified as debt or shareholders' equity depending on whether or not they incorporate a contractual obligation to deliver cash to the holder:

 deeply subordinated notes and preference shares are classified in shareholders' equity in light of the 2009 renegotiation of a clause making the payment of interest non-optional in the event of positive consolidated income and which has since become discretionary.

The change in outstandings during the year is presented in Note 7.16 "Changes in subordinated debt during the fiscal year" and in Note 11.2 "Capital management and capital adequacy";

- however, if an instrument is classified as shareholders' equity:
- payments on that instrument are treated in the same way as dividends. However, the tax consequences of these distributions are recognized, depending on the origin of the amounts distributed, in the consolidated reserves, as gains or losses recorded directly in equity or in income, in accordance with the amendment to IAS 12 of December 2017 entering into force on January 1, 2019. Accordingly, when the distribution corresponds to the IFRS 9 definition of dividends, the tax consequences are recorded in income. This provision is to be applied to any interest income from deeply subordinated notes treated as dividends for accounting purposes,
- it is fixed at its historical value resulting from converting it to euros on the date it was initially classified in shareholders' equity;
- the share of third party investors in the net assets of dedicated mutual funds included in Natixis' consolidation scope comprises a financial liability recorded on the balance sheet under "Financial liabilities at fair value through profit or loss". The share of third party investors in the profits of the mutual funds is recorded in "Net gains or losses on financial instruments at fair value through profit or loss" in the consolidated income statement;
- the units held by third party investors in dated funds, which are fully consolidated by Natixis, entitling the unit-holders to the repayment of a share of the fund's net assets upon its liquidation, are classified in liabilities on the consolidated balance sheet under "Accrual accounts and other liabilities". The share of third party investors in the fund's profits is recorded under "Interest and similar expenses" on the consolidated income statement.

## 5.16 Share-based payments

#### Deferred variable compensation plans

The variable compensation policy complies with the regulatory framework, including the European CRD V Regulations applicable to 2022 (thus including the Natixis 2023 deferred variable compensation plan which will be awarded in February 2023 in respect of services rendered in 2022) and to 2021. The European CRD IV Regulation is applicable to the previous plans. The variable compensation policy also meets transparency requirements with regard to the ACPR, the ECB and the AMF.

The plans awarded in this context and whose payment is based on shares, are settled in shares or in cash indexed to the share price or on the basis of a valuation formula.

#### Share-based deferred variable compensation plans

Under IFRS 2 "Share-based payment", employee free share awards give rise to an expense representing the fair value of the goods or services received at the grant date. This payroll expense is recognized against shareholders' equity. The fair value of the services received is calculated by reference to the fair value of the shares at the grant date, less the present value of dividends forfeited by employees during the vesting period, taking the continued service requirements into account.

The expense is recognized on a straight-line basis over the vesting period. The expense is adjusted over the vesting period to reflect any losses of rights.

# Cash-settled employee deferred variable compensation plans indexed to the value of the Natixis share

The accounting treatment applicable to cash-settled share-based payments is governed by IFRS 2 "Share-based payment".

Under IFRS 2, the services acquired and the liability incurred are measured at fair value. Until the liability is settled, debt is remeasured at each closing date and at the date of settlement, with any changes in fair value recognized in income for the period. The remeasurement of the liability at the reporting date takes into account any changes in the value of the underlying shares, as well as whether or not the continued service requirement and performance condition have been met.

Where the payment of compensation is subject to a continuing service requirement, the corresponding expense is recorded over the vesting period on a straight-line basis. When no service requirement exists, the expense is recognized immediately as a debt. The latter is then remeasured at each closing date taking into account the performance condition and any changes in the value of underlying shares.

Changes to the terms and conditions of a cash-settled employee deferred variable compensation plan indexed to the value of the Natixis share, or that of its subsidiaries' shares, with the result that the plan is reclassified as an employee deferred variable compensation plan settled in shares, would trigger derecognition of the debt recorded for the initial plan indexed to the value of the Natixis share, or that of its subsidiaries' shares, and the recognition of a debt equivalent to the services provided for the new employee deferred variable compensation plan settled in shares as at the date of modification. The difference between the recognition in shareholders' equity and derecognition of the debt is recorded directly in income.

#### Deferred variable compensation plan settled in cash indexed to a valuation formula not representative of the fair value of the Natixis share

Following the delisting of the Natixis share on July 21, 2021, the deferred variable compensation plan settled in indexed cash (for their components not yet vested) were modified: their payment is now based on a formula based on the price of the simplified tender offer for Natixis shares (i.e.  $\leq$ 4) and the change in Groupe BPCE's income (Group share).

These plans fall within the scope of IAS 19 and are equivalent to "Other long-term benefits". The principles applicable in IAS 19 to this type of plan are similar to those provided for in IFRS 2 described above for cash-settled plans indexed to share value.

Detailed information about these plans and their quantified impacts over the period are provided in Note 10.2.3.

# 5.17 Treasury shares and treasury share derivatives

All treasury shares held by Natixis are deducted from equity regardless of the purpose for which they are acquired or held. Any gains or losses recognized in the parent company financial statements in respect of the sale, measurement or impairment of treasury shares held for trading or available-for-sale are eliminated in the consolidated financial statements through shareholders' equity.

### 5.18 Fees and commissions received

Under IFRS 15 "Revenue from contracts with customers", the entity must recognize income arising from ordinary activities in an amount that reflects the consideration that the entity expects to receive in exchange for the transfer of goods and services promised to clients. Revenue is recognized in five stages:

- identification of contracts with clients;
- identification of specific performance obligations (or items) to be recognized separately from one another;
- determination of overall transaction price;
- allocation of transaction price to the various specific performance obligations;
- recognition of income when performance obligations are met.

This approach applies to all contracts with clients except for leases (covered by IFRS 16), leases (covered by IFRS 16) and financial instruments (covered by IFRS 9). If specific stipulations relating to revenue or contract costs are specified under a different standard, these will be applied first.

The main Natixis activities to which this approach applies are:

- fee and commission income, from banking services if this income is not included in the effective interest rate, or from Asset Management or financial engineering services;
- income from other activities, in particular for services included in leases.

Commission income is recognized in income, according to the type of services rendered and the method of accounting for the financial instruments to which the service rendered is attached.

If uncertainty remains regarding the measurement of a fee amount (performance fee for Asset Management, variable financial engineering fee, etc.), only the amount for which the Group's entitlement is already assured given the information available on the reporting date is recognized.

Fees for services are analyzed to separately identify their various components (or performance obligations) and assign to each component the share of income due to it. Each component is then recognized in income, according to the type of services rendered and the method of accounting for the financial instruments to which the service rendered is attached:

- fees and commissions for ongoing services, such as guarantee fees or management fees, are deferred over the period during which the service is provided;
- fees and commissions for one-off services, such as business provider fees, are recognized in income as soon as the service is provided.

Fees for structuring and arrangement relating to the arranging of certain customer loans, notably as part of syndication transactions, are recognized in income at the legal date on which the transaction is completed or at the end of the syndication period (in the case of syndicated loans).

Fees and commissions that form an integral part of the effective yield on an instrument, such as fees for loan set-up, are recognized and amortized as an adjustment to the effective interest rate over the estimated term of the applicable loan. These fees and commissions are recognized as interest income rather than "Net fee and commission income".

Any mismatch between the date of payment and the date of implementation of the service will generate an asset or liability depending on the type of contract and the nature of the mismatch and will be recorded under "Other assets" and "Other liabilities".

#### 5.19 Tax expenses

The tax expense for the fiscal year comprises:

- the tax payable by the various French companies at the rate of 25.83%, or at the rate in force locally for foreign companies and branches;
- deferred taxes arising from temporary differences between the carrying amount of assets and liabilities and their tax basis, which are calculated using the balance sheet liability method.

Deferred tax assets and liabilities are calculated at the level of each tax entity in accordance with local tax rules and based on tax rates that have been enacted or substantively enacted at the date the temporary difference will reverse. Deferred taxes are not discounted.

Deferred tax assets are only recognized at the reporting date if the tax entity concerned is likely to recover tax savings over a fixed time period (ten years maximum). These savings will be realized by the deduction of temporary differences or tax loss carryforwards from estimated future taxable income within that time period.

Deferred tax assets and liabilities are offset at the level of each tax entity. The tax entity may either be a single entity or, if applicable, a group of entities of which it is a part, that have elected for group tax relief.

All temporary differences have been recognized regardless of their recovery or payment date. The net deferred income tax balance is shown in the balance sheet under "Deferred tax assets".

The value-added contribution, or "Cotisation sur la Valeur Ajoutée des Entreprises" (CVAE), is recorded in the accounts as "Operating expenses," since Natixis considers that its calculation is not based on net income.

# 5.20 Financing and guarantee commitments

#### a) Financial guarantees

#### Commitments given

Financial guarantee commitments not classified as derivatives are contracts requiring the issuer to make specific payments to repay the business guaranteed for a loss that it has incurred owing to the failure of a debtor to make the contractual installments due. The exercise of these rights is subject to the occurrence of an uncertain future event.

Financial guarantees given are stated initially at fair value, then subsequently at the higher of:

 the amount initially recognized upon inception less, where appropriate, the amount of amortization recorded in line with the principles outlined in IFRS 15 "Revenue from Contracts with Customers". This amortization represents the deferred recognition of the fees received over the period covered by the guarantee; and • the amount of the provision determined according to the provisions of the expected credit loss model (see Note 5.3).

The provisions are presented in Note 7.17 "Summary of provisions".

#### Specific case of guarantees issued to mutual funds

Natixis guarantees the capital and/or returns on units in certain mutual funds. These guarantees are executed solely in the event that the net asset value of each of the units in the fund at maturity is lower than the guaranteed net asset value.

These guarantees are recorded as derivatives and are measured at fair value in accordance with the provisions of IFRS 13.

#### Guarantee commitments received

No IFRS standard addresses financial guarantees received. In the absence of specific guidance, the accounting treatment applied must be determined by analogy with the accounting treatment prescribed by other standards in similar situations. Accordingly, guarantees received meeting the definition of a financial guarantee for an issuer are accounted for in accordance with:

- IFRS 9, for guarantees received in respect of financial assets (debt instruments). The measurement of the expected credit losses associated with financial assets must in fact take into account the flows generated by guarantees considered an integral part of the debt instrument;
- IAS 37, for guarantees received in respect of non-financial liabilities falling within the scope of IAS 37.

#### b) Financing commitments

Financing commitments are irrevocable commitments by Natixis to grant a loan under pre-defined conditions.

The vast majority of the financing commitments granted by Natixis give rise to loans granted at market rates at the grant date and recognized at amortized cost. As such, and in accordance with IFRS 9, the commitment to lend and the loan itself are considered successive stages of one and the same instrument. The commitment to lend does not, therefore, fall within the scope of IFRS 9: it is treated as an off-balance sheet transaction and is not revalued. Financing commitments are eligible for the provisioning mechanism under IFRS 9, however (see Note 5.3). IFRS 9 provides that the issuer of a financing commitment must apply provisioning criteria to loan commitments that do not fall within the scope of this standard. The provisions recognized in respect of these commitments are presented in Note 7.17 "Summary of provisions".

# 5.21 Contributions to banking resolution mechanisms

The procedure for setting up the deposit and resolution guarantee fund was changed by a French Ministerial Order dated October 27, 2015. Contributions made to the deposit and resolution guarantee fund may be paid in the form of partner or association certificates and cash security deposits (guarantee of irrevocable commitment) recognized as assets on the balance sheet and contributions (which are non-refundable in the event of a voluntary withdrawal of approval to operate) recorded in income as "Taxes and regulatory contributions" among other operating expenses (*see Note 6.7*). Directive 2014/59/EU (BRRD – Bank Recovery and Resolution Directive) which establishes the framework for the recovery and resolution of banks and investment firms and Regulation (EU) No. 806/2014 (SRM regulation) established the introduction of a resolution fund as of 2015. In 2016, this fund became a Single Resolution Fund (SRF) between the member States participating in the Single Supervisory Mechanism (SSM). The SRF is a resolution financing mechanism available to the resolution authority (Single Resolution Board). The latter may use this fund when implementing resolution procedures.

In accordance with Delegated Regulation No. 2015/63 and Implementing Regulation No. 2015/81 supplementing the BRRD Directive on ex ante contributions to financing mechanisms for resolution, the Single Resolution Board set the level of contributions to the Single Resolution Fund for 2022. Contributions paid to the fund may be made in cash security deposits recognized as assets on the balance sheet (15% in cash security deposits) and in contributions recorded in income as "Taxes and regulatory contributions" (see Note 6.7).

### 5.22 Use of estimates and judgment

In preparing its financial statements, Natixis is required to make certain estimates and assumptions based on available information which are likely to require expert judgment.

These estimates and assumptions constitute sources of uncertainty which may affect the calculation of income and expenses in the income statement, the value of assets and liabilities in the balance sheet and/or certain disclosures in the notes to the financial statements. Thus, future results of certain transactions could prove to be significantly different from the estimates used for the closing of the financial statements at December 31, 2022, particularly in the current extremely uncertain environment.

Accounting estimates requiring assumptions to be made are mainly used to measure the items set out below:

# 5.22.1 Financial instruments recorded at fair value

The fair value of hybrid market instruments not traded on an active market is calculated using valuation techniques. Valuations produced using valuation models are adjusted, depending on the instruments in question and the associated risks, to take account of the bid and ask price for the net position, modeling risks, assumptions regarding the financing cost of future cash flows from uncollateralized or imperfectly collateralized derivatives, as well as counterparty and input risks. The fair values obtained from these methods may differ from the actual prices at which such transactions might be executed in the event of a sale on the market.

The valuation models used to price illiquid financial instruments are described in Note 7.5.

Some of the unlisted equity instruments categorized under IFRS 9 as "Financial assets at fair value through profit or loss" or "Financial assets at fair value through non-recyclable other comprehensive income" consist of investments in non-consolidated companies. The fair value of investments in unlisted non-consolidated companies is obtained principally by using valuation methods based on multiples or DCF (discounted cash flow). Use of these methods requires certain choices and assumptions to be made in advance, including projected future cash flow forecasts and discount rates.

# 5.22.2 Impairments for expected credit losses

The impairment model for expected credit losses is based on parameters and assumptions that affect provisions and value adjustments for losses. These parameters and assumptions are based on current and/or historical data, which also include reasonable and justifiable forecasts such as the estimating and weighting of future economic scenarios. Natixis also considers the opinions of its experts when estimating and applying these parameters and assumptions.

The IFRS 9 framework is based on expected losses calculated according to three macro-economic scenarios (optimistic, central, pessimistic). The expected losses used in the financial statements are assessed in light of their expected positioning in the macro-economic environment and outlined in these three scenarios by attributing to each a probability of occurrence (where the sum of the weightings attributed to all three scenarios is equal to 1).

The central scenario used in the economic projections at December 31, 2021 was validated by the Group's bodies in June 2021. This scenario was aligned with the Consensus Forecast of August 2021 and took into account the improvement in various economic indicators (growth in GDP, decline in the unemployment rate) that reflected the economic recovery in France. The situation in the United States was also better with a level of GDP growth similar to that of the end of 2019. Although the effects of the health crisis seemed to have faded in the last quarter of 2021, the US economic recovery was however slower than expected and there were still some uncertainties about the evolution of the economic environment.

As at December 31, 2022, the economic environment is still very uncertain, mainly due to (i) the Russia/Ukraine war, (ii) the monetary policies of the central banks attempting to stem high inflation, or (iii) the situation in China, after abandoning its zero-COVID strategy.

Global growth is expected to slow in 2023, giving way to a risk of recession in very pessimistic/adverse scenarios. In this context, Economic Research updated the central scenario, validated in October 2022. The pessimistic scenario is based on a scenario of sustained inflation and a sharp slowdown in activity, or even recession, corresponding to one of the adverse scenarios of the 2022 internal stress campaign. Conversely, the optimistic scenario corresponds to a gradual return of inflation to more normal levels and to more vigorous recovery in activity.

Deviation from the central scenario is greater for the pessimistic than optimistic scenario.

The weightings for the France zone are based on the average November Consensus Forecast. The weightings of the euro and US zones use the same Consensus Forecast as well as its update in December. The high weight of the central limit is explained by the update of the scenario and its severity.

For the France zone, the macro-economic scenario appears to be significantly more pessimistic than last year. The economic context and outlook continue to deteriorate and projections for macro-economic variables have been further downgraded. In 2022, forecasters noted a significant deterioration in French GDP growth projections linked to the Ukrainian crisis, resulting in a projection of +2.5% in 2022 and +0.6% in 2023 in the central scenario.

These scenarios are defined and reviewed in the same manner and with the same governance as those defined for the budget process, with a quarterly review of relevance since the COVID-19 crisis that could lead to macro-economic projections being revised in the event of a significant deviation in the situation observed, based on proposals from economic research and validation by the Senior Management Committee.

The variables defined in the central scenario and its limits mean that PD and LGD parameters can be altered and an expected credit loss can be calculated for each economic scenario. Parameters for periods longer than three years are projected on the principle of a gradual return to their long-term average. These economic scenarios are associated with probabilities of occurrence, ultimately making it possible to calculate an average probable loss used as the IFRS 9 impairment amount.

In addition, as mentioned in paragraph 5.3, a change in the methods for determining and applying the weightings was adopted from September 30, 2022. It consists of determining weightings taking into account the specific geographical features and positioning of a geographical area in the macro-economic environment in relation to the defined scenarios.

At December 31, 2022, the weightings used were as follows: France (Pessimistic 35%/Central 45%/Optimistic 20%), Europe excluding France (Pessimistic 21%/Central 56%/Optimistic 22%) and US zone (Pessimistic 29%/Central 48%/Optimistic 23%).

In addition, calculation also includes a sectoral dimension via a sectoral adjustment to the Probabilities of Default (PD) based on assessment of the economic sectoral ratings over a 6-12 month horizon. The average sector-weighted forward-looking PD, produced from the transition matrices, is compared and adjusted to converge toward the equivalent PD of the sector's rating outlook.

The three-year projections of the main macro-economic variables used on the basis of the Natixis economists' scenario for the central limit are presented below:

Central scenario used at December 31, 2022:

	2023	2024	2025
S&P 500	3,500	3,500	3,500
SLS	27.2	19.4	13.1
VIX	28	24	20
Fed ref rate	4.5	3.8	3.5
Spread Libor 6-12M	0.1	0.1	0.0

Reminder: central scenario used at December 31, 2021:

	2022	2023	2024
S&P 500	4,525	4,835	4,905
SLS	10.7	5	4
VIX	25	17	15
Fed ref rate	2.5	3.0	2.5
Spread Libor 6-12M	(0.2)	(0.1)	(0.1)

Finally, it should be noted that the various models for estimating expected credit losses may be supplemented by expert adjustments that increase the amount of expected losses in an economic context of high uncertainties. In this respect, Natixis recognized an additional provision of  $\notin$ 62.0 million at December 31, 2022 (compared to  $\notin$ 32.0 million at December 31, 2021).

The application of a greater weighting to the optimistic or pessimistic scenarios makes it possible to estimate the sensitivity of the amount of expected losses according to the spread of the achievement of the central scenario over future years.

Thus, a 100% weighting of the probability of occurrence of the pessimistic scenario would entail the recognition at December 31, 2022 of a 39.0% increase in expected credit losses. Conversely, a 100% weighting for the probability of occurrence of the optimistic scenario would entail a reduction of 30.7% in the amount of expected credit losses.

# 5.22.3 Valuation of cash-generating units (CGUs)

All goodwill is assigned to a CGU so that it may be tested for impairment. The tests conducted by Natixis consist of comparing the carrying amount of each CGU (including goodwill) with its recoverable value. Where the recoverable value equals the value in use, it is determined by discounting annual free cash flows to perpetuity. Use of the discounted cash flow method involves:

- estimating future cash flows. Natixis has based these estimates on forecasts included in its business units' medium-term plans;
- projecting cash flows for the last year of the plan to perpetuity, at a rate reflecting the expected annual growth rate;
- discounting cash flows at a specific rate for each CGU.

# 5.22.4 Fair value of loans and receivables at amortized cost

The fair value of loans not quoted on an active market is determined using the discounted cash flow method. The discount rate is based on an assessment of the rates used by the institution during the period for groups of loans with similar risk characteristics. Loans have been classified into groups with similar risk characteristics based on statistical research, enabling factors having an impact on credit spreads to be identified. Natixis also relies on expert judgment to refine this segmentation.

#### 5.22.5 Employee benefits

Natixis calls on independent actuaries to calculate its principal employee benefits. These commitments are determined using assumptions such as the salary growth rate, discount rates and rates of return on plan assets. These discount rates and rates of return are based on observed market rates at the end of each calculation period (e.g. the yield curve on AA Corporate bonds for discount rates). When applied to long-term benefit obligations, these rates introduce uncertainty into the valuations.

#### 5.22.6 Deferred taxes

As a precaution, Natixis records a net deferred tax asset linked to its ability to generate taxable income over a given period (10 years maximum), while tax loss carry forwards are deductible with no time limitation in France and the UK or over very long periods (20 years in the US for tax losses prior to January 1, 2018).

To that end, Natixis prepares tax business plans based on the medium-term plans for the business lines.

# 5.22.7 Uncertainty over income tax treatments (IFRIC 23)

Natixis discloses uncertainty over income tax treatments in its financial statements where it concludes that it is not probable that the tax authority will accept them.

To determine if a tax position is uncertain and assess its impact on the amount of the Group's income tax, Natixis assumes that the tax authority will verify all reported amounts with comprehensive knowledge of all available information. It bases its judgment in particular on administrative doctrine, legal precedence and the history of rectifications carried out by the tax authority on similar uncertainties. Natixis reviews the estimate of the amount it expects to pay to or receive from the tax authority in respect of tax uncertainties, in the event of changes in associated events and circumstances, which may arise, for example, from changes in tax laws, the end of a limitation period, or the outcome of controls and initiatives conducted by the tax authorities.

When it is likely that the competent tax authorities will question the treatment adopted, these uncertainties are reflected in tax income and expenses by a provision for tax risks presented under tax liabilities. Natixis is subject to accounting audits for previous years. The points proposed for correction about which Natixis disagrees are contested in a reasoned manner and, in application of the above, a provision is recorded for the estimated risk.

The description of the main risks and litigation, including in fiscal matters, to which Natixis is exposed is given in Section 3.2.10 of Chapter 3 "Risk factors, risk management and Pillar III".

#### 5.22.8 Other provisions

Provisions recognized as liabilities in the consolidated balance sheet, other than those relating to financial instruments and employee benefits, mainly concern provisions for litigation, restructuring, fines and penalties.

A provision is raised when it is likely that an outflow of resources embodying economic benefits will be required to settle an obligation arising from a past event, and when the amount of the obligation can be reliably estimated. In order to calculate this amount, Natixis is required to assess the probability of the risk occurring. Future cash flows are discounted where the impact of discounting is material.

A description of the main risks and procedures to which Natixis is exposed is given in Section 3.2.10 of Chapter 3 "Risk factors, risk management and Pillar III".

#### 5.22.9 Climate risks

The environmental and climate emergency is one of the greatest challenges facing the world's economies and all economic players today. Finance can contribute to the ecological transition by directing financial flows towards a sustainable economy. Convinced of the importance of the risks and opportunities arising from climate change, Natixis has placed the energy transition and the climate at the core of its new strategic plan.

Natixis is exposed, directly or indirectly, to several climate-related risk factors. To qualify them, Natixis has adopted the risk terminology proposed by the TCFD (Task Force on Climate-Related Financial Disclosures<sup>(1)</sup>): "transition risk" and "physical risk".

As part of the risk appetite and the risk identification process, the assessment of the materiality of these risks will be reviewed annually and may be refined using new measurement methodologies.

The physical risk is currently taken into account in the internal assessment of Natixis' capital requirements (ICAAP process) and transition risk implicitly. Indeed, the internal rating models of counterparties already take into account possible changes in the economic environment within a reasonable timeframe (one to three years) and therefore cover the possible impacts of the climate transition even if these cannot currently be separated. Discussions are underway to better take into account the potential long-term impact of the transition risk by deploying stress tests.

Within Corporate & Investment Banking, Natixis has also gradually deployed several tools to assess and manage its exposure. Natixis assesses the effects of its transactions on the climate by assigning a climate rating ("Green Weighting Factor color rating") either to the asset or to the project financed, or to the borrower in the case of traditional financing.

According to the European Central Bank guide of November 2020 on climate and environmental risks, the process of identifying, quantifying and managing climate-related risks will be strengthened, in line with BPCE's work, in particular by completing the risk quantification and physical risk monitoring framework.

With regard to the preparation of its consolidated financial statements, Natixis is continuing its work to gradually integrate climate risks.

Natixis took part in the ACPR climate pilot exercise on transition risk, which made it possible, concerning credit risk, to reflect on the methodological framework and to identify work ahead of these exercises to overcome several difficulties related in particular to the differences between the segment classification used by the ACPR and the internal classification, and the required adaptation of certain aspects of internal portfolio projection methodologies over such long horizons (projections until 2050). In 2022, Natixis also took part in the first ECB climate stress test exercise coordinated by BPCE. The stress test targets specific categories of assets exposed to climate risks and not the full balance sheet of banks. The exercise was based on three modules:

- the first is a qualitative questionnaire of 78 questions, divided into 11 themes on methodological topics, data collection, governance and commercial strategy;
- the second module aims to collect a certain number of metrics for 22 sectors deemed sensitive to climate risk, such as carbon intensity and the number of gigatonnes of CO<sub>2</sub> financed;
- finally, the third module consists of estimating the impacts in terms of net income, using our own internal models to project the risk parameters over different time horizons (1, 3 and 30 years) and according to several scenarios by separating physical risk and transition risk.

Natixis, like most banks in the market, had to supplement its internal models by incorporating a segment dimension, over time horizons of up to 30 years.

At the end of these exercises, the impact in terms of credit risk was negligible at the time scales considered; however, the work will have to be continued, particularly on the methodological dimensions, especially in the long term, and enriched.

(1) The TCFD climate report, published by Natixis in October 2021, in accordance with the recommendations of the TCFD, is available on the Natixis website (https://natixis.groupebpce.com/natixis/en/1st-tcfd-climate-report-lpaz5\_133744.html).

# 5.22.10 Uncertainties related to benchmark interest rate reform

Since January 2022, the uncertainties related to the benchmark rate reform have mainly been limited to the remediation of contracts prior to December 31, 2021 referencing USD LIBOR (for overnight, one, three, six and twelve-month maturities). As of January 1, 2022, the use of USD LIBOR index is no longer authorized for new contracts, except for exceptions as defined by the supervisory authorities, in which case the fallback clauses provided for by ISDA have been incorporated into the contracts concerned. The extension of the publication period of USD LIBOR until June 30, 2023, decided by the Financial Conduct Authority (FCA), the British regulator overseeing the ICE Benchmark Administration (LIBOR administrator), should allow a gradual transition of the stock of contracts to alternative rates.

In the context of this reform, in the first half of 2018, Natixis set up a project team tasked with anticipating the impacts associated with the reform of the benchmark indices, from a legal, commercial, financial, risk, systemic and accounting standpoint. Governance involving all four Natixis business lines has been set up to analyze the operational aspects of this issue.

During 2019, work focused on the reform of the Euribor, the transition from the Eonia to the  $\notin$ STR and the strengthening of contractual clauses regarding the termination of indices.

As regards the EURIBOR, a new calculation methodology (recognized by the Belgian regulator as complying with BMR requirements), aimed at switching to a "hybrid" EURIBOR, was finalized in November 2019. Since then, the sustainability of the EURIBOR has not been called into question by its administrator, EMMI, or by ESMA, which has been the index's supervisor since January 1, 2022.

From 2020 onwards, a more operational phase, aimed mainly at the indexes that were due to disappear on December 31, 2021, began with the transition and reduction of exposure to these benchmark rates. This phase included the preparatory work for the use of the new indexes, the implementation of new products indexed on these indexes, the identification and implementation of inventory remediation plans as well as active communication with the bank's clients. The remediation process for contracts indexed to the EONIA and LIBOR indices (other than USD LIBOR for overnight, one, three, six and twelve-month maturities) which are longer been published since January 2022, was finalized by Natixis.

Over 2022, this more operational phase continues for USD LIBOR (overnight, one, three, six and twelve-month maturities). The year 2022 was marked by the enactment on March 15, 2022 of the "Adjustable Interest Rate (LIBOR) Act" integrated into the Consolidated Appropriations Act 2022, providing, for contracts governed by American law with no fallback clauses or inadequate fallback clauses, provisions aimed at minimizing the legal, operational and economic risks associated with the transition from USD LIBOR to an alternative benchmark rate. On December 16, 2022, the Fed supplemented this text with the adoption of a final regulation stipulating, in particular, that the USD LIBOR will be replaced by a rate based on the SOFR plus the spread determined by Bloomberg, on March 5, 2021, following the announcements made by the Financial Conduct Authority (FCA) on the future termination and loss of representativeness of LIBOR rates. The Financial Conduct Authority (FCA) also launched two consultations respectively in June and November 2022 to decide whether or not to publish a synthetic USD LIBOR index, for overnight, one, three and six-month maturities, after June 30, 2023, up to the end of September 2024. The use of this synthetic index would only target contracts without a fallback clause and whose remediation has not yet been completed by June 30,

2023. FCA plans to communicate its final decision on the subject during the first half-year of 2023. The European working group on alternative benchmark rates also launched a consultation on whether or not there should be a legislative mechanism to designate the legal replacement rate for USD LIBOR.

Due to the progress in market discussions on replacing the USD LIBOR, the remediation process for contracts indexed to the USD LIBOR was launched in 2022 for financing products and issues (mainly entailing analysis of existing fallback clauses, definition of the remediation strategy and launch of remediation campaigns) and this will continue in 2023. Derivatives, mainly contracts, will be migrated in the first half of 2023 through the conversion process provided by clearing houses and remediation resulting from the adherence of Natixis and its counterparties to the ISDA protocol. For residual contracts requiring bilateral renegotiation, Natixis also plans to apply an approach in the first half-year of 2023 that is identical to that used for the indices not published since December 31, 2021. As reminder, for these indexes, during remediation, the а recommendations issued by the regulatory authorities and working groups were taken into account, which recommend maintaining economic equivalence before and after the replacement of the benchmark in a contract. This principle resulted in the replacement of the historical benchmark rate by an alternative benchmark rate to which a fixed margin had been added to offset the differential between these two rates. This adjustment of the margin on the index results mainly from the use of credit risk margins set by market authorities or market practice.

2022 was also marked by the announcement, on May 16, 2022, of the end of the publication of the CDOR (Canadian Dollar Offered Rate), set for June 28, 2024. Natixis, whose exposure to this index is very limited, will apply a transition process identical to that planned for USD LIBOR. The same approach will be applied for contracts indexed to the SOR and SIBOR (Singapore benchmark rates), which are expected to disappear in June 2023 and December 2024 respectively, and to which Natixis also has little exposure.

The transition to benchmark rates exposes the Natixis Group to various risks, in particular:

- the risk associated with change management which, in the event of asymmetry in the information and treatment of Natixis' clients, could lead to disputes with them. To guard against this risk, Natixis has undertaken training initiatives for employees in the challenges of the transition of indices, client communication campaigns and the application of a control plan;
- regulatory risk related to non-compliant use of benchmark rates, excluding exceptions authorized by the authorities. Employees and clients have been informed of the restrictions on these indexes. In addition, Compliance has issued an exception management procedure and controls have been implemented;
- the risk of legal documentation on the stock of transactions for which clients do not adopt the corrective actions to implement fallback clauses proposed by the market and/or Natixis, which could also lead to client disputes. Natixis teams actively monitor legislative initiatives in the various jurisdictions aimed at recommending successor rates;
- operational risks related to the ability to execute new transactions referencing the new rates and to the remediation of the stock of transactions. The project teams ensure compliance with the implementation schedules for the affected information systems. Early renegotiation actions are carried out to spread the remediation cost over time;



- the potential financial risk, reflecting in a financial loss resulting from the remediation of the product portfolio indexed to USD LIBOR, CDOR, SOR and SIBOR. Simulations of revenue losses related to remediation without taking into account a spread adjustment applied to alternative benchmark rates are monitored directly by Senior Management to raise awareness among the business lines during renegotiations with clients. The application of this adjustment (or "credit adjustment spread") aims to ensure the economic equivalence of the cash flows of the contracts before and after the replacement of the reference index by a RFR rate;
- valuation risks related to price volatility and basis risk resulting from the transition to alternative benchmark rates. The necessary updates concerning both risk management methodologies and valuation models are used.

Since January 1, 2022, these risks are mainly confined to the transition from the USD LIBOR index (for overnight, one, three, six and twelve-month maturities) to the SOFR rate and, to a small extent, to the transition of the CDOR, SOR and SIBOR indexes to their respective alternative benchmark rates.

Regarding accounting aspects, the IASB has published:

In September 2019, amendments to IFRS 9, IAS 39 and IFRS 7. They provide for exceptions, applicable temporarily to the requirements of IFRS 9 and IAS 39 on matters related to hedging, allowing the continuation of hedging relationships during the transition period of the hedged instruments and hedging to the new rates. The amendments to IFRS 7 require, for the hedging relationships to which these exceptions are applied, information on the exposure of entities to the IBOR reform, on their management of the transition to alternative benchmark rates as well as on the assumptions or important judgments they have adopted to apply these amendments. Through these amendments, the IASB aims to prevent entities from having to discontinue hedging relationships due to uncertainties associated with the IBOR reform during the periods preceding the transition to alternative benchmark rates. The hedging derivatives recorded in Natixis' financial statements, subject to the reform and whose transition to the new rates has not yet been completed, are only indexed to the USD LIBOR rate. The counterparty to these contracts is essentially the clearing house LCH Clearnet Ltd, which launched a consultation on the

transition methods it intends to apply for this index in April 2022. The results of this consultation as well as the planned operational conversion process were published and updated in July, September and December 2022. As this documentation is subject to ongoing legal and regulatory review, LCH Clearnet also reserves the right to amend the key dates of the conversion process presented. Natixis considers, in this respect, that there is still uncertainty regarding its hedging contracts indexed to USD LIBOR, and that they can continue to benefit from the application of these amendments. The notional amount of hedging derivatives indexed to USD LIBOR is disclosed in Note 7.19;

• in August 2020, amendments to IFRS 9, IAS 39, IFRS 7, IFRS 4 and IFRS 16, to address issues arising from the replacement of benchmark rates by their alternative benchmark rates. This text, adopted by the European Commission on January 13, 2021 and applied by Natixis in advance in the December 31, 2020 financial statements, makes it possible to process changes in the contractual cash flows of financial assets and financial liabilities measured at amortized cost, as well as lease liabilities, in accordance with the provisions of IFRS 9 and IFRS 16, to re-estimate the cash flows of financial instruments indexed to a variable rate, provided that these changes are directly induced by the reform and that the basis for calculating contractual cash flows is economically equivalent to the calculation basis used immediately before the change. This means, for financial assets and liabilities (excluding lease debts), a forward-looking revision of the effective interest rate, and for financial liabilities related to leases, a forward-looking revision of the rental debt including a modification of the discount rate to take into account the switch to the alternative benchmark. The application of these amendments will thus enable Natixis, for the changes in question, not to recognize any effect on the income statement, on the date of transition to an alternative benchmark rate. With regard to hedge accounting, these amendments introduced new exceptions to the criteria for applying hedge accounting under IFRS 9 and IAS 39, aimed at avoiding the termination of hedging relationships. As the USD LIBOR hedging derivatives recorded in Natixis' financial statements are mainly entered into with the clearing house LCH Clearnet Ltd (see above), these amendments have not, at this stage, been applicable.

## 5.23 Earnings/(loss) per share

Diluted earnings/(loss) per share corresponds to net earnings/(loss) for the period Group share, divided by the weighted average number of shares, adjusted for the maximum impact resulting from the conversion of dilutive instruments into ordinary shares. Stock options issued are taken into account in calculating diluted earnings/(loss) per share. The conversion of these instruments does not impact net income/(loss) used to calculate diluted earnings/(loss) per share.

	31/12/2022	31/12/2021
Earnings/(loss) per share		
Net income (Group share) (in millions of euros)	1,800	1,403
Net income attributable to shareholders (in millions of euros) <sup>(a)</sup>	1,666	1,298
Average number of ordinary shares outstanding over the fiscal year	3,567,461,427	3,157,614,806
Average number of treasury shares outstanding over the fiscal year	2,461,581	2,544,077
Average number of shares used to calculate earnings/(loss) per share	3,564,999,846	3,155,070,729
EARNINGS/(LOSS) PER SHARE (in euros)	0.47	0.41
Diluted earnings/(loss) per share		
Net income (Group share) (in millions of euros)	1,800	1,403
Net income attributable to shareholders (in millions of euros) <sup>(a)</sup>	1,666	1,298
Average number of ordinary shares outstanding over the fiscal year	3,567,461,427	3,157,614,806
Average number of treasury shares outstanding over the fiscal year	2,461,581	2,544,077
Number of potential dilutive shares issued during the fiscal year stock option plans and the allocation of free shares (b)	2,461,978	5,250,564
Average number of shares used to calculate diluted earnings/(loss) per share	3,567,461,824	3,160,321,293
DILUTED EARNINGS/(LOSS) PER SHARE (in euros)	0.47	0.41

(a) The difference between net income (Group share) and net income/(loss) attributable to shareholders corresponds to the interest generated on deeply subordinated notes and on preference shares, -€133.3 million at December 31, 2022 and -€105 million as at December 31, 2021.

(b) This number of shares refers to the shares granted under the 2020 Performance Share Plans (PAGA), and the 2018 Payments business line plan (PMP).

## Note 6 Notes to the income statement

### 6.1 Interest margin

"Interest and similar income" and "Interest and similar expenses" comprise interest on fixed-income securities recognized as "Financial assets at fair value through other comprehensive income" and "Amortized cost", and interest on loans and receivables to and from banks and clients.

Financial assets and liabilities valued at amortized cost give rise to the recognition of interest calculated using the effective interest rate method.

This line item also includes interest on hedging derivatives.

Interest income also consists of interest on non-SPPI debt instruments not held under a trading model (classified by default as instruments at fair value).

Negative interest on financial assets is presented under "Interest and similar expenses"; negative interest on financial liabilities is presented under "Interest and similar income".

	:	31/12/2022		31/12/2021			
(in millions of euros)	Income	Expense	Net	Income	Expense	Net	
Financial assets and liabilities at amortized cost	4,058	(2,857)	1,201	2,286	(825)	1,461	
Central banks	586	(101)	485	29	(111)	(82)	
Interest on securities	99	(68)	30	86	(78)	8	
Receivables, loans and borrowings	3,374	(1,965)	1,409	2,172	(513)	1,658	
Banks	786	(1,498)	(713)	496	(386)	110	
Clients <sup>(a)</sup>	2,582	(466)	2,116	1,671	(127)	1,544	
Finance leases	5		5	5		5	
Debt securities and subordinated debt		(711)	(711)		(113)	(113)	
Lease liabilities		(12)	(12)		(11)	(11)	
Financial assets at fair value through other comprehensive income	118	0	118	25	0	25	
Interest on securities	118	0	118	25	0	25	
Loans and receivables	0		0	0		0	
Financial assets to be valued at fair value through profit or loss	36		36	53		53	
Loans and receivables	23		23	31		31	
Interest on securities	13		13	23		23	
Hedging derivatives	187	(233)	(46)	281	(400)	(119)	
TOTAL <sup>(B)</sup>	4,398	(3,090)	1,308	2,645	(1,225)	1,421	

(a) Including an expense of €10.2 million compared to an income of €35.3 million at December 31, 2021 concerning the impact of the extension of the SGLs ("catch up": re-estimation of future cash flows).

(b) At December 31, 2022, the negative interest on financial assets and liabilities amounted to -€176 million (-€205 million as at December 31, 2021) and €244.5 million (€372.9 million as at December 31, 2021) respectively.

## 6.2 Net fee and commission income

The method of accounting for fees and commissions received in respect of services or financial instruments depends on the ultimate purpose of the services rendered and the method of accounting for the financial instruments to which the service relates. The main accounting principles applying are presented in Note 5.18.

Fiduciary or similar fees and commissions are those that result in assets being held or invested on behalf of individual clients, pension schemes or other institutions. In particular, trust transactions cover Asset Management and custody activities performed on behalf of third parties. For certain funds managed by affiliates of Natixis Investment Managers, the contractual provisions of the prospectus stipulate the payment of a "performance fee" for any fund over-performance.

	:	31/12/2022		31/12/2021			
(in millions of euros)	Income	Expense	Total	Income	Expense	Total	
Interbank transactions	19	(4)	16	10	(3)	7	
Client transactions	593	(1)	592	675	(60)	615	
Securities transactions	60	(135)	(75)	65	(146)	(81)	
Payment services	31	(40)	(9)	29	(29)	0	
Financial Services	149	(586)	(437)	248	(546)	(298)	
Fiduciary transactions <sup>(a)</sup>	3,689	0	3,689	4,056	0	4,056	
Financing, guarantee, securities and derivative commitments	233	(259)	(27)	288	(156)	131	
Others	142	(16)	126	147	(13)	134	
TOTAL	4,916	(1,041)	3,875	5,518	(953)	4,566	

(a) Of which performance fees in the amount of €193 million (of which €97 million for Europe) at December 31, 2022, versus €587 million (of which €532 million for Europe) as at December 31, 2021.

# 6.3 Gains and losses on financial assets and liabilities at fair value through profit or loss

This item includes gains and losses on financial assets and liabilities at fair value through profit or loss, whether held for trading or designated under the fair value option or at fair value. This line item also includes interest on these instruments, except for those presented as interest income. "Hedging derivatives" include changes in the fair value of derivatives classified as fair value hedges, excluding interest, plus the symmetrical revaluation of the items hedged. They also include the "ineffective" portion of cash flow hedges.

(in millions of euros)	31/12/2022	31/12/2021
Net gains/(losses) on financial assets and liabilities excluding hedging derivatives	1,965	1,537
Net gains/(losses) on financial assets and liabilities held for trading (b)	(2,106)	2,650
o/w derivatives not eligible for hedge accounting	1,205	(7,630)
Net gains/(losses) on financial assets to be valued at fair value through profit or loss	(165)	7
Net gains/(losses) on financial assets and liabilities under the fair value option	4,047	(1,229)
Others	190	109
Hedging derivatives and revaluation of hedged items	22	(7)
Ineffective portion of cash flow hedges (CFH)	(5)	(18)
Ineffective portion of fair value hedges (FVH)	26	12
Changes in fair value hedges	599	179
Changes in hedged items	(573)	(167)
TOTAL <sup>(A)</sup>	1,987	1,531

(a) Insofar as the expenses and income presented in the income statement are classified by type and not by function, the net income of activities on financial instruments at fair value through profit or loss should be considered as a whole. The results presented above do not include the refinancing cost of these financial instruments, which is recorded in interest income or expenses.

(b) "Net gains/(losses) on financial assets and liabilities held for trading" include:

adjustments applied to the fair value of CDS entered into with monoline insurers: an increase in the adjustments was recorded in 2022 for €0.6 million compared to a decrease in adjustments of +€13 million (income) at December 31, 2021 (excluding currency impact), bringing the total stock of adjustments to €17.4 million at December 31, 2022 compared to €16.8 million at December 31, 2021;

as at December 31, 2022, a valuation adjustment recorded on the passive valuation of derivatives for own credit risk (DVA) of +€22.4 million (income) compared to an expense of -€4.1 million at December 31, 2021;

in addition, the value adjustment concerning the valuation of the counterparty risk (CVA) of financial assets is +€4.7 million (income) at December 31, 2022 compared with an expense of -€25.7 million as at December 31, 2021;

• the Funding Valuation Adjustment (FVA) used on uncollateralized derivatives or imperfectly collateralized derivatives is also recognized on this line in the amount of +€2.4 million (income) at December 31, 2022 versus -€16.1 million (expense) as at December 31, 2021.



# 6.4 Gains and losses on financial assets at fair value through other comprehensive income

The table below shows net gains and losses in financial assets at fair value through other comprehensive income recognized in net income over the period. They primarily consist of:

• income on the sale of debt instruments net of the impact of hedging instruments;

• dividends on equity instruments.

(in millions of euros)	31/12/2022	31/12/2021
Net gains on debt instruments	(19)	34
Net gains on loans and receivables		
Net gains on equity instruments (dividends)	68	94
TOTAL	49	128

Unrealized gains and losses recorded over the period are presented in the "Statement of net income (loss) and gains and losses recorded directly in other comprehensive income".

# 6.5 Net gains or losses resulting from the derecognition of financial instruments at amortized cost

This line item includes gains and losses resulting from the derecognition of debt securities and loans and receivables recognized at amortized cost, including the impact of hedging instruments.

(in millions of euros)	31/12/2022	31/12/2021
Gains or losses on derecognition of financial assets at amortized cost <sup>(a)</sup>	(45)	(8)
Gains or losses on derecognition of financial liabilities at amortized cost	(8)	(0)
TOTAL	(52)	(8)

(a) Including -€37.9 million for the novation with BPCE of subordinated loans issued by entities of the Insurance division.

## 6.6 Other income and expenses

Income and expenses from other activities include incidental income and expenses.

	:	31/12/2022		31/12/2021		
(in millions of euros)	Income	Expense	Net	Income	Expense	Net
Operating leases	3		3	31	0	31
Other related income and expenses	90	(95)	(6)	69	(79)	(10)
TOTAL	93	(95)	(3)	100	(79)	21

## 6.7 Operating expenses and depreciation, amortization, and impairments

Operating expenses mainly comprise payroll costs, including wages and salaries net of rebilled expenses, social security expenses and employee benefits such as pensions (defined benefit plans), and expenses relating to share-based payments recognized in accordance with IFRS 2. A breakdown of these expenses is provided in Note 10.

This item also includes all administrative expenses and external services.

(in millions of euros)	Notes	31/12/2022	31/12/2021
Personnel costs			
Wages and salaries	10.2	(2,626)	(2,864)
o/w share-based payments <sup>(a)</sup>		(59)	(17)
Pension benefits and other long-term employee benefits		(207)	(217)
Social security expenses		(540)	(613)
Incentive and profit-sharing plans		(126)	(138)
Payroll-based taxes		(63)	(88)
Others		(9)	(29)
Total Personnel costs		(3,570)	(3,949)
Other operating expenses			
Taxes and duties <sup>(b)</sup>		(307)	(214)
External services		(1,499)	(1,321)
Others		(14)	(25)
Total Other operating expenses		(1,820)	(1,560)
Total operating expenses		(5,390)	(5,509)
TOTAL DEPRECIATION, AMORTIZATION AND PROVISIONS FOR IMPAIRMENT OF PROPERTY, PLANT AND EQUIPMENT AND INTANGIBLE ASSETS		(266)	(349)

(a) The deferral expense recognized in 2022, concerning the cash-settled employee retention and performance Plan (ERPP) indexed to the value of the share, was -€58.4 million (compared to an expense of -€16 million at December 31, 2021).

(b) Of which a negative contribution of €228.9 million to the Single Resolution Fund (SRF) at December 31, 2022, versus a negative contribution of €136.7 million as at December 31, 2021.

Of which the Social Security and Solidarity Contribution (C3S) for -€21.4 million at December 31, 2022, versus -€13.9 million as at December 31, 2021.

Additionally, depreciation, amortization and impairment on property, plant and equipment and intangible assets include €3.2 million in accelerated depreciation for building arrangements that are to be released.



#### Cost of risk 6.8

This line item primarily includes income related to the recognition of credit risk as defined by IFRS 9:

- cash flows on provisions and impairments for 12-month and lifetime expected credit losses related to:
  - through other comprehensive income,
- · loan or guarantee commitments given that do not fit the definition of derivative financial instruments;
- debt instruments recognized at amortized cost or at fair value
- losses on irrecoverable loans, and recoveries of loans previously recognized as losses.

lease receivables,

		з	1/12/2022			31/12/2021				
(in millions of euros)	Charges	Net reversals	Write-offs not couered by provisions	Recoveries of bad debts written off	Net	Charges	Net reversals	Write-offs not couered by prouisions	Recoveries of bad debts written off	Net
Provisions for impairment of financial assets	(1,318)	1,017	(13)	13	(301)	(992)	849	(7)	6	(144)
Unimpaired financial assets – 12-month expected credit losses	(299)	283	0	0	(16)	(168)	149	0	0	(18)
Unimpaired financial assets – Lifetime expected credit losses	(637)	532	0	0	(105)	(490)	523	0	0	33
Impaired financial assets – Lifetime expected credit losses	(382)	203	(13)	13	(179)	(334)	176	(7)	б	(159)
Others	0	0	0	0	0	0	0	0	0	0
Contingency reserves	(429)	443	(0)	0	14	(519)	482	(0)	0	(37)
Financing commitments – 12-month expected credit losses	(113)	107	0	0	(6)	(104)	98	0	0	(6)
Financing commitments – Lifetime expected credit losses	(249)	243	0	0	(6)	(351)	329	0	0	(22)
Impaired financing commitments – Lifetime expected credit losses	(60)	83	0	0	23	(50)	47	0	0	(4)
Others	(7)	10	(0)	0	3	(13)	8	(0)	0	(6)
TOTAL	(1,747)	1,460	(14)	13	(287)	(1,511)	1,331	(7)	6	(181)
o/w:										
Reversals of surplus impairment provisions		1,460					1,331			
Reversals of utilized impairment provisions		334					576			
Sub-total reversals		1,794					1,907			
Write-offs covered by provisions		(334)					(576)			-
TOTAL NET REVERSALS		1,460					1,331			

This item also includes any impairments recorded in respect of proven default risks associated with counterparties of OTC instruments, booked as financial assets at fair value through profit or loss equal to -€20.5 million as at December 31, 2022 compared to -€7.6 million at December 31, 2021.

#### 6.9 Gains or losses on other assets

This item comprises capital gains and losses on the disposal of property, plant and equipment and intangible assets used in operations, as well as capital gains and losses on the disposal of investments in consolidated companies.

		31/12/2022				
(in millions of euros)	Investments in consolidated companies	Property, plant and equipment and intangible assets	Total <sup>(a)</sup>	Investments in consolidated companies	Property, plant and equipment and intangible assets	Total <sup>(b)</sup>
Net capital gains/(losses) on disposals	17	14	31	(61)	5	(56)
TOTAL	17	14	31	(61)	5	(56)

Including €16.4 million for the disposal of H2O (see Note 1.2.2) and €13.7 million for the disposal of the buildings owned by the real estate entities Altair I and (a) Altaïr II

Including -€84.2 million concerning H2O recognized in 2021 (see Note 2.6 to the financial statements as at December 31, 2021). (b)

(in millions of euros)	31/12/2022	31/12/2021
+ Net income (Group share)	1,800	1,403
+ Net income (Non-controlling interests)	58	106
+ Income tax expense	393	452
+ Income from discontinued operations	(985)	(379)
+ Impairment of goodwill		
- Share in net income of associates	(13)	(19)
= Consolidated net income/(loss) before tax, goodwill amortization and share in income of associates	1,253	1,563
+/- Permanent differences <sup>(a)</sup>	186	(21)
= Consolidated taxable income/(loss)	1,439	1,542
x Theoretical tax rate <sup>(b)</sup>	25.83%	28.40%
= Theoretical tax charge	(372)	(438)
+ Income taxed at reduced rates	0	(1)
+ Losses for the period not recognized for deferred tax purposes	8	29
+ Impact of tax consolidation	14	5
+ Difference in tax rates for foreign subsidiaries	13	19
+ Tax on prior periods and other tax items <sup>(c)</sup>	(56)	(66)
= Tax charge for the period	(393)	(452)
o/w: taxes payable	(609)	(468)
deferred tax	216	16

# 6.10 Reconciliation of the tax expense in the financial statements and the theoretical tax expense

(a) Permanent differences include the impact of the recognition of gains related to the sale of H2O by Natixis Investment Managers (-€16.4 million at December 31, 2022 compared with +€84.2 million at December 31, 2021), as well as the positive impact of non-tax deductible regulatory contributions amounting to +€174.0 million at December 31, 2022 versus +€89.1 million as at December 31, 2021. In 2021, Permanent differences include the effect of the end of the tax consolidation in France +€49.0 million.

(b) In 2022, the standard corporate tax rate fell to 25.83%.

(c) Including the effects of changes in deferred tax assets recognized on Natixis' losses in France. These effects are mainly due to the entry of the companies of the Natixis tax consolidation group, which ended on December 31, 2021, into the BPCE tax consolidation group as of January 1, 2022. This entry is accompanied by an option formulated by BPCE for the legal mechanism known as the extended base, allowing the losses of the former Natixis Group to be offset against the profits of the companies of the Natixis tax consolidation group. This option improves the future capacity to allocate the deficit and the tax savings related to this allocation are fully reallocated to Natixis.

### 6.11 Net income from discontinued operations

"Income from discontinued operations" includes:

- as at December 31, 2022, net income from the disposal of €985.3 million of entities related to the Insurance and Payments business lines recognized in fiscal year 2022 (see Note 1.2.1);
- as at December 31, 2021, the net income of entities related to the Insurance and Payments business lines to be transferred to BPCE (see Notes 1.2 and 2.8 to the financial statements of December 31, 2021) was €379 million, broken down into €559 million of net income before tax (of which €490 million on the Insurance business line and €69 million on the Payments business line), and an expense of -€180 million in income tax.

## Note 7 Notes to the balance sheet

### 7.1 Financial assets and liabilities at fair value through profit or loss

These assets and liabilities are measured at fair value at the reporting date, with changes in fair value, including interest, recognized in the income statement under "Net gains or losses on financial instruments at fair value through profit or loss", except for:

- interest on hedging derivatives and non-SPPI instruments recorded as interest income and expenses in the income statement; and
- changes in fair value attributable to own credit risk on financial liabilities designated at fair value through profit or loss, recorded in other comprehensive income as "Revaluation of own credit risk of financial liabilities designated at fair value through profit or loss".

# 7.1.1 Financial assets at fair value through profit or loss

The table below shows the breakdown of financial assets at fair value through profit or loss by instrument type.

Financial instruments that must be measured at fair value through profit or loss include debt instruments and non-SPPI loans (for which the classification criteria are provided in Note 5.1.2), and equity instruments that we have opted not to recognize in equity.

		31/12	/2022		31/12/2021			
(in millions of euros)	Financial assets held for trading	Financial assets to be valued at fair value through profit or loss <sup>(a)</sup>	Financial assets designated under the fair value option <sup>(b)</sup>	Total	Financial assets held for trading	Financial assets to be valued at fair value through profit or loss <sup>(a)</sup>	Financial assets designated under the fair value option <sup>(b)</sup>	Total
Securities	44,239	2,445	0	46,684	60,537	2,703	44	63,286
Debt instruments	14,205	1,637	0	15,843	18,962	1,721	44	20,727
Equity instruments	30,033	808		30,841	41,575	983		42,559
Financing against reverse repos <sup>(c)</sup>	73,655			73,655	72,742			72,742
Loans and receivables	4,490	881	0	5,371	4,607	1,329	0	5,936
Banks	0	0	0	0	0	377	0	377
Clients	4,490	881	0	5,371	4,607	952	0	5,559
Derivative instruments not eligible for hedge accounting <sup>(c)</sup>	68,795			68,795	54,725			54,725
Security deposits paid	18,081			18,081	15,338			15,338
TOTAL	209,260	3,326	0	212,586	207,949	4,032	44	212,025

(a) The criteria for classifying financial assets at fair value through profit or loss if they do not meet the SPPI criterion used by Natixis are provided in Note 5.1.2.

(b) Only in the case of an accounting mismatch as defined by IFRS 9 (see Note 5.1.5).

(c) The information presented takes into account the impact of offsetting carried out in accordance with IAS 32 (see Note 7.3).

### 7.1.2 Financial liabilities at fair value through profit or loss

The table below shows the breakdown of financial liabilities at fair value through profit or loss by instrument type.

		31/12/2022			31/12/2021	
(in millions of euros)	Financial liabilities issued for trading	Financial liabilities designated under the fair value option	Total	Financial liabilities issued for trading	Financial liabilities designated under the fair value option	Total
Note		7.1.2.1			7.1.2.1	
Securities	22,086	23,272	45,357	24,639	22,367	47,006
Debt securities	2	23,272	23,274	7	22,267	22,274
Subordinated debt	0	0	0	0	100	100
Short sales	22,084	0	22,084	24,632	0	24,632
Repurchased securities <sup>(a)</sup>	74,751	0	74,751	87,665	0	87,665
Liabilities	8	232	240	5	300	305
Due to banks	0	124	124	0	151	151
Customer deposits	8	42	50	5	36	41
Other liabilities	0	67	67	0	113	113
Derivative instruments not eligible for hedge accounting <sup>(a)</sup>	68,077	0	68,077	51,875	0	51,875
Security deposits received	16,968	0	16,968	13,776	0	13,776
TOTAL	181,891	23,504	205,394	177,961	22,667	200,628

(a) The information presented takes into account the impact of offsetting carried out in accordance with IAS 32 (see Note 7.3).

#### Conditions for classification of financial liabilities under the fair value option

Financial liabilities are designated at fair value through profit or loss when this choice provides more pertinent information or when the instruments incorporate one or more significant and separable embedded derivatives (see Note 5.1.5).

The use of the fair value option is considered to provide more pertinent information in two situations:

- where there is an accounting mismatch between economically linked assets and liabilities. In particular, the fair value option is used when hedge accounting conditions are not met: in such cases, changes in the fair value of the hedged item automatically offset changes in the fair value of the hedging derivative;
- where a portfolio of financial assets and liabilities is managed and recognized at fair value as part of a documented policy of asset and liability management.

Liabilities measured at fair value through profit or loss mainly comprise issues originated and structured on behalf of clients for which risks and hedging are collectively managed. These issues include significant embedded derivatives for which changes in value are neutralized, except for those allocated to own credit risk, by those of the derivative instruments hedging them.

		31/12	/2022		31/12/2021				
(in millions of euros)	Carrying amount	Accounting mismatch	Managed on a fair value basis	Embedded derivatives	Carrying amount	Accounting mismatch	Managed on a fair value basis	Embedded derivatives	
Due to banks	124	3		121	151	3		148	
Customer deposits	42	0		42	36	0		36	
Debt securities	23,272	19,567		3,704	22,267	18,661		3,606	
Subordinated debt	0				100	0		100	
Other liabilities	67	67		0	113	113		0	
TOTAL	23,504	19,637		3,867	22,667	18,777		3,890	

Some liabilities issued and recognized under the fair value option through profit or loss are covered by a guarantee. The effect of this guarantee is incorporated into the fair value of the liabilities.



#### 7.1.2.1 Financial liabilities under the fair value option and credit risk

The carrying amount of financial liabilities designated at fair value through profit or loss corresponds to their fair value shown on the balance sheet.

The amount contractually due on loans at maturity represents the principal amount outstanding at the reporting date, plus any accrued interest not yet due. The amount contractually due on securities represents their redemption value.

# Financial liabilities designated under the fair value option for which related credit risk is presented in "other comprehensive income"

		31/12/	2022		31/12/2021			
(in millions of euros)	Carrying amount	Amount contrac- tually due at maturity	Difference between carrying amount amount contrac- tually due at maturity	Cumulative changes in the fair value of financial liabilities, designated at fair value through profit or loss, attribu- table to credit risk	Carrying amount	Amount contrac- tually due at maturity	Difference between carrying amount amount contrac- tually due at maturity	Cumulative changes in the fair value of financial liabilities, designated at fair value through profit or loss, attribu- table to credit risk
Debt securities (a)	23,272	28,539	(5,267)	(306)	22,267	22,169	98	124
Subordinated debt (a)					100	100	0	(0)
TOTAL <sup>(B)</sup>	23,272	28,539	(5,267)	(306)	22,367	22,269	98	124

(a) Balancing payments relating to the early redemption of Natixis issues recognized in shareholders' equity over the 2022 fiscal year totaled -€1 million versus +€3 million over the 2021 fiscal year.

(b) The fair value, determined using the calculation method described in Note 7.5, recorded in respect of internal credit risk on Natixis issues, totaled +€305.8 million at December 31, 2022 versus -€123.9 million as at December 31, 2021.

Besides changes in the outstanding amount, this difference reflects changes in the Natixis spread since the close of the previous year's accounts.

#### Financial liabilities under the fair value option for which credit risk is recognized in net income

		31/12/2022		31/12/2021				
(in millions of euros)	Carrying amount	Amount contractually due at maturity	Difference between carrying amount and amount contractually due at maturity	Carrying amount	Amount contractually due at maturity	Difference between carrying amount and amount contractually due at maturity		
Due to banks	124	173	(49)	151	156	(5)		
Customer deposits	42	43	(1)	36	36	0		
Other debts	67	67	0	113	113	0		
TOTAL	232	282	(50)	300	305	(5)		

#### 7.1.3 Derivatives not eligible for hedge accounting

Derivative financial instruments not eligible for hedge accounting are classified as held for trading, irrespective of the period over which they are expected to be held.

	3	1/12/2022		31/12/2021		
(in millions of euros)	Notional	Assets	Liabilities	Notional	Assets	Liabilities
Organized market	332,572	1,238	785	377,929	1,621	1,579
Interest rate derivatives	260,816	0		305,422	0	
Currency derivatives	5			200		
Equity derivatives	70,977	1,238	785	71,583	1,621	1,579
Credit derivatives					0	0
Other contracts	775			724		
Over-the-counter	10,684,099	67,556	67,292	8,622,310	53,104	50,296
Interest rate derivatives	9,184,449	34,841	34,788	7,291,330	30,010	26,221
Currency derivatives	1,240,798	28,436	28,045	1,096,399	18,586	18,673
Equity derivatives	87,666	1,972	2,116	111,349	2,666	3,352
Credit derivatives	77,735	932	821	36,340	706	730
Other contracts	93,451	1,375	1,522	86,892	1,136	1,321
TOTAL	11,016,672	68,795	68,077	9,000,240	54,725	51,875
o/w banks	1,901,266	49,030	43,322	1,743,158	37,606	33,748
o/w other financial companies	8,466,760	10,990	13,053	6,607,114	9,569	11,745

The notional amounts of derivative financial instruments are merely an indication of the volume of the Group's business on the financial instruments market, and do not reflect the market risks associated with such instruments.

## 7.2 Hedging derivatives

Derivatives may only be designated as hedges if they meet the criteria set out in IAS 39 at inception and throughout the term of the hedge. These criteria include formal documentation that the hedging relationship between the derivatives and the hedged items is both prospectively and retrospectively effective. Hedging relationships are presumed to be effective when, retrospectively, changes in the value of the hedging instrument offset changes in the value of the hedged item within a range of 80-125%.

Cash flow hedges are mainly used by Natixis to hedge the overall interest rate risk.

Fair value hedging is used to hedge changes in the fair value of fixed-income securities on an individual basis, as well as comprehensive hedging of the interest-rate risk of Natixis Financial Products LLC according to the carve-out provisions of IAS 39.

	31/12/202	22	31/12/2021		
(in millions of euros)	Fair value assets	Fair value liabilities	Fair value assets	Fair value liabilities	
Cash flow hedges	164	48	62	29	
Over-the-counter	164	48	62	29	
Interest rate derivatives	164	48	62	29	
Currency derivatives					
Fair value hedges	552	285	127	259	
Over-the-counter	552	285	127	259	
Interest rate derivatives	552	285	127	259	
Currency derivatives					
TOTAL	716	333	190	288	



### 7.2.1 Fair value hedging of assets and liabilities

	Hedgi	ng of interest rat	e risk	Hedgi	ng of interest ra	te risk
-		31/12/2022			31/12/2021	
(in millions of euros)	Carrying amount	of which revaluation of the hedged portion	Hedged portion still to be deferred	Carrying amount	of which revaluation of the hedged portion	Hedged portion still to be deferred
Assets	14,467	(958)	(1)	17,194	71	0
Financial assets at fair value through other comprehensive income	7,699	(680)		10,171	(37)	
Fixed-income securities	7,699	(680)		10,171	(37)	
Equities and other variable-income securities						
Financial assets at amortized cost	6,768	(278)	(1)	7,023	108	0
Loans and receivables due from banks	5,322	(164)		5,364	99	0
Loans and receivables due from customers	1,427	(114)	(1)	1,660	9	
Fixed-income securities	20					
Liabilities	2,867	(191)	0	3,498	40	
Financial liabilities at amortized cost	2,867	(191)	0	3,498	40	
Amounts due to credit institutions	1,303	(86)	0	2,033	(3)	
Customer deposits	149	(5)		5	(0)	
Debt securities	1,306	(112)		1,331	1	
Subordinated debt	110	13		130	42	

### 7.2.2 Cash flow hedging of assets and liabilities

		31/12/2022		31/12/2021			
(in millions of euros)	Fair value of hedging derivative <sup>(a)</sup>	o/w effective portion	o/w ineffective portion	Fair value of hedging derivative <sup>(a)</sup>	o/w effective portion	o/w ineffective portion	
Hedging of interest rate risk	116	110	6	33	30	3	
Currency hedging				(25)	(20)	(4)	
TOTAL	116	110	6	9	10	(1)	

(a) The asset and liability fair value of the hedging derivatives is presented in net terms.

#### 7.2.2.1 Cash flow hedging - Analysis of other items of comprehensive income

(in millions of euros)	01/01/2021	Change in effective portion	Reclassi- fication of effective portion in income	Hedged item partially or fully settled	31/12/2021	Change in effective portion	Reclassi- fication of effective portion in income	Hedged item partially or fully settled	Change in conso- lidation scope <sup>(a)</sup>	31/12/2022
Amount of OCI for CFH										
transactions	5	(41)	66	16	46	81	(5)	1	20	143
TOTAL	5	(41)	66	16	46	81	(5)	1	20	143

(a) Corresponds to the recycling of unrealized reserves from the Insurance business line due to the contribution to BPCE (see Note 1.2.1).

The hedged portion still to be deferred came to €34 million at December 31, 2022 and €37 million as at December 31, 2021.

## 7.3 Offsetting off financial assets and liabilities

The table below presents the amounts offset on the Natixis balance sheet meeting the criteria set out in IAS 32, as well as the impacts linked to the existence of an enforceable right of set-off under a master netting arrangement or similar agreements that do not meet the criteria set out in IAS 32 dealing with offsetting.

The net amount of financial assets and financial liabilities recognized (including amounts not offset on the balance sheet which may or may not be subject to master netting arrangements or similar agreements), after deducting the gross offset amounts, correspond to the gross balances presented on the balance sheet.

The gross offset amounts in the balance sheet reflect repurchase agreements and derivative transactions, most of which carried out with clearing houses, for which the criteria set out in IAS 32 are met:

- for listed derivatives, the positions recorded under the respective asset and liability items for:
  - index options and futures options are offset by maturity and by currency,
  - equity options are offset by ISIN code and maturity date;
- for OTC derivatives, the information is presented in consideration of the effects of the currency offset between asset valuations, liability valuations and variations in margin;

- for repurchase agreements, Natixis records in its balance sheet the net amount of repurchase and reverse repurchase agreements entered into with the same counterparty, and which:
  - have the same maturity date,
  - are operated via the same custodian or settlement platform,
  - are made in the same currency.

OTC derivatives handled with the clearing houses LCH Clearnet Ltd, Eurex Clearing AG and CME Clearing are not subjected to accounting offsets in the sense of IAS 32, but rather a daily liquidation (application of the settlement to market principle, as provided by those three clearing houses so that margin calls are considered a routine liquidation of derivatives, rather than security deposits as before).

These tables also show the impacts of master arrangements or similar agreements corresponding to derivative amounts or outstanding repos covered by master netting arrangements or similar agreements under which the net settlement criterion or the simultaneous settlement of assets and liabilities cannot be demonstrated or for which the right to set-off cannot be exercised except in the event of the default, insolvency or bankruptcy of one or more counterparties. These amounts are not offset on the balance sheet.

#### 7.3.1 Financial assets

		31/12/2022		31/12/2021			
	Gross amount of financial assets offset in the balance sheet	of financial liabilities	Net amount of financial assets recognized in the balance sheet	Gross amount of financial assets offset in the balance	of financial liabilities offset in the	Net amount of financial assets recognized in the balance sheet	
(in millions of euros)	(α)	(b)	(c) = (a) - (b)	(α)	(b)	(c) = (a) - (b)	
Financial assets at fair value through profit or loss	164,559	22,109	142,450	162,053	34,586	127,467	
Derivatives	71,156	2,361	68,795	57,817	3,091	54,725	
Repurchase agreements	93,403	19,748	73,655	104,237	31,495	72,742	
Hedging derivatives	828	112	716	226	37	190	
Loans and receivables due from credit institutions	2,532	1,000	1,533	3,683	1,850	1,833	
Repurchase agreements	2,532	1,000	1,533	3,683	1,850	1,833	
Customer loans and receivables	1,576	0	1,576	3,035	0	3,035	
Repurchase agreements	1,576	0	1,576	3,035	0	3,035	
TOTAL	169,496	23,220	146,275	168,998	36,473	132,525	

		31/12/	2022			31/12/	2021	
	Net amount of financial assets recognized in the balance sheet	Impact of master netting and similar agreements <sup>(a)</sup>	of master netting Guarantees and similar received		Net amount of financial assets recognized in the balance sheet	Impact of master netting and similar agreements <sup>(a)</sup>	Guarantees received in cash	Net exposure
(in millions of euros)	(c)	(d)	(f)	(g) = (c) - (d)	(c)	(d)	(f)	(g) = (c) - (d)
Derivatives	69,511	43,082	11,411	15,018	54,915	34,773	9,253	10,889
Repurchase agreements	76,764	75,360	40	1,364	77,610	75,990	8	1,612
TOTAL	146,275	118,443	11,451	16,382	132,525	110,763	9,260	12,501

(a) Including guarantees received in the form of securities.



### 7.3.2 Financial liabilities

		31/12/2022			31/12/2021	
	of financial assets offset in the	Gross amount of financial liabilities offset in the balance sheet	Net amount of financial assets recognized in the balance sheet	Gross amount of financial assets offset in the balance sheet	Gross amount of financial liabilities offset in the balance sheet	Net amount of financial assets recognized in the balance sheet
(in millions of euros)	(α)	(b)	(c) = (a) - (b)	(a)	(b)	(c) = (a) - (b)
Financial assets at fair value through profit or loss	164,939	22,111	142,828	174,128	34,589	139,540
Derivatives	70,441	2,363	68,077	54,969	3,094	51,875
Repurchase agreements	94,499	19,748	74,751	119,160	31,495	87,665
Hedging derivatives	442	110	333	322	34	288
Loans and receivables due from credit institutions	2,617	1,000	1,617	7,835	1,850	5,985
Repurchase agreements	2,617	1,000	1,617	7,835	1,850	5,985
Customer loans and receivables	130	0	130	797	0	797
Repurchase agreements	130	0	130	797	0	797
TOTAL	168,128	23,220	144,908	183,083	36,473	146,610

		31/12/	2022			31/12/	2021	
	Net amount of financial assets recognized in the balance sheet	Impact of master netting and	Guarantees received in cash	Net exposure	Net amount of financial assets recognized in the balance sheet	Impact of master netting and similar agreements <sup>(a)</sup>	Guarantees received in cash	Net exposure
(in millions of euros)	(c)	(d)	(f)	(g) = (c) - (d)	(c)	(d)	(f)	(g) = (c) - (d)
Derivatives	68,410	44,868	9,945	13,596	52,163	35,681	8,899	7,582
Repurchase agreements	76,498	75,967	19	512	94,447	93,110	1	1,337
TOTAL	144,908	120,835	9,964	14,109	146,610	128,791	8,899	8,919

(a) Including guarantees given in the form of securities.

## 7.4 Financial assets at fair value through other comprehensive income

This line item covers debt instruments managed under a "hold to collect and sell" business model, with cash flows that meet SPPI criteria (see Note 5.1.4), such as debt instruments held in the liquidity reserve and equity instruments that Natixis has irrevocably opted to measure at fair value through other comprehensive income.

		31/12/	2022		31/12/2021					
	Debt instru	ıments			Debt instru	iments				
(in millions of euros)	Unimpaired financial assets <sup>(a)</sup>	Impaired financial assets <sup>(b)</sup>	Equity instruments	Total	Unimpaired financial assets <sup>(a)</sup>	Impaired financial assets <sup>(b)</sup>	Equity instruments	Total		
Note	7.4.1	7.4.1	7.4.2		7.4.1	7.4.1	7.4.2			
Securities	8,743		810	9,553	11,101		1,022	12,122		
Loans and receivables										
TOTAL	8,743		810	9,553	11,101		1,022	12,122		

(a) Comprises unimpaired financial assets for which value adjustments are calculated based on 12-month expected credit losses (Stage 1) or lifetime expected credit losses (Stage 2).
 (b) Impaired financial assets (Stage 3) are assets for which a default event has been identified as defined in Article 178 of the EU Regulation of June 26, 2013 on regulatory requirements for credit institutions.

# 7.4.1 Reconciliation table for financial assets at fair value through other recyclable comprehensive income

The tables below show, for each class of instrument, changes over the 2022 fiscal year in accounting items and impairments and provisions related to financial assets at fair value through recyclable equity.

		Financia	al assets at	fair valu	e through o	other recy	clable comp	orehensive	income	
	which expe losses ar	d assets for ected credit e measured r 12 months (S1 bucket)		cted credit			Assets in origination/	mpaired on acquisition		Total
(in millions of euros)	Gross carrying amount	Value adjust- ment for credit losses	Gross carrying amount	Value adjust- ment for credit losses						
BALANCE AS AT 01/01/2021	12,551	(1)	0	0	0	0	0	0	12,551	(1)
New originated or acquired contracts	1,648	(0)							1,648	(0)
Changes in contractual cash flows not giving rise to derecognition										
Variations linked to changes in credit risk parameters (excluding transfers)	(1,818)	0							(1,818)	0
Financial asset transfers										
Transfers to S1										
Transfers to S2										
Transfers to S3										
Contracts fully repaid or sold during the period	(1,485)	0							(1,485)	0
Impairment in value (write-off)										
Variations linked to changes in exchange rates	205	(0)							205	(0)
Changes in the model used										
Other movements	0	0								0
BALANCE AS AT 31/12/2021	11,101	(0)							11,101	(0)
New originated or acquired contracts	6,636	(0)							6,636	(0)
Changes in contractual cash flows not giving rise to derecognition										
Variations linked to changes in credit risk parameters (excluding transfers)	(1,433)	(0)							(1,433)	(0)
Financial asset transfers										
Transfers to S1										
Transfers to S2										
Transfers to S3										
Contracts fully repaid or sold during the period	(7,749)	0							(7,749)	0
Impairment in value (write-off)										
Variations linked to changes in exchange rates	190	(0)							190	(0)
Changes in the model used										
Other movements	(0)								(0)	
BALANCE AS AT 31/12/2022	8,744	(1)							8,744	(1)



### 7.4.2 Equity instruments at fair value through other comprehensive income

			31/12/2022					31/12/2021	1			
			recognized the period		recognition r the period			recognized r the period	Derecognition ouer the period			
(in millions of euros)	Fair value	Equity instruments held as at 31/12/2022	Equity instruments dereco- gnized during the period	Fair value on date of sale	Cumulative profit or loss on date of sale	Fair value	Equity instruments held as at 31/12/2020	Equity instruments dere- cognized during the period	Fair value on date of sale	Cumulative profit or loss on date of sale		
Investments in unconsolidated companies	657	68	0	247	27	1,022	94	0	37	7		
Other equity instruments	152	0	0	0	0	0	0	0	0	0		
TOTAL	810	68	0	247	27	1,022	94	0	37	7		

# 7.5 Fair value of financial assets and liabilities carried at fair value in the balance sheet

For financial reporting purposes, the fair value of financial and non-financial instruments has been broken down in accordance with a fair value hierarchy that reflects the observability of the models and parameters used to make these assessments (see Note 5.6). The three levels of the fair value hierarchy are presented below.

For derivative instruments, fair values are broken down based on the dominant risk factor, i.e. primarily interest rate risk, foreign exchange risk, credit risk and equity risk:

		31/12/2	2022		31/12/2021					
Assets (in millions of euros)	Carrying amount	Level 1	Level 2	Level 3	Carrying amount	Level 1	Level 2	Level 3		
Financial assets held for trading	140,465	57,830	78,098	4,537	153,223	56,414	92,956	3,853		
o/w debt instruments in the form of securities	14,205	11,804	2,238	164	18,962	16,592	2,135	235		
o/w equity instruments	30,033	28,363	1,665	5	41,575	39,822	1,747	6		
o/w loans and receivables	78,146		73,777	4,368	77,349		73,737	3,612		
o/w security deposits paid	18,081	17,663	418		15,338		15,338			
Derivative instruments not eligible for hedge accounting (positive fair value)	68,795	75	66,291	2,429	54,725	312	51,596	2,817		
o/w interest rate derivatives	34,841		33,700	1,141	30,010	0	29,166	844		
o/w currency derivatives	28,436	4	27,776	655	18,586		17,900	686		
o/w credit derivatives	932		817	116	706		515	191		
o/w equity derivatives	3,210		2,856	355	4,287	0	3,193	1,094		
o/w other	1,375	71	1,142	162	1,137	312	822	3		
Financial assets to be valued at fair value through profit or loss	3,326	920	277	2,130	4,032	1,158	940	1,935		
o/w equity instruments	809	1		808	983	208	0	775		
o/w debt instruments in the form of securities	1,637	919	58	660	1,721	949	107	665		
o/w loans and receivables	881		219	662	1,329		833	496		
Financial assets designated under the fair value option					44			44		
o/w debt instruments in the form of securities					44			44		
o/w loans and receivables										
Hedging derivatives (assets)	716		716		190		190			
o/w interest rate derivatives	716		716		190		190			
Financial assets at fair value through other comprehensive income	9,553	8,480	370	703	12,121	11,017	456	648		
o/w equity instruments	810	101	6	703	1,020	372	0	648		
o/w debt instruments in the form of securities	8,743	8,379	365		11,101	10,645	456			
o/w loans and receivables										
TOTAL	222,855	67,305	145,752	9,799	224,336	68,901	146,138	9,298		

Consolidated financial statements and notes

		31/12/2	2022			31/12/	2021	
Liabilities (in millions of euros)	Carrying amount	Level 1	Level 2	Level 3	Carrying amount	Level 1	Level 2	Level 3
Financial liabilities held for trading	39,054	38,640	396	18	38,416	24,488	13,907	21
o/w securities issued for trading purposes	22,086	21,672	395	18	24,640	24,488	130	21
o/w security deposits received	16,968	16,968			13,776		13,776	
Derivative instruments not eligible for hedge accounting (negative fair value)	68,077	143	65,779	2,155	51,875	143	48,876	2,857
o/w interest rate derivatives	34,788		33,416	1,372	26,221		25,531	690
o/w currency derivatives	28,045	2	27,817	226	18,673		18,117	556
o/w credit derivatives	821		692	129	730		514	216
o/w equity derivatives	2,901		2,507	395	4,931	0	3,583	1,347
o/w other	1,522	141	1,348	33	1,321	142	1,131	48
Other financial liabilities held for trading	74,759	8	74,548	203	87,670		87,257	412
Financial liabilities designated under the fair value option	23,504	67	14,295	9,142	22,667	112	12,887	9,668
o/w securities under the fair value option	23,272		14,177	9,095	22,367		12,803	9,564
o/w other financial liabilities under the fair value option	232	67	117	48	300	112	83	105
Hedging derivatives (liabilities)	333		333		288		288	
o/w interest rate derivatives	333		333		288		288	
TOTAL	205,727	38,858	155,351	11,518	200,915	24,743	163,214	12,959

# a) Level 1: Measurement using prices quoted on liquid markets

Level 1 comprises instruments whose fair value is determined based on directly usable prices quoted on active markets.

This mainly includes securities listed on a stock exchange or traded continuously on other active markets, derivatives traded on organized markets (futures, options, etc.) whose liquidity can be demonstrated, and mutual fund units whose NAV is determined and reported on a daily basis.

# b) Level 2: Measurement using observable market models and parameters

Level 2 fair value comprises instruments other than those mentioned in Level 1 fair value and instruments measured using a valuation technique incorporating inputs that are either directly observable (prices) or indirectly observable (price derivatives) through to maturity. This mainly includes:

#### Simple instruments

Most OTC derivatives, swaps, credit derivatives, forward rate agreements, caps, floors and plain vanilla options are traded in active markets, i.e. liquid markets in which trades occur regularly. These instruments are valued using generally accepted models (discounted cash flow method, Black & Scholes model, interpolation techniques), and on the basis of directly observable inputs. For these instruments, the extent to which models are used and the observability of inputs have been documented.

Instruments measured using Level 2 inputs also include:

 securities that are less liquid than those classified as Level 1, whose fair value is determined based on external prices put forward by a reasonable number of active market makers and which are regularly observable without necessarily being directly executable (prices mainly taken from contribution and consensus databases); where these criteria are not met, the securities are classified as Level 3 fair value;

- securities not listed on an active market whose fair value is determined on the basis of observable market data, for example use of market data from comparable companies, or multiples method based on techniques commonly used by market players;
- mutual fund units whose NAV is not determined and published on a daily basis, but are subject to regular reporting or offer observable data from recent transactions;
- debt issues measured under the fair value option where the underlying derivatives are classified in Level 2.

Issuer credit risk is also considered as observable. The valuation of the "issuer credit risk" component is based on the discounted cash-flow method, using inputs such as yield curves, revaluation spreads, etc. For each issue, this valuation represents the product of its remaining notional amount and its sensitivity, taking into account the existence of calls, and based on the difference between the revaluation spread (based on BPCE's cash reoffer curve at December 31, 2022, as on previous reporting dates) and the average issue spread. Changes in the issuer spread are generally not material for issues with an initial maturity of less than one year.

#### **Complex instruments**

Some more hybrid and/or long-maturity financial instruments are measured using a recognized model on the basis of market inputs derived from observable data such as yield curves, implied volatility layers of options, market consensus data or active OTC markets.

The main models for determining the fair value of these instruments are described below by type of product:

 equity products: equity products generally have their own characteristics that justify the choice of model.

The main models used for equity products are local volatility, local volatility combined with the one-factor Hull & White (H&W1F) model, as well as the Local Stochastic Volatility ("LSV") models, and may be available in a single or multiple underlying framework.



The local volatility model treats volatility as a function of time and the price of the underlying. Its main property is that it considers the implied volatility of the option (derived from market data) relative to its exercise price.

The hybrid local volatility combined with H&W1F consists of combining the local volatility model described above with a one-factor Hull & White model, described below (see fixed-income products).

The LSV Model is based on joint diffusion of the underlying asset and its volatility (two factors in total), with a local volatility function (called a "decorator") in order to be consistent with all of the vanilla options;

• fixed-income products: fixed-income products generally have specific characteristics which justify the choice of model.

The main models used to value and manage fixed-income products are the one-factor (HW1F) and two-factor (HW2F) Hull & White models, or a one-factor stochastic volatility model (HW1FVS).

The HW1F model makes it possible to model the yield curve with a single Gaussian factor and one calibration of the vanilla rate options.

The HW2F model makes it possible to model the yield curve with two factors and one calibration of the vanilla rate options and spread-option instruments.

The HW1VS model makes it possible to jointly model the Gaussian factor representing the yield curve and its volatility (like the LSV model for equity);

 currency products: currency products generally have specific characteristics which justify the choice of model.

The main models used to value and manage currency products are local volatility and stochastic models (like the LSV model for the equity scope), as well as the hybrid models combining an underlying currency model with two one-factor Hull & White models to understand domestic and foreign economies' fixed-income curves;

• credit derivatives: products generally have specific characteristics that justify the choice of model.

The main models used for the valuation and management of credit products are the Hull & White credit factor model (HW1F Credit) and the hybrid Bi-Hull & White Rate-Credit model (Bi-HW Rate/Credit).

The HW1F Credit model is used to disseminate the credit curve (CDS curve) with a Gaussian factor.

The Bi-HW Rate/Credit model enables the yield curve and the credit curve to be disseminated jointly each with a Gaussian factor correlated with each other;

 commodities products: commodities products generally have their own characteristics that justify the choice of model.

The main models used for the valuation and management of commodities products are the Black & Scholes models, with local volatility and local volatility combined with the Hull & White 1-factor (H&W1F), an extended version for all of these models to a multi-framework underlying asset to manage all futures of the commodity family.

The Black & Scholes model is based on a log-normal dynamic of the underlying asset and a deterministic volatility assumption.

The local volatility model treats volatility as a function of time and the price of the underlying. Its main property is that it considers the implied volatility of the option (derived from market data) relative to its exercise price.

The H&WIF model consists of combining the local volatility model described above with a one-factor Hull & White model, also described above (see fixed-income products).

Inputs relating to all such Level 2 instruments were demonstrated to be observable and documented. From a methodology perspective, observability is based on four inseparable criteria:

- inputs are derived from external sources (primarily a recognized contributor, for example);
- they are updated periodically;
- they are representative of recent transactions;
- their characteristics are identical to the characteristics of the transaction. If necessary, a proxy may be used, provided that the relevance of such an arrangement is demonstrated and documented.

The fair value of instruments obtained using valuation models is adjusted to take account of liquidity risk (bid-ask), counterparty risk, the risk relating to the cost of financing uncollateralized or imperfectly collateralized derivatives, own credit risk (measurement of liability derivative positions), modeling risk and input risk.

The margin generated when these instruments begin trading is immediately recognized in income.

# c) Level 3: Fair value measurement using non-observable market data

Level 3 comprises instruments measured using unrecognized models and/or models based on non-observable market data, where they are liable to materially impact the valuation. This mainly includes:

- unlisted shares whose fair value could not be determined using observable inputs;
- Private Equity securities not listed on an active market, measured at fair value with models commonly used by market participants, in accordance with International Private Equity Valuation (IPEV) standards, but which are sensitive to market fluctuations and whose fair value determination necessarily involves a judgment call;
- hybrid interest rate and currency derivatives and credit derivatives that are not classified in Level 2;
- loans in the syndication process for which there is no secondary market price;
- loans in the securitization process for which fair value is determined based on an expert appraisal;
- the loan trading activity for which the market is illiquid;
- investment property whose fair value is obtained using a multi-criteria approach based on the capitalization of rents at the market rate combined with a comparison with market transactions;
- instruments with a deferred day-one margin;
- mutual fund units for which the fund has not published a recent NAV at the valuation date, or for which there is a lock-up period or any other constraint calling for a significant adjustment to available market prices (NAV, etc.) given the low liquidity observed for such securities;

- debt issues measured under the fair value option which are classified in Level 3 where the underlying derivatives are classified in Level 3. The associated "issuer credit risk" is deemed observable and thus classified in Level 2;
- CDS contracted with monoline insurers, for which the valuation model used to measure impairments has moved more in line, in terms of method, with the adjustment made for counterparty risk (Credit Valuation Adjustment – CVA). It also takes account of the expected depreciation of exposures and the counterparty spread implied from market data;
- plain vanilla derivatives are also classified as Level 3 in the fair value hierarchy when exposure is beyond the liquidity horizon determined by underlying currencies or by volatility surface (e.g. certain foreign currency options and volatility caps/floors).

In accordance with Regulation No. 2019/876 of May 20, 2019 (CRR II) amending European Regulation No. 575/2013 of June 26, 2013 (CRR) regarding the requirements of Pillar III, for each of the models used, a description of the crisis simulations applied and of the ex post control framework (validation of the accuracy and consistency of internal models and modeling procedures) is given in Section 3.2.6 of Chapter [3] "Risk factors, risk management and Pillar III".

Under IFRS 9, day-one profit should be recognized only if it is generated by a change in the factors that market participants would consider in setting a price, i.e. only if the model and parameters input into the valuation are observable.

If the selected valuation model is not recognized by current market practices, or if one of the inputs significantly affecting the instrument's valuation is not observable, the trading profit on the trade date cannot be recognized immediately in the income statement. It is taken to income on a straight-line basis over the life of the transaction or until the date the inputs become observable. Any losses incurred at the trade date are immediately recognized in the income statement.

At December 31, 2022, instruments for which the recognition of day-one profit/loss has been deferred included:

- multiple equity and index underlying structured products;
- mono-underlying structured products indexed to sponsored indices;
- synthetic loans;
- options on funds (multi-asset and mutual funds);
- structured fixed-income products;
- securitization swaps.



Main types of products	Valuation techniques used	Main unobservable data	Unobservable data ranges min - max (Dec 2022)
Sticky CMS/Volatility Bond	Valuation models for interest rate options	Mean-reversion parameters	[0.5%; 2.5%]
Callable Spread Options and Corridor Callable Spread Options	Model representing several yield curve factors	Mean-reversion spread	[0%; 30%]
Bermuda Accreting		Accreting Factor	[71%; 94%]
Volatility cap/floor	Valuation models for interest rate options	Interest rate vol.	[41%; 182%]
Plain vanilla derivatives and	Different equity option valuation models,	Equity volatility	[1%; 176%]
complex derivatives, equity basket or funds	equity baskets or funds	Fund volatility	[2%; 33%]
		Stock/stock correlations	[13.05%; 95.84%]
		Repo for general collateral baskets	[(0.76)%; 1.15%]
Forex derivatives	Forex options valuation model	Forex volatility	[2.9673%; 19.3765%]
Long-term	Hybrid fixed income/forex options	Correlation between forex rates and	[(40)%; 60%]
PRDC/PRDKO/TARN	valuation model	interest rates as well as long-term volatility levels	[2.9673%; 19.3765%]
CDO	The default rates are based on the market prices of the underlying PFI bonds and the recovery rates are based on historical ratings agency data	Correlation between the assets, base spread between the cash asset and derivative asset, recovery rate	[70%; 80%]
Securitization swaps	Discounted cash flow expected based on the underlying portfolio's early redemption assumptions	Prepayment rate	[16.49%; 50.42%]
Hybrid equity/fixed	Hybrid model coupling an equity	Equity-Forex correlations	[(99.30)%; 99.98%]
income/forex (FX) derivatives	diffusion, a FX diffusion and a fixed income diffusion	Equity-Rate correlations	[14%; 33%]
		Fixed Income/Forex correlations	[(19)%; 44%]
Helvetix: Strip of long-term options, Strip of quanto options, Strip of digital options	Black & Scholes model	EURCHF/EURUSD correlation	[7%; 46%]
Helvetix: Spread options and digital spread options	Gaussian copula	USDC HF & EURCHF long-term volatility	USDCHF volatility: [8.9918%; 12.2943%] EURCHF volatility: [7.1346%; 8.9918%]

For these instruments, the following table provides the main unobservable inputs as well as value ranges.

#### d) Natixis' policy on transfers between fair value levels

Fair value transfers are examined and approved by the Fair Value Levels Committee, which brings together the Finance and Risk functions and the Business lines. To do this, the Fair Value Levels Committee relies on observability studies of valuation models and/or parameters that are carried out periodically.

These fair value transfers are also presented to the Valuation Steering Committee, which validated, during the first half of 2022, transfers of margin calls from Level 2 to Level 1 fair value, due to a methodological refinement. As a reminder, the main reclassifications carried out at December 31, 2021 (see Note 7.5.1.) concerned:

- to fair value Level 3 OTC derivatives and issues due to a methodological refinement in the observability of market parameters;
- from fair value Level 1 to fair value Level 2 of listed derivatives due to a methodological refinement;
- to fair value Level 3 the loan trading activity due to the illiquidity of the market;
- reductions that have been transferred to fair value Level 2 in order to harmonize the fair value of the reductions.

# 7.5.1 Financial assets and liabilities at fair value measured using Level 3 of the fair value hierarchy

#### December 31, 2022

			nd losses re in the perio		Transactio out in the			assificatio the perioc				
		In income	statement									
<b>Financial assets</b> (in millions of euros)	Level 3 opening balance as at 01/01/2022	On out- standing transac- tions at the reporting date	On transac- tions expired or redeemed in the period	In gains and losses recorded directly in equity	Procu- rement/ Issues	Sales/ Redemp- tions	Outside Level 3	To Level 3	Other reclassi- fications	Change in conso- lidation scope	Trans- lation adjust- ments	Level 3 closing balance 31/12/2022
Financial assets held for trading	3,853	130	74		11,142	(10,790)	(217)	249			96	4,537
o/w debt instruments in the form of securities	235	(36)	8		124	(170)	(20)	9			13	164
o/w equity instruments	6	24			271	(491)	(2)	198				5
o/w loans and receivables	3,612	142	67		10,747	(10,129)	(195)	42			83	4,368
Derivative instruments not eligible for hedge accounting (positive fair value)	2,817	299	(655)		1,028	(1,372)	(595)	712		2	194	2,429
o/w interest rate	2,017	2,,,	(000)		1,020	(1,072)	(050)	,12		-	174	2,425
derivatives	844	(52)	(97)		211	(121)	(52)	410			(2)	1,141
o/w currency derivatives	686	86	(199)		53	(146)	(310)	273			210	654
o/w credit derivatives	191	(49)	(24)		18	(15)	(5)	6			(7)	116
o/w equity derivatives	1,094	142	(335)		714	(1,046)	(228)	22			(8)	355
o/w other	2	172	(1)		32	(45)		1		2		163
Other financial assets held for trading												
Financial assets to be valued at fair value through profit or loss	1,934	17	(15)		617	(307)	(152)		1		35	2,130
o/w equity instruments	774	84	(15)		14	(60)			1		11	808
o/w debt instruments in the form of securities	665	(8)			228	(228)					3	660
o/w loans and receivables	496	(59)			375	(19)	(152)				21	662
Financial assets designated under the fair value option	44					(48)					3	
o/w debt instruments in the form of securities	44					(48)					3	
o/w equity instruments												
o/w loans and receivables												
Financial assets at fair value through other comprehensive income	648	61		(138)	155	(61)			2		34	703
o/w equity instruments	648	61		(138)	155	(61)			2		34	703
o/w debt instruments in the form of securities												
o/w loans and receivables												
TOTAL FINANCIAL ASSETS RECORDED AT FAIR VALUE	9,298	507	(596)	(138)	12,942	(12,578)	(964)	961	3	2	362	9,799



		Gains	and losses r in the perio		Transactio out in th			assificatio the period				
		In income	statement									
Financial liabilities (in millions of euros)	Level 3 opening balance as at 01/01/2022	On out- standing transac- tions at the reporting date	On transact- ions expired or redeemed in the period	In gains and losses recorded directly in equity	Procu- rement/ Issues	Sales/ Redemp- tions	Outside Level 3	To Level 3	Other reclassi- fications	Change in conso- lidation scope <sup>(a)</sup>	Trans- lation adjust- ments	Level 3 closing balance 31/12/2022
Securities held for trading	21				26	(46)		18				18
Derivative instruments not eligible for hedge accounting (negative fair value)	2,857	215	(864)		1,624	(1,675)	(631)	801			(170)	2,155
o/w interest rate derivatives	690	158	(39)		168	(93)	(46)	531			4	1,372
o/w currency derivatives	556	(21)	(33)		50	(124)	(451)	238			11	226
o/w credit derivatives	216	(41)	(66)		58	(12)	(21)	2			(6)	129
o/w equity derivatives	1,347	78	(712)		1,336	(1,431)	(64)	20			(180)	395
o/w other	48	42	(14)		11	(15)	(48)	9			1	33
Other financial liabilities held for trading	412	(23)	(10)		100	(280)					4	203
Financial liabilities under the fair value option through profit or loss	9,668	(1,366)	185		6,453	(6,191)	(970)	201		1,015	147	9,142
O/w securities under the fair value option	9,564	(1,358)	185		6,438	(6,189)	(907)	201		1,015	147	9,095
O/w other financial liabilities under the fair value option	105	(8)			16	(2)	(63)					48
TOTAL FINANCIAL LIABILITIES RECOGNIZED AT FAIR VALUE	12,959	(1,174)	(689)		8,203	(8,192)	(1,601)	1,020		1,015	(19)	11,518

(a) Corresponds to the issues issued by Natixis S.A. and subscribed by the Insurance business line transferred to BPCE during the first quarter of 2022 (see Note 1.2.1 and Note 2.3).

#### December 31, 2021

		Gains	and losses i in the perio		Transactio out in th			classificati the period				
		In income	statement									
Financial assets (in millions of euros)	Level 3 opening balance as at 01/01/2021*	On out- standing trans- actions at the reporting date	On trans- actions expired or redeemed in the period	In gains and losses recorded directly in equity	Procu- rement/ Issues	Sales/ Redemp- tions	Outside Level 3	To Level 3	Other reclassi- fications <sup>(b)</sup>	- dation	Trans- lation adjust- ments :	Level 3 closing balance 31/12/2021
Financial assets held for trading	2,062	1,121	22		18,538	(18,118)	(258)	416	(9)		79	3,853
o/w debt instruments in the form of securities	98	(34)	7		162	(143)	(21)	156			11	235
o/w equity instruments		(70)			448	(536)		173	(9)			6
o/w loans and receivables	1,964	1,226	15		17,928	(17,438)	(237)	87			68	3,612
Derivative instruments not eligible for hedge accounting (positive												
fair value)	1,757	1,083	55		809	(1,330)	(188)	563	26		43	2,817
o/w interest rate derivatives	545	138	(31)		16	(147)	(161)	479			5	844
o/w currency derivatives*	484	(63)	(31)		243	(74)	85	29	(2)		16	686
o/w credit derivatives	184	(10)	(29)		5	(13)	(2)	19	28		10	191
o/w equity derivatives	544	1,016	147		545	(1,095)	(110)	36			11	1,094
o/w other		2					1					2
Other financial assets held for trading												
Financial assets to be valued at fair value through profit or loss	1,205	(39)	26		220	170		340	(21)		33	1,934
o/w equity instruments	578	101	18		95	(5)		3			5	774
o/w debt instruments in the form of securities	568	85	7		170	(181)					16	665
o/w loans and receivables	59	(225)	1		394	(83)		337			12	496
Financial assets designated under the fair value option	21	22									2	44
o/w debt instruments in the form of securities	21	22									2	44
o/w equity instruments												
o/w loans and receivables												
Financial assets at fair value through other comprehensive income	490	77		130	4	(77)			(13)		38	648
o/w equity instruments	490	77		130	4	(77)			(13)		38	648
o/w debt instruments in the form of securities												
o/w loans and receivables												
TOTAL FINANCIAL ASSETS RECORDED AT FAIR VALUE	5,534	2,265	103	130	20,011	(19,794)	(446)	1,319	(18)		194	9,298

(a) The flows presented under the "Reclassifications in the period" columns of the above table are determined on the basis of outstanding transactions at December 31, 2021.

		Gains	and losses r in the peric		Transactio out in th			classification the period				
		In income	statement									
Financial liabilities (in millions of euros) 0	Level 3 trans- actions opening actions expired or balance at the redeemed as at reporting in the		In gains and losses recorded directly in equity	Procu- rement/ Issues	Sales/ Redemp- tions	Outside Level 3	To Level 3	Other reclassi- fications	Change in consoli- dation scope	Trans- lation adjust- ments 3	Level 3 closing balance 31/12/2021	
Securities held for trading	0	97	(0)		4,996	(5,099)	(0)	28				21
Derivative instruments not eligible for hedge accounting (negative fair value)	1,477	1,213	(5)		781	(1,423)	(8)	747	133		(59)	2,857
o/w interest rate derivatives	322	64	(41)		45	(133)	(10)	437			6	690
o/w currency derivatives*	282	101	(8)		60	(29)	65	85			(0)	556
o/w credit derivatives	263	(27)	(192)		4	(21)	(8)	51	133		12	216
o/w equity derivatives	601	1,036	237		661	(1,228)	(55)	173			(77)	1,347
o/w other	8	39	(1)		11	(11)		1			1	48
Other financial liabilities held for trading	574	6	(15)		280	(499)		63			3	412
Financial liabilities under the fair value option through profit or loss	8,758	208	375		6,715	(7,491)	(1,056)	1,932	79		149	9,668
0/w securities under the fair value option	8,754	210	375		6,650	(7,491)	(1,056)	1,894	79		149	9,564
O/w other financial liabilities under the fair value option	4	(2)			65			38				105
TOTAL FINANCIAL LIABILITIES RECOGNIZED AT FAIR VALUE	10,809	1,524	355		12,772	(14,513)	(1,064)	2,770	212		93	12,959

(a) The flows presented under the "Reclassifications in the period" columns of the above table are determined on the basis of outstanding transactions at December 31, 2021.

# Sensitivity analysis of the fair value of financial instruments measured according to Level 3 – Assets and Liabilities

Sensitivity of the fair value of financial instruments measured using unobservable inputs was estimated at December 31, 2022. The amounts reported below are intended to illustrate the uncertainty inherent in the use of the judgment required to estimate the main unobservable parameters at the valuation date. They do not represent a measure of market risk on Level 3 instruments.

The estimate is based on the valuation adjustment policy. For equities and debt securities, the estimate is based on a shock of +/-1%.

	31/12/2022	2	31/12/2021			
	Potential imp on the income sta		Potential impact on the income statement			
(in millions of euros)	Negative	Positive	Negative	Positive		
Equities	(8)	8	(6)	6		
Debt securities	(10)	10	(6)	8		
Equity derivatives	(15)	30	(13)	42		
Volatility	(7)	11	(5)	18		
Repo rate	(5)	9	(4)	14		
Dividends	(2)	6	(1)	5		
Correlations	(2)	5	(3)	5		
Fixed income derivatives	(20)	34	(11)	28		
Exchange rate correlations	(10)	15	(2)	6		
Interest rate correlations	(7)	13	(3)	5		
Interest rate volatility	(2)	2	(2)	6		
Exchange rate volatility	< 1	<1	(2)	6		
CDS spreads	< 1	<1	(2)	4		
"Accreting Factor" of Bermuda swaptions	< 1	<1	0	0		
Recovery rate	< 1	2	0	0		
Inflation volatility	< 1	< 1	0	0		
Securitization amortization rate (CPR)	< 1	2	< 1	1		
Commodity derivatives	< 1	< 1	0	0		
Commodity volatility	< 1	< 1	0	0		
Sensitivity of Level 3 financial instruments	(54)	83	(36)	84		

#### 7.5.2 Restatement of the deferred margin on financial instruments

The deferred margin concerns financial instruments measured on the basis of one or more unobservable market parameters (see Note 5.6). This margin is deferred over time to be recognized, depending on the case, at the maturity of the instrument, at the time of sale or transfer, as time passes or when market parameters become observable.

The table below shows the amount remaining to be recognized in the income statement, as well as the deferred margin of new transactions for the fiscal year.

(in millions of euros)	01/01/2021	Margin on new trans- actions	Margin recognized during the period	Other changes	31/12/2021	Margin on new trans- actions	Margin recognized during the period	Other changes	31/12/2022
Interest rate derivative instruments	14	6	(10)	0	10	10	(10)	1	11
Currency derivative instruments	3	4	(2)	0	5	31	(29)	0	7
Credit derivative instruments	4	2	(2)	1	5	15	(13)	0	7
Equity derivative instruments	133	174	(96)	(0)	210	132	(118)	(1)	223
Repurchase agreements	9	11	(6)	(1)	13	21	(11)	0	23
TOTAL	163	197	(117)	0	244	209	(181)	0	273

### 7.5.3 Financial assets and liabilities at fair value: transfers between fair value levels Financial assets

			3	1/12/2022				З	1/12/2021		
		Level 1	Level 2	Level 2	Level 3	Level 3	Level 1	Level 2	Level 2	Level 3	Level 3
(in millions of euros)	То	Level 2	Level 1	Level 3	Level 1	Level 2	Level 2	Level 1	Level 3	Level 1	Leuel 2
Financial assets at fair value through profit or loss		790	12,703	961		964	1,022	1,181	1,319		447
Financial assets held for trading	_	786	12,703	249		217	609	1,131	416		258
o/w debt instruments in the form of securities		730	1,109	9		20	318	1,130	156		21
o/w equity instruments		55	285	198		2	291	1	173		
o/w loans and receivables			36	42		195			87		237
o/w security deposits paid (a)			11,274								
Derivative instruments not eligible for hedge accounting (positive fair value)		4		712		595	413	0	563		189
o/w interest rate derivatives				410		52			479		161
o/w currency derivatives				273		310			29		-85
o/w credit derivatives				6		5			19		2
o/w equity derivatives		4		22		228	245	0	36		110
o/w other				1			168				1
Financial assets to be valued at fair value through profit or loss						152		49	340		0
o/w debt instruments in the form of securities								49	0		0
o/w other variable-income securities									3		
o/w loans and receivables						152			337		
Financial assets designated under the fair value option											
Financial assets at fair value through other comprehensive income		260	435				242	524			
o/w equity instruments											
o/w debt instruments in the form of securities		260	435				242	524			
o/w loans and receivables											

(a) See Note 7.5, paragraph d).

#### **Financial liabilities**

			3	1/12/2022				З	81/12/2021		
		Level 1	Level 2	Level 2	Level 3	Level 3	Level 1	Level 2	Level 2	Level 3	Level 3
(in millions of euros)	То	Level 2	Level 1	Level 3	Level 1	Level 2	Level 2	Level 1	Level 3	Level 1	Level 2
Financial liabilities held for trading (a)		18	14,070	818		631	286	1	838		8
Securities held for trading		12	53	18			24	1	28		0
Derivative instruments not eligible for hedge accounting (negative fair value)		5		801		631	262		747		8
o/w interest rate derivatives		1		531		46			437		10
o/w currency derivatives				238		451			85		(65)
o/w credit derivatives				2		21			51		8
o/w equity derivatives		5		20		64	136		173		55
o/w other				9		48	126		1		
Other financial liabilities held for trading									63		
Security deposits received			14,017								
Financial liabilities designated under the fair value option				201		970			1,932		1,056
o/w securities under the fair value option				201		907			1,894		1,056
o/w other financial liabilities under the fair value option						63			38		

(a) See Note 7.5, paragraph d).

#### 7.5.4 Fair value of financial assets and liabilities at amortized cost Financial assets

		At Dec	ember 31, 2022			At Dec	cember 31, 2021	
(in millions of euros)	Carrying amount	Fair value	Level 1 Level :	Level 3	Carrying amount	Fair value	Level 1 Level 2	Level 3
Loans and receivables due from banks at amortized cost	74,676	74,503	74,44	63	86,732	86,946	86,814	131
Current accounts overdrawn	6,198	6,197	6,19		6,971	6,949	6,949	
Loans and receivables	66,912	66,739	66,67	63	77,919	78,154	78,023	131
Reverse repurchase agreements	1,533	1,533	1,53		1,833	1,833	1,833	
Others	34	34	3.		10	10	10	
Loans and receivables due from customers at amortized cost	72,676	75,276	52,75	22,526	70,146	70,576	48,409	22,167
Current accounts overdrawn	2,295	2,295	2,29		2,110	2,110	2,110	
Other loans and receivables	68,654	71,254	48,73	22,518	64,900	65,331	43,170	22,160
Reverse repurchase agreements	1,576	1,576	1,57		3,035	3,035	3,032	3
Finance leases	39	39	3	8	33	33	29	4
Security deposits paid	112	112	11.		66	66	66	
Others					1	1	1	
Debt instruments in the form of securities at amortized cost	1,434	1,435	82	615	1,277	1,276	600	676
TOTAL FINANCIAL ASSETS	148,787	151,215	128,01	23,204	158,155	158,798	135,824	22,975

#### **Financial liabilities**

		At Dec	ember 31, 2022		At December 31, 2021					
(in millions of euros)	Carrying amount	Fair value	Level 1 Level	2 Level 3	Carrying amount	Fair value	Level 1 Level 2	Level 3		
Amounts due to credit institutions	108,249	108,260	107,82	6 434	135,863	136,091	135,507	584		
o/w accounts and deposits	101,823	101,834	101,40	0 434	129,829	130,058	129,474	584		
o/w repurchase agreements	1,617	1,617	1,61	7	5,985	5,985	5,985			
o/w security deposits received	108	108	10	8	48	48	48			
o/w other	4,701	4,701	4,70	17	1					
Customer deposits	36,664	36,657	34,76	2 1,895	34,355	34,356	32,524	1,831		
o/w accounts and deposits	35,555	35,547	33,65	2 1,895	32,280	32,281	30,449	1,831		
o/w repurchase agreements	130	130	13	0	797	797	797			
o/w other	980	980	98	0	1,278	1,278	1,278			
Debt securities	45,992	45,888	44,28	2 1,607	38,723	38,725	36,607	2,118		
Subordinated debt	3,023	2,975	g	6 2,879	4,073	4,374	6	4,368		
TOTAL FINANCIAL LIABILITIES	193,928	193,781	186,96	6 6,815	213,014	213,546	204,644	8,901		

IFRS 13 requires disclosure in the notes to the financial statements of the fair value, as well as the associated fair value hierarchy, of all financial instruments carried at amortized cost, including loans. The valuation methods used to determine the fair value disclosed in the notes to the financial statements are described below.

#### Loans recognized at amortized cost

The majority of Natixis' loans are variable-rate loans, and their fair value is determined on the basis of discounted future cash flows. The discount rate applied for a given loan is the rate at which Natixis would grant a loan with similar characteristics to a similar counterparty at the reporting date. As these are primarily variable-rate loans, the contractual rate is adjusted according to the trend in market lending rates and in counterparty risk.

The fair value of repurchase agreements is calculated by discounting expected cash flows at the market rate on the closing date and adding a liquidity spread.

If there is a quoted price that meets the criteria of IFRS 13, the quoted price is used.

The fair value of loans with an initial term of less than one year is considered to be the same as their carrying amount. This is also generally the case for financial assets with a term of one year or less and current accounts. The corresponding receivables are classified in Level 2 of the fair value hierarchy.

#### Borrowings and savings

The measurement of the fair value of Natixis' borrowings and debt securities is based on the discounted cash flow method using inputs at the reporting date such as the underlying's interest-rate curve and the spread applied to lending/borrowing between Natixis and Group entities. The fair value of debts maturing in less than one year is considered to be the same as their carrying amount; these debts are classified in Level 2 of the fair value hierarchy.



## 7.6 Financial assets at amortized cost

These are SPPI financial assets held under a "hold to collect" model. The vast majority of loans granted by the Group are classified in this category.

#### 7.6.1 Loans and receivables due from banks at amortized cost

		31/12/2022		31/12/2021				
(in millions of euros)	Unimpaired financial assets <sup>(a)</sup>	Impaired financial assets <sup>(b)</sup>	Total	Unimpaired financial assets <sup>(a)</sup>	Impaired financial assets <sup>(b)</sup>	Total		
Current accounts overdrawn	6,201	0	6,201	6,972	0	6,972		
Loans and receivables	68,511	30	68,541	79,764	24	79,789		
Security deposits paid								
Value adjustments for credit losses	(42)	(24)	(66)	(5)	(24)	(29)		
TOTAL	74,670	6	74,676	86,732	0	86,732		

(a) Comprises unimpaired financial assets for which value adjustments are calculated based on 12-month expected credit losses (Stage 1) or lifetime expected credit losses (Stage 2).

(b) Impaired financial assets (Stage 3) are assets for which a default event has been identified as defined in Article 178 of the EU Regulation of June 26, 2013 on regulatory requirements for credit institutions.

### Reconciliation of loans and receivables due from banks at amortized cost

			Loo	ins and recei	vables due f	rom banks at	amortized	cost		
	which exp losses at	ed assets for ected credit re measured er 12 months (S1 bucket)	which exp losses a	ed assets for ected credit re measured fetime basis (S2 bucket)	their	paired after prigination/ a (S3 bucket)		ts impaired origination/ acquisition		Total
(in millions of euros)	Gross carrying amount	Value adjustment for credit losses	Gross carrying amount	Value adjustment for credit losses	Gross carrying amount	Value adjustment for credit losses	Gross carrying amount	Value adjustment for credit losses	Gross carrying amount	Value adjustment for credit losses
BALANCE AS AT 01/01/2021	43,997	(0)	442	(4)	29	(29)	0	0	44,468	(34)
New originated or acquired contracts	69,921	0	7	0	0	0	0	0	69,929	0
Changes in contractual cash flows not giving rise to derecognition	0	0	0	0	0	0	0	0	0	0
Variations linked to changes in credit risk parameters (excluding transfers)	688	(1)	5	2	(10)	10	10	(10)	693	1
Financial asset transfers	154	0	(154)	0	0	0	0	0	0	0
Transfers to S1	155	0	(155)	0	0	0	0	0	0	0
Transfers to S2	0	0	0	0	0	0	0	0	0	0
Transfers to S3	0	0	0	0	0	0	0	0	0	0
Transfer to non-current assets held for sale (b)	(488)	0	(47)	0	0	0	0	0	(535)	0
Contracts fully repaid or sold during the period	(27,822)	0	(87)	0	0	0	0	0	(27,909)	0
Impairment in value (write-off)					0	0	(5)	5	(5)	5
Variations linked to changes in exchange rates	108	0	17	0	0	0	0	0	125	0
Changes in the model used										0
Other movements	3	0	(7)	0	0	0	0	0	(5)	0
BALANCE AS AT 31/12/2021 (A)	86,562	(2)	175	(2)	19	(19)	5	(5)	86,761	(29)
New originated or acquired contracts	61,781	(0)	5	(0)	0	0	0	0	61,786	(0)
Changes in contractual cash flows not giving rise to derecognition	(0)	0	0	0	0	0	0	0	(0)	0
Variations linked to changes in credit risk parameters (excluding transfers)	486	(1)	(14)	(39)	(5)	4	4	(4)	471	(39)
Financial asset transfers	(40)	0	34	0	6	(0)			(0)	(0)
Transfers to S1	4	(0)	(4)	0	0	0			(0)	(0)
Transfers to S2	(39)	0	39	0	0	0			0	0
Transfers to S3	(6)	0	0	0	6	(0)			0	0
Transfer to non-current assets held for sale (c)	(2)	0	0	0	0	0			(2)	0
Contracts fully repaid or sold during the period	(74,334)	0	(2)	0	(0)	0	0	0	(74,336)	0
Impairment in value (write-off)					0	0	0	0	0	0
Variations linked to changes in exchange rates	46	(0)	16	2	0	(0)	0	(0)	63	2
Changes in the model used										0
Other movements	(0)	0	(0)	0	0	0	0	0	(0)	0
BALANCE AS AT 31/12/2022	74,498	(3)	214	(39)	21	(15)	9	(9)	74,742	(66)

Gross carrying amount presented excluding contributions from insurance companies. (a)

Corresponds to the assets of H2O classified as "Non-current assets held for sale" since December 31, 2020 and the assets of the Payments business, classified as "Non-current assets held for sale" at December 31, 2021. (b)

(C) Corresponds to the assets of AlphaSimplex, classified as "Non-current assets held for sale" at December 31, 2022.

#### 7.6.2 Loans and receivables due from customers

		31/12/2022		31/12/2021				
(in millions of euros)	Unimpaired financial assets <sup>(a)</sup>	Impaired financial assets <sup>(b)</sup>	Total	Unimpaired financial assets <sup>(a)</sup>	Impaired financial assets <sup>(b)</sup>	Total		
Reverse repurchase agreements	1,576		1,576	3,035		3,035		
Current accounts overdrawn	2,286	47	2,333	2,104	34	2,138		
Finance leases	39	3	41	33	4	37		
Others	67,694	2,170	69,864	63,126	3,031	66,157		
Security deposits paid	112		112	66		66		
Value adjustments for credit losses	(290)	(960)	(1,250)	(199)	(1,088)	(1,287)		
TOTAL <sup>(C) (D)</sup>	71,416	1,260	72,676	68,165	1,981	70,146		

(a) Comprises unimpaired financial assets for which value adjustments are calculated based on 12-month expected credit losses (Stage 1) or lifetime expected credit losses (Stage 2).

(b) Impaired financial assets (Stage 3) are assets for which a default event has been identified as defined in Article 178 of the EU Regulation of June 26, 2013 on regulatory requirements for credit institutions.

At December 31, 2022, gross outstanding loans guaranteed by the State (GBLs) amounted to  $\in$ 1,405.4 million ( $\in$ 2,152 million at December 31, 2021) and the associated guarantees received from the State amounted to  $\in$ 1,236.7 million ( $\notin$ 1,904 million at December 31, 2021). Of these outstandings,  $\notin$ 207.8 million ( $\notin$ 143 million at December 31, 2021) were classified as Purchased or Originated Credit Impaired (POCI) and  $\notin$ 335 million ( $\notin$ 360 million at December 31, 2021) were classified as restructured loans. (c)

At December 31, 2022, the gross outstandings that were subject to an (individual) moratorium amounted to €2,838.9 million, compared to €3,336.5 million at December 31, 2021. (d)



# Reconciliation table for Loans and receivables due from customers at amortized cost

			Loar	is and receiva	bles due fro	om customers	at amortiz	ed cost		
	Unimpaired assets for which expected credit losses are measured over 12 months (S1 bucket)		Unimpaired assets for which expected credit losses are measured on a lifetime basis (S2 their origination/ bucket) acquisition (S3 bucket)				ets impaired origination/ acquisition		Total	
(in millions of euros)	Gross carrying amount	Value adjustment for credit losses	Gross carrying amount	Value adjustment for credit losses	Gross carrying amount	Value adjustment for credit losses	Gross carrying amount	Value adjustment for credit losses	Gross carrying amount	Value adjustment for credit losses
BALANCE AS AT 01/01/2021	50,470	(62)	15,200	(146)	3,323	(1,100)	327	(73)	69,319	(1,380)
New originated or acquired contracts	19,103	(32)	2,567	(20)	0	0	257	0	21,927	(53)
Changes in contractual cash flows not giving rise to derecognition	0	0	0	0	0	0	0	0	0	0
Variations linked to changes in credit risk parameters (excluding transfers)	(3,563)	8	(3,879)	41	(483)	(100)	89	(65)	(7,836)	(116)
Financial asset transfers	(1,108)	3	743	(4)	365	(53)			0	(55)
Transfers to S1	537	(7)	(536)	8	(1)	0			0	2
Transfers to S2	(1,594)	9	1,639	(21)	(45)	1			0	(10)
Transfers to S3	(51)	0	(360)	8	411	(54)			(0)	(46)
Transfer to non-current assets held for sale (a)	2								2	0
Contracts fully repaid or sold during the period	(11,456)	10	(2,270)	13	(461)	64	(19)	2	(14,205)	89
Impairment in value (write-off)					(273)	266	(10)	10	(282)	276
Variations linked to changes in exchange rates	2,008	(2)	504	(4)	112	(39)	12	(3)	2,636	(48)
Changes in the model used		0		0		0		0		0
Other movements	(51)	(0)	(21)	(0)	(56)	1	0	0	(128)	0
BALANCE AS AT 31/12/2021	55,405	(76)	12,844	(121)	2,527	(961)	657	(129)	71,433	(1,287)
New originated or acquired contracts	18,073	(36)	652	(25)	0	0	206	0	18,931	(61)
Changes in contractual cash flows not giving rise to derecognition	0	0	0	0	0	0	0	0	0	0
Variations linked to changes in credit risk parameters (excluding transfers)	(3,537)	4	(1,457)	(3)	(404)	5	28	(103)	(5,371)	(97)
Financial asset transfers	(1,594)	1	1,596	(62)	(2)	(124)		(3)	0	(187)
Transfers to S1	728	(3)	(720)	5	(8)	0		0	0	3
Transfers to S2	(2,010)	3	2,569	(72)	(559)	2		(1)	0	(68)
Transfers to S3	(312)	2	(253)	5	565	(126)		(2)	(0)	(122)
Transfer to non-current assets held for sale	0								0	0
Contracts fully repaid or sold during the period	(11,475)	17	(1,207)	19	(234)	57	(56)	3	(12,972)	96
Impairment in value (write-off)					(319)	318	(36)	34	(355)	352
Variations linked to changes in exchange rates	1,691	(2)	430	(3)	106	(55)	6	(2)	2,233	(61)
Changes in the model used		0		0		0		0		0
Other movements	53	(0)	(26)	0	(1)	(4)	0	0	26	(4)
BALANCE AS AT 31/12/2022	58,616	(92)	12,833	(195)	1,752	(771)	726	(192)	73,926	(1,250)

(a) Corresponds to the assets of the Payment business, classified as "Non-current assets held for sale" at December 31, 2021.

# 7.6.2.1 Assets and commitments restructured due to financial difficulties

The following table lists the financial assets (excluding assets held for trading) and financing commitments subject to amendments to original contract terms or refinancing constituting a concession granted due to the debtor's financial situation (see Note 5.1.3).

		31			31/12/2021					
	Gross ex	Gross exposures				Gro	oss exposure:			
(in millions of euros)	Restruc- turing: modifi- cations of terms and conditions	Restruc- turing: refinan- cing	Total	Value adjust- ments for credit losses	Guaran- tees received	Restruc- turing: modifi- cations of terms and conditions	Restruc- turing: refinan- cing	Total	Value adjust- ments for credit losses	Guaran- tees received
Balance sheet	2,037	324	2,362	532	1,109	1,949	523	2,472	429	1,135
Off-balance sheet	335		335	16	110	345	6	351	2	123
TOTAL	2,372	324	2,696	548	1,220	2,294	529	2,823	432	1,259

		31/12/2022					31/12/2021					
	Tot	αι	N	Net exposures			tal	Net exposures				
(in millions of euros)	Gross expo- sures	Value adjust- ments for credit losses	Unim- paired loans	Impaired loans	Total	Gross exposures	Value adjust- ments for credit losses	Unim- paired loans	Impaired loans	Total		
TOTAL	2,696	548	1,502	647	2,149	2,823	432	671	1,721	2,391		
of which: France	1100	201	645	254	899	1,094	172	273	649	922		
Other EU	810	174	553	83	636	763	99	188	477	665		
North America	135	22	6	107	113	305	41	37	226	264		
Others	651	151	297	203	500	661	120	173	368	541		

# 7.6.2.2 Other loans and receivables due from customers

		31/12/2022		31/12/2021				
(in millions of euros)	Unimpaired financial assets <sup>(a)</sup>	Impaired financial assets <sup>(b)</sup>	Total	Unimpaired financial assets <sup>(a)</sup>	Impaired financial assets <sup>(b)</sup>	Total		
Commercial loans	804	59	863	565	52	617		
Export credit	2,439	59	2,498	2,549	150	2,699		
Cash and consumer credit	38,211	1,217	39,428	35,270	1,833	37,103		
Equipment loans	7,601	308	7,909	8,383	410	8,793		
Home loans	937	11	948	739	12	751		
Other customer loans	17,701	517	18,218	15,620	574	16,194		
Value adjustments for credit losses	(283)	(927)	(1,210)	(191)	(1,065)	(1,256)		
TOTAL	67,411	1,243	68,654	62,935	1,966	64,901		

(a) Comprises unimpaired financial assets for which value adjustments are calculated based on 12-month expected credit losses (Stage 1) or lifetime expected credit losses (Stage 2).

(b) Impaired financial assets (Stage 3) are assets for which a default event has been identified as defined in Article 178 of the EU Regulation of June 26, 2013 on regulatory requirements for credit institutions.



# 7.6.3 Debt securities at amortized cost

		31/12/2022		31/12/2021			
(in millions of euros)	Unimpaired financial assets <sup>(a)</sup>	Impaired financial assets <sup>(b)</sup>	Total	Unimpaired financial assets <sup>(a)</sup>	Impaired financial assets <sup>(b)</sup>	Total	
Debt instruments	1,392	139	1,531	1,237	133	1,370	
Value adjustments for credit losses	(0)	(96)	(97)	(6)	(88)	(94)	
TOTAL	1,392	42	1,434	1,232	45	1,277	

(a) Comprises unimpaired financial assets for which value adjustments are calculated based on 12-month expected credit losses (Stage 1) or lifetime expected credit losses (Stage 2).

(b) Impaired financial assets (Stage 3) are assets for which a default event has been identified as defined in Article 178 of the EU Regulation of June 26, 2013 on regulatory requirements for credit institutions.

# Reconciliation table for debt securities at amortized cost

				Debt	securities a	t amortized	cost			
	Unimpaired assets for which expected credit losses are measured over 12 months (S1 bucket)		for whick credit mea life	Unimpaired assets for which expected credit losses are measured on a lifetime basis (S2 bucket)		Assets impaired after their origination/ acquisition (S3 bucket)		npaired on rigination/ acquisition		Total
(in millions of euros)	Gross carrying amount	Value adjust- ment for credit losses	Gross carrying amount	Value adjust- ment for credit losses	Gross carrying amount	Value adjust- ment for credit losses	Gross carrying amount	Value adjust- ment for credit losses	Gross carrying amount	Value adjust- ment for credit losses
BALANCE AS AT 01/01/2021	1,389	(5)	494		87	(87)	106	(55)	2,076	(146)
New originated or acquired contracts	108		27				-	-	135	
Changes in contractual cash flows not giving rise to derecognition										
Variations linked to changes in credit risk parameters (excluding transfers)	(36)	1	(118)		(6)	6	(46)	39	(206)	46
Financial asset transfers	194		(194)	(2)						(1)
Transfers to S1	207		(207)							
Transfers to S2	(13)		13	(2)						(1)
Transfers to S3										
Contracts fully repaid or sold during the period	(574)		(130)				-	-	(705)	
Impairment in value (write-off)							(43)	43	(43)	43
Variations linked to changes in exchange rates	63		14		1	(1)	5	(4)	83	(5)
Changes in the model used								-		
IFRS 5 – Entities held for sale							-	-		
Other movements							30	(30)	30	(30)
BALANCE AS AT 31/12/2021	1,144	(4)	93	(2)	81	(81)	52	(7)	1,370	(94)
New originated or acquired contracts	346	(0)							346	(0)
Changes in contractual cash flows not giving rise to derecognition										
Variations linked to changes in credit risk parameters (excluding transfers)	(158)	0	(24)	2	7	(7)	8	(2)	(167)	(6)
Financial asset transfers	4		(4)							
Transfers to S1	7		(7)							
Transfers to S2	(3)		3							
Transfers to S3										
Contracts fully repaid or sold during the period	(82)	4	(5)	0	0		(10)		(97)	4
Impairment in value (write-off)										
Variations linked to changes in exchange rates	75	(0)	4	(0)	0	(0)	1	0	80	(0)
Changes in the model used										
IFRS 5 – Entities held for sale										
Other movements										
BALANCE AS AT 31/12/2022	1,329	(0)	63	(0)	88	(88)	51	(8)	1,531	(97)

# 7.7 Other information relating to financial assets

### 7.7.1 Financial assets provided as security against liabilities

The table below shows, inter alia, the carrying amount of:

- the underlying assets of the covered bond issues;
- financial instruments (securities and receivables) deposited with central banks and assignable as collateral to guarantee refinancing operations at any time.

These instruments continue to be disclosed in the consolidated balance sheet in accordance with their original classification.

(in millions of euros)	31/12/2022	31/12/2021
Debt instruments	2,796	4,425
Loans and advances	1,355	1,313
Others		
TOTAL	4,151	5,738

# 7.7.2 Financial assets transferred

The tables below show financial asset transfers according to the amendment to IFRS 7, which distinguishes two categories of transferred assets: transferred financial assets that are not, partially or wholly, derecognized, and transferred financial assets that are fully derecognized, for which Natixis maintains continuing involvement.

A financial asset is partially or wholly transferred if Natixis transfers the contractual rights to collect cash flow from the financial asset, or retains the contractual rights to collect cash flow from the financial asset but assumes a contractual obligation to pay those cash flows to one or more beneficiaries.

Natixis has continuing involvement in a fully derecognized transferred financial asset if, according to the terms of the transfer, it retains contractual rights or obligations inherent in that asset or obtains or assumes new contractual rights or obligations to that asset.

# 7.7.2.1 Financial assets transferred but not fully derecognized

Transferred financial assets that are not derecognized are essentially composed of the following instruments:

- repurchased securities;
- securities lending backed by cash remittals;
- dry securities lending;
- securitization for which the counterparties to the associated debts have recourse only to the transferred assets.

These instruments are considered transferred assets because they are the underlying assets of transactions that organize a transfer between Natixis and the assignee of ownership of the assets and the attached cash flows.

They are kept on the asset side of the consolidated balance sheet because virtually all of the benefits and risks are maintained, since the securities must be returned to Natixis (unless Natixis defaults).

#### Repurchase agreements

	31/12/2	022	31/12/2021		
(in millions of euros)	Carrying amount of assets	Carrying amount of associated liabilities	Carrying amount of assets	Carrying amount of associated liabilities	
Financial assets at fair value through profit or loss	2,883	3,044	7,977	7,831	
Financial assets at fair value through other comprehensive income					
Loans and receivables at amortized cost					
TOTAL	2,883	3,044	7,977	7,831	

#### Securities lending

	31/12/2022	31/12/2021
(in millions of euros)	Carrying amount of assets	Carrying amount of assets
Financial assets at fair value through profit or loss	1,886	1,540
Financial assets at fair value through other comprehensive income		
TOTAL	1,886	1,540

# Securitization assets for which the counterparties to the associated debts have recourse only to the transferred assets

		31/12/2022			31/12/2021					
(in millions of euros)	Carrying amount of assets	Carrying amount of associated liabilities	Fair value of transferred assets	Fair value of associated liabilities	Net position	Carrying amount of assets	Carrying amount of associated liabilities	Fair value of transferred assets	Fair value of associated liabilities	Net position
Securitization assets	4,918	4,678	4,918	4,678	(240)	4,015	3,792	4,015	3,792	(223)
TOTAL	4,918	4,678	4,918	4,678	(240)	4,015	3,792	4,015	3,792	(223)

# 7.7.2.2 Fully derecognized transferred financial assets for which continuing involvement is maintained

The fully derecognized transferred financial assets for which Natixis maintains continuing involvement include transfers of assets to a deconsolidated securitization vehicle in which Natixis has an interest or an obligation, where these latter do not compromise the transfer of virtually all of the advantages and risks attached to the transferred assets.

At December 31, 2022 (as at December 31, 2021), there was no material impact from continuing involvement in a securitization vehicle maintained by Natixis.

### 7.7.3 Financial assets received as security and able to be sold or reused as security

This heading covers financial assets received as security under financial guarantee agreements with the right to reuse the assets in the absence of any default on the part of the owner of the guarantee.

The fair value of the financial assets received as security that Natixis may sell or reuse as security was  $\in$ 213 billion at December 31, 2022, versus  $\notin$ 230 billion as at December 31, 2021.

The fair value of the financial assets received as security that were resold or reused as security was  $\leq 147$  billion at December 31, 2022, versus  $\leq 163$  billion as at December 31, 2021.

# 7.7.4 Financial assets that are past due but not impaired

The table below provides, by type of financial instrument, a breakdown of the age of financial assets which were past due but not individually impaired at the reporting date. It does not take into account impairments based on any portfolios that may have been created.

Past due assets are assets in arrears (i.e. missed principal or interest payments), but which have not yet been impaired.

For overdrafts, arrears are counted as of the date when the client is notified; the amount shown represents the total overdraft.

"Technical" delinquencies, meaning those related to incidents occurring in the collection process and unrelated to the counterparty's financial situation, are included.

The age of each amount in arrears is determined according to the age of the first missed payment on the balance in question. The breakdown for the period is prepared on the basis of the first missed payment.

		Payment arr	ears as at 31	1/12/2022		Payment arrears as at 31/12/2021				
<b>Type of assets</b> (in millions of euros)	≤ 90 days	> 90 days ≤ 180 days	> 180 days ≤ 1 year	> 1 year	Total	≤ 90 days	> 90 days ≤ 180 days		> 1 year	Total
Loans and receivables due from banks										
Customer loans and receivables	1,441				1,441	349				349
Other financial assets										
TOTAL	1,441				1,441	349				349

# 7.8 Deferred tax assets and liabilities

		31/12/2022			31/12/2021	
(in millions of euros)	Standard	Deferred tax assets	Deferred tax liabilities	Standard	Deferred tax assets	Deferred tax liabilities
Sources of deferred taxes (a)						
Tax amortization of goodwill <sup>(b)</sup>	(1,387)			(1,286)		
Provision for employee benefits	180			232		
Other non-deducted provisions	738			724		
Non-deducted accrued expenses (including deferred compensation)	674			688		
Elimination of equalization reserve				0		
Other sources of deferred tax through profit or loss	212			38		
Ordinary tax losses	5,647			6,263		
Unrecognized sources of deferred tax	(2,418)			(3,624)		
TOTAL SOURCES OF DEFERRED TAX THROUGH PROFIT OR LOSS	3,646	1,453	392	3,035	1,201	362
Sources of deferred tax on recyclable OCI	169	(43)	(2)	141	(33)	0
Sources of deferred tax on non-recyclable OCI	(455)	(72)	57	176	58	92
TOTAL SOURCES OF DEFERRED TAX	3,360	1,338	447	3,352	1,226	454

(a) Positive amounts represent sources of deferred tax giving rise to deferred tax assets, while negative amounts represent sources giving rise to deferred tax liabilities.

(b) Deferred tax related to the tax amortization of goodwill in the United States.

# Breakdown of deferred tax assets on losses by geographic area

(in millions of euros)	31/12/2022	31/12/2021	Legal carry forward period	Max. period of capitalization
Deferred tax assets on losses by geographic area				
France <sup>(a)</sup>	728	533	Unlimited	10 years
United States	71	85	Unlimited <sup>(b)</sup>	10 years <sup>(c)</sup>
United Kingdom	27	18	Unlimited	10 years
Others	55	68		
TOTAL	881	704		

(a) The basis for the loss recognized in France is €2,821 million out of a total tax loss carryforward of €3,151 million. At December 31, 2022, Natixis conducted tests to measure the potential impact on deferred tax assets of the assumptions applied when implementing its tax business plans. These tests, which measure the impact of a variation of +/-10% in NBI growth assumptions, confirm the probability that Natixis will be able to offset its tax losses against future taxable profits, used as part of the capitalization of deferred tax.

(b) Except for tax losses that arose prior to January 1, 2018 (limited to 20 years).

(c) Concerning the federal deficit, the "State" and "City" portions may be capitalized over longer periods (limited to the legal time limit).



# 7.9 Accrual accounts, other assets and liabilities

This heading corresponds to technical accounts, details of which are given below:

# 7.9.1 Other assets and miscellaneous uses

(in millions of euros)	31/12/2022	31/12/2021
Accrual accounts	1,853	1,589
Securities settlement accounts	12	22
Other items and miscellaneous assets	163	201
Security deposits paid	228	196
Other miscellaneous debtors	2,770	2,413
Other assets	215	217
TOTAL	5,241	4,637

# 7.9.2 Other liabilities

(in millions of euros)	31/12/2022	31/12/2021
Accrual accounts	3,472	2,496
Miscellaneous creditors	430	662
Securities settlement accounts	28	12
Security deposits received	0	0
Lease liabilities	847	737
Miscellaneous liabilities	1,998	2,528
Others	0	0
TOTAL	6,776	6,435

# 7.10 Non-current assets and liabilities held for sale

The table below presents a breakdown of the items "Non-current assets held for sale" and "Liabilities related to non-current assets held for sale", by major category.

At December 31, 2022, the items "Non-current assets held for sale" and "Liabilities related to non-current assets held for sale related to the assets and liabilities of AlphaSimplex Group (see Note 2.6).

At December 31, 2021, the items "Non-current assets held for sale" and "Liabilities related to non-current assets held for sale" concern the assets and liabilities of the Insurance and Payments business lines and those of Natixis Immo Exploitation (NIE) to be transferred to BPCE, as well as those of H2O (see Notes 1.2 and 2.6).

					Natixis Immo	
(in millions of euros)	Notes	31/12/2021	Insurance		Exploitation	H20
Cash, central banks		0		0		
Financial assets at fair value through profit or loss		188		1		187
Financial assets at fair value through other comprehensive income		12			12	
Loans and receivables due from banks and similar items at amortized cost	7.10.1	957	294	525	10	129
Customer loans and receivables at amortized cost		8		8		
Insurance business investments	7.10.2	122,691	122,691			
Current tax assets		4	1	3		1
Deferred tax assets		54	26	12	(5)	21
Accruals and miscellaneous assets		664	300	192	109	63
Investments in associates		196	196			
Property, plant and equipment	7.10.3	559	45	39	476	(1)
Intangible assets	7.10.3	316	148	167		
Goodwill		231	93	137		
Non-current assets held for sale		125,880	123,793	1,084	601	401
Central banks		0				
Financial liabilities at fair value through profit or loss	7.10.5	5,523	5,523			
Deposits and loans due to banks and similar items	7.10.6	3,016	3,014	1		
Deposits and loans due to customers	7.10.6	120		120	0	
Current tax liabilities		28	1	10		17
Deferred tax liabilities		39	36	2	2	
Accruals and miscellaneous liabilities		1,554	314	657	524	59
Liabilities related to insurance policies	7.10.4	113,747	113,747			
Provisions		89	42	23	23	0
Subordinated debt		251	251			
Liabilities related to non-current assets held for sale		124,366	122,928	813	549	76
Financing commitments given		12		12		
Financing commitments received		0				
Guarantee commitments given		21	14	7		
Guarantee commitments received from banks		3,903	3,903			

# 7.11 Property, plant and equipment and intangible assets

		31/12/2022			31/12/2021	
(in millions of euros)	Gross value	Impairment and amortization	Net value	Gross value	Impairment and amortization	Net value
Property, plant and equipment	2,199	(1,152)	1,047	2,231	(1,267)	964
Land and buildings	297	(232)	65	320	(243)	77
Rights of use in respect of leases (lessees)	1,026	(243)	783	1,060	(380)	680
o/w immovable assets	1,023	(241)	782	1,056	(378)	678
o/w movable assets	3	(2)	1	4	(2)	2
Others	877	(678)	199	851	(644)	207
Intangible assets	1,319	(872)	447	1,178	(830)	348
Goodwill	20	(1)	19	20	(1)	19
Software	872	(766)	106	828	(723)	104
Others	428	(105)	322	331	(106)	225
TOTAL	3,519	(2,024)	1,494	3,409	(2,097)	1,312

# December 31, 2022

(in millions of euros)	Gross value 01/01/2022	Increase	Decrease	Change in consolidation scope and other items <sup>(a)</sup>	Gross value 31/12/2022
Property, plant and equipment	2,231	207	(201)	(38)	2,200
Land and buildings	320	6	(32)	2	297
Property, plant and equipment provided under operating leases					
Rights of use in respect of leases (lessees)	1,060	158	(144)	(48)	1,026
o/w immovable assets	1,056	158	(143)	(48)	1,023
o/w movable assets	4	0	(1)	0	3
Others	851	43	(25)	8	877
Intangible assets	1,178	152	(31)	19	1,319
Goodwill	20	0	0	0	20
Software	828	44	(15)	15	872
Others	331	108	(16)	4	428
TOTAL	3,409	359	(232)	(19)	3,519

(a) Including -€19.9 million for AlphaSimplex Group, classified as "Non-current assets held for sale" at December 31, 2022 (see Note 2.6).

# December 31, 2021

(in millions of euros)	Gross value 01/01/2021	Increase	Decrease	Change in consolidation scope and other items <sup>(a)</sup>	Gross value 31/12/2021
Property, plant and equipment	2,517	588	(118)	(756)	2,231
Land and buildings	371	81	(1)	(131)	320
Property, plant and equipment provided under operating leases					
Rights of use in respect of leases (lessees)	1,241	427	(85)	(523)	1,060
o/w immovable assets	1,238	426	(85)	(523)	1,056
o/w movable assets	3	1	(0)	(0)	4
Others	905	80	(32)	(102)	852
Intangible assets	1,899	189	(124)	(785)	1,178
Goodwill	30	1	0	(12)	20
Software	1,471	113	(124)	(632)	828
Others	398	74	(0)	(141)	331
TOTAL	4,416	777	(243)	(1,541)	3,409

(a) Including -€1,539.6 million for the Insurance, Payments and Natixis Immo Exploitation business lines classified as "Non-current assets held for sale" at December 31, 2021 (see Notes 1.2 and 7.10 of the financial statements of December 31, 2021).

# 7.12 Assets obtained by taking possession of guarantees

At December 31, 2022, Natixis has assets on its balance sheet obtained by taking possession of guarantees. These are variable-income securities classified as financial assets at fair value through other comprehensive income for  $\leq$ 147 million at December 31, 2022 ( $\leq$ 153.4 million initial value) and corresponding to securities received as part of the exercise of a guarantee.

# 7.13 Goodwill

# At December 31, 2022

	01/01/2022		31/12/2022								
(in millions of euros)	Opening balance	Acqui- sitions during the period <sup>(b)</sup>	Transfers	Impair- ment	Trans- lation adjust- ments	Transfers to "Assets held for sale" <sup>(c)</sup>	Reclassi- fications m	Other ovements	Closing balance		
Asset & Wealth Management (a)	3,297	27			91	(48)		(18)	3,350		
Corporate & Investment Banking	143				3				147		
Insurance	0								0		
Payments	0								0		
TOTAL	3,440	27	0	0	95	(48)	0	(18)	3,496		

(a) Certain goodwill recorded for the United States gives rise to a tax amortization over 15 years due to the difference between the carrying amount of the goodwill and its tax value. This difference in treatment generated a deferred tax liability of €373.2 million as at December 31, 2022.

(b) Recognition of goodwill of +€27.2 million in the second quarter of 2022 in connection with the acquisition of 100% of the SunFunder entity by Mirova within the Asset Management business line.

(c) Reclassification under "Assets held for sale" of goodwill for the entity AlphaSimplex Group (ASG) in the Asset Management division for an amount of -€47.9 million taking into account the ongoing disposal of this affiliate (see Note 2.6).

# At December 31, 2021

	01/01/2021		31/12/2021							
(in millions of euros)	Opening balance	Acqui- sitions during the period <sup>(b)</sup>	Transfers	Impair- ment	Trans- lation adjust- ments	Transfers to "Assets held for sale" <sup>(c)</sup>	Reclassi- fications m	Other ovements	Closing balance	
Asset & Wealth Management (a)	3,168	30			104			(5)	3,297	
Corporate & Investment Banking	135				9				143	
Insurance	93					(93)			0	
Payments	137	1				(137)			0	
TOTAL	3,533	31	0	0	113	(231)	0	(5)	3,440	

(a) Certain goodwill recorded for the United States gives rise to a tax amortization over 15 years due to the difference between the carrying amount of the goodwill and its tax value. This difference in treatment generated a deferred tax liability of €349.3 million as at December 31, 2021.

(b) €30 million corresponding to the goodwill recognized on the acquisition of 100% of the entity AEW UK Investment Management LLP previously held at 50% and +€0.8 million from the acquisition of the Jackpot entity within the Payments division.

(c) -€231 million corresponding to the reclassification of the goodwill of the Insurance and Payments division as assets held for sale.



# 7.14 Due to banks and customer deposits

Amounts due to banks and customer deposits are presented by type of deposit (demand or term deposits). They are measured in accordance with IFRS 9 within other financial liabilities using the amortized cost method.

# 7.14.1 Amounts due to credit

(in millions of euros)	31/12/2022	31/12/2021
Current accounts	5,713	4,028
Deposits and loans	96,109	125,801
Repurchase agreements	1,617	5,985
Security deposits received	108	48
Other debts	4,701	1
TOTAL	108,249	135,863

The fair value of debts due to banks is provided in Note 7.5.4.

# 7.14.2 Customer deposits

(in millions of euros)	31/12/2022	31/12/2021
Current accounts	29,454	24,741
Deposits and loans	6,018	7,526
Repurchase agreements	130	797
Special savings accounts	254	174
Factoring accounts		
Security deposits received		
Other debts	726	1,104
Accrued interest	83	12
TOTAL	36,664	34,355

The fair value of customer deposits is presented in Note 7.5.4.

# 7.15 Debt securities

Debt securities (interest-bearing notes, interbank market securities, etc.) are broken down by type of security, excluding subordinated securities which are included within "Subordinated debt".

(in millions of euros)	31/12/2022	31/12/2021
Marketable debt instruments	43,673	36,337
Bonds	1,642	1,747
Other debt securities	677	640
TOTAL	45,992	38,723

The fair value of debt securities is presented in Note 7.5.4.

# 7.16 Subordinated debt

Subordinated debt differs from advances and bonds issued in that it is repaid after all senior and unsecured creditors, but before the repayment of participating loans and securities and deeply subordinated securities. Subordinated debt is valued at amortized cost.

(in millions of euros)	31/12/2022	31/12/2021
Dated subordinated debt <sup>(a)</sup>	2,968	4,018
Perpetual subordinated debt	45	45
Accrued interest	10	10
TOTAL	3,023	4,073

The main characteristics of the issues of subordinated notes are given on the Natixis website (www.natixis.groupebpce.com).

(a) Subordinated debt issuance agreements do not incorporate a clause providing for early redemption in the event that the covenants are not observed.

The fair value of subordinated debt is given in Note 7.5.4.

#### Change in subordinated debt over the 2022 fiscal year

(in millions of euros)	31/12/2021	Issues Redemptions	Translation adjustments	Changes in scope	Others <sup>(a)</sup>	31/12/2022
Other dated subordinated debt	4,018	(1,020)			(31)	2,968
Subordinated notes	168	(20)			(31)	118
Subordinated loans	3,850	(1,000)				2,850
Other undated subordinated debt	45					45
Deeply subordinated notes						
Subordinated notes	45					45
Subordinated loans						
TOTAL	4,063	(1,020)			(31)	3,013

This table does not include accrued interest.

(a) Other changes mainly concern the revaluation of hedged debts.

### Change in subordinated debt over the 2021 fiscal year

(in millions of euros)	31/12/2020	lssues	Redemptions	Translation adjustments	Reclassification as liabilities held for sale <sup>(b)</sup>	Others <sup>(a)</sup>	31/12/2021
Other dated subordinated debt	3,629	1,800	(1,400)			(10)	4,018
Subordinated notes	679		(500)			(10)	168
Subordinated loans	2,950	1,800	(900)				3,850
Other undated subordinated debt	296				(251)		45
Deeply subordinated notes	0						
Subordinated notes	45						45
Subordinated loans	251				(251)		
TOTAL	3,925	1,800	(1,400)		(251)	(10)	4,063

This table does not include accrued interest.

(a) Other changes mainly concern the revaluation of hedged debts.

(b) Concerns the Insurance business line classified as "Liabilities related to non-current assets held for sale" at December 31, 2021.



# 7.17 Provisions and impairment

The table below does not include value adjustments for credit losses of financial assets measured at amortized cost (see Note 5.1.3) and at fair value through shareholders' equity (see Note 5.1.4), as well as financing and guarantee commitments given (see Note 5.20).

## At December 31, 2022

(in millions of euros)	01/01/2022	Increase	Reversal (utilized provisions)	Reversal (surplus provisions)	Translation adjustments	Others	31/12/2022
Counterparty risks	718	426	(13)	(441)	37	4	732
Financing and guarantee commitments	205	419	0	(430)	3	0	198
Litigation <sup>(a)</sup>	509	0	(8)	(2)	34	0	532
Other provisions	3	7	(4)	(9)	0	4	2
Impairment risks	148	0	(141)	0	0	(4)	3
Long-term investments	148	0	(141)	0	0	(4)	3
Real estate developments	0	0	0	0	0	0	0
Other provisions	0	0	0	0	0	0	0
Employee benefit obligations	532	126	(169)	(21)	1	(45)	423
Operational risks	182	47	(52)	(4)	3	(1)	175
TOTAL CONTINGENCY RESERVES	1,580	599	(375)	(467)	42	(46)	1,333

(a) Of which €339.7 million in provisions at December 31, 2022 in respect of the Madoff fraud exposure (see Section 3.2.10 of Chapter [3] "Risk factors, risk management and Pillar III" of the 2022 universal registration document).

# At December 31, 2021

(in millions of euros)	01/01/2021	Increase	Reversal (utilized provisions)	Reversal (surplus provisions)	Translation adjustments	Others <sup>(b)</sup>	31/12/2021	
Counterparty risks	890	519	(259)	(481)	48	0	718	
Financing and guarantee commitments	168	506		(474)	6	1	205	
Litigation <sup>(a)</sup>	714	9	(255)	(1)	42	0	509	
Other provisions	8	5	(3)	(6)	0	(0)	3	
Impairment risks	61	110	0	(0)	0	(23)	148	
Long-term investments	61	87	0	(0)	0	0	148	
Real estate developments	0	0	0	(0)	0	0	0	
Other provisions	0	23	0	0	0	(23)	0	
Employee benefit obligations	502	153	(89)	(14)	10	(30)	532	
Operational risks	170	109	(21)	(35)	3	(44)	182	
TOTAL CONTINGENCY RESERVES	1,623	891	(368)	(530)	61	(97)	1,580	

(a) Of which €319.3 million in provisions at December 31, 2021 for the Madoff fraud exposure (see Section 3.2.10 of Chapter [3] "Risk factors, risk management and Pillar III"). The decrease in this provision during the fiscal year was mainly due to the write-off, fully covered by provisions, of certain assets deposited in Natixis' name following the confirmation of their liquidation.

(b) Mainly corresponds to the impact of the actuarial valuation of the defined benefit plans for -€31.6 million and the reclassification in "Liabilities related to non-current assets held for sale" of the Insurance, Payments and Natixis Immo Exploitation business lines at December 31, 2021 for -€42.1 million.

# 7.18 Breakdown of financial assets and liabilities by contractual maturity

The table below presents the balances of financial assets and liabilities by contractual maturity in the balance sheet. Variable-income assets, derivative financial instruments for trading and hedging purposes as well as revaluations of components hedged or unhedged by financial assets and liabilities are considered as having a "perpetual" maturity. Likewise, delinquencies and non-performing loans are deemed to have a "perpetual" maturity.

		31/12/2022							31/	/12/2021				
Uses (in billions of euros)	Less than 1 month	1 to 3 months	3 months to 1 year	1 to 5 years	Over 5 years	Un- dated	Total	Less than 1 month	1 to 3 months	3 months to 1 year	1 to 5 years	Over 5 years	Un- dated	Total
Cash and amounts due from central banks	45						45	49						49
Assets at fair value through profit and loss – excluding trading derivatives	0	0	0	1	0	143	144	0	0	0	0	0	156	157
Derivative instruments not eligible for hedge accounting						69	69						55	55
Hedging derivatives						1	1						0	0
Financial assets at fair value through other comprehensive income	0	0	0	1	7	1	10	0	1	0	1	8	1	12
Loans and receivables due from credit institutions	9	0	50	6	9	0	75	11	2	4	61	9	0	87
Customer loans and receivables	16	7	7	29	12	1	73	13	7	9	28	12	2	70
Debt instruments at amortized cost	0	0	0		1	0	1	0	0	0		1	0	1
Revaluation adjustments on portfolios hedged against interest rate risk														
TOTAL	70	8	58	37	30	214	416	73	10	14	90	30	214	431

			31/	12/2022	2					31/	12/2021			
Resources (in billions of euros)	Less than 1 month		3 months to 1 year	1 to 5 years	Ouer 5 years	Un- dated	Total	Less than 1 month	1 to 3 months	3 months to 1 year	1 to 5 years	Over 5 years	Un- dated	Total
Due to central banks														
Financial liabilities at fair value through profit or loss	11	0	0	1	12	114	137	7	0	0	1	14	126	149
o/w repurchase agreements						75	75						88	88
Secured debt	10	0	0	1	12	39	62	7	0	0	1	14	38	61
o/w senior debt														
Unsecured debt	0	0	0	0	0	0	0	0	0	0	0	0	0	0
o/w senior debt														
Covered bonds		-											0	0
Trading derivatives						68	68						52	52
Hedging derivatives						0	0						0	0
Amounts due to credit institutions	20	6	19	61	3	0	108	31	6	22	75	2	1	136
o/w repurchase agreements	2						2	5	1					6
Customer deposits	25	5	4	1	1	0	37	28	3	2	0	1	0	34
Debt securities	20	10	14	1	1	0	46	16	8	13	1	1	0	39
o/w secured debt														
Covered bonds														
Subordinated debt	0		0	0	3	0	3	0		0	0	4	0	4
FINANCIAL LIABILITIES BY MATURITY	76	20	38	64	19	182	400	82	17	37	77	22	179	414
FINANCING COMMITMENTS GIVEN	1	4	10	42	7		64	2	4	11	40	7		63
GUARANTEE COMMITMENTS GIVEN	2	4	10	14	3		32	1	3	7	16	1		28

# 7.19 Financial instruments subject to the index reform

The table below shows the financial instruments by index to be transitioned as part of the index reform. The data presented are taken from the ALM management databases and concern financial instruments with maturities exceeding June 30, 2023 for USD LIBOR and SOR, June 28, 2024 for CDOR and December 31, 2024 for SIBOR. The following agreements have been taken into account:

- financial assets and liabilities excluding derivatives are presented on the basis of their par value (outstanding capital), excluding provisions, with the exception of fixed-rate securities (excluding issues) which have been deferred, including valuation;
- derivatives are presented on the basis of their notional value at December 31, 2022;
- repurchase agreements are broken down before accounting offsetting;
- for derivatives comprising a borrowing leg and a lending leg, each exposed to a benchmark rate, the two legs have been reported in the notes to the financial statements to effectively reflect Natixis' exposure to the benchmark rates on these two legs.

### December 31, 2022

(in millions of euros)	Replacement RFR	Financial assets	Financial liabilities	Derivatives (notional)
LIBOR – London Interbank Offered Rate – USD	Secured Overnight Financing Rate (SOFR)	10,925	4,519	2,596,606
SOR – Swap Offer Rate	SORA – Singapore Overnight Rate Average	95	10	3,617
SIBOR – Singapore Interbank Offered Rate	SORA – Singapore Overnight Rate Average	0	0	140
CDOR – Canadian Dollar Offered Rate	Canadian Overnight Repo Rate Average (CORRA)	236	1	3,205
TOTAL		11,257	4,530	2,603,569

### December 31, 2021

			31/12/2021		
(in millions of euros)		Financial assets	Financial liabilities	Derivatives (notional)	
EURIBOR – Euro Interbank Offered Rate	Euro Short-Term Rate (€STER)	44,239	19,505	2,572,929	
EONIA – Euro OverNight Index Average	Euro Short-Term Rate (€STER)	175	278	4,944	
LIBOR - London Interbank Offered Rate - GBP	Reformed Sterling Overnight Index Average (SONIA)	862	0	130,630	
LIBOR – London Interbank Offered Rate – CHF	Swiss Average Rate Overnight (SARON)	184	3	30,522	
LIBOR – London Interbank Offered Rate – JPY	Tokyo Overnight Average (TONA)	478	1,154	126,100	
LIBOR – London Interbank Offered Rate – EUR	Euro Short-Term Rate (€STER)	220	0	261	
LIBOR – London Interbank Offered Rate – USD 1W – 2M	Secured Overnight Financing Rate (SOFR)	1,611	0	0	
LIBOR – London Interbank Offered Rate – USD excluding tenors 1W – 2M 1	Secured Overnight Financing Rate (SOFR)	12,905	4,303	1,959,706	
TOTAL		60,674	25,244	4,825,093	

#### Note 8 Segment reporting

In July 2021, Groupe BPCE presented its new strategic plan, "BPCE 2024". This development plan is based on three strategic priorities (Winning Spirit, Client, Climate) and three key principles (Simple, Innovative, Secure), and contains ambitious targets for the Retail Banking and Insurance and Global Financial Services business lines. Natixis' business lines are fully in line with this strategic plan.

Natixis is now organized around the following two divisions:

- Asset & Wealth Management, which includes the Asset Management business line of Natixis Investment Managers and the Wealth Management business line (including employee savings schemes);
- Corporate & Investment Banking, which advises businesses, institutional investors, insurance companies, banks and public sector entities and offers them a diversified line of financing solutions as well as access to Capital Markets. Its duties are threefold: to strengthen the bank's client focus, to serve as a meeting place between issuers and investors and to roll out the "Originate to Distribute" model to optimize the rotation of the bank's balance sheet via active management of the loan book.

The Insurance and Payments divisions were transferred to BPCE during the first quarter of 2022 (see Note 1.2 Significant events).

The activities of Private Equity (a proprietary activity managed in run-off mode, and portion of sponsored funds) and Natixis Algérie, which are still considered non-strategic, are part of the Corporate Center.

Based on this organizational structure, Senior Management monitors businesses' performance over the period, it draws up business plans and manages operations. In accordance with IFRS 8 "Operating segments", this is the segmentation used by Natixis to define its operating segments.

#### 8.1 Asset & Wealth Management

• Asset Management: Asset Management activities are brought together within Natixis Investment Managers. They cover all asset classes and are carried out mainly in the US and France. These activities are performed by autonomous entities (specialized management companies and specialized distribution units) coordinated by a holding company that ensures the organization's consistency by overseeing its strategic direction. These companies are thus able to focus on their core business and on achieving robust performance, while retaining the option of developing their own institutional clientele and drawing on the business line's other support functions, based on appropriate economic models. Many of these Asset Management companies are well-known, such as Loomis Sayles, Harris Associates, AEW, Mirova, DNCA and Ostrum Asset Management (which joined La Banque Postale Asset Management's fixed income and insurance-related activities at the end-2020).

Natixis Investment Managers continued its gradual divestment from H2O Asset Management with the entry into force on March 25, 2022 of the agreement to dispose of Natixis Investment Managers' stake in H20. The latter takes place in two stages:

- disposal of 26.61% of the share capital on March 25, 2022;
- disposal within four years and no later than six years subject to regulatory approvals of the remaining 23.4%.

Following this transaction, Natixis Investment Managers lost control of H2O, which is therefore no longer consolidated in its financial statements (see Note 1.2.2).

Together, these specialized Asset Management companies enable the Group to provide a comprehensive range of expertise meeting demand from all client segments. Coverage of the various client segments is optimized by the organization of distribution around a shared platform and the business franchises developed over the long term by the Asset Management companies. Since the beginning of 2014, the Private Equity managed on behalf of third parties has reported to Natixis Investment Managers. The teams have extensive expertise in equity financing for generally unlisted, small and medium-sized enterprises in France and Europe via sponsored equity holdings.

• Wealth Management: this business line covers Wealth Management activities in France and Luxembourg and Asset Management. Natixis Wealth Management holds a key place on the French market. The bank offers clients who are business owners, senior executives or those holding family capital, Wealth Management and financial solutions to support them over the long term. It offers advisory services, financial planning and expertise, and mutual fund unit management solutions.

#### 8.2 Corporate & Investment Banking

Corporate & Investment Banking (Natixis CIB) serves corporate clients, institutional investors, financial sponsors, public sector entities and the Groupe BPCE networks. It advises them and develops innovative tailor-made solutions to support their strategy by drawing on the full range of its expertise in consultancy, investment banking, financing, commercial banking and on the Capital Markets.

Numerous impact financing initiatives have been carried out by Natixis CIB, which has strengthened its position there by being at the forefront of innovation with many French and international clients.

Its organization changed in 2021 to adapt to major trends and contribute to the major challenges of the sector.

Corporate & Investment Banking's areas of expertise are:

- Capital Markets: a wide range of diversified, standard and bespoke products and solutions on the fixed income, credit, forex, commodities and equities markets;
- Financing: origination, arrangement and syndication of real assets, classic and Structured Financing, as well as portfolio management for all financing under an originate-to-distribute (O2D) model;
- Global Trade: cash management, trade finance, export finance and commodity trade solutions;
- Investment Banking: acquisition & strategic finance, financing on the primary markets for bonds and equities, financial engineering applied to holdings, and financial structure and rating advisory services:
- Mergers & Acquisitions: preparation and execution of disposals and mergers, fund-raising, restructuring and capital protection.

NATIXIS UNIVERSAL REGISTRATION DOCUMENT 2022

339



These areas of expertise are adapted locally across the following three international platforms:

- North and South America;
- Asia-Pacific;
- EMEA (Europe, the Middle East and Africa).

Two cross-functional teams provide vital support to the business lines, with the aim of informing the investment and hedging decisions of Natixis CIB clients by providing key information and in-depth analyses on all asset classes:

- the Green & Sustainable Hub for ecological and social topics;
- research for major macro-economic trends, market movements and geopolitical developments.

# 8.4 Segment reporting

### At December 31, 2022

# 8.3 Corporate Center

In addition to these operational divisions, there are Corporate Center activities, which primarily include central financial mechanisms and revenues and costs related to Natixis' asset and liability management.

It also includes the results of the bank's portfolio of investments that are not part of the activity of a division, as well as Private Equity activities on its own behalf (managed in run-off mode), those of Natixis Algérie, institutional activities on behalf of the French State and the subsidiary Agency as well as the expenses relating to the contribution to the Single Resolution Fund.

		31/12/2022										
(in millions of euros)	Asset & Wealth Management	Corporate & Investment Banking	Corporate Center	Total	Residual item from discontinued operations	Total reported						
Net banking income	3,349	3,594	183	7,126	38	7,164						
Change 2021/2022 <sup>(a)</sup>	(12)%	1%	16%	(5)%		(4)%						
Expenses	(2,638)	(2,469)	(498)	(5,605)	(51)	(5,656)						
Change 2021/2022 <sup>(a)</sup>	(4)%	2%	(9)%	(2)%		(1)%						
Gross operating income	711	1,125	(315)	1,521	(13)	1,508						
Change 2021/2022 <sup>(a)</sup>	(31)%	1%	(19)%	(14)%		(14)%						
Cost of risk	5	(252)	(40)	(287)		(287)						
Change 2021/2022 <sup>(a)</sup>	(232)%	51%	259%	58%		58%						
Net operating income	716	872	(354)	1,234	(13)	1,221						
Change 2021/2022 <sup>(a)</sup>	(30)%	(8)%	(12)%	(22)%		(23)%						
Associates	0	12	(0)	13		13						
Change 2021/2022 <sup>(a)</sup>	(72)%	19%		8%		8%						
Others	6	(0)	25	31		31						
Change 2021/2022 <sup>(a)</sup>		(115)%	36%	26%								
Income before tax	722	884	(329)	1,277	(13)	1,265						
Change 2021/2022 <sup>(a)</sup>	(30)%	(8)%	(14)%	(21)%		(22)%						
Net income (Group share)	479	651	680	1,809	(9)	1,800						
Change 2021/2022 <sup>(a)</sup>	(33)%	(7)%										
TOTAL BALANCE SHEET ASSETS	6,384	325,077	97,359	428,821		428,821						
TOTAL BALANCE SHEET LIABILITIES	6,384	325,077	97,359	428,821		428,821						

This information is determined based on the accounting principles applied in accordance with IFRS as adopted by the European Union at December 31, 2022.

(a) Restated change between December 31, 2022 and December 31, 2021.

### Breakdown of Net banking income

(in millions of euros)	Net banking income	Change 2021/2022
Asset & Wealth Management	3,349	(12)%
Asset Management	3,171	(12)%
Wealth Management	178	(3)%
CIB	3,594	1%
Capital Markets	1,671	14%
Global Finance & Investment Banking	1,932	(8)%
Others	(10)	
Corporate Center	183	16%
Residual item from discontinued operations	38	
TOTAL	7,164	(4)%

### At December 31, 2021 - Restated

The segment income items at December 31, 2021 restated below are presented based on the new organization of the business lines adopted by Natixis on December 31, 2022. The restatements made with regard to the published consolidated net income data at December 31, 2021 are intended to facilitate comparison with the segment income information at December 31, 2022. They include:

- the elimination of the net income contribution of the Insurance and Payments business lines and the Natixis Immo Exploitation entity;
- the elimination of the gain or loss on the disposal of 29.5% of the stake in Coface, as well as the restatement of the contribution to Natixis' consolidated income as of June 30, 2021 from H2O;
- the modeling of the new services of Natixis' support functions implemented with the business lines transferred;
- the modeling of the reallocation of support function costs, including the services provided by BPCE for these functions, according to the methodology followed in 2022, which is more direct, and which results for the business lines in a deduction from NBI when it concerns a reallocation of the costs of the simulated central institution contribution, or a recognition in operating expenses concerning the other reallocated expenses;
- the classification in Net Banking Income of IT services which continue to be provided by Natixis S.A. to the entities sold and now outside the Natixis consolidation group due to transfer/disposal transactions.

		31/12/	2021*	
(in millions of euros)	Asset & Wealth Management	Corporate & Investment Banking	Corporate Center	Total restated
Net banking income	3,790	3,548	158	7,497
Expenses	(2,758)	(2,430)	(549)	(5,737)
Gross operating income	1,033	1,118	(390)	1,761
Cost of risk	(4)	(167)	(11)	(181)
Net operating income	1,029	952	(401)	1,579
Associates	1	10	(0)	12
Others	6	1	18	25
Income before tax	1,036	963	(383)	1,616
NET INCOME (GROUP SHARE)	709	696	(338)	1,068

\* This information is presented according to the new organization of the business lines adopted by Natixis at December 31, 2022.



# Reported December 31, 2021

	31/12/2021									
(in millions of euros)	Asset & Wealth Management	Corporate & Investment Banking	Insurance	Payments	Corporate Center	Total				
Net banking income	3,921	3,553			185	7,658				
Change 2020/2021 <sup>(a)</sup>	22%	35%			61%	5%				
Expenses	(2,842)	(2,373)			(644)	(5,858)				
Change 2020/2021 <sup>(a)</sup>	19%	16%			25%	1%				
Gross operating income	1,079	1,180			(459)	1,800				
Change 2020/2021 <sup>(a)</sup>	30%	101%			14%	22%				
Cost of risk	(4)	(167)			(11)	(181)				
Change 2020/2021 <sup>(a)</sup>	(87)%	(80)%			38%	(79)%				
Net operating income	1,075	1,013			(471)	1,618				
Change 2020/2021 <sup>(a)</sup>	34%				15%	158%				
Associates	1	10			7	19				
Change 2020/2021 <sup>(a)</sup>	18%	4%								
Others	(79)	1			22	(55)				
Change 2020/2021 <sup>(a)</sup>	42%					(70)%				
Income before tax	998	1,024			(440)	1,582				
Change 2020/2021 <sup>(a)</sup>	33%				(25)%					
Profit from discontinued operations			350	29		379				
Change 2020/2021 <sup>(a)</sup>										
Net income (Group share)	637	742	350	29	(356)	1,403				
Change 2020/2021 <sup>(a)</sup>	40%		28%	(11)%	(28)%					
TOTAL BALANCE SHEET ASSETS	7,318	312,334	122,427	595	125,919	568,594				
TOTAL BALANCE SHEET LIABILITIES	7,318	312,334	122,427	595	125,919	568,594				

This information is determined based on the accounting principles applied in accordance with IFRS as adopted by the European Union at December 31, 2021.

(a) Restated change between December 31, 2021 and December 31, 2020.

# Breakdown of Net banking income

(in millions of euros)	Net banking income	Change 2020/2021
Asset & Wealth Management	3,921	22%
Asset Management	3,625	23%
Wealth Management	185	4%
Employee savings schemes	110	11%
Corporate & Investment Banking	3,553	35%
Capital Markets	1,462	57%
Global Finance & Investment Banking	2,112	24%
Others	(21)	
Insurance	0	
Payments	0	
Corporate Center	185	61%
TOTAL	7,658	5%

# 8.5 Other disclosures

# December 31, 2022

(in millions of euros)	France	Other EU	North America	Other OECD	Countries not broken down	Total
Net banking income	2,940	516	2,927	187	595	7,164
Net income for the period – Group share	953	85	572	46	143	1,800
TOTAL ASSETS	335,625	13,993	40,799	22,077	16,327	428,821

# December 31, 2021

(in millions of euros)	France	Other EU	North America	Other OECD <sup>(a)</sup>	Countries not broken down	Total
Net banking income	2,906	316	3,147	713	576	7,658
Net income for the period – Group share	441	94	537	187	143	1,403
TOTAL ASSETS	464,551	16,708	41,639	28,787	16,910	568,594

(a) Including United Kingdom.

# Note 9 Risk management

# 9.1 Credit risk and counterparty risk

The information on risk management required under IFRS 7, with the exception of the disclosures given below, is presented in Section 3.2.4 of Chapter [3] "Risk factors, risk management and Pillar III".

# 9.1.1 Risk profile

This table aims to present (excluding contributions from insurance companies) the breakdown by credit risk category of the various accounting outstandings eligible for IFRS 9 provisioning (broken down into S1, S2 and S3), and the corresponding impairments and provisions. The credit risk categories are represented by the IFRS 9 probability of default ranges associated with the central scenario (see Note 5.3).

### At December 31, 2022

		Gross carrying amount PD scale							oairment expected				-
									PD s	cale			
(in millions of euros)	0.00 to < 0.05	0.05 to < 0.10	0.10 to < 0.15	0.15 to < 0.25	0.25 to < 100.0	100.0	0.00 to < 0.05	0.05 to < 0.10	0.10 to < 0.15	0.15 to < 0.25	0.25 to < 100.0	100.0	Net
Debt instruments at fair value through other comprehensive income	8,744	0	0	0	0	0	1	0	0	0	0	0	8,743
S1	8,744	0	0	0	0	0	1	0	0	0	0	0	8,743
	0,7 11					0						0	0,7 10
													0
Securities at amortized cost	1,392	0	0	0	0	139	0	0	0	0	0	96	1,434
S1	1,392	0	0	0	0	0	0	0	0	0	0	<b>90</b>	1,329
	,	0	0	0	0	0	0	0	0	0	0	0	-
	63 0	0	0	0	0	139	0	0	0	0	0	96	63 42
Loans and receivables due	0	0	0	0	0	139	0	0	0	0	0	90	42
from credit institutions and similar items at amortized													
cost	74,697	14	0	1	0	30	21	20	0	1	0	24	74,676
S1	74,498	0	0	0	0	0	3	0	0	0	0	0	74,495
S2	200	14	0	1	0	0	18	20	0	1	0	0	176
S3	0	0	0	0	0	30	0	0	0	0	0	24	6
Loans and receivables due from customers at amortized	1												
cost	66,810	2,368	716	1,517	296	2,220	121	34	30	90	16	960	72,676
S1	56,180	1,388	396	612	40	0	61	10	10	9	2	0	58,525
S2	10,630	980	319	904	257	0	60	24	20	80	14	0	12,892
S3	0	0	0	0	0	2,220	0	0	0	0	0	960	1,260
Financing commitments given	61,253	1,534	523	325	52	186	55	17	76	6	3	1	
S1	57,626	1,185	118	233	1	0	30	5	2	4	0	0	
S2	3,627	349	404	92	51	0	25	12	74	2	3	0	
S3	0	0	0	0	0	186	0	0	0	0	0	1	
Guarantee commitments given	30,841	604	295	121	13	249	12	4	4	1	1	18	
<u>s</u>	27,754	170	70	7	0	0	9	0	0	0	0	0	
S2	3,087	434	224	114	13	0	3	4	3	1	1	0	
	0	0	0	0	0	249	0	0	0	0	0	18	
TOTAL AT DECEMBER 31, 2022	243,737	4,520	1,533	1,963	362	2,823	211	75	110	98	19	1,100	

# At December 31, 2021

		Gr	oss carry	ing amou	nt				airment expected				-
			PD s	cale					PD s	cale			
(in millions of euros)	0.00 to < 0.05	0.05 to < 0.10	0.10 to < 0.15	0.15 to < 0.25	0.25 to < 100.0	100.0	0.00 to < 0.05	0.05 to < 0.10	0.10 to < 0.15	0.15 to < 0.25	0.25 to < 100.0	100.0	Net
Debt instruments at fair value through other comprehensive income	11,101	0	0	0	0	0	0	0	0	0	0	0	11,101
	11,101	0	0	0	0	0	0	0	0	0	0	0	11,101
S2													0
													0
Securities at amortized cost	1,237	0	0	0	0	133	6	0	0	0	0	88	1,277
S1	1,144	0	0	0	0	0	4	0	0	0	0	0	1,141
S2	93	0	0	0	0	0	2	0	0	0	0	0	91
S3	0	0	0	0	0	133	0	0	0	0	0	88	45
Loans and receivables due from credit institutions and similar items at amortized													
cost	86,657	79	0	1	0	24	3	2	0	0	0	24	86,732
S1	86,507	54	0	0	0	0	2	1	0	0	0	0	86,559
S2	150	25	0	0	0	0	1	1	0	0	0	0	173
S3	0	0	0	0	0	24	0	0	0	0	0	24	0
Loans and receivables due from customers at amortized													
cost	64,479	2,456	703	578	147	3,069	95	46	15	29	13	1,088	70,146
<u>S1</u>	53,743	1,207	303	112	39	0	44	17	6	5 25	5	0	55,329
	10,736	1,249	400	466	108	3.069	52 0	29	9	25	0	0	12,836
	0	0	0	0	0	3,009	0	0	0	0	0	1,088	1,981
Financing commitments given	60,220	1,133	524	271	373	271	84	32	18	13	1	2	
	55,325	676	304	89	360	0	25	3	8	1	0	0	
	4,894	457	219	181	13	0	59	29	10	12	1	0	
S3	0	0	0	0	0	271	0	0	0	0	0	2	
Guarantee commitments given	26,879	481	170	57	90	481	9	2	2	1	2	39	
S1	23,114	225	37	0	1	0	5	0	0	0	0	0	
	3,765	255	133	57	89	0	4	1	2	1	2	0	
	0,700	0	0	0	0	481	0	0	0	0	0	39	
TOTAL AT DECEMBER 31, 2021	250,572	4,148	1,397	906	611	3,978	198	82	34	43	16	1,242	



# 9.1.2 Guarantees received for instruments impaired under IFRS 9

The following table presents the exposure of all of Natixis's financial assets to credit and counterparty risk. This exposure to credit risk (determined without taking into account the effect of unrecognized netting and collateral) and counterparty risk is equal to the net carrying amount of the financial assets.

		31/12/2022					31/12/2021				
			Maximum exposure	Guara	ntees			Maximum exposure		Guarantees	
Class of financial instruments impaired <sup>(a)</sup> (in millions of euros)	Maximum risk exposure <sup>(b)</sup>	Impair- ment	net of impair- ment <sup>(c)</sup>	Personal guarantees	Real collateral	Maximum risk exposure <sup>(b)</sup>	Impair- ment	net of impair- ment <sup>(c)</sup>	Personal guarantees	Real collateral	
Debt securities – FVOCI R											
Loans and receivables due from banks – FVOCI R											
Loans and receivables due from customers – FVOCI R											
Debt securities at amortized cost	139	(96)	42			133	(88)	45			
Loans and receivables due from banks at amortized cost	30	(24)	б			24	(24)	-			
Customer loans and receivables at amortized cost	2,220	(960)	1,260	267	313	3,069	(1,089)	1,981	245	775	
Financing commitments given	182	(1)	180	15	1	271	(2)	269	41	6	
Guarantee commitments given	247	(17)	229	209	5	481	(39)	442	207	29	
TOTAL	2,817	(1,099)	1,717	491	320	3,978	(1,242)	2,736	493	810	

(a) Assets impaired after their origination/acquisition (Stage 3) or on their origination/acquisition (POCI).

(b) Gross carrying amount.

(c) Carrying amount in the balance sheet.

# 9.2 Market risk, overall interest rate risk, liquidity risk and structural foreign exchange risk

The information required by IFRS 7 on the management of market risks is presented in Note 3.2.6 of Chapter [3] "Risk factors, risk management and Pillar III", and the information on overall interest rate risks, liquidity risks and structural foreign exchange risks is presented in Note 3.2.8 of Chapter [3] "Risk factors, risk management and Pillar III".

# Note 10 Headcount, compensation and employee benefits

# 10.1 Headcount

Number	31/12/2022	31/12/2021
Headcount <sup>(a)</sup>	14,030	17,491

(a) Full-time equivalent in activity at Natixis at the reporting date (including 43 employees of AlphaSimplex Group restated under IFRS 5 as of December 31, 2022 and 3,258 employees of entities restated under IFRS 5 as of December 31, 2021 for the Insurance, Payments, Natixis Immo Exploitation and H2O business lines).

The breakdown of the headcount is presented in Note 7.5.1.1 of Chapter [7] "Changes in headcount".

# 10.2 Compensation and employee benefits

Compensation and employee benefits include wages and salaries net of rebilled expenses paid within 12 months of the end of the reporting period in which the services were rendered, deferred cash-settled or equity-settled variable compensation, employee incentives and profit-sharing for the period, the cost of pensions, other employee benefit obligations such as long-service awards and benefits related to capital increases reserved for employees.

Payroll costs totaled  $\leq$ 3,570 million at December 31, 2022, versus  $\leq$ 3,949 million as at December 31, 2021.

### 10.2.1 Short-term employee benefits

This item includes wages and salaries paid within 12 months of the end of the reporting period in which the related services were rendered, employee incentives and profit-sharing, meeting the definition of short-term benefits under IAS 19R "Employee benefits". In accordance with this standard, short-term benefits are expensed in the period in which the employees render the services giving rise to such benefits.

# 10.2.2 Pension benefits and other long-term employee benefits

#### Post-employment defined-contribution plans

Under post-employment defined-contribution plans, Natixis pays fixed contributions into a separate entity and has no obligation to pay further contributions.

The main defined-contribution plans available to Natixis employees are operated in France. They include the mandatory pension scheme and the national schemes AGIRC and ARRCO.

Pension plans for which employees can voluntarily opt are operated by certain Natixis entities and are also classified as defined-contribution plans. These entities have a single contribution obligation (PERCO contribution).

Contributions paid under defined-contribution plans are expensed for the period in which the services were provided.

(in millions of euros)	31/12/2022	31/12/2021
Contributions expensed under post-employment defined-contribution		
plans	86	86

# Post-employment defined-benefit plans and other long-term employee benefits

Post-employment defined-benefit plans include all post-employment benefits for which Natixis has committed to pay a specified level of benefits.

Liabilities in respect of these awarded benefits are hedged, in full or in part, by assets comprised mainly of outsourced insurance contracts managed by French insurers specializing in retirement. The insurers carry the longevity risk once the annuities are liquidated. Plan assets are invested in the insurers' general funds, which, for the most part, generally consist of bonds. The insurers are subject to French prudential standards and regulations.

The insurers also manage the asset/liability strategy for the portion of the benefit liabilities that they cover.

For the other portion, Natixis has set up interest rate and liquidity hedges backed by long-term cash flows.

Insurance contracts taken up with a related party to Natixis and intended to finance all or part of Natixis' defined-benefit plan commitments are recorded in the asset side of the balance sheet as "Accruals and other assets".

Other long-term employee benefits comprise benefits other than post-employment and termination benefits not wholly due within 12 months of the end of the period in which employees have provided the related services.

These notably include long-service awards, deferred compensation payable in cash 12 months or more after the end of the period and, since 2020, the Time Savings Account (CET). Information concerning deferred compensation treated in accordance with IAS 19 is presented in Note 10.3 and not in the tables below.

#### a) Amounts recognized on the balance sheet as at December 31, 2022

The amount of the recognized provision on the liability side of the balance sheet corresponds to the value of the actuarial liabilities under the defined benefit plans, less the market value of the assets to hedge these benefit liabilities.

(in millions of euros)		3	31/12/2022		31/12/2021					
	Post-employment defined-benefit plans		Other long-term employee benefits			Post-employment defined-benefit plans		Other lon employee		
	Supple- mentary pension benefits and other	End- of-career awards	Long- seruice awards	Other benefits	Total	Supple- mentary pension benefits and other	End- of-career awards	Long- service awards	Other benefits	Total
Actuarial liabilities	421	116	29	269	835	558	173	41	271	1,043
Fair value of plan assets	(347)	(85)	0	0	(432)	(443)	(96)	0	0	(538)
Fair value of separate assets (a)	0	(29)	0	0	(29)	(36)	(27)	0	0	(64)
Effect of ceiling on assets	6	0	0	0	6	20	0	0	0	20
NET AMOUNT RECOGNIZED IN BALANCE SHEET	80	2	29	269	380	99	50	41	271	461
Under liabilities	80	31	29	269	409	135	78	41	271	525
Under assets	0	29	0	0	29	36	27	0	0	64

(a) Separate asset components are for the most part segregated in the balance sheets of BPCE insurance entities (BPCE Life Insurance), hedging the benefit liabilities of other entities within the Natixis group of consolidated companies which were transferred to hedge the post-employment benefits of a few categories of employees.

#### b) Changes in recognized amounts on the balance sheet (Changes in actuarial liabilities)

		31/12/2022					31/12/2021					
	Post-emp defined-ber		Other lon employee			Post-emp defined-ber		Other lon employee				
(in millions of euros)	Supple- mentary pension benefits and other	End- of-career awards	Long- service awards	Other benefits	Total	Supple- mentary pension benefits and other	End- of-career awards	Long- service awards	Other benefits	Total		
Actuarial liabilities at start of period	558	173	41	271	1,043	579	212	49	185	1,025		
Changes recorded in net income	(18)	(19)	(13)	12	(38)	(13)	(1)	1	101	88		
Service cost	3	11	3	71	88	2	13	4	57	77		
Past service cost	(1)	0	(1)	0	(1)	0	(0)	1	0	1		
o/w plan liquidation and reduction	0	0	0	0	0	0	(0)	(0)	0	(0)		
Interest cost	11	1	0	0	12	9	1	0	0	11		
Benefits paid	(28)	(8)	(2)	(46)	(83)	(24)	(15)	(2)	(35)	(76)		
o/w amounts paid out in respect of plan liquidation	0	0	0	0	0	(7)	(13)	0	0	(21)		
Revaluation adjustments on other long-term employee benefits	0	0	(7)	0	(7)	0	0	(1)	0	(1)		
Others	(4)	(23)	(7)	(14)	(47)	(0)	0	(1)	78	77		
Changes recognized directly in shareholders' equity with no recycling	(135)	(42)	0	0	(177)	(33)	(9)	0	0	(43)		
Revaluation adjustments – demographic assumptions	8	(7)	0	0	1	0	(5)	0	0	(5)		
Revaluation adjustments – financial assumptions	(110)	(34)	0	0	(144)	(23)	(2)	0	0	(25)		
Revaluation adjustments – past-experience effect	(33)	(1)	0	0	(34)	(11)	(2)	0	0	(13)		
Translation adjustments	21	0	0	4	24	22	(0)	0	2	24		
Changes associated with non-current assets held for sale <sup>(a)</sup>	0	0	0	0	0	(0)	(29)	(10)	(17)	(56)		
Changes in scope	0	0	0	0	0	0	0	0	0	0		
Others	(5)	4	1	(17)	(17)	3	1	1	(0)	4		
Actuarial liabilities at end of period	421	116	29	269	835	558	173	41	271	1,043		

(a) As at December 31, 2021, corresponds to the Insurance, Payments and Natixis Immo Exploitation business lines treated for accounting purposes under IFRS 5.

# c) Changes in recognized amounts on the balance sheet (Changes in hedging assets)

# Plan assets

		31/12/2022			31/12/2021	
	Post-employment plar			Post-employment plar		
(in millions of euros)	Supplementary pension benefits and other	End-of-career awards	Total	Supplementary pension benefits and other	End-of-career awards	Total
Fair value of assets at start of period	443	96	538	423	105	528
Changes recorded in net income	22	(8)	14	(12)	(0)	(12)
Interest income	10	0	11	8	0	8
Plan participant contributions	1	1	1	1	0	1
o/w paid by employer	1	1	1	1	0	1
o/w paid by beneficiaries	0	0	0	0	0	0
Benefits paid	(25)	(9)	(34)	(21)	(2)	(22)
o/w amounts paid out in respect of plan liquidation	0	0	0	(6)	(1)	(7)
Others	36	0	36	0	1	1
Changes recognized directly in shareholders' equity with no recycling	(123)	1	(121)	8	2	10
Revaluation adjustments – Return on assets	(123)	1	(121)	8	2	10
Translation adjustments	20	0	20	20	0	20
Changes associated with non-current assets held for sale <sup>(a)</sup>	0	0	0	0	(12)	(12)
Changes in scope	0	0	0	0	0	0
Others	(14)	(4)	(18)	3	0	4
Fair value of assets at end of period	347	85	432	443	96	538

(a) As at December 31, 2021, corresponds to the Insurance, Payments and Natixis Immo Exploitation business lines treated for accounting purposes under IFRS 5.

#### Separate assets

		31/12/2022			31/12/2021	
	Post-employment plar			Post-employment plar		
(in millions of euros)	Supplementary pension benefits and other <sup>(a)</sup>	End-of-career awards	Total	Supplementary pension benefits and other	End-of-career awards	Total
Fair value of assets at start of period	36	27	64	33	29	62
Changes recorded in net income	(36)	0	(36)	(0)	(3)	(4)
Interest income	0	0	0	0	0	0
Plan participant contributions	0	0	0	0	0	0
o/w paid by employer	0	0	0	0	0	0
o/w paid by beneficiaries	0	0	0	0	0	0
Benefits paid	0	0	0	0	(3)	(3)
o/w amounts paid out in respect of plan liquidation	0	0	0	0	(3)	(3)
Others	(36)	0	(36)	(0)	0	(0)
Changes recognized directly in shareholders' equity with no recycling	(12)	1	(11)	4	1	5
Revaluation adjustments – Return on assets	(12)	1	(11)	4	1	5
Translation adjustments	0	0	0	0	0	0
Changes associated with non-current assets held for sale	0	0	0	0	0	0
Changes in scope	0	0	0	0	0	0
Others	12	0	12	0	0	0
Fair value of assets at end of period	0	29	29	36	27	64

(a) The plan assets of the CAR BP plan are treated for accounting purposes as plan assets from January 1, 2022.



# d) Composition of plan assets

		31/12	/2022		31/12/2021			
		Fair value of assets				Fair value of assets		
	Weighting by category		Listed on an active market	Not listed on an active market	Weighting by category		Listed on an active market	Not listed on an active market
	(in %)	Total	(in %)	(in %)	(in %)	Total	(in %)	(in %)
Money market	8%	33	92%	11%	9%	51	99%	1%
Equities	19%	78	87%	16%	19%	101	65%	35%
Bonds	46%	218	103%	0%	46%	250	100%	0%
Real estate	2%	-	0%	100%	1%	8	0%	100%
Derivatives	0%	-			0%	-		
Investment funds	24%	102	91%	11%	24%	128	85%	15%
Asset-backed securities	0%	-			0%	-		
Structured debt instruments	0%	-			0%	-		
TOTAL	100%	432	91%	9%	100%	538	88%	12%

# e) Post-retirement plan revaluation differences

# Revaluation components of actuarial liabilities

		31/12/2022		31/12/2021				
	Post-emplo	yment defined-ben	efit plans	Post-emplo	yment defined-bene	fit plans		
(in millions of euros)	Supplementary pension benefits and other	End-of-career awards	Total	Supplementary pension benefits and other	End-of-career awards	Total		
TOTAL REVALUATION ADJUSTMENTS AT START OF PERIOD	300	(3)	296	330	12	343		
Revaluation adjustments over the period	(118)	(43)	(162)	(31)	(9)	(40)		
Changes associated with non-current assets held for sale <sup>(a)</sup>	0	0	0	0	(7)	(7)		
TOTAL REVALUATION ADJUSTMENTS AT END OF PERIOD	181	(47)	135	300	(3)	296		

(a) As at December 31, 2021, corresponds to the Insurance, Payments and Natixis Immo Exploitation business lines treated for accounting purposes under IFRS 5.

#### Plan assets

		31/12/2022		31/12/2021				
	Post-emplo	yment defined-ben	efit plans	Post-emplo	yment defined-ben	efit plans		
(in millions of euros)	Supplementary pension benefits and other	End-of-career awards	Total	Supplementary pension benefits and other	End-of-career awards	Total		
TOTAL REVALUATION ADJUSTMENTS AT START OF PERIOD	153	7	159	166	5	171		
o/w effect of ceiling on assets	(20)	0	(20)	1	0	1		
Revaluation adjustments over the period	(95)	1	(94)	(13)	3	(11)		
o/w effect of ceiling on plan assets	14	0	14	(20)	0	(20)		
Changes associated with non-current assets held for sale	0	0	0		(1)	(1)		
TOTAL REVALUATION ADJUSTMENTS AT END OF PERIOD	57	8	65	153	7	159		
o/w effect of ceiling on assets	(6)	0	(6)	(20)		(20)		

#### Separate assets

		31/12/2022		31/12/2021 Post-employment defined-benefit plans				
	Post-emplo	yment defined-benef	t plans					
(in millions of euros)	Supplementary pension benefits and other	End-of-career awards	Total	Supplementary pension benefits and other	End-of-career awards	Total		
TOTAL REVALUATION ADJUSTMENTS AT START OF PERIOD	12	8	20	8	7	15		
o/w effect of ceiling on assets								
Revaluation adjustments over the period	(12)	1	(11)	4	1	5		
o/w effect of ceiling on plan assets								
Changes associated with non-current assets held for sale								
TOTAL REVALUATION ADJUSTMENTS AT END OF PERIOD	-	9	9	12	8	20		
o/w effect of ceiling on assets								

(a) The plan assets of the CAR BP plan are treated for accounting purposes as plan assets from January 1, 2022.

#### f) Analysis of expenses for the period

The annual payroll costs recognized in respect of defined-benefit plans consist of:

- the costs of services rendered, representing rights vested by beneficiaries over the period;
- past service costs, arising from possible plan changes or curtailments as well as the effects of possible plan settlements;
- the net interest cost reflecting the impact of unwinding the discount on the net obligation.

Obligations in respect of other long-term employee benefits are accounted for using the same actuarial valuation method as that used for defined post-employment benefit obligations, except for revaluation adjustments, which are immediately recognized in income.

			31/12/2021			
	Post-emp defined-be		Other long-te bene			
(in millions of euros)	Supplementary pension benefits and other	End-of-career awards	Long-service awards	Other benefits	Total	Total
Service cost	3	11	3	71	88	77
Past service cost	(1)	0	(1)	0	(1)	1
Interest cost	11	1	0	-	12	11
Interest income	(10)	(1)	-	-	(11)	(8)
Others	(3)	(23)	(7)	(14)	(47)	(2)
TOTAL EXPENSE FOR THE FISCAL YEAR	0	(12)	(5)	57	41	78

#### g) Main actuarial assumptions at December 31, 2022

The amount of the provision for post-employment defined-benefit plans is calculated on an actuarial basis using a number of demographic and financial assumptions.

	France	Europe	United States <sup>(a)</sup>	France	Europe	United States $^{(\alpha)}$
Discount rate (excluding Time Savings Account)	3.65%	4.22%	4.98%	0.62%	1.67%	2.71%
Inflation rate	2.40%	2.76%		1.70%	2.83%	
Rate of increase in salaries	2.96%	2.41%		2.68%	2.72%	
Rate of increase in healthcare costs	3.40%	0.00%	5.20%	2.70%	0.00%	5.50%
Duration (in years)	11	16	12	12	20	14

(a) The two parameters of inflation rate and wage growth rate are no longer taken into account for the valuation of liabilities in the United States.

		31/12/2022				31/12/2021			
	Post-employment defined-benefit plans		Other long-term employee benefits		Post-employment defined-benefit plans		Other long-term employee benefits		
	Supple- mentary pension benefits and other	End-of-career awards	Long-service awards	Other benefits	Supple- mentary pension benefits and other	End-of-career awards	Long-service awards	Other benefits	
Discount rate (excluding Time Savings Account)	4.49%	3.54%	3.62%	4.02%	1.98%	0.31%	0.54%	1.45%	
Inflation rate	2.49%	2.40%	2.39%	2.36%	2.04%	1.70%	1.70%	1.70%	
Rate of increase of salaries (including inflation)	2.82%	2.95%	2.96%	2.92%	2.69%	2.68%	2.64%	2.67%	
Rate of increase of medical costs (including inflation)	4.38%				4.35%				
Duration (in years)	12	7	8	10	15	7	9	12	

The discount rate is determined based on the yields of AA-rated corporate bonds of the same duration. This benchmark is obtained from the Bloomberg "EUR Composite (AA) Zero Coupon Yield" yield curve.

For end-of-career awards and long-service awards, employee turnover is calculated by age bracket and grade based on a

#### h) Analysis of sensitivity to key assumptions

seven-year average. A rate of 0% is used for employees aged 60 and over.

Wage growth including inflation is determined using the average rate of real compensation growth over the past seven years. This wage growth is capped at the maximum nominal rate of increase seen over the same period.

		31/12/	/2022		31/12/2021				
	Post-employment defined-benefit plans		Other long-term employee benefits		Post-employment defined-benefit plans		Other long-term employee benefits		
(as a percentage)	Supple- mentary pension benefits and other	End-of-career awards	Long-service awards	Other benefits	Supple- mentary pension benefits and other	End-of-career awards	Long-service awards	Other benefits	
+0.5% change in discount rate	(6.65)%	(4.27)%	(2.87)%	(0.54)%	(8.21)%	(5.23)%	(3.89)%	(0.79)%	
(0.5)% change in discount rate	7.17%	4.64%	3.51%	0.60%	9.23%	5.70%	4.18%	0.96%	
+1% change in rate of increase of healthcare costs	0.89%				1.06%				
(1)% change in rate of increase of healthcare costs	(0.75)%				(0.88)%				
+1% change in rate of increase of salaries and income (including inflation)	7.49%	9.65%	6.85%		9.36%	11.61%	7.81%		
(1)% change in rate of increase of salaries and income (including inflation)	(6)%	(8.31)%	(6.1)%		(7.39)%	(10.02)%	(6.93)%		

#### i) Schedule of undiscounted payments

	31/12/2	022	31/12/2021 Post-employment defined-benefit plans			
	Post-employment def	ined-benefit plans				
(in millions of euros)	Supplementary pension benefits and other	End-of-career awards	Supplementary pension benefits and other	End-of-career awards		
n+1 to n+5	121	41	122	49		
n+6 to n+10	105	45	95	58		
n+11 to n+15	109	65	97	72		
n+6 to n+20	108	69	98	79		
> n+20	323	118	336	120		
TOTAL	765	338	748	377		

# 10.2.3 Deferred compensation

#### Deferred variable compensation plans

Each year, since 2010 and until 2020, Natixis has allocated plans to certain categories of its employees for which payment was based on Natixis shares.

Following the delisting of Natixis shares on July 21, 2021, the cash-settled plans indexed to the Natixis share price (for their components not yet vested) were modified: their payment is now indexed to a formula based on the price of the simplified tender offer for Natixis shares (i.e.  $\leq$ 4) and the change in Groupe BPCE's net income (Group share). The accounting treatment of these plans is described in Note 5.16. It should be noted that the plans allocated in 2021 did not have to be modified because their conditions had already been adapted at the time of their creation, in the event of a delisting of the Natixis share.

The deferred variable compensation plan granted in 2022 in respect of 2021 can be settled exclusively in cash indexed to the change in BPCE's net income, Group share.

With regard to share-settled plans, in June 2021 BPCE entered into a liquidity contract with each beneficiary of free shares, consisting of a sale agreement that the beneficiary can exercise within 60 calendar days from the date of availability of the shares, followed by a promise to purchase granted by BPCE to each beneficiary in favor of BPCE, exercisable by BPCE for 60 calendar days from the end of the period for exercising the promise to sell. The liquidity contract has no impact on the consolidated financial statements of Natixis at

December 31, 2022, taking into account certain characteristics of these plans and taking into account the fact that they were not modified. Accordingly, the accounting treatment of these plans in Natixis' consolidated financial statements is unchanged: the expense as calculated at the grant date of each plan continues to be spread over the vesting period and to be adjusted at the reporting date according to changes in the presence and performance assumptions (see Note 5.16).

Concerning the 2023 plan, as the allocations were not formally carried out at the reporting date of the financial statements, the estimates of expenses are based on the best possible estimate at December 31, 2022. In addition, this plan will be fully liquidated in cash indexed to a valuation formula. It will provide for different payment dates depending on the categories of beneficiaries (regulated or non-regulated categories of employees within the meaning of the CRD; members of senior management or not; employees covered or not by the local regulations in force in the United Kingdom).

Natixis subsidiaries may also implement share-based compensation plans based on their own shares. The expense relating to these plans at December 31, 2022 was -€58.4 million compared to -€16 million in 2021.

The characteristics of Natixis deferred variable compensation plan are detailed in the following paragraphs.

## Long-term payment plans settled in cash and indexed to a valuation formula

Year of allocation of the plan	Grant date	Number of units originally allocated/Cash indexed (in euros)	Acquisition date	Number of units acquired by beneficiaries	Fair value of the indexed cash unit at the valuation date (in euros)
2019 plan	12/04/2019	3,111,057	March 2021March 2022	894,846 2,146,224	€4.40
2020 plan	10/04/2020	5,867,435	March 2022 March 2023	1,640,619	[€4.40; €4.47]
2021 plan	18/02/2021	2,638,236	March 2022 March 2023 March 2024	849,167	[€4.40; €5.31]
2021 plan	15/04/2021	2,075,079	March 2023 March 2024 March 2025		[€4.47; €5.49]
2022 plan	17/03/2022	67,306,358	March 2023 March 2024 March 2025 March 2026 March 2027		
2023 plan <sup>(a)</sup>	09/03/2023		March 2023 March 2024 March 2025 March 2026 March 2027 March 2028 March 2029 March 2030		

The payment of these plans is subject to presence and performance conditions for the categories of staff regulated within the meaning of the CRD.

(a) Concerning the 2023 plan, the allocations were not formally fulfilled as of December 31, 2022.



### Payment plans settled in shares

Year of allocation of the plan	Grant date	Number of shares originally allocated	Acquisition date	Number of units acquired by beneficiaries	Bonus share price at grant date (in euros)	Fair value of the bonus share at the valuation date (in euros)
2018 plan	13/04/2018	446,162	April 2021 April 2023	0	6.72	4.38
2019 plan	12/04/2019	2,600,406	March 2021 March 2022	540,080 1,610,941	4.99	3.37
2020 plan	10/04/2020	3,598,382	March 2022 March 2023	1,132,405	2.24	1.35
2020 plan	20/05/2020	267,618	May 2024		2.06	0.94
2021 plan <sup>(a)</sup>	13/01/2022	294,710	May 2022 May 2023 May 2024	57,937	4.00	[7.48; 7.85]

The payment of these plans is subject to presence and performance conditions for the categories of staff regulated within the meaning of the CRD.

(a) Under the Long-Term Incentive Plans (LTIP) 2018, 2019 and 2020, free performance shares were granted to the members of the Senior Management Committee, subject to attendance and performance conditions. Given the delisting of Natixis shares in 2021, performance shares currently being acquired were converted into "Phantom Shares" with a unit value of €4 (LTIP 2021, replacing LTIP 2018, 2019 and 2020).

### Expense for the fiscal year represented by Natixis' deferred variable compensation plans

	Exj				
Expenses (in millions of euros)	Cash-settled plans Plans settled indexed to a in shares valuation formula		Total	Expense for fiscal year 2021 (in millions of euros)	
Previous plans	(0.2)	(35.3)	(35.5)	(35.9)	
Plans awarded over the period		(30.9)	(30.9)	(33.8)	
TOTAL	(0.2)	(66.2)	(66.4)	(69.7)	

#### Valuation inputs used to calculate the expense of these plans

	31/12/2022	31/12/2021
Share price		
Fair value of the indexed cash unit <sup>(a)</sup>	[4.40; 5.49]	[€4.40; €5.49]
Risk-free interest rate	1.79%	(0.69)%
Dividend payout ratio <sup>(b)</sup>		
Rights loss rate	5.18%	4.97%

(a) Corresponds to the range of fair values of indexed cash units, which from 2021 are differentiated by plan and year.

(b) From 2021, the dividend forecasts are included in the fair value of the indexed cash unit.

#### Cash-settled deferred variable compensation plans

Deferred retention and performance bonuses paid in cash are awarded to some employees. These bonuses are subject to a continued service requirement and performance criteria. In terms of accounting treatment, they are recorded under "Other long-term employee benefits". The estimated expense is based on an actuarial estimate of the probability of these conditions being met. The expense is recognized over the vesting period. The amount recognized in respect of the 2022 fiscal year was as follows:

Year of allocation of the plan	Grant date	Acquisition date	Expense for fiscal year 2022 (in millions of euros)	Expense for fiscal year 2021 (in millions of euros)
2019 plan	26/02/2019	March 2020 March 2021		(0.5)
2020 plan	22/01/2020	March 2021 March 2022	(0.3)	(3.6)
2021 plan	20/01/2021	March 2022 March 2023	(6.7)	(8.6)
TOTAL			(7.0)	(12.7)

# Note 11 Capital management

# 11.1 Share capital

Ordinary shares	Number of shares	Par value	Capital (in euros)
Opening balance	3,157,958,331	1.60	5,052,733,330
Capital increase	526,095,140	1.60	841,752,224
CLOSING BALANCE	3,684,053,471		5,894,485,554

At December 31, 2022, there were 2,461,581 treasury shares, compared to 2,461,581 treasury shares held as at December 31, 2021.

The capital increases carried out in 2022 correspond to the creation of 523,351,794 shares decided following the Shareholders' Meeting of March 22, 2022 and the allocation of 2,743,346 free shares to certain Natixis employees, under the 2019 and 2020 Employee Retention and Performance Plan (ERPP), where payment is based on shares.

# 11.2 Capital management and capital adequacy

Natixis' main objectives in terms of capital management are to ensure compliance with regulatory capital and solvency requirements. The capital steering framework adapts all processes with the aim of meeting the requirements of the supervisory authorities, shareholders and investors, in particular:

- continuously maintaining the targets set in terms of capital adequacy;
- the development of the Natixis internal capital adequacy assessment process (ICAAP);
- projecting/forecasting capital requirements specific to business lines, within the framework of Natixis' overall capital adequacy policy;
- anticipating regulatory changes and their impact on Natixis' various business lines;
- a mechanism for analyzing the capital consumption of the business lines and their profitability;
- allocation of capital to business lines as part of the strategic plan and annual budget.

#### Regulatory framework

Since January 1, 2014, Natixis applies the Basel 3 regulations implemented in the European Union through the CRD IV Directive and the CRR Regulation. These regulations are based on three pillars:

- Pillar I: a set of rules defining the measurement of risks and capital based on various possible methodologies and minimum observable requirements;
- Pillar II: framework governing the role of the supervisory authorities. For each supervised institution, the competent authorities may define additional capital requirements according to the risk exposure, and internal governance and steering framework;
- Pillar III: requires institutions to disclose a large number of items highlighting the level of risks incurred, capital adequacy and the adequacy of their management.

The CRR/CRD IV package aims to strengthen the financial soundness of banking institutions, notably by proposing:

- a stricter definition of the capital items eligible to meet regulatory capital requirements;
- reinforced regulatory capital requirements, in particular for counterparty risk on derivatives;
- higher ratios to observe, specifically regarding CET1 capital and capital buffers:
  - a capital conservation buffer, which represents 2.5% of total weighted risk exposures,
  - a countercyclical capital buffer, i.e. the average of the countercyclical capital buffer of each country in which Natixis holds risk exposures, weighted by the amount of said exposures. The rate applied in France has been zero since the second quarter of 2020. Since the second half of 2022 and especially from 2023, the national macroprudential authorities in many countries have increased their countercyclical buffer rate. In France, the HCSF decided to raise the rate to 0.5% from April 7, 2023 and then to 1% from January 2, 2024;
  - buffer for systemically important institutions: additional requirement for large institutions (G-SIBs/O-SIB), it aims to reduce their risk of bankruptcy. Natixis is not subject to this buffer;
  - systemic risk buffer: its objective is to limit long-term non-cyclical systemic or macroprudential risks. It can be applied to all of the institution's exposures or to sectoral exposures. It is currently at 0%;
- in addition, other mechanisms have been introduced, including mechanisms to limit dividend payouts, interest on Additional Tier One (AT1) subordinated debt and variable compensation (Maximum Distributable Amount, or MDA).

Information on capital management and capital adequacy is presented in Note 3.3.1 to the chapter "Capital management and capital adequacy".



# 11.3 Equity instruments issued

#### 11.3.1 Perpetual deeply subordinated notes and preference shares

In accordance with IAS 32, issued financial instruments are classified as debt or equity depending on whether or not they incorporate a contractual obligation to deliver cash to the holder.

Since December 31, 2009, issues of perpetual deeply subordinated notes and preference shares have been recognized as equity instruments issued in accordance with a clause concerning dividend payments which has become discretionary and have been booked to "Consolidated reserves" in the consolidated balance sheet.

The conversion of these debt instruments into equity instruments had generated a gain of  $\notin$ 418 million recognized in income on June 30, 2009.

Issues after June 30, 2009 were always classified as shareholders' equity given the discretionary nature of their compensation.

Deeply subordinated notes amounted to  $\notin$ 2,181.1 million at December 31, 2022 (compared with  $\notin$ 2,248.3 million as at December 31, 2021).

The decrease of -€67.2 million over the year is part of the management of the regulatory capital trajectory and corresponds to:

- a perpetual deeply subordinated loan (ESSDI) subscribed by BPCE on February 9, 2022 for US\$460 million (€402.5 million);
- a €400 million repayment of perpetual deeply subordinated notes (TSSDI) subscribed by BPCE in the first quarter of 2022;
- a €69.7 million redemption of perpetual deeply subordinated notes (TSSDI) issued in 2005 realized in the first quarter of 2022.

Note that the gross amount of exchange rate fluctuations in deeply subordinated notes in foreign currencies recorded in income at December 31, 2022 amounted to €111 million, or €82.3 million after tax, compared with +€69 million as at December 31, 2021, or +€49.4 million after tax.

The main characteristics of the undated deeply subordinated notes are available on the Natixis website (*www.natixis.groupebpce.com*).

# Note 12 Commitments

# 12.1 Guarantee commitments

A financial guarantee is a contract that requires the issuer to compensate the holder of the contract for any loss that the holder incurs because a debtor fails to make payment when due. The exercise of these rights is subject to the occurrence of an uncertain future event.

The amounts shown represent the par value of the commitment undertaken:

	31/12/2022	31/12/2021
Guarantee commitments given		
To banks	5,552	5,831
Confirmation of documentary credits	2,265	1,707
Other guarantees	3,287	4,124
To clients	26,570	22,341
Real estate guarantees	161	124
Administrative and tax bonds	1,163	202
Other bonds and endorsements given	488	678
Other guarantees	24,757	21,338
TOTAL GUARANTEE COMMITMENTS GIVEN	32,122	28,172
Guarantee commitments received from banks	34,738	21,665



# Guarantee commitments reconciliation table

	Guarantee commitments									
	commitmen expected are me	Unimpaired ts for which credit losses casured over s (S1 bucket)	expected are I	Unimpaired hts for which credit losses neasured on fetime basis (S2 bucket)	after their	nts impaired origination/ n (S3 bucket)		nts impaired origination/ acquisition		Total
(in millions of euros)	Gross exposure	Provisions for losses	Gross exposure	Provisions for losses	Gross exposure	Provisions for losses	Gross exposure	Provisions for losses	Gross exposure	Provisions for losses
BALANCE AS AT 31/12/2020	20,960	(6)	2,553	(14)	433	(34)	2	0	23,946	(54)
New OBS commitments originated or purchased	14,144	(5)	1,431	(4)			77	0	15,652	(9)
Variations linked to changes in credit risk parameters (excluding transfers)	(959)	3	(5)	7	(224)	(8)	(1)	(6)	(1,188)	(3)
Transfers of guarantee commitments	(1,003)	1	731	(1)	272	(1)			0	(1)
Transfers to S1	457	0	(457)	0	0	0			0	0
Transfers to S2	(1,457)	1	1,458	(2)	(1)	0			0	(1)
Transfers to S3	(3)	0	(270)	1	273	(1)			0	0
Fully sold, called or matured commitments	(10,965)	2	(589)	3	(101)	12	0	0	(11,655)	17
Variations linked to changes in exchange rates	1,209	0	177	0	24	(1)	0	0	1,410	(2)
Changes in the model used		0		0		0		0		
Other movements	(6)	0	(2)	0	0	(1)	0	0	(8)	(1)
BALANCE AS AT 31/12/2021 <sup>(A)</sup>	23,378	(6)	4,297	(10)	404	(33)	78	(6)	28,157	(55)
New OBS commitments originated or purchased	20,389	(8)	1,006	(4)			1	0	21,396	(12)
Variations linked to changes in credit risk parameters (excluding transfers)	(4,006)	0	(781)	1	8	(3)	1	6	(4,778)	4
Transfers of guarantee commitments	(314)	0	339	(1)	(26)	0	0	(2)	0	(3)
Transfers to S1	517	0	(500)	2	(17)	0	0	. ,	0	1
Transfers to S2	(779)		839	(3)	(61)	0	0	(2)	0	(4)
Transfers to S3	(52)	0	0	0	52		0	. ,	0	0
Fully sold, called or matured commitments	(12,432)	3	(1,262)	5	(151)	18	(1)	0	(13,846)	26
Variations linked to changes in exchange rates	973	0	202	(1)	19	0	0	0	1,194	(1)
Changes in the model used										
Other movements	13	1	(9)	0	(5)	1	0	0	(1)	1
BALANCE AS AT 31/12/2022	28,002	(10)	3,793	(10)	249	(17)	79	(2)	32,122	(39)

(a) Gross carrying amount presented excluding contributions from insurance companies.

#### 12.2 Financing commitments

## The following financing commitments fall within the scope of IFRS 9:

- commitments qualified as financial liabilities at fair value through profit or loss if the entity that grants them has a practice of reselling or securitizing loans immediately after they are issued;
- commitments which are settled net (i.e. sold);
- commitments which result in a loan granted at below-market interest rates.

#### Other financing commitments falling within the scope of IAS 37

A financing commitment given is a contingent liability, defined by IAS 37 as:

- a potential obligation arising from past events whose existence will be confirmed only by the occurrence or non-occurrence of one or more uncertain future events not wholly within the control of the entity; or
- a present obligation arising as a result of past events but not recognized because:
  - it is not likely that an outflow of economic benefits will be required to settle the obligation, or
  - the amount of the obligation cannot be measured with sufficient reliability.

(in millions of euros)	31/12/2022	31/12/2021
Financing commitments given		
To banks	1,812	2,152
To clients	62,061	60,638
Opening of documentary credits	2,480	3,311
Other confirmed lines of credit	58,869	56,429
Other commitments	712	898
Total financing commitments given	63,873	62,790
Financing commitments received		
• from banks	2,528	4,366
from clients	21	5
TOTAL FINANCING COMMITMENTS RECEIVED	2,549	4,371



#### Financing commitments reconciliation table

				I	inancing co	mmitments				
	commitmen expected are me	Unimpaired ts for which credit losses asured over s (S1 bucket)	commitmen expected are r	Unimpaired Its for which credit losses neasured on fetime basis (S2 bucket)	after their	nts impaired origination/ n (S3 bucket)		nts impaired origination/ acquisition		Total
(in millions of euros)	Gross exposure	Provisions for losses	Gross exposure	Provisions for losses	Gross exposure	Provisions for losses	Gross exposure	Provisions for losses	Gross exposure	Provisions for losses
BALANCE AS AT 31/12/2020	46,527	(15)	5,590	(48)	76	(12)	9	0	52,201	(76)
New OBS commitments originated or purchased	29,015	(16)	1,175	(7)			19	0	30,209	(23)
Variations linked to changes in credit risk parameters (excluding transfers)	(2,383)	5	(1,670)	(30)	13	(3)	209	0	(3,831)	(28)
Transfers of financing commitments	(1,137)	0	1,118	(6)	19	(1)			0	(6)
Transfers to S1	473	(2)	(473)	3	0	0			0	2
Transfers to S2	(1,609)	2	1,620	(10)	(11)	0			0	(8)
Transfers to S3	(1)	0	(29)	1	30	(1)			0	0
Fully sold, called or matured commitments	(23,307)	7	(1,292)	12	(18)	4	(17)	0	(24,634)	24
Variations linked to changes in exchange rates	1,402	(1)	251	(2)	3	0	0	0	1,656	(3)
Changes in the model used										0
Other movements	362	0	0	0	0	0	0	0	362	0
BALANCE AS AT 31/12/2021	56,754	(37)	5,746	(111)	66	(2)	224	0	62,790	(150)
New OBS commitments originated or purchased	19,198	(13)	282	(2)			9	0	19,490	(14)
Variations linked to changes in credit risk parameters (excluding transfers)	11,962	2	(1,394)	11	196	2	(1)	(3)	10,681	12
Transfers of financing commitments	(134)	0	127	0	(74)	(1)	0	(15)	0	(15)
Transfers to S1	1,054	(2)	(1,053)	8	(81)	0			0	7
Transfers to S2	(1,188)	2	1,192	(9)	(5)	0		(15)	0	(22)
Transfers to S3			(12)	1	12	(1)				
Fully sold, called or matured commitments	(30,099)	7	(655)	2	(10)	0	(19)	0	(30,782)	13
Variations linked to changes in exchange rates	1,328	(1)	206	(1)	4	0	0	0	1,537	(2)
Changes in the model used										
Other movements	155	0	1	(1)	0	0	0	0	157	(1)
BALANCE AS AT 31/12/2022	59,164	(41)	4,313	(101)	182	(1)	214	(15)	63,873	(159)

## Note 13 Other information

#### 13.1 Leases where Natixis is the lessee

#### 13.1.1 Impact on the income statement of leasing transactions as lessee

The net amount of right-of-use assets relating to lessee leases amounts to: €783 million at December 31, 2022 compared to €680 million at December 31, 2021 of which €782 million (€678 million as at December 31, 2021) relating to property leases (see Note 7.11).

Lease liabilities related to lessee leases represent an amount of:  $\in$ 847 million ( $\in$ 737 million as at December 31, 2021) which is recorded in "Other liabilities" (see Note 7.9.2).

(in millions of euros)	31/12/2022	31/12/2021
Interest expenses on lease liabilities	(12)	(11)
Amortization of rights-of-use	(138)	(201)
Variable lease payments not included in the valuation of lease liabilities	(34)	(6)
Impact on the income statement of leases recognized in the balance sheet	(184)	(217)

(in millions of euros)	31/12/2022	31/12/2021
Lease expenses on short-term leases	(0)	(1)
Lease expenses on low-value assets	(0)	(0)
Impact on the income statement of leases not recognized in the balance sheet	(0)	(1)

Lease expenses related to low-value contracts and short-term contracts are recorded under "Expenses from other activities" in the consolidated income statement.

#### 13.1.2 Income from subleases on right-of-use assets

When Natixis subleases all or part of an asset for which it has taken out a lease, the subleasing contract is subject to a substance-based analysis, similar to the approach taken by the lessors. Income earned on these contracts is recorded in exactly the same way as it is by the lessor, i.e. under "Income from other activities", in the case of operating leases (see Note 6.6), and under "Interest income", in the case of finance leases (see Note 6.1).

(in millions of euros)	31/12/2022	31/12/2021
Sub-lease revenue – operating leases	3	31
Sub-lease revenue – finance leases	0	0

## 13.1.3 Breakdown of lease liabilities and off-balance sheet commitments by contractual maturity

The amounts presented in the table below comprise non-discounted contractual cash flows.

				31/12/	2022							31/12/	/2021			
(in millions of euros)	Less than 1 month	1 to 3 months	3 to 6 months	6 months to 1 year	1 to 2 years	2 to 5 years	Over 5 years	Total	Less than 1 month	1 to 3 months	3 to 6 months	6 months to 1 year	1 to 2 years	2 to 5 years	Over 5 years	Total
Non-discounted lease liabilities (before deduction of financial expenses)	17	19	34	68	130	300	351	919	39	12	51	102	145	454	526	1,329

The following table presents future cash outflows not included in the measurement of lease liabilities as at December 31, 2022 for leases not yet commenced but representing commitments undertaken by Natixis.

	31/12/2022						31/12/2021									
(in millions of euros)	Less than 1 month	1 to 3 months	3 to 6 months	6 months to 1 year	1 to 2 years	2 to 5 years	Over 5 years	Total	Less than 1 month		3 to 6 months	6 months to 1 year	1 to 2 years	2 to 5 years	Ouer 5 years	Total
Leases already signed but whose underlying assets have not yet been made available	0	0	0	0	0	2	2	4	0	0	0	0	4	13	18	35

#### 13.2 Leases where Natixis is the lessor

			31	1/12/202	2		31/12/2021							
			Res	sidual te	rm				Re	sidual te	rm			
<b>Leasing lessor</b> (in millions of euros)	< 1 year	and	and	>= 3 years : and < 4 years	and	> 5 years	Total	<1year	>= 1 year and < 2 years	and	>= 3 years and < 4 years	and	> 5 years	Total
Finance leases														
Gross investment	14	10	6	3	1	0	35	12	9	7	3	1	0	32
Present value of minimum lease payments receivable	12	9	6	3	1	0	31	11	8	6	3	1	0	28
Unearned finance income	2	1	1	0	0	0	4	3	1	1	0	0	0	4
Operating leases														
Minimum payments receivable under irrevocable leases <sup>(a)</sup>	0	0	0	0	0	0	0	45	37	31	25	20	63	221

(a) Corresponds to the contribution of the Insurance business line at December 31, 2021, which was transferred to BPCE during the first quarter of 2022 (see Note 1.2.1 and Note 2.6).

#### 13.3 Related parties

#### Relations between the Group's consolidated companies

The main transactions between Natixis and related parties (BPCE and subsidiaries, Banque Populaire group including Banque Populaire banks and their subsidiaries, the Caisse d'Epargne network including the Caisses d'Epargne and their subsidiaries and all of the affiliates consolidated using the equity method) are described below:

			31/12/2022				31/12	/2021	
			Financial Solutions &				Financial Solutions		
(in millions of euros)	<b>ΒΡCΕ</b> <sup>(α)</sup>	Insurance division	م Expertise division <sup>(b)</sup>	Banques Populaires	Caisses d'Epargne	BPCE (a)	& Expertise division <sup>(b)</sup>	Banques Populaires	Caisses d'Epargne
Assets									
Financial assets at fair value through profit or loss	14,288	192	486	5,495	6,336	20,156	125	3,342	3,508
Financial assets at fair value through other comprehensive income									
Debt instruments at amortized cost					0				
Loans and receivables due from banks and similar items at amortized cost	23,725		2,472	19,111	22,805	76,057	3,156	257	40
Customer loans and receivables at amortized cost	168	37	11	60		16	46	110	
Insurance business investments						11,389		23	
Non-current assets held for sale						432		316	880
Liabilities									
Financial liabilities at fair value through profit or loss	8,741	2,847	617	3,819	4,613	5,513	167	2,440	2,993
Deposits and loans due to banks and similar items	43,526		430	18,918	22,831	111,246	443	309	3
Deposits and loans due to customers	643	210	71	48	0	103	130	64	12
Debt securities	281	70				264			
Subordinated debt	2,866					3,866			
Liabilities related to insurance policies									
Liabilities on assets held for sale						1		12	88
Shareholders' equity	2,181					2,086			
Commitments									
Commitments given	1,514	2	0	0	349	1,371	583	273	277
Commitments received	28,127	101	7,986	68	642	14,331	2,299	303	834

Relations with associates and joint ventures are not material.

(a) Corresponds to BPCE S.A. and its subsidiaries with the exception of the insurance, factoring, consumer financing, leasing and surety and guarantee entities.

(b) Corresponds to factoring, consumer financing, leasing and surety and guarantee entities.



			31/12/2022				31/12	/2021	
			Financial Solutions &				Financial Solutions		
(in millions of euros)	<b>ΒΡϹΕ</b> <sup>(α)</sup>	Insurance division	Expertise division <sup>(b)</sup>	Banques Populaires	Caisses d'Epargne	BPCE (a)	& Expertise division <sup>(b)</sup>	Banques Populaires	Caisses d'Epargne
INCOME					1				
Interest and similar income	447	1	25	93	141	383	29	40	
Interest and similar expenses	(980)	(3)	(2)	(87)	(157)	(430)	(1)		
Net fee and commission income	(110)	(35)	(18)	(34)	(56)	(9)	2	(33)	(59)
Net gains or losses on financial instruments at fair value through profit or loss	4,699	(4)	(636)	(1,446)	(2,716)	581	(83)	92	(219)
Gains and losses on financial assets at fair value through other comprehensive income									
Net gains or losses arising from the derecognition of financial assets at amortized cost	(38)								
Net gains or losses on financial assets at amortized cost reclassified to financial assets at fair value through profit or loss									
Net gains or losses on financial assets at fair value through other comprehensive income reclassified to financial assets at fair value through profit or loss									
Income and expenses from other activities	(21)	21	2	0	0	6	20	1	
Operating expenses	(326)	16	7	2	4	(205)		6	3
Profit from discontinued operations						53	(37)	(428)	(321)

Relations with associates and joint ventures are not material.

(a) Corresponds to BPCE S.A. and its subsidiaries with the exception of the insurance, factoring, consumer financing, leasing and surety and guarantee entities.

(b) Corresponds to factoring, consumer financing, leasing and surety and guarantee entities.

#### Management compensation

(in euros)	31/12/2022	31/12/2021
Directors of Natixis <sup>(a)</sup>	627,260	621,611
Executives <sup>(b)</sup>	12,232,498	15,962,701

(a) In 2022 and 2021, compensation paid to members of the Board of Directors included a fixed portion (€8,000 per person) and a variable portion (€2,000 per Board Meeting, per person). Members of the Audit Committee and the Risk Committee received a fixed payment of €3,000 (€17,000 for its Chairman) and a variable payment of €1,000 per meeting and per person (€2,000 for its Chairman). The members of the Appointments Committee and the Compensation Committee received a fixed payment of €1,000 per meeting and per person (€2,000 for its Chairman) and a variable portion of €1,000 per meeting and per person (€2,000 for its Chairman) and a variable portion of €1,000 per meeting and per person (€2,000 for its Chairman) and a variable portion of €1,000 per meeting and per person (€2,000 for its Chairman) and a variable portion of €1,000 per meeting and per person (€2,000 for its Chairman). The members of the CSR Committee received a fixed portion of €2,000 (€12,000 for its Chairman) and a variable portion of €1,000 per meeting and per person (€2,000 for its Chairman). The members of the CSR Committee received a fixed portion of €2,000 (€12,000 for its Chairman) and a variable portion of €1,000 per meeting and per person (€2,000 for its Chairman). The members of the Strategic Committee received a variable payment of €2,000 and the Chairman of the Strategic Committee received a fixed payment of €1,000.

(b) The amounts shown represent the total amount of compensation paid or delivered to the members of the Senior Management Committee.

#### Compensation of corporate officers

The compensation of corporate officers is given in detail in the standardized tables in accordance with AMF recommendations in Section 2.3 of the Registration Document.

The table below shows the compensation paid in the fiscal year.

	Fiscal year 2022	Fiscal year 2021
Laurent Mignon, Chairman of the Board of Directors		
Compensation for the fiscal year	276,613 €	300,000 €
Value of options paid during the fiscal year	0 €	0€
Value of performance shares paid during the fiscal year	0 €	0€
TOTAL	276,613 €	300,000 €
Nicolas Namias, Chief Executive Officer		
Compensation for fiscal year <sup>(a)</sup>	1,689,901 €	1,037,305€
Value of options paid during the fiscal year	0 €	0€
Value of performance shares paid during the fiscal year	0 €	0€
TOTAL	1,689,901 €	1,037,305 €
Stéphanie Paix, Chief Executive Officer		
Compensation for fiscal year <sup>(b)</sup>	62 756 €	
Value of options paid during the fiscal year	0 €	
Value of performance shares paid during the fiscal year	0 €	
TOTAL	62 756 €	NA

(a) Including €2,925 family allowance and €9,279 of benefit in kind for the Company car in 2022, and €447 family allowance and €9,079 of benefit in kind for the Company car in 2021.

(b) Including a vehicle benefit of €390 in 2022.

#### Executive officer pension plans

#### Nicolas Namias, Chief Executive Officer until December 2, 2022

The Chief Executive Officer of Natixis benefits from the pension plan for non-classified executives of Natixis, i.e. for Nicolas Namias:

- Social Security contributions in Tranche 1;
- AGIRC-ARRCO pension regime in Tranche 1 (13.53%);
- AGIRC-ARRCO supplementary pension regime in Tranche 2 capped at 4x the PASS (3.86%);
- AGIRC-ARRCO pension regime in Tranche 2 (21.59%).

Like the rest of the staff, the Chief Executive Officer is covered by the mandatory pension plan. He is not covered by the kind of supplementary pension plans described in Articles 39 or 83 of the French General Tax Code.

#### Stéphanie Paix, Chief Executive Officer since December 3, 2022

Natixis' Chief Executive Officer benefits from Natixis' pension plan for non-classified executives:

- Social Security contributions in Tranche 1;
- AGIRC-ARRCO pension regime in Tranche 1 (13.53%);
- AGIRC-ARRCO supplementary pension regime in Tranche 2 capped at 4x the PASS (3.86%);
- AGIRC-ARRCO pension regime in Tranche 2 (21.59%).

The Chief Executive Officer benefits from mandatory pension plans like all employees.

She also has the defined-benefit supplementary pension plan for Groupe BPCE executive officers.

Closed to new entrants since July 1, 2014, this additive-type scheme falls under Article L.137-11 of the French Social Security Code.

It is subject to conditions:

- complete his or her professional career within Groupe BPCE. This condition is met when the beneficiary is a member of the workforce the day before his or her social security pension is drawn following a voluntary retirement;
- provide proof of seniority in an executive officer position at least equal to the required minimum seniority of seven years at the date of payment of their pension under the social security pension scheme.

The beneficiary who meets the above conditions is entitled to an annual pension equal to 15% of a reference compensation equal to the average of the three best annual compensations awarded in respect of the five calendar years preceding the date of the payment of the pension in respect of social security pension scheme and capped at four times the annual social security ceiling.

Annual compensation means the sum of the following compensation awarded in respect of the year in question:

- fixed compensation, excluding benefits in kind or post-employment bonuses;
- variable compensation retained within the limit of 100% of the fixed compensation – and defined as the total variable compensation, including the portion that could be deferred over several years and subject to conditions of presence and performance in respect of the regulation of variable remuneration in credit institutions.

This supplementary pension is reversible, once liquidated, for the benefit of the spouse and divorced former spouses who have not remarried at the rate of 60%.

This plan, the financing of which is entirely the responsibility of the Group, is covered by two insurance contracts with the insurance companies Quatrem and Allianz, with a target coverage rate of 80% for the assets and liabilities. 100% for retired beneficiaries.

Depending on the option chosen by Groupe BPCE, the expenses borne by the Company consist of the 32% contribution on the annuities paid by the insurer to the beneficiaries.

The supplementary pension plan governed by Article L.137-11 of the French Social Security Code, "plan for executive officers", is governed by the provisions of point 25.6.2 of the Afep-Medef code. Indeed, this plan complies with the principles set out in terms of the quality of beneficiaries, the overall setting of basic compensation, seniority conditions, the progressivity of the increase in potential rights according to length of service, reference period taken into account for the calculation of benefits and the prohibition of artificial inflation.

#### Cessation benefit

#### Severance payments

The monthly reference compensation is equal to one-twelfth of the sum of the fixed compensation paid in respect of the last calendar year in activity and the average variable compensation paid over the last three calendar years of activity.

The amount of severance pay is equal to: Monthly Reference Compensation x (12 months +1 month per year of seniority).

The Chief Executive Officer will not receive contract termination payment in the event of gross negligence or willful misconduct, if he leaves the Company at his initiative to take another position or changes his position within Groupe BPCE, or exercises his right to retire.

Furthermore, in line with the provisions of the Afep-Medef corporate governance code, the right to a benefit is contingent on meeting performance criteria and requirements, as verified by the Board of Directors where appropriate.

At its meeting of February 11, 2021, the Board of Directors of Natixis defined new methods for determining the compensation for the termination of service of the Chief Executive Officer, under which the achievement of the objectives will be assessed on the basis of the fiscal years ended before said termination. These performance criteria are as follow:

- 1. average Natixis underlying net income over the two fiscal years preceding departure greater than or equal to 75% of the average budget forecast for the period;
- average underlying Natixis ROE over the two fiscal years preceding departure greater than or equal to 75% of the average budget forecast for the period;
- 3. Natixis cost/income ratio below 75% over the last half-year prior to departure.

The amount of the payment shall be determined based on the number of performance criteria met:

- if all three criteria are met: 100% of the agreed payment;
- if two criteria are met: 66% of the agreed payment;
- if one criterion is met: 33% of the agreed payment;
- if none of the criteria is met: no payment will be made.

As a reminder, the amount of the CEO's contract termination payment, combined with the non-compete indemnity if warranted, may not exceed the equivalent of 24 months of monthly reference compensation.

#### Non-compete indemnities

The non-compete agreement is limited to a period of six months and carries an indemnity equal to six months of fixed compensation, as in force on the date on which the CEO leaves office.

The payment of the non-compete compensation is excluded when the executive officer asserts his pension rights. In any event, no non-compete compensation may be paid beyond age 65. It is also specified that the non-compete compensation must be paid in installments during its term.

The amount of the non-compete compensation, together with the contract termination payment, if applicable, received by the Chief Executive Officer is capped at 24 months of the monthly reference compensation (both fixed and variable).

Upon the departure of the Chief Executive Officer, the Board of Directors must make a decision regarding whether to enforce the non-compete clause.

## Note 14 Statutory Auditors' fees

The bank's financial statements are audited by two principal Statutory Auditors.

PricewaterhouseCoopers Audit<sup>(1)</sup> was reappointed by the shareholders at the General Shareholders' Meeting of May 2022, for a term of six years ending as of the General Shareholders' Meeting to be held in 2028 to approve the previous year's financial statements.

Mazars<sup>(2)</sup> was appointed by the shareholders at the General Shareholders' Meeting of May 2022, for a term of six years ending as of the General Shareholders' Meeting to be held in 2028 to approve the previous year's financial statements.

Mazars and PricewaterhouseCoopers Audit are registered as Statutory Auditors with the Compagnie Régionale des Commissaires aux Comptes de Versailles and are under the oversight of the Haut Conseil du Commissariat aux Comptes.

The Principal Statutory Auditors and their networks were paid the following amounts in return for their duties:

	D	eloitt	e & Ass	ociés				PWC				M	AZARS				т	otal		
	202	2	20		Chan- ge	202	2	20		Chan- ge	202:	2	20		Chan- ge	202	2	20		Chan- ge
(in thousands of euros)	Amount	%	Am- ount	%	%	Amount	%	Am- ount	%	%	Amount	%	Am- ount	%	%	Amount	%	Am- ount	%	%
Independent audit, certification and examination of the parent company and consolidated accounts	1,521	68%	6,341	73%	(76)%	9,695	83%	7,981	73%	21%	3,554	84%	2,770	84%	28%	14,770	81% 1	17,092	74%	(14)%
Issuer	512		3,588		(86)%	3,106		1,866		66%	1,543		2			5,161		5,456		(5)%
Fully-consolidated subsidiaries	1,009		2,753		(63)%	6,589		6,114		8%	2,011		2,768		(27)%	9,609		11,635		(17)%
Services other than the certification of accounts	703	32%	2,363	27%	(70)%	2,036	17%	3,013	27%	(32)%	661	16%	514	16%	29%	3,401	19%	5,890	26%	(42)%
Issuer	286		1,259		(77)%	1,010		1,028		(2)%	105		455		(77)%	1,402		2,742		(49)%
Fully-consolidated subsidiaries	417		1,104		(62)%	1,026		1,985		(48)%	556		59			1,999		3,148		(37)%
TOTAL	2,225	100%	8,704	100%	(74)%	11,731	100%	10,994	100%	7%	4,215	100%	3,284	100%	<b>28</b> %	18,171	100% 2	22,982	100%	(21)%
of which fees paid to the entity appointed as Statutory Auditor of the consolidating entities for the certification of the financial statements	866		2,576		(66)%	3,176		3,871		(18)%	2,713		1,765		54%	6,755		8,212		(18)%
of which fees paid to the entity appointed as Statutory Auditor of the consolidating entities for services other than the certification of the																				
financial statements	142		556		(74)%	92		154		(40)%	73		59		24%	307		769		(60)%

Services other than the certification of accounts include:

 tax audits, primarily performed outside the European Union, amounting to €0.9 million;

 assistance with ensuring the compliance of mechanisms implemented amounting to €0.2 million;

technical assistance assignments amounting to €0.5 million;

PricewaterhouseCoopers Audit – 63 rue de Villiers 92208 Neuilly-sur-Seine, represented by signatory partner Emmanuel Benoist. (1) PricewaterhouseCoopers Audit – 63 rue de Villiers 92208 Neuilly-sur-Seine, represented by signatory partner Emmanuel Benoist.

<sup>(2)</sup> Mazars - 61 rue Henri Regnault, 92400 Courbevoie, represented by the signatory partners Emmanuel Dooseman and Olivier Gatard.

## Note 15 Operations by country

Article 7 of Law No. 2013-672 of the French Monetary and Financial Code of July 26, 2013, amending Article L.511-45 requires credit institutions to publish information on their locations and activities in each country or territory.

Pursuant to the article referred to above, the table below specifically provides information linked to net banking income, pre-tax profit, income tax and headcount at December 31, 2022.

#### 15.1 Entity operations by country at December 31, 2022

ALGERIA	
NATIXIS ALGÉRIE	Bank
GERMANY	
NATIXIS PFANDBRIEFBANK AG	Banks
NATIXIS ZWEIGNIEDERLASSUNG DEUTSCHLAND	Fin. institution
NATIXIS INVESTMENT MANAGERS S.A., ZWEIGNIERDERLASSUNG DEUTSCHLAND	Distribution
AEW INVEST GMBH	Distribution
NATIXIS INVESTMENT MANAGERS INTERNATIONAL, ZWEIGNIEDERLASSUNG DEUTSCHLAND	Distribution
SAUDI ARABIA	
SAUDI ARABIA INVESTMENT COMPANY	Fin. institution
AUSTRALIA	
NATIXIS AUSTRALIA PTY LTD	Fin. institution
INVESTORS MUTUAL LIMITED	Asset Management
NATIXIS INVESTMENT MANAGERS AUSTRALIA PTY LIMITED	Distribution
AEW ASIA LIMITED AUSTRALIAN BRANCH	Asset Management
AZURE CAPITAL HOLDINGS PTY LTD	M&A advisory services
THE AZURE CAPITAL TRUST	Holding company
AZURE CAPITAL LIMITED	Holding company
AEW AUSTRALIA PTY LTD	Asset Management
BELGIUM	
NATIXIS BELGIQUE INVESTISSEMENTS	Investment company
NATIXIS INVESTMENT MANAGERS S.A., BELGIAN BRANCH	Distribution
CANADA	
NATIXIS CANADA	Fin. institution
NATIXIS IM CANADA HOLDINGS LTD	Holding company
CHINA	
NATIXIS SHANGHAI	Fin. institution
NATIXIS BEIJING	Fin. institution
VERMILION (BEIJING) ADVISORY COMPANY LIMITED	M&A advisory services
SOUTH KOREA	
NATIXIS INVESTMENT MANAGERS KOREA LIMITED	Distribution
AEW KOREA LLC	Asset Management
NATIXIS SEOUL	Fin. institution
NATIXIS IM KOREA LIMITED (NIMKL)	Distribution
UNITED ARAB EMIRATES	
NATIXIS DUBAI	Fin. institution
NATIXIS INVESTMENT MANAGERS MIDDLE EAST	Distribution
SPAIN	
NATIXIS MADRID	Fin. institution
NATIXIS INVESTMENT MANAGERS, SUCURSAL EN ESPANA	Distribution
NATIXIS PARTNERS IBERIA, S.A.	M&A advisory services
NATIXIS INVESTMENT MANAGERS INTERNATIONAL, SUCURSAL EN ESPANA	Distribution
AEW EUROPE LLP SPANISH BRANCH	Distribution
UNITED STATES	
AEW CAPITAL MANAGEMENT, INC.	Asset Management
AEW CAPITAL MANAGEMENT, LP	Asset Management
AEW PARTNERS V, INC.	Asset Management
AEW PARTNERS VI, INC.	Asset Management
AEW PARTNERS VII, INC.	Asset Management

AURORA INVESTMENT MANAGEMENT LLC	Asset Management
	Asset Management
EPI SLP LLC	Asset Management
GATEWAY INVESTMENT ADVISERS, LLC	Asset Management
HARRIS ALTERNATIVES HOLDING INC.	Holding company
HARRIS ASSOCIATES LP	Asset Management
HARRIS ASSOCIATES SECURITIES, LP	Distribution
LOOMIS SAYLES & COMPANY, INC.	Asset Management
LOOMIS SAYLES & COMPANY, LP	Asset Management
LOOMIS SAYLES ALPHA, LLC	Asset Management
LOOMIS SAYLES DISTRIBUTORS, INC.	Distribution
LOOMIS SAYLES DISTRIBUTORS, LP	Distribution
NATIXIS ASG HOLDINGS, INC.	Distribution
NATIXIS FINANCIAL PRODUCTS LLC	Derivatives
	transactions
NATIXIS NEW YORK	Fin. institution
NATIXIS NORTH AMERICA LLC	Holding company
NATIXIS REAL ESTATE CAPITAL LLC	Real-estate finance
NATIXIS REAL ESTATE HOLDINGS LLC	Real-estate finance
NATIXIS US MTN PROGRAM LLC	Issuing vehicle
NATIXIS FUNDING CORP	Other financial
	company
NATIXIS SECURITIES AMERICAS LLC	Brokerage firm
EPI SO SLP LLC	Asset Management
LOOMIS SAYLES TRUST COMPANY, LLC	Asset Management
VERSAILLES	Securitization vehicle
HARRIS ASSOCIATES, INC.	Asset Management
VAUGHAN NELSON INVESTMENT MANAGEMENT, INC.	Asset Management
NATIXIS INVESTMENT MANAGERS, LLC	Holding company
NATIXIS INVESTMENT MANAGERS INTERNATIONAL, LLC	Distribution
AEW SENIOR HOUSING INVESTORS II INC.	Asset Management
VAUGHAN NELSON INVESTMENT MANAGEMENT, LP	Asset Management
AEW PARTNERS REAL ESTATE FUND IX, LLC	Asset Management
CM REO HOLDINGS TRUST	Secondary markets finance
CM REO TRUST	Secondary markets finance
MSR TRUST	Real-estate finance
AEW PARTNERS REAL ESTATE FUND VIII LLC	Asset Management
AEW SENIOR HOUSING INVESTORS III LLC	Asset Management
AEW SENIOR HOUSING INVESTORS IV LLC	Asset Management
MIROVA US LLC	Asset Management
SEAPORT STRATEGIC PROPERTY PROGRAM I CO-INVESTORS, LLC	Asset Management
OSTRUM AM US LLC	Asset Management
FLEXSTONE PARTNERS LLC	Asset Management
NATIXIS ADVISORS, LLC (formerly NATIXIS ADVISORS, LP)	Distribution
NATIXIS DISTRIBUTION, LLC (formerly NATIXIS DISTRIBUTION, LP)	Distribution
NIM-0S, LLC	Media and digital
AEW COLD OPS MM, LLC	Asset Management
	Asset Management
AEW CORE PROPERTY (US) GP, LLC SOLOMON PARTNERS, LP (formerly PETER J. SOLOMON COMPANY LP)	Asset Management M&A advisory
SOLOMON PARTNERS SECURITIES COMPANY LLC (formerly PETER J. SOLOMON SECURITIES COMPANY LLC)	services Brokerage

Consolidated financial statements and notes

Country of operation MIROVA US HOLDINGS LLC	Activity Holding company
SUNFUNDER INC.	Private debt
Solvi onder inc.	management
	company
AEW PARTNERS X GP, LLC	Asset Management
NATIXIS INVESTMENT MANAGERS S.A. HOLDINGS, LLC	Holding company
FRANCE	
NATIXIS IMMO DÉVELOPPEMENT	Residential real estate development
NATIXIS INNOV	Holding company
NATIXIS MARCO	Investment company
	<ul> <li>– (extension of activity)</li> </ul>
NATIXIS S.A.	Banks
SEVENTURE PARTNERS	Asset Management
CONTANGO TRADING S.A.	Brokerage company
NATIXIS PARTNERS	M&A advisory
	services
DNCA FINANCE	Asset Management
NAXICAP PARTNERS	Management of
	venture capital mutual funds
OSSIAM	Asset Management
SPG	SICAV
NATIXIS INVESTMENT MANAGERS	Holding company
NATIXIS INVESTMENT MANAGERS PARTICIPATIONS 1	Holding company
NATIXIS INVESTMENT MANAGERS PARTICIPATIONS 3	Holding company
INVESTIMA 77	Holding company
MIROVA	Management of
	venture capital mutual funds
OSTRUM AM (NEW)	Asset Management
SEEYOND	Asset Management
NATIXIS INVESTMENT MANAGERS INTERNATIONAL	Distribution
THEMATICS ASSET MANAGEMENT	Asset Management
VAUBAN INFRASTRUCTURE PARTNERS	Asset Management
DARIUS CAPITAL CONSEIL	Investment advisory
	services
DORVAL ASSET MANAGEMENT	Asset Management
FLEXSTONE PARTNERS SAS	Asset Management
NATIXIS IM INNOVATION	Asset Management
AEW EUROPE S.A. (formerly AEW S.A.)	Asset Management
AEW (formerly AEW CILOGER)	Real-estate
	management
NATIXIS TRADEX SOLUTIONS	Holding company
NATIXIS INVESTMENT MANAGERS PARTICIPATIONS 5 (formerly MV CREDIT FRANCE)	Holding company
LOOMIS SAYLES CAPITAL RE	Asset Management
MV CREDIT SARL, FRENCH BRANCH	Asset Management
NATIXIS PRIVATE EQUITY	Private Equity
NATIXIS WEALTH MANAGEMENT	Banks
VEGA INVESTMENT MANAGERS	Mutual fund holding
	company
1818 IMMOBILIER	Real estate operations
MASSENA PARTNERS – BRANCH	Asset Management
	and investment
7500.	advisory services
TEORA	Insurance brokerage firm
NATIXIS COFICINÉ	Financial company
	(audiovisual)
NATIXIS INTÉRÉPARGNE	Employee savings scheme account
	management
SCI ALTAIR 1	Real estate
	operations
SCI ALTAIR 2	Real estate operations
NATIXIS FONCIERE S.A.	Real estate
	investments
FONCIERE KUPKA	Real estate
	operations
	Apont Manager
AEW EUROPE ADVISORY LTD	Asset Management
UNITED KINGDOM AEW EUROPE ADVISORY LTD AEW EUROPE CC LTD AEW EUROPE CC LTD	Asset Management
AEW EUROPE ADVISORY LTD	

Country of operation	Activity
AEW EUROPE LLP	Asset Management
AEW GLOBAL LTD	Asset Management
AEW GLOBAL UK LTD	Asset Management
LOOMIS SAYLES INVESTMENTS LTD (UK)	Asset Management
NATIXIS LONDON	Fin. institution
AEW UK INVESTMENT MANAGEMENT LLP	Asset Managemen
NATIXIS INVESTMENT MANAGERS UK LTD	Distribution
NATIXIS ALTERNATIVE HOLDING LIMITED	Holding company
FENCHURCH PARTNERS LLP	M&A advisory services
VERMILION PARTNERS (UK) LIMITED	Holding company
VERMILION PARTNERS LLP	M&A advisory services
MV CREDIT LIMITED	Asset Managemen
MV CREDIT LLP	Asset Managemen
AEW PROMOTE LP LTD	Asset Managemen
NATIXIS INVESTMENT MANAGERS UK (FUNDS) LIMITED (UK), LLC	Operational suppor
AEW EVP GP LLP	Asset Managemen
AEW GLOBAL ADVISORS (EUROPE) LTD	Asset Managemen
MIROVA UK LIMITED (formerly MIROVA NATURAL CAPITAL LIMITED)	Asset Managemen
HONG KONG	
AEW ASIA LIMITED	Asset Managemen
NATIXIS ASIA LTD	Other financia company
NATIXIS HONG KONG	Fin. institution
NATIXIS INVESTMENT MANAGERS HONG KONG LIMITED	Asset Managemen
VERMILION PARTNERS (HOLDINGS) LIMITED	Holding company
VERMILION PARTNERS LIMITED	Holding company
NATIXIS HOLDINGS (HONG KONG) LIMITED	Holding company
NATIXIS INVESTMENT MANAGERS INTERNATIONAL HONG KONG LIMITED	Asset Managemen
CAYMAN ISLANDS	
DF EFG3 LIMITED	Holding company
INDIA	
NATIXIS GLOBAL SERVICES (INDIA) PRIVATE LIMITED	Operational suppor
IRELAND	
BLEACHERS FINANCE	Securitization vehicle
BEERGHENSTINANGE	Securitization vehicle
PURPLE FINANCE CLO 1	Securitization vehicle
PURPLE FINANCE CLO 1 PURPLE FINANCE CLO 2	Securitization vehicle
PURPLE FINANCE CLO 1 PURPLE FINANCE CLO 2 ITALY	Securitization vehicle Securitization vehicle
PURPLE FINANCE CLO 1 PURPLE FINANCE CLO 2 ITALY NATIXIS MILAN	Securitization vehicle Securitization vehicle Fin. institution
PURPLE FINANCE CLO 1 PURPLE FINANCE CLO 2 ITALY NATIXIS MILAN DNCA FINANCE MILAN BRANCH	Securitization vehicle Securitization vehicle Fin. institution Asset Managemen
PURPLE FINANCE CLO 1 PURPLE FINANCE CLO 2 ITALY NATIXIS MILAN DNCA FINANCE MILAN BRANCH AEW ITALIAN BRANCH (formerly AEW CILOGER ITALIAN BRANCH)	Securitization vehicle Securitization vehicle Fin. institution Asset Managemen Distribution
PURPLE FINANCE CLO 1 PURPLE FINANCE CLO 2 ITALY NATIXIS MILAN DNCA FINANCE MILAN BRANCH AEW ITALIAN BRANCH (formerly AEW CILOGER ITALIAN BRANCH) NATIXIS INVESTMENT MANAGERS INTERNATIONAL, SUCCURSALE ITALIANA	Securitization vehicle Securitization vehicle Fin. institution Asset Managemen Distribution Distribution
PURPLE FINANCE CLO 1 PURPLE FINANCE CLO 2 ITALY NATIXIS MILAN DNCA FINANCE MILAN BRANCH AEW ITALIAN BRANCH (formerly AEW CILOGER ITALIAN BRANCH) NATIXIS INVESTMENT MANAGERS INTERNATIONAL, SUCCURSALE ITALIANA SEEYOND, ITALIAN BRANCH	Securitization vehicle Securitization vehicle Fin. institution Asset Managemen Distribution Distribution Asset Managemen
PURPLE FINANCE CLO 1 PURPLE FINANCE CLO 2 ITALY NATIXIS MILAN DNCA FINANCE MILAN BRANCH AEW ITALIAN BRANCH (formerly AEW CILOGER ITALIAN BRANCH) NATIXIS INVESTMENT MANAGERS INTERNATIONAL, SUCCURSALE ITALIANA SEEYOND, ITALIAN BRANCH OSTRUM ASSET MANAGEMENT ITALIA	Securitization vehicle Securitization vehicle Fin. institution Asset Managemen Distribution Distribution Asset Managemen
PURPLE FINANCE CLO 1 PURPLE FINANCE CLO 2 ITALY NATIXIS MILAN DNCA FINANCE MILAN BRANCH AEW ITALIAN BRANCH (formerly AEW CILOGER ITALIAN BRANCH) NATIXIS INVESTMENT MANAGERS INTERNATIONAL, SUCCURSALE ITALIANA SEEVOND, ITALIAN BRANCH OSTRUM ASSET MANAGEMENT ITALIA JAPAN	Securitization vehicle Securitization vehicle Fin. institution Asset Managemen Distribution Asset Managemen Asset Managemen
PURPLE FINANCE CLO 1 PURPLE FINANCE CLO 2 ITALY NATIXIS MILAN DNCA FINANCE MILAN BRANCH AEW ITALIAN BRANCH (formerly AEW CILOGER ITALIAN BRANCH) NATIXIS INVESTMENT MANAGERS INTERNATIONAL, SUCCURSALE ITALIANA SEEYOND, ITALIAN BRANCH OSTRUM ASSET MANAGEMENT ITALIA JAPAN NATIXIS JAPAN SECURITIES CO, LTD	Securitization vehicle Securitization vehicle Fin. institution Asset Managemen Distribution Asset Managemen Asset Managemen Fin. institution
PURPLE FINANCE CLO 1 PURPLE FINANCE CLO 2 ITALY NATIXIS MILAN DNCA FINANCE MILAN BRANCH AEW ITALIAN BRANCH (formerly AEW CILOGER ITALIAN BRANCH) NATIXIS INVESTMENT MANAGERS INTERNATIONAL, SUCCURSALE ITALIANA SEEYOND, ITALIAN BRANCH OSTRUM ASSET MANAGEMENT ITALIA JAPAN NATIXIS JAPAN SECURITIES CO, LTD NATIXIS TOKYO	Securitization vehicle Securitization vehicle Fin. institution Asset Managemen Distribution Asset Managemen Asset Managemen Fin. institution Fin. institution
PURPLE FINANCE CLO 1 PURPLE FINANCE CLO 2 ITALY NATIXIS MILAN DNCA FINANCE MILAN BRANCH AEW ITALIAN BRANCH (formerly AEW CILOGER ITALIAN BRANCH) NATIXIS INVESTMENT MANAGERS INTERNATIONAL, SUCCURSALE ITALIANA SEEYOND, ITALIAN BRANCH OSTRUM ASSET MANAGEMENT ITALIA JAPAN NATIXIS JAPAN SECURITIES CO, LTD NATIXIS INVESTMENT MANAGERS JAPAN CO., LTD	Securitization vehicle Securitization vehicle Fin. institution Asset Managemen Distribution Asset Managemen Asset Managemen Fin. institution Fin. institution Asset Managemen
PURPLE FINANCE CLO 1 PURPLE FINANCE CLO 2 ITALY NATIXIS MILAN DNCA FINANCE MILAN BRANCH AEW ITALIAN BRANCH (formerly AEW CILOGER ITALIAN BRANCH) NATIXIS INVESTMENT MANAGERS INTERNATIONAL, SUCCURSALE ITALIANA SEEYOND, ITALIAN BRANCH OSTRUM ASSET MANAGEMENT ITALIA JAPAN NATIXIS JAPAN SECURITIES CO, LTD NATIXIS INVESTMENT MANAGERS JAPAN CO., LTD AEW JAPAN CORPORATION	Securitization vehicle Securitization vehicle Fin. institution Asset Managemen Distribution Asset Managemen Asset Managemen Fin. institution Fin. institution Asset Managemen
PURPLE FINANCE CLO 1 PURPLE FINANCE CLO 2 TTALY NATIXIS MILAN DNCA FINANCE MILAN BRANCH AEW ITALIAN BRANCH (formerly AEW CILOGER ITALIAN BRANCH) NATIXIS INVESTMENT MANAGERS INTERNATIONAL, SUCCURSALE ITALIANA SEEYOND, ITALIAN BRANCH OSTRUM ASSET MANAGEMENT ITALIA JAPAN NATIXIS JAPAN SECURITIES CO, LTD NATIXIS INVESTMENT MANAGERS JAPAN CO., LTD AEW JAPAN CORPORATION JERSEY	Securitization vehicle Securitization vehicle Fin. institution Asset Managemen Distribution Asset Managemen Asset Managemen Fin. institution Asset Managemen Asset Managemen Asset Managemen
PURPLE FINANCE CLO 1 PURPLE FINANCE CLO 2 TTALY NATIXIS MILAN DNCA FINANCE MILAN BRANCH AEW ITALIAN BRANCH (formerly AEW CILOGER ITALIAN BRANCH) NATIXIS INVESTMENT MANAGERS INTERNATIONAL, SUCCURSALE ITALIANA SEEYOND, ITALIAN BRANCH OSTRUM ASSET MANAGEMENT ITALIA JAPAN NATIXIS JAPAN SECURITIES CO, LTD NATIXIS INVESTMENT MANAGERS JAPAN CO., LTD AEW JAPAN CORPORATION JERSEY AEW VALUE INVESTORS ASIA II GP LIMITED	Securitization vehicle Securitization vehicle Fin. institution Asset Managemen Distribution Asset Managemen Fin. institution Fin. institution Asset Managemen Asset Managemen Asset Managemen
PURPLE FINANCE CLO 1 PURPLE FINANCE CLO 2 TTALY NATIXIS MILAN DNCA FINANCE MILAN BRANCH AEW ITALIAN BRANCH (formerly AEW CILOGER ITALIAN BRANCH) NATIXIS INVESTMENT MANAGERS INTERNATIONAL, SUCCURSALE ITALIANA SEEYOND, ITALIAN BRANCH OSTRUM ASSET MANAGEMENT ITALIA JAPAN NATIXIS JAPAN SECURITIES CO, LTD NATIXIS INVESTMENT MANAGERS JAPAN CO., LTD AEW JAPAN CORPORATION JERSEY AEW VALUE INVESTORS ASIA II GP LIMITED NATIXIS STRUCTURED PRODUCTS LTD	Securitization vehicle Securitization vehicle Fin. institution Asset Managemen Distribution Asset Managemen Asset Managemen Asset Managemen Asset Managemen Asset Managemen Issuing vehicle
PURPLE FINANCE CLO 1 PURPLE FINANCE CLO 2 ITALY NATIXIS MILAN DNCA FINANCE MILAN BRANCH AEW ITALIAN BRANCH (formerly AEW CILOGER ITALIAN BRANCH) NATIXIS INVESTMENT MANAGERS INTERNATIONAL, SUCCURSALE ITALIANA SEEYOND, ITALIAN BRANCH OSTRUM ASSET MANAGEMENT ITALIA JAPAN NATIXIS JAPAN SECURITIES CO, LTD NATIXIS INVESTMENT MANAGERS JAPAN CO., LTD AEW JAPAN CORPORATION JERSEY AEW VALUE INVESTORS ASIA II GP LIMITED NATIXIS STRUCTURED PRODUCTS LTD AEW VALUE INVESTORS ASIA II GP LIMITED	Securitization vehick Securitization vehick Fin. institution Asset Managemen Distribution Asset Managemen Asset Managemen Asset Managemen Asset Managemen Asset Managemen Issuing vehick Asset Managemen
PURPLE FINANCE CLO 1 PURPLE FINANCE CLO 2 ITALY NATIXIS MILAN DNCA FINANCE MILAN BRANCH AEW ITALIAN BRANCH (formerly AEW CILOGER ITALIAN BRANCH) NATIXIS INVESTMENT MANAGERS INTERNATIONAL, SUCCURSALE ITALIANA SEEYOND, ITALIAN BRANCH OSTRUM ASSET MANAGEMENT ITALIA JAPAN NATIXIS JAPAN SECURITIES CO, LTD NATIXIS INVESTMENT MANAGERS JAPAN CO., LTD AEW JAPAN CORPORATION JERSEY AEW VALUE INVESTORS ASIA II GP LIMITED NATIXIS STRUCTURED PRODUCTS LTD AEW VALUE INVESTORS ASIA II GP LIMITED AEW VALUE INVESTORS ASIA III GP LIMITED AEW VARPEF INVESTORS ASIA III GP LIMITED	Securitization vehicle Securitization vehicle Fin. institution Asset Managemen Distribution Asset Managemen Asset Managemen Asset Managemen Asset Managemen Asset Managemen Issuing vehicle Asset Managemen
PURPLE FINANCE CLO 1 PURPLE FINANCE CLO 2 TITALY NATIXIS MILAN DNCA FINANCE MILAN BRANCH AEW ITALIAN BRANCH (formerly AEW CILOGER ITALIAN BRANCH) NATIXIS INVESTMENT MANAGERS INTERNATIONAL, SUCCURSALE ITALIANA SEEVOND, ITALIAN BRANCH OSTRUM ASSET MANAGEMENT ITALIA JAPAN NATIXIS JAPAN SECURITIES CO, LTD NATIXIS INVESTMENT MANAGERS JAPAN CO., LTD AEW JAPAN CORPORATION JERSEY AEW VALUE INVESTORS ASIA II GP LIMITED NATIXIS STRUCTURED PRODUCTS LTD AEW VALUE INVESTORS ASIA II GP LIMITED AEW VALUE INVESTORS ASIA III GP LIMITED KENYA	Securitization vehick Securitization vehick Fin. institution Asset Managemen Distribution Asset Managemen Asset Managemen Asset Managemen Asset Managemen Issuing vehick Asset Managemen Asset Managemen Sest Managemen Asset Managemen Asset Managemen Asset Managemen Asset Managemen Asset Managemen Asset Managemen
PURPLE FINANCE CLO 1 PURPLE FINANCE CLO 2 TTALY NATIXIS MILAN DNCA FINANCE MILAN BRANCH AEW ITALIAN BRANCH (formerly AEW CILOGER ITALIAN BRANCH) NATIXIS INVESTMENT MANAGERS INTERNATIONAL, SUCCURSALE ITALIANA SEEYOND, ITALIAN BRANCH OSTRUM ASSET MANAGEMENT ITALIA JAPAN NATIXIS JAPAN SECURITIES CO, LTD NATIXIS INVESTMENT MANAGERS JAPAN CO., LTD AEW JAPAN CORPORATION JERSEY AEW VALUE INVESTORS ASIA II GP LIMITED NATIXIS STRUCTURED PRODUCTS LTD AEW VALUE INVESTORS ASIA III GP LIMITED AEW VALUE INVESTORS ASIA III GP LIMITED AEW VALUE INVESTORS ASIA III GP LIMITED AEW APREF INVESTORS ASIA III GP LIMITED SUNFUNDER EAST AFRICA LTD	Securitization vehicle Securitization vehicle Fin. institution Asset Managemen Distribution Asset Managemen Asset Managemen Asset Managemen Asset Managemen Issuing vehicle Asset Managemen Asset Managemen Sest Managemen Asset Managemen Asset Managemen Asset Managemen Asset Managemen Asset Managemen
PURPLE FINANCE CLO 1 PURPLE FINANCE CLO 2 TTALY NATIXIS MILAN DNCA FINANCE MILAN BRANCH AEW ITALIAN BRANCH (formerly AEW CILOGER ITALIAN BRANCH) NATIXIS INVESTMENT MANAGERS INTERNATIONAL, SUCCURSALE ITALIANA SEEYOND, ITALIAN BRANCH OSTRUM ASSET MANAGEMENT ITALIA JAPAN NATIXIS JAPAN SECURITIES CO, LTD NATIXIS INVESTMENT MANAGERS JAPAN CO., LTD AEW JAPAN CORPORATION JERSEY AEW VALUE INVESTORS ASIA II GP LIMITED NATIXIS STRUCTURED PRODUCTS LTD AEW VALUE INVESTORS ASIA II GP LIMITED AEW APREF INVESTORS, LP KENYA SUNFUNDER EAST AFRICA LTD LLXEMBOURG	Securitization vehick Securitization vehick Fin. institution Asset Managemen Distribution Asset Managemen Asset Managemen Asset Managemen Asset Managemen Issuing vehick Asset Managemen Asset Managemen Dissuing vehick Asset Managemen Company Private deb managemen company
PURPLE FINANCE CLO 1 PURPLE FINANCE CLO 2 ITALY NATIXIS MILAN DNCA FINANCE MILAN BRANCH AEW ITALIAN BRANCH (formerly AEW CILOGER ITALIAN BRANCH) NATIXIS INVESTMENT MANAGERS INTERNATIONAL, SUCCURSALE ITALIANA SEEYOND, ITALIAN BRANCH OSTRUM ASSET MANAGEMENT ITALIA JAPAN NATIXIS JAPAN SECURITIES CO, LTD NATIXIS INVESTMENT MANAGERS JAPAN CO, LTD NATIXIS INVESTMENT MANAGERS JAPAN CO, LTD NATIXIS INVESTMENT MANAGERS JAPAN CO, LTD AEW JAPAN CORPORATION JERSEY AEW VALUE INVESTORS ASIA II GP LIMITED NATIXIS STRUCTURED PRODUCTS LTD AEW VALUE INVESTORS ASIA II GP LIMITED AEW APREF INVESTORS ASIA AFRICA LTD	Securitization vehick Securitization vehick Fin. institution Asset Managemen Distribution Asset Managemen Asset Managemen Asset Managemen Asset Managemen Asset Managemen Asset Managemen Security vehick Asset Managemen Asset Managemen Asset Managemen Casset Managemen Central corporat
PURPLE FINANCE CLO 1 PURPLE FINANCE CLO 2 ITALY NATIXIS MILAN DNCA FINANCE MILAN BRANCH AEW ITALIAN BRANCH (formerly AEW CILOGER ITALIAN BRANCH) NATIXIS INVESTMENT MANAGERS INTERNATIONAL, SUCCURSALE ITALIANA SEEYOND, ITALIAN BRANCH OSTRUM ASSET MANAGEMENT ITALIA JAPAN NATIXIS JAPAN SECURITIES CO, LTD NATIXIS INVESTMENT MANAGERS JAPAN CO, LTD NATIXIS INVESTMENT MANAGERS JAPAN CO, LTD AEW JAPAN CORPORATION JERSEY AEW VALUE INVESTORS ASIA II GP LIMITED NATIXIS STRUCTURED PRODUCTS LTD AEW VALUE INVESTORS ASIA II GP LIMITED NATIXIS STRUCTURED PRODUCTS LTD AEW VALUE INVESTORS ASIA II GP LIMITED NATIXIS STRUCTURED PRODUCTS LTD AEW VALUE INVESTORS ASIA II GP LIMITED NATIXIS STRUCTURED PRODUCTS LTD AEW VALUE INVESTORS ASIA II GP LIMITED NATIXIS STRUCTURED PRODUCTS LTD AEW VALUE INVESTORS ASIA II GP LIMITED NATIXIS STRUCTURED PRODUCTS LTD AEW VALUE INVESTORS ASIA II GP LIMITED NATIXIS STRUCTURED PRODUCTS LTD AEW APREF INVESTORS ASIA II GP LIMITED NUTURE TORS ASIA II GP LIMITED NUTURESTORS ASIA II GP LIMITED AEW APREF INVESTORS ASIA AFRICA LTD A	Securitization vehick Securitization vehick Fin. institution Asset Managemen Distribution Asset Managemen Asset Managemen Asset Managemen Asset Managemen Asset Managemen Asset Managemen Security vehick Asset Managemen Asset Managemen Casset Managemen Central corporat treasury – Asset Managemen
PURPLE FINANCE CLO 1 PURPLE FINANCE CLO 2 ITALY NATIXIS MILAN DNCA FINANCE MILAN BRANCH AEW ITALIAN BRANCH (formerly AEW CILOGER ITALIAN BRANCH) NATIXIS INVESTMENT MANAGERS INTERNATIONAL, SUCCURSALE ITALIANA SEEYOND, ITALIAN BRANCH OSTRUM ASSET MANAGEMENT ITALIA JAPAN NATIXIS JAPAN SECURITIES CO, LTD NATIXIS INVESTMENT MANAGERS JAPAN CO., LTD NATIXIS INVESTMENT MANAGERS JAPAN CO., LTD NATIXIS INVESTMENT MANAGERS JAPAN CO., LTD AEW JAPAN CORPORATION JERSEY AEW VALUE INVESTORS ASIA II GP LIMITED NATIXIS STRUCTURED PRODUCTS LTD AEW VALUE INVESTORS ASIA II GP LIMITED AEW APREF INVESTORS ASIA II GP LIMITED AEW APREF INVESTORS ASIA II GP LIMITED LUXEMBOURG KENNEDY FINANCEMENT LUXEMBOURG 2	Securitization vehicle Securitization vehicle Fin. institution Asset Managemen Distribution Asset Managemen Asset Managemen Asset Managemen Asset Managemen Asset Managemen Issuing vehicle Asset Managemen Asset Managemen Casset Managemen Casset Managemen Central corporate treasury – Asset Managemen Central corporate treasury – Asset Managemen Central corporate treasury – Asset Managemen Holding company
PURPLE FINANCE CLO 1 PURPLE FINANCE CLO 2 ITALY NATIXIS MILAN DNCA FINANCE MILAN BRANCH AEW ITALIAN BRANCH (formerly AEW CILOGER ITALIAN BRANCH) NATIXIS INVESTMENT MANAGERS INTERNATIONAL, SUCCURSALE ITALIANA SEEYOND, ITALIAN BRANCH OSTRUM ASSET MANAGEMENT ITALIA JAPAN NATIXIS JAPAN SECURITIES CO, LTD NATIXIS INVESTMENT MANAGERS JAPAN CO., LTD NATIXIS INVESTMENT MANAGERS JAPAN CO., LTD NATIXIS INVESTMENT MANAGERS JAPAN CO., LTD AEW JAPAN CORPORATION JERSEY AEW VALUE INVESTORS ASIA II GP LIMITED NATIXIS STRUCTURED PRODUCTS LTD AEW VALUE INVESTORS ASIA II GP LIMITED AEW APREF INVESTORS ASIA II GP LIMITED AEW APREF INVESTORS ASIA II GP LIMITED LUXEMBOURG KENNEDY FINANCEMENT LUXEMBOURG 2	Securitization vehicle Securitization vehicle Fin. institution Asset Managemen Distribution Asset Managemen Asset Managemen Asset Managemen Asset Managemen Asset Managemen Issuing vehicle Asset Managemen Casset Managemen Asset Managemen Casset Managemen Central corporate treasury – Asset Managemen Central corporate treasury – Asset Managemen Holding company Investment company
PURPLE FINANCE CLO 1 PURPLE FINANCE CLO 2 ITALY NATIXIS MILAN DNCA FINANCE MILAN BRANCH AEW ITALIAN BRANCH (formerly AEW CILOGER ITALIAN BRANCH) NATIXIS INVESTMENT MANAGERS INTERNATIONAL, SUCCURSALE ITALIANA SEEVOND, ITALIAN BRANCH OSTRUM ASSET MANAGEMENT ITALIA JAPAN NATIXIS JAPAN SECURITIES CO, LTD NATIXIS INVESTMENT MANAGERS JAPAN CO, LTD NATIXIS INVESTMENT MANAGERS JAPAN CO, LTD NATIXIS INVESTMENT MANAGERS JAPAN CO, LTD AEW JAPAN CORPORATION JERSEY AEW VALUE INVESTORS ASIA II GP LIMITED NATIXIS STRUCTURED PRODUCTS LTD AEW VALUE INVESTORS ASIA II GP LIMITED AEW VALUE INVESTORS ASIA FIECA LTD ATIXIS SALTERNATIVE ASSETS NATIXIS ALTERNATIVE ASSETS NATIXIS REAL ESTATE FEEDER SARL NATIXIS TRUST	Securitization vehicle Securitization vehicle Fin. institution Asset Managemen Distribution Asset Managemen Asset Managemen Asset Managemen Asset Managemen Asset Managemen Issuing vehicle Asset Managemen Asset Managemen Casset Managemen Central corporate treasury – Asset Managemen Central corporate treasury – Asset Managemen Holding company Investment company
DICAGINANCE CLO 1 PURPLE FINANCE CLO 2 ITTALY NATIXIS MILAN DNCA FINANCE MILAN BRANCH AEW ITALIAN BRANCH (formerly AEW CILOGER ITALIAN BRANCH) NATIXIS INVESTMENT MANAGERS INTERNATIONAL, SUCCURSALE ITALIANA SEEYOND, ITALIAN BRANCH OSTRUM ASSET MANAGEMENT ITALIA JAPAN NATIXIS JAPAN SECURITIES CO, LTD NATIXIS INVESTMENT MANAGERS JAPAN CO., LTD AEW JAPAN CORPORATION JERSEY AEW VALUE INVESTORS ASIA II GP LIMITED NATIXIS STRUCTURED PRODUCTS LTD AEW APREF INVESTORS ASIA II GP LIMITED LUXEMBOURG KENNEDY FINANCEMENT LUXEMBOURG 2 NATIXIS ALTERNATIVE ASSETS NATIXIS STRUCTURED FEEDER SARL NATIXIS STRUCTURED FEEDER SARL NATIXIS STRUCTURED ISSUANCE	Securitization vehicle Securitization vehicle Fin. institution Asset Managemen Distribution Asset Managemen Asset Managemen Asset Managemen Asset Managemen Asset Managemen Issuing vehicle Asset Managemen Casset Managemen Asset Managemen Casset Managemen Central corporate treasury – Asset Managemen Central corporate treasury – Asset Managemen Holding company Investment company



Country of operation Activity DNCA FINANCE BRANCH LUXEMBOURG Asset Management LOOMIS SAYLES ALPHA LUXEMBOURG, LLC Asset Management AEW VIA IV GP PARTNERS S.À RL Asset Management AEW APREF GP S.À RL Asset Management AEW CORE PROPERTY (US) LUX GP, SARL Asset Management AEW EUROPE SARL Asset Management Asset Management AEW EUROPE GLOBAL LUX AEW VIA V GP PARTNERS S.À R.L Asset Management LOOMIS SAYLES EURO INVESTMENT GRADE CREDIT Asset Management NATIXIS WEALTH MANAGEMENT LUXEMBOURG Bank Asset Management and investment MASSENA PARTNERS S.A. advisory services Asset Management and investment advisory services MASSENA Wealth Management SARL MALAYSIA NATIXIS LABUAN Fin. institution MEXICO NATIXIS IM MEXICO, S. DE R.L DE C.V. Asset Management NETHERLANDS Distribution LOOMIS SAYLES & COMPANY, LP, DUTCH BRANCH LOOMIS SAYLES (NETHERLANDS) BV Distribution NATIXIS INVESTMENT MANAGERS INTERNATIONAL, NEDERLANDS Distribution Real-estate management AEW - DUTCH BRANCH POLAND AEW CENTRAL EUROPE Asset Management

Country of operation	Activity
PORTUGAL	
NATIXIS PORTO	Fin. institution
CZECH REPUBLIC	-
AEW CENTRAL EUROPE CZECH	Distribution
RUSSIA	
NATIXIS BANK JSC, MOSCOW	Bank
SINGAPORE	
LOOMIS SAYLES INVESTMENTS ASIA PTE LTD	Asset Management
NATIXIS SINGAPORE	Fin. institution
AEW ASIA PTE LTD	Asset Management
NATIXIS INVESTMENT MANAGERS SINGAPORE LIMITED	Asset Management
SWEDEN	
MIROVA SWEDEN SUBSIDIARY	Asset Management
NATIXIS INVESTMENT MANAGERS INTERNATIONAL, NORDICS FILIAL	Distribution
SWITZERLAND	
NATIXIS INVESTMENT MANAGERS SWITZERLAND SARL	Asset Management
FLEXSTONE PARTNERS SARL	Asset Management
TAIWAN	
NATIXIS TAIWAN	Fin. institution
NATIXIS INVESTMENT MANAGERS SECURITIES INVESTMENT CONSULTING CO. LTD	Asset Management
URUGUAY	
NATIXIS INVESTMENT MANAGERS URUGUAY S.A.	Distribution

## 15.2 Net banking income, pre-tax profit, taxes and headcount by country at December 31, 2022

Country of operation	NBI (in millions of euros)	Profit or loss before taxes, including operating taxes	Profit or loss before tax	Corporate income tax	Headcount (FTE)
ALGERIA	61	29	27	(8)	819
GERMANY	79	29	28	(9)	140
SAUDI ARABIA	0	0	(0)	0	4
AUSTRALIA	56	22	22	(7)	118
BELGIUM	0	(0)	(1)	(0)	2
CANADA	3	0	0	(1)	8
CHINA	25	7	7	(2)	66
SOUTH KOREA	2	0	0	(0)	19
UNITED ARAB EMIRATES	40	18	17	0	59
SPAIN	63	45	43	(12)	91
UNITED STATES	2,785	770	723	(144)	2,896
FRANCE	3,102	380	160	(179)	6,601
UNITED KINGDOM	311	97	86	(8)	540
HONG KONG	305	129	123	(18)	402
CAYMAN ISLANDS	6	б	б	0	0
INDIA	(0)	2	2	(0)	89
IRELAND	(1)	(2)	(2)	0	0
ITALY	98	30	29	(14)	99
JAPAN	67	31	30	6	108
KENYA	1	(3)	(3)	(0)	18
LUXEMBOURG	(4)	(73)	(78)	9	162
MALAYSIA	3	3	3	(0)	4
MEXICO	1	0	0	(0)	2
MONACO	4	3	3	(1)	0
NETHERLANDS	3	(3)	(3)	(0)	11
POLAND	1	(1)	(1)	0	3
PORTUGAL	(0)	4	4	(1)	1,428
CZECH REPUBLIC	0	0	0	0	3
RUSSIA	6	1	0	(0)	23
SINGAPORE	132	40	34	(5)	275
SWEDEN	0	0	0	(0)	3
SWITZERLAND	6	2	2	(0)	18
TAIWAN	9	(7)	(8)	2	18
URUGUAY	1	0	0	(0)	2
	7,164	1,559	1,252	(393)	14,030



## Note 16 Comparative consolidation scopes

			31/12	/2022	31/12/2	2021	
		Consolidation	9	6	%		
Business lines Consolidated subsidiaries	Activity	method at – December 31, 2022	Control	Control Ownership		wnership	Country
CORPORATE & INVESTMENT BANKING	Activity	200011201 21, 2022			Control Ownership		country
NATIXIS PFANDBRIEFBANK AG	Banks	FC	100	100	100	100	Germany
Azure Capital Holdings Pty Ltd	M&A advisory services	FC	56	56	53	53	Australia
	Fund management and Equity						
Azure Capital Securities Pty Ltd (9)	Capital Markets				53	53	Australia
The Azure Capital Trust	Holding company	FC	56	56	53	53	Australia
Azure Capital Limited	Holding company	FC	56	56	53	53	Australia
NATIXIS AUSTRALIA PTY Ltd	Fin. institution	FC	100	100	100	100	Australia
Saudi Arabia Investment Company	Fin. institution	FC	100	100	100	100	Saudi Arabia
NATIXIS BELGIQUE INVESTISSEMENTS	Investment company	FC	100	100	100	100	Belgium
EDF GROUP INVESTMENT	Investment company	EM	8	8	8	8	Belgium
Vermilion (Beijing) Advisory Company Limited <sup>(c)</sup>	M&A advisory services	FC	72	72	51	51	China
Natixis Partners Iberia, S.A. <sup>(d)</sup>	M&A advisory services	FC	89	89	85	85	Spain
NATIXIS NORTH AMERICA LLC	Holding company	FC	100	100	100	100	United States
Solomon Partners, LP (formerly Peter J. Solomon Company LP)* $^{\rm (p)}$	M&A advisory services	FC	58	58	53	53	United States
Solomon Partners Securities Company LLC (formerly Peter J. Solomon Securities Company LLC)* $^{\rm (p)}$	Brokerage	FC	58	58	53	53	United States
NATIXIS FUNDING CORP	Other financial company	FC	100	100	100	100	United States
Versailles	Securitization vehicle	FC	100	0	100	0	United States
NATIXIS SECURITIES AMERICAS LLC	Brokerage firm	FC	100	100	100	100	United States
NATIXIS FINANCIAL PRODUCTS LLC	Derivatives transactions	FC	100	100	100	100	United States
NATIXIS REAL ESTATE HOLDINGS LLC	Real-estate finance	FC	100	100	100	100	United States
NATIXIS REAL ESTATE CAPITAL LLC	Real-estate finance	FC	100	100	100	100	United States
CM REO HOLDINGS TRUST	Secondary markets finance	FC	100	100	100	100	United States
CM REO TRUST	Secondary markets finance	FC	100	100	100	100	United States
MSR TRUST	Real-estate finance	FC	100	100	100	100	United States
Natixis US MTN Program LLC	Issuing vehicle	FC	100	100	100	100	United States
NATIXIS S.A.	Banks	FC	100	100	100	100	France
NATIXIS IMMO DEVELOPPEMENT	Residential real estate development	FC	100	100	100	100	France
CONTANGO TRADING S.A.	Brokerage company	FC	100	100	100	100	France
Natixis Partners	M&A advisory services	FC	100	100	100	100	France
FCT Liquidité Short 1 <sup>(w)</sup>	Securitization vehicle				100	100	France
EOLE Collateral (w)	Securitization vehicle				100	100	France
SPG	SICAV	FC	100	100	100	100	France
NATIXIS MARCO	Investment company – (extension of activity)	FC	100	100	100	100	France
NATIXIS INNOV	Holding company	FC	100	100	100	100	France
Investima 77	Holding company	FC	100	100	100	100	France
Natixis Alternative Holding Limited	Holding company	FC	100	100	100	100	United Kingdom
Fenchurch Partners LLP	M&A advisory services	FC	51	51	51	51	United Kingdom
Vermilion Partners (UK) Limited <sup>(c)</sup>	Holding company	FC	72	72	51	51	United Kingdom
Vermilion Partners LLP (c)	M&A advisory services	FC	72	72	51	51	United Kingdom
NATIXIS ASIA LTD	Other financial company	FC	100	100	100	100	Hong Kong
Natixis Holdings (Hong Kong) Limited	Holding company	FC	100	100	100	100	Hong Kong
Vermilion Partners (Holdings) Limited (c)	Holding company	FC	72	72	51	51	Hong Kong
Vermilion Partners Limited <sup>(c)</sup>	Holding company	FC	72	72	51	51	Hong Kong
Natixis Global Services (India) Private Limited	Operational support	FC	100	100	100	100	India
NATINIUM FINANCIAL PRODUCTS ®	Securitization vehicle	. 0			100	100	Ireland
Bleachers finance	Securitization vehicle	FC	100	0	100	0	Ireland
DF EFG3 Limited	Holding company	FC	100	100	100	100	Cayman Islands
NATIXIS JAPAN SECURITIES CO, Ltd	Fin. institution	FC	100	100	100	100	Japan
NATIXIS STRUCTURED PRODUCTS LTD	Issuing vehicle	FC	100	100	100	100	Jersey

Consolidated financial statements and notes

			31/12	/2022	31/12	/2021	
		Consolidation	q	%	9	6	
Business lines Consolidated subsidiaries	Activity	method at December 31, 2022	Control	Ownership	Control	Ownership	Country
NATIXIS TRUST	Holding company	FC	100	100	100	100	Luxembourg
NATIXIS REAL ESTATE FEEDER SARL	Investment company	FC	100	100	100	100	Luxembourg
NATIXIS ALTERNATIVE ASSETS	Holding company	FC	100	100	100	100	Luxembourg
Natixis Structured Issuance	Issuing vehicle	FC	100	100	100	100	Luxembourg
Natixis Bank JSC, Moscow	Bank	FC	100	100	100	100	Russia
Branches							
NATIXIS Zweigniederlassung Deutschland	Fin. institution	FC	100	100	100	100	Germany
NATIXIS CANADA	Fin. institution	FC	100	100	100	100	Canada
NATIXIS SHANGHAI	Fin. institution	FC	100	100	100	100	China
NATIXIS BEIJING	Fin. institution	FC	100	100	100	100	China
NATIXIS DUBAI	Fin. institution	FC	100	100	100	100	United Arab Emirates
NATIXIS NEW YORK	Fin. institution	FC	100	100	100	100	United States
NATIXIS MADRID	Fin. institution	FC	100	100	100	100	Spain
NATIXIS LONDON	Fin. institution	FC	100	100	100	100	United Kingdom
NATIXIS HONG KONG	Fin. institution	FC	100	100	100	100	Hong Kong
NATIXIS MILAN	Fin. institution	FC	100	100	100	100	Italy
NATIXIS TOKYO	Fin. institution	FC	100	100	100	100	Japan
NATIXIS LABUAN	Fin. institution	FC	100	100	100	100	Malaysia
NATIXIS PORTO	Fin. institution	FC	100	100	100	100	Portugal
Natixis Seoul <sup>(x)</sup>	Fin. institution	FC	100	100			South Korea
NATIXIS SINGAPORE	Fin. institution	FC	100	100	100	100	Singapore
NATIXIS TAIWAN	Fin. institution	FC	100	100	100	100	Taiwan
Film industry financing							
NATIXIS COFICINE**	Financial company (audiovisual)	FC	100	100	100	100	France
ASSET & WEALTH MANAGEMENT							
Asset Management							
NATIXIS Investment Managers GROUP							
AEW Invest GmbH <sup>(k)</sup>	Distribution	FC	100	100	60	60	Germany
Natixis Investment Managers Australia Pty Limited	Distribution	FC	100	100	100	100	Australia
Investors Mutual Limited (v)	Asset Management	FC	68	68	68	68	Australia
AEW Australia Pty Ltd (aa)	Asset Management	FC	100	100			Australia
Mirova Natural Capital Brazil Consultoria e Assessoria LTDA <sup>(u)</sup>	Consulting				100	100	Brazil
Natixis IM Canada Holdings Ltd	Holding company	FC	100	100	100	100	Canada
Natixis Investment Managers Korea Limited	Distribution	FC	100	100	100	100	South Korea
AEW Korea LLC	Asset Management	FC	100	100	100	100	South Korea
Natixis IM Korea Limited (NIMKL) (88)	Distribution	FC	100	100			South Korea
AEW CAPITAL MANAGEMENT, INC.	Asset Management	FC	100	100	100	100	United States
AEW CAPITAL MANAGEMENT, LP	Asset Management	FC	100	100	100	100	United States
AEW PARTNERS V, INC.	Asset Management	FC	100	100	100	100	United States
AEW PARTNERS VI, INC.	Asset Management	FC	100	100	100	100	United States
AEW PARTNERS VII, INC.	Asset Management	FC	100	100	100	100	United States
AEW SENIOR HOUSING INVESTORS II INC.	Asset Management	FC	100	100	100	100	United States
AEW Partners X GP, LLC (aa)	Asset Management	FC	100	100			United States
AEW Value Investors Asia II GP Limited	Asset Management	FC	100	100	100	100	Jersey
AEW VIA INVESTORS, LTD (h)	Asset Management				100	100	Cayman Islands



31/12/2022 31/12/2021 % Consolidation % **Business** lines method at Control Ownership December 31, 2022 Control Ownership Country Consolidated subsidiaries Activity 100 AEW Partners Real Estate Fund VIII LLC FC 100 United States Asset Management 100 100 FC 100 100 100 100 AEW Senior Housing Investors III LLC United States Asset Management AEW Senior Housing Investors IV LLC FC 100 100 100 100 United States Asset Management AEW Partners Real Estate Fund IX, LLC FC 100 100 100 100 United States Asset Management AEW Cold Ops MM, LLC Asset Management FC 100 100 100 100 United States AEW EHF GP, LLC Asset Management FC 100 100 100 100 United States AEW Core Property (US) GP, LLC Asset Management FC 100 100 100 100 United States Asset Management Seaport Strategic Property Program I Co-Investors, LLC FC 100 100 100 100 United States ALPHASIMPLEX GROUP LLC FC 100 100 100 100 Asset Management United States AURORA INVESTMENT MANAGEMENT LLC Asset Management FC 100 100 100 100 United States CASPIAN CAPITAL MANAGEMENT, LLC Asset Management FC 100 100 100 100 United States EPI SLP LLC (k) Asset Management FC 100 100 60 60 United States EPI SO SLP LLC <sup>(k)</sup> Asset Management FC 100 100 60 60 United States GATEWAY INVESTMENT ADVISERS, LLC Asset Management FC 100 100 100 100 United States HARRIS ALTERNATIVES HOLDING INC Holding company FC 100 100 100 100 United States HARRIS ASSOCIATES LP Asset Management FC 100 100 100 100 United States HARRIS ASSOCIATES SECURITIES, LP 100 Distribution FC 100 100 100 United States HARRIS ASSOCIATES, INC. FC 100 100 100 100 United States Asset Management LOOMIS SAYLES & COMPANY, INC Asset Management FC 100 100 100 100 United States LOOMIS SAYLES & COMPANY, LF Asset Management FC 100 100 100 100 United States LOOMIS SAYLES ALPHA, LLC Asset Management FC 100 100 100 100 United States LOOMIS SAYLES DISTRIBUTORS, INC Distribution FC 100 100 100 100 United States LOOMIS SAYLES DISTRIBUTORS, LP 100 100 Distribution FC 100 100 United States LOOMIS SAYLES TRUST COMPANY, LLC FC 100 100 100 100 United States Asset Management Loomis Sayles Operating Services, LLC (v) Asset Management 100 100 United States Ostrum AM US LLC Asset Management FC 100 100 100 100 United States NATIXIS ASG HOLDINGS, INC. 100 100 100 United States Distribution FC 100 Asset Management Flexstone Partners LLC FC 87 87 87 87 United States Natixis Investment Managers, LLC Holding company FC 100 100 100 100 United States Natixis Advisors, LLC (formerly Natixis Advisors, LP) Distribution FC 100 100 100 100 United States 100 100 100 Natixis Distribution, LLC FC 100 (formerly Natixis Distribution, LP) Distribution United States NATIXIS Investment Managers INTERNATIONAL, LLC Distribution FC 100 100 100 100 United States NIM-os, LLC Media and digital FC 100 100 100 100 United States VAUGHAN NELSON INVESTMENT MANAGEMENT, INC FC 100 100 Asset Management 100 100 United States VAUGHAN NELSON INVESTMENT MANAGEMENT, LP 100 FC 100 100 100 United States Asset Management Mirova US LLC FC 100 100 100 100 United States Asset Management Natixis Investment Managers S.A. Holdings, LLC FC 100 100 100 100 United States Holding company Mirova US Holdings LLC Holding company FC 100 100 United States Private debt management company FC 100 100 United States SunFunder Inc. ( Natixis IM innovation FC 100 100 100 100 France Asset Management AEW Europe S.A. (formerly AEW S.A.) <sup>(k)</sup> FC 100 100 60 60 France Asset Management AEW (formerly AEW Ciloger) FC France Real-estate management 100 100 60 60 ALLIANCE ENTREPRENDRE (0) 100 100 France Asset Management DARIUS CAPITAL CONSEIL Investment advisory services FC 70 70 70 70 France DNCA Finance FC 87 100 87 France Asset Management 100 Dorval Asset Management (i) Asset Management FC 99 99 89 89 France Flexstone Partners SAS (cc) Asset Management FC 87 87 87 87 France Management of venture capital mutual funds Mirova FC 100 100 100 100 France Natixis Investment Managers International Distribution FC 100 100 100 100 France Ostrum AM (New) (k) Asset Management FC 100 100 55 55 France Natixis TradEx Solutions\*\* Holding company FC 100 100 100 100 France NATIXIS Investment Managers Holding company FC 100 100 100 100 France FC 100 100 NATIXIS Investment Managers PARTICIPATIONS 1 100 100 France Holding company NATIXIS Investment Managers PARTICIPATIONS 3 FC 100 100 100 100 Holding company France

			31/12	/2022	31/12/	2021		
Business lines		Consolidation	ç	%	%			
Consolidated subsidiaries	Activity	method at December 31, 2022	Control	Ownership	Control (	Dwnership	Country	
NAXICAP PARTNERS	Management of venture capital mutual funds	FC	100	100	100	100	France	
OSSIAM (q)	Asset Management	FC	82	83	71	71	France	
SEVENTURE PARTNERS	Asset Management	FC	59	59	59	59	France	
SEEYOND	Asset Management	FC	100	100	100	100	France	
Natixis Investment Managers Participations 5 (formerly MV Credit France)*	Holding company	FC	100	100	100	100	France	
H20 AM Europe <sup>(g)</sup>	Asset Management				50	50	France	
Thematics Asset Management	Asset Management	FC	50	50	50	50	France	
Vauban Infrastructure Partners (idd)	Asset Management	FC	61	59	61	62	France	
Loomis Sayles Capital Re <sup>(s)</sup>	Asset Management	FC	100	100			France	
AEW EUROPE ADVISORY LTD <sup>(k)</sup>	Asset Management	FC	100	100	60	60	United Kingdom	
AEW EUROPE CC LTD <sup>(k)</sup>	Asset Management	FC	100	100	60	60	United Kingdom	
AEW EUROPE HOLDING LTD (k)	Asset Management	FC	100	100	60	60	United Kingdom	
AEW EUROPE INVESTMENT LTD (k)	Asset Management	FC	100	100	60	60	United Kingdom	
	Asset Management	FC	100	100	60	60	United Kingdom	
AEW EUROPE PARTNERSHIP (z)	Asset Management				60	60	United Kingdom	
AEW GLOBAL ADVISORS (EUROPE) LTD	Asset Management	FC	100	100	100	100	United Kingdom	
AEW GLOBAL LTD <sup>(k)</sup>	Asset Management	FC	100	100	60	60	United Kingdom	
AEW GLOBAL UK LTD <sup>(k)</sup>	Asset Management	FC	100	100	60	60	United Kingdom	
AEW UK INVESTMENT MANAGEMENT LLP (k)	Asset Management	FC	100	100	100	60	United Kingdom	
AEW Promote LP Ltd <sup>(k)</sup>	Asset Management	FC	100	100	100	60	United Kingdom	
AEW EVP GP LLP <sup>(k)</sup>	Asset Management	FC	100	100	100	60	United Kingdom	
H20 Asset Management LLP <sup>(g)</sup>	Asset Management				50	50	United Kingdom	
H20 Asset Management Corporate member <sup>(g)</sup>	Asset Management				50	50	United Kingdom	
LOOMIS SAYLES INVESTMENTS LTD (UK)	Asset Management	FC	100	100	100	100	United Kingdom	
NATIXIS Investment Managers UK LTD	Distribution	FC	100	100	100	100	United Kingdom	
Natixis Investment Managers UK (Funds) Limited (UK), LLC		FC	100	100	100	100	United Kingdom	
Mirova UK Limited (formerly Mirova Natural Capital Limited		FC	100	100	100	100	United Kingdom	
MV Credit Limited	Asset Management	FC	100	100	100	100	United Kingdom	
MV Credit LLP	Asset Management	FC	100	100	100	100	United Kingdom	
AEW ASIA LIMITED	Asset Management	FC	100	100	100	100	Hong Kong	
NATIXIS Investment Managers HONG KONG LIMITED	Asset Management	FC	100	100	100	100	Hong Kong	
Poincaré Holdings Ltd <sup>(g)</sup>	Asset Management				50	25	Hong Kong	
Poincaré Capital Management Ltd <sup>(g)</sup>	Asset Management				50	25	Hong Kong	
Natixis Investment Managers International Hong Kong Limited	Asset Management	FC	100	100	100	100	Hong Kong	
PURPLE FINANCE CLO 1	Securitization vehicle	FC	89	89	89	89	Ireland	
PURPLE FINANCE CLO 2								
Asahi Natixis Investment Managers Co. Ltd	Securitization vehicle Distribution	FC EM	49	100 49	100 49	100 49	Ireland	
ÿ							Japan	
NATIXIS Investment Managers JAPAN CO., LTD	Asset Management	FC	100	100	100	100	Japan	
AEW Japan Corporation	Asset Management	FC	100	100	100	100	Japan	
AEW Value Investors Asia III GP Limited	Asset Management	FC	100	100	100	100	Jersey	
AEW APREF Investors, LP (n)	Asset Management	FC	100	100			Jersey	
SunFunder East Africa Ltd (m)	Private debt management company		100	100			Kenya	
	Asset Management	FC	100	100	60	60	Luxembourg	
	Asset Management	FC	100	100	100	60	Luxembourg	
AEW VIA IV GP Partners S.à RL	Asset Management	FC	100	100	100	100	Luxembourg	
AEW VIA V GP Partners S.à RL (s)	Asset Management	FC	100	100		100	Luxembourg	
AEW APREF GP S.à RL	Asset Management	FC	100	100	100	100	Luxembourg	
AEW Core Property (US) Lux GP, SARL	Asset Management	FC	100	100	100	100	Luxembourg	
H20 Asset Management HOLDING <sup>(g)</sup>	Asset Management				50	50	Luxembourg	



			31/12	/2022	31/12/2	2021		
		Consolidation	9	%	%			
Business lines Consolidated subsidiaries	Activity	method at • December 31, 2022	Control	Ownership	Control O	wnership	Country	
KENNEDY FINANCEMENT Luxembourg	Investment company – Asset Management	FC	100	100	100	100	Luxembourg	
KENNEDY FINANCEMENT Luxembourg 2	Central corporate treasury – Asset Management	FC	100	100	100	100	Luxembourg	
Loomis Sayles Alpha Luxembourg, LLC	Asset Management	FC	100	100	100	100	Luxembourg	
Loomis Sayles Euro Investment Grade Credit <sup>(f)</sup>	Asset Management	FC	34	34			Luxembourg	
NATIXIS Investment Managers S.A.	Distribution	FC	100	100	100	100	Luxembourg	
MV Credit SARL	Asset Management	FC	100	100	100	100	Luxembourg	
Thematics Subscription Economy Fund <sup>(z)</sup>	Asset Management				44	44	Luxembourg	
Natixis IM Mexico, S. de R.L. de C.V	Asset Management	FC	100	100	100	100	Mexico	
H20 AM Monaco SAM <sup>(g)</sup>	Asset Management				50	50	Monaco	
Prometheus Wealth Management SAM (g)	Asset Management				50	25	Monaco	
Loomis Sayles (Netherlands) BV	Distribution	FC	100	100	100	100	Netherlands	
AEW CENTRAL EUROPE <sup>(k)</sup>	Asset Management	FC	100	100	60	60	Poland	
Natixis Investment Managers Singapore Limited	Asset Management	FC	100	100	100	100	Singapore	
AEW Asia Pte Ltd	Asset Management	FC	100	100	100	100	Singapore	
LOOMIS SAYLES INVESTMENTS ASIA Pte Ltd	Asset Management	FC	100	100	100	100	Singapore	
H20 AM Asia Pte Ltd <sup>(g)</sup>	Asset Management				50	50	Singapore	
Flexstone Partners SARL	Asset Management	FC	87	87	87	87	Switzerland	
Natixis Investment Managers Switzerland Sarl	Asset Management	FC	100	100	100	100	Switzerland	
NATIXIS Investment ManagerS SECURITIES INVESTMENT CONSULTING Co. LTD	Asset Management	FC	100	100	100	100	Taiwan	
Natixis Investment Managers Uruguay S.A.	Distribution	FC	100	100	100	100	Uruguay	
NATIXIS INTÉREPARGNE	Employee savings scheme account management	FC	100	100	100	100	France	
Branches								
Natixis Investment Managers S.A., Zweignierderlaasung Deutschland	Distribution	FC	100	100	100	100	Germany	
Natixis Investment Managers International, Zweigniederlassung Deutschland <sup>(x)</sup>	Distribution	FC	100	100			Germany	
AEW Asia Limited Australian Branch	Asset Management	FC	100	100	100	100	Australia	
Natixis Investment Managers S.A., Belgian Branch	Distribution	FC	100	100	100	100	Belgium United Arab	
Natixis Investment Managers Middle East	Distribution	FC	100	100	100	100	Emirates	
Natixis Investment Managers, Sucursal en Espana	Distribution	FC	100	100	100	100	Spain	
AEW Europe LLP Spanish Branch <sup>(k)</sup>	Distribution	FC	100	100	100	60	Spain	
Natixis Investment Managers International, Sucursal en Espana <sup>(r)</sup>	Distribution	FC	100	100			Spain	
Mirova Natural Capital Limited, French branch (h)	Asset Management				100	100	France	
MV Credit SARL, French branch <sup>(e)</sup>	Asset Management	FC	100	100			France	
AEW Italian Branch (formerly AEW Ciloger Italian Branch) <sup>(k)</sup>	Distribution	FC	100	100	60	60	Italy	
Natixis Investment Managers S.A., Succursale italiana (t)	Distribution				100	100	Italy	
DNCA Finance Milan branch Natixis Investment Managers International, Succursale	Asset Management	FC	100	87	100	87	Italy	
Italiana <sup>(e)</sup>	Distribution	FC	100	100			Italy	
Seeyond, Italian Branch (1)	Asset Management	FC	100	100			Italy	
Ostrum Asset Management Italia <sup>(x)</sup>	Asset Management	FC	100	100			Italy	
DNCA Finance Luxembourg branch	Asset Management	FC	100	87	100	87	Luxembourg	
Natixis Investment Managers, Nederlands (t)	Distribution				100	100	Netherlands	
Loomis Sayles & Company, LP, Dutch Branch	Distribution	FC	100	100	100	100	Netherlands	
AEW - Dutch Branch <sup>(k)</sup>	Real-estate management	FC	100	100	100	60	Netherlands	
Natixis Investment Managers International, Nederlands (e)	Distribution	FC	100	100			Netherlands	
AEW Central Europe Czech (k)	Distribution	FC	100	100	60	60	Czech Republic	
Natixis Investment Managers, Nordics filial <sup>(t)</sup>	Distribution				100	100	Sweden	
Mirova Sweden subsidiary	Asset Management	FC	100	100	100	100	Sweden	

Consolidated financial statements and notes

			31/12	/2022	31/12/2	021		
		Consolidation	ç	%	%			
Business lines Consolidated subsidiaries	Activity	method at = December 31, 2022	Control	Ownership	Control O	unership	Country	
Natixis Investment Managers International, Nordics filial <sup>(e)</sup>	Distribution	FC	100	100		•	Sweden	
PRIVATE EQUITY – THIRD-PARTY ASSET MANAGEMEN								
NATIXIS Private Equity	Private Equity	FC	100	100	100	100	France	
DAHLIA A SICAR SCA <sup>(bb)</sup>	Private Equity				100	100	Luxembourg	
Wealth Management						100	Lakembourg	
NATIXIS Wealth Management Luxembourg	Bank	FC	100	100	100	100	Luxembourg	
Natixis Wealth Management groupe	Barik	10	100	100	100	100	Editerribourg	
Natixis Wealth Management**	Banks	FC	100	100	100	100	France	
VEGA Investment ManagerS	Mutual fund holding company	FC	100	100	100	100	France	
1818 IMMOBILIER	Real estate operations	FC	100	100	100	100	France	
TEORA	Insurance brokerage firm	FC	100	100	100	100	France	
Massena Partners S.A.	Asset Management and investment	FC	98	98	98	98	Luxembourg	
	advisory services		50	50	50	50	Eaxembodig	
Massena Wealth Management SARL	Asset Management and investment advisory services	FC	98	98	98	98	Luxembourg	
Branches								
Massena Partners – Branch	Asset Management and investment	FC	98	98	98	98	France	
INSURANCE	advisory services							
	la companya da serie da la la la la companya da serie da la companya da serie da la companya da serie da serie				100	100	<b>F</b>	
NATIXIS ASSURANCES <sup>(a)</sup>	Insurance company holding company				100	100	France	
NATIXIS LIFE <sup>(a)</sup>	Life insurance				100	100	Luxembourg	
BPCE IARD (formerly ASSURANCES Banque Populaire IARD) <sup>(a)</sup>	Insurance for damage to property				50	50	France	
BPCE Prévoyance <sup>(a)</sup>	Personal protection insurance				100	100	France	
ADIR <sup>(a)</sup>	Insurance for damage to property				34	34	Lebanon	
FRUCTIFONCIER (a)	Insurance real estate investments				100	100	France	
BPCE Vie (a)	Insurance				100	100	France	
REAUMUR ACTIONS (a)	Insurance investment mutual fund				100	100	France	
NAMI INVESTMENT <sup>(a)</sup>	Insurance real estate investments				100	100	France	
ECUREUIL VIE DÉVELOPPEMENT (a)	Insurance				51	51	France	
BPCE RELATION ASSURANCES (a)	Mutual fund				100	100	France	
SCI DUO PARIS <sup>(a)</sup>	Real-estate management				50	50	France	
Fonds TULIP (a)	Insurance investments (Securitization funds)				100	100	France	
FCT NA Financement de l'économie – compartiment Immocorp II <sup>(a)</sup>	Insurance investments (Securitization funds)				100	100	France	
DNCA INVEST NORDEN (a)	Insurance investment mutual fund				39	39	Luxembourg	
THEMATICS AI AND ROBOTICS (a)	Asset Management				37	37	Luxembourg	
AAA ACTIONS AGRO ALIMENTAIRE (a)	Insurance investment mutual fund				37	37	France	
SCPI IMMOB EVOLUTIF (a)	Insurance real estate investments				48	48	France	
OPCI FRANCEUROPE IMMO <sup>(a)</sup>	Insurance investment mutual fund				57	57	France	
SELECTIZ (a)	Insurance investment mutual fund				58	58	France	
SELECTIZ PLUS FCP 4DEC (a)	Insurance investment mutual fund				57	57	France	
ALLOCATION PILOTÉE ÉQUILIBRE C (a)	Insurance investment mutual fund				47	47	France	
MIROVA EUROPE ENVIRONNEMENT C (a)	Insurance investment mutual fund				37	37	France	
Vega Euro Rendement FCP RC (a)	Insurance investment mutual fund				31	31	France	
BPCE ASSURANCES (a)	Insurance company				100	100	France	
BPCE APS <sup>(a)</sup>	Service providers				53	53	France	
Branches								
NATIXIS LIFE (a)	Life insurance				100	100	France	
PAYMENTS								
Payment								
Natixis Payment Solutions** <sup>(a)</sup>	Banking services				100	100	France	
NATIXIS PAIEMENT HOLDING (a)	Holding company				100	100	France	
XPOLLENS (formerly S-MONEY) <sup>(a)</sup>	Payment services				100	100	France	
PAYPLUG <sup>(a)</sup>	Payment services				100	100	France	
BIMPLI <sup>(a)</sup>	Payment services, service vouchers and online service for works councils				100	100	France	
Dalenys group								



			31/12	/2022	31/12/2	021	
	Activity Dec	Consolidation	%		%		
Business lines Consolidated subsidiaries		method at December 31, 2022	Control	Ownership	Control Oi	unership	Country
DALENYS INTERNATIONAL (a)	Holding company				100	100	Netherlands
DALENYS FINANCE <sup>(a)</sup>	Holding company				100	100	Netherlands
DALENYS PAYMENT (a)	Payment services				100	100	France
DALENYS SERVICES (a)	Internal services provider				100	100	France
DALENYS MARKETING (a)	Online service				100	100	France
DALENYS TECHNOLOGIES (a)	Online service				100	100	France
RECOMMERCE <sup>(a)</sup>	Online service				100	100	France
CORPORATE CENTER							
NATIXIS ALGÉRIE	Bank	FC	100	100	100	100	Algeria
SCI ALTAIR 1	Real estate operations	FC	100	100	100	100	France
SCI ALTAIR 2	Real estate operations	FC	100	100	100	100	France
NATIXIS IMMO EXPLOITATION (b)	Real estate operations				100	100	France
FONCIERE KUPKA	Real estate operations	FC	100	100	100	100	France
NATIXIS FONCIERE S.A.	Real estate investments	FC	100	100	100	100	France

Change in registered company name in 2022.

\*\* French subsidiaries that are exempted from prudential requirements on an individual basis in accordance with the provisions of Article 7 of Regulation (EU) No. 575/2013 of the European Parliament and of the Council of June 26, 2013 concerning the prudential requirements applicable to credit institutions.

(a) All Payments and Insurance business line entities were transferred to BPCE in the first quarter of 2022.

(b) The entity was sold to BPCE on March 1, 2022.

(c) The shareholding of the Vermilion entities increased from 51% to 71.60% following the exercise of the put on the minority interests in the first quarter of 2022.

(d) The shareholding of Natixis Partners Iberia increased from 85% to 89.22% following the exercise of the put on the minority interests in the first quarter of 2022.

(e) Creation and consolidation of the branch in the first quarter of 2022.

(f) Consolidation in the first quarter of 2022 after thresholds were crossed.

(g) In the first quarter of 2022, Natixis IM sold a portion of its stake in H2O to its managers. Following this transaction, NIM retains a residual stake of 23.4% in the capital of H2O, but without any voting rights or representation on the H2O's management bodies. As a result, all H2O companies are deconsolidated.

(h) Deconsolidation of the entity in the first quarter of 2022 following its liquidation.

(i) Following the exercise of put options by Dorval managers in the first and third quarter of 2022, Natixis IM acquired an additional 10.2% stake in the entity. After these transactions, NIM's rate of control and interest in Dorval Asset Management increased to 99.4%.

(j) Deconsolidation of the entity in the second quarter of 2022 following its liquidation (maturity).

(k) The shareholding of Ostrum AM and AEW Europe increased to 100% in the second quarter of 2022 following the buyout of non-controlling interests from LBP (La Banque Postale).

(I) Creation and consolidation of the branch in the second quarter of 2022.

(m) Acquisition and consolidation in the second quarter 2022 of SunFunder, a private debt management company dedicated to financing renewable energy projects in Africa and Asia.

(n) Creation and consolidation of the subsidiary in the second quarter of 2022.

(o) Alliance Entreprendre, wholly-owned by Naxicap, was absorbed by its parent company in April 2022, retroactive to January 1, 2022.

The shareholding rate the two entities of Solomon Partners increased from 53.28% to 58.49% following the exercise of put options by the partners in the second quarter of 2022.

(q) The percentage of control in Ossiam increased by 11.5% following the exercise of put options by managers in the second and third quarters of 2022, combined with the sale of shares to Ossiam managers in the fourth quarter.

(r) Creation and consolidation of the branch in the third quarter of 2022.

(s) Creation and consolidation of the subsidiary in the third quarter of 2022.

(t) Closure of the branch in the third quarter of 2022.

(u) Disposal of the entity in the third quarter of 2022.

(p)

(v) Following the exercise of put options by Dorval managers in the third quarter, Natixis IM acquired an additional 0.2% stake in the entity. After these transactions, NIM's rate of control and interest in Dorval Asset Management increased to 68%.

(w) Deconsolidation of the entity in the third quarter of 2022 following its liquidation.

(x) Closure of the branch in the fourth quarter of 2022.

(y) Deconsolidation of the entity in the fourth quarter of 2022 following its liquidation.

(z) Deconsolidation of the entity in the fourth quarter of 2022 after it fell below the thresholds.

(aa) Creation and consolidation of the subsidiary in the fourth quarter of 2022.

(bb) Deconsolidation of the fund. Natixis Private Equity (NPE) investment in the Dahlia A Sicar fund was sold externally in October 2022.

(cc) Natixis IM acquired an additional 0.5% stake in the capital of Flexstone SAS, after the purchase in November 2022 of the shares held by a manager leaving the structure. Following this transaction, the ownership and interest rate in Flexstone SAS increased from 86.6% to 87.1%.

(dd) The review of the mechanism for calculating the economic rights of Vauban's shareholders led to a regularization of the interest rate from 62% to 58.5%.

#### 16.1 Non-consolidated entities at December 31, 2022

Information on entities that are exclusively controlled, jointly controlled or significantly influenced, and controlled structured entities that are not included in the consolidation scope, are available on the Natixis website at:

https://natixis.groupebpce.com/about-us/financial-information/?lang=eng

### 16.2 Non-consolidated investments at December 31, 2022

Non-consolidated investments at December 31, 2022 representing a fraction of the share capital greater than or equal to 10% and whose net carrying amount is greater than or equal to €5 million are as follows:

Entities	Country	Share of capital held <sup>(a)</sup>	Amount of shareholders' equity (in millions of euros)	Amount of profit (in millions of euros)
NYBEQ LLC <sup>(b)</sup>	United States	100%	9	0
Investima 6 SAS <sup>(b)</sup>	France	100%	7	(0)
Clipperton Finance <sup>(b)</sup>	France	45%	8	3
BP Dev <sup>(b)</sup>	France	30%	682	110
EURO CAPITAL <sup>(b)</sup>	France	26%	31	0
WCM Investment Management <sup>(b)</sup>	United States	25%	118	309
CE DÉVELOPPEMENT <sup>(b)</sup>	France	15%	149	14
EFG – HERMES HOLDING <sup>(b)</sup>	Egypt	12%	97	(9)

(a) Directly or indirectly.

(b) Information on shareholders' equity and income is that for the last fiscal year as approved by the General Shareholders' Meeting (December 31, 2021).

## 5.2 Statutory Auditors' report on the consolidated financial statements

#### Fiscal year ended December 31, 2022

To the General Shareholders' Meeting

### Opinion

In compliance with the engagement entrusted to us by your General Shareholders' Meeting, we have audited the accompanying consolidated financial statements of NATIXIS S.A. for the fiscal year ended December 31, 2022.

In our opinion, the consolidated financial statements give a true and fair view of the assets and liabilities and of the financial position of the Group over the past fiscal year, and of the results of its operations for the year then ended, in accordance with International Financial Reporting Standards (IFRS) as adopted by the European Union.

The opinion expressed above is consistent with the content of our report to the Audit Committee.

#### **Basis for Opinion**

#### Audit Framework

We conducted our audit in accordance with professional standards applicable in France. We believe that the audit evidence we have obtained is sufficient and appropriate to provide a basis for our opinion.

Our responsibilities under these standards are further described in the "Statutory Auditors' responsibilities for the audit of the consolidated financial statements" section of our report.

#### Independence

We conducted our audit engagement in compliance with the independence rules applicable to us, for the period from January 1, 2022 to the date of our report and in particular we did not provide any services that are prohibited under Article 5(1) of Regulation (EU) No. 537/2014 or under the French Commercial Code or the French Code of Ethics (code de déontologie) for Statutory Auditors.

### Justification of assessments -Key audit matters

In accordance with the provisions of Articles L.823-9 and R.823-7 of the French Commercial Code relating to the justification of our assessments, we bring to your attention the key audit matters relating to the risks of material misstatement that, in our professional judgment, were the most important for the audit of the consolidated financial statements for the fiscal year, as well as the responses we have provided to you to address these risks.

These assessments are made in the context of the audit of the consolidated financial statements taken as a whole and the formation of our opinion expressed above. We do not provide a separate opinion on specific items of the consolidated financial statements.

## Accounting treatment of the distribution contribution relating to the transfer of the Insurance and Payments activities to BPCE

#### Risk identified and main judgments

During the 2022 fiscal year, the Natixis Group completed the transfer of the Insurance and Payments businesses to BPCE.

The transfer of the Insurance and Payments business lines was carried out as follows:

- contribution in kind, on March 1, 2022, of 100% of the shares of the Payments subsidiaries and the shares of Natixis Assurances to two holding companies wholly owned by BPCE, these contributions being remunerated by the issue of new shares in the two holding companies;
- ii. the distribution, on March 23, 2022, by Natixis to its shareholders of shares in Holding Assurance and Holding Paiements received as consideration, respectively, for the Insurance contribution and the Payments contribution; and
- iii. the acquisition by BPCE of all the shares of Holding Assurances and Holding Paiements received by the beneficiaries of free shares as a result of the exercise of the sales agreements provided for in the liquidity contracts.

The accounting treatment of a contribution-distribution between entities under common control is not specifically addressed in IFRS. As a result, in the absence of a specifically applicable standard or interpretation, the accounting treatment of the transaction used was based on the IFRIC 17 interpretation, which relates to the distribution of assets without consideration by an entity for the benefit of its owners and specifies that the assets distributed must be measured at their fair value.

The completion of these transactions, therefore, generated the recognition in the consolidated financial statements of a gain or loss on disposal equal to the difference between the fair value of the free shares allocated and the consolidated net carrying amount of the entities sold. Given the importance and complexity of these transfer operations for the Natixis Group, we considered that their accounting treatment, as well as the information provided in this respect in the notes to the consolidated financial statements, was a key audit matter for fiscal year 2022.

The distribution of the shares received by Natixis as consideration for the contributions therefore resulted in a decrease in Natixis' shareholders' equity and consolidated reserves of €3,650 million, corresponding to the actual value of entities contributed from the Insurance (€2,700 million) and Payments (€950 million) divisions.

The comprehensive income from the transfer amounted to +€985.3 million at December 31, 2022.

For more details, please refer to Notes 1.2.1, 2.6, 3.1.3, 3.1.4, 6.11 and 7.10 to the consolidated financial statements.

#### Our audit approach

We have reviewed the legal documentation relating to these transactions made available by Natixis and assessed their accounting treatment as of December 31, 2022.

Our work consisted in checking:

- The compliance of the accounting treatment of the contribution/distribution transaction between entities under common control with the IFRIC 17 interpretation;
- The date of loss of control used;
- The exit from the scope of consolidation of the entities carrying the transferred business lines;
- The calculation and recognition of the overall result of the transaction.

We also assessed the appropriateness of the information provided on these transactions and their accounting treatment in the notes to the consolidated financial statements.



#### Impairment of customer loans and receivables (stages 1, 2 and 3)

#### Risk identified and main judgments

As part of its financing operations within the Corporate & Investment Banking division, Natixis is exposed to credit risk in respect of loans and receivables and financing commitments given to clients.

In accordance with the "impairment" component of IFRS 9, Natixis recognizes impairment and provisions to cover expected credit losses on outstandings that reflect their classification in stage 1, 2 or 3. The stage that outstandings are assigned to depends on the increase in credit risk observed since their initial recognition. The deterioration of the credit risk during fiscal year 2022 was assessed on the basis of the quantitative criteria and qualitative criteria as indicated in Note 5.3 to the consolidated financial statements.

Impairment for expected credit losses on stage 1 or 2 outstandings is the discounted sum of the product of the exposure at default (EAD), probability of default (PD) and loss given default (LGD) inputs in each projection year, including forward-looking information.

Natixis draws on existing concepts and mechanisms to define these inputs, and in particular on internal models developed to calculate regulatory capital requirements (capital adequacy ratios) and on projection models similar to those used in the stress test mechanism.

The conflict between Russia and Ukraine since February 24, 2022, has had consequences on the global economy, with in particular significant impacts on energy and commodity prices which are likely to affect the repayment capacity of some borrowers. These impacts led to a return of inflation, which contributed to the end of accommodating monetary policies with a rise in key rates during the fiscal year. This situation impacts the growth estimates for the coming years.

In this context of economic uncertainty, Natixis has made several adjustments to the macro-economic scenarios in 2022 to take into account the effects of economic uncertainty on the determination of IFRS 9 impairment parameters. During the 2022 fiscal year, a change was made to the methods used to determine and apply weightings. It consists of determining weightings that take into account the specific geographical features and positioning of a geographic area in the macro-economic environment in relation to the defined scenarios. Separate weightings were established for three geographical areas: France, Europe excluding France and the US.

Outstanding loans bearing a known counterparty risk (stage 3) are subject to impairments determined essentially on an individual basis. These impairments are measured based on the recoverable value of the receivable, i.e. the present value of the estimated recoverable future cash flows after taking the impact of any collateral into account.

We considered these impairments to be a key audit matter as it is an area where judgment plays a significant role in the preparation of the financial statements, particularly in the context of economic uncertainties, whether in terms of classifying outstanding loans in stage 1, 2 or 3, determining the inputs and procedures for impairment calculations in respect of outstandings in stages 1 and 2, and assessing the individual provisioning level of outstanding loans in stage 3.

Net exposures in respect of loans and receivables to customers at amortized cost amounted to  $\notin$ 72,676 million at December 31, 2022. The cost of risk amounted to - $\notin$ 287 million at December 31, 2022.

Please refer to Notes 1.4.2, 5.1, 5.3, 5.22, 6.8, 7.6.2 and 9.1 to the consolidated financial statements for more details.

#### Our audit approach

Our work was adapted to take account of changes in risk and the increased degree of uncertainty. We appreciated the relevance of the internal Natixis control framework and in particular its adaptation to the uncertain macro-economic environment.

## Impairment of outstanding loans in stages 1 and 2

Our work mainly consisted in:

- assessing the Natixis control mechanism covering:
  - the classification of outstandings in stage 1 or 2 according to the indicators used to define the significant deterioration in credit risk;
  - validation of internal models;
- assessing the appropriateness of:
  - the parameters used in the calculation of impairments at December 31, 2022;
  - adjustments to macro-economic scenarios to take into account uncertainties in the macro-economic environment;
  - expert adjustments that supplement the estimates of expected credit losses derived from the models;
- assessing, with the help of our quantitative finance experts, the appropriateness of the models used to estimate expected credit losses;
- performing counter calculations on a sample of contracts.

#### Impairment of outstanding loans in stage 3

We evaluated the design and tested the effectiveness of the key controls put in place by the Natixis Group in particular those related to:

- the identification of indicators of impairment (such as past-due payments, restructuring, etc.) and the counterparty rating process;
- the classification of exposures in stage 3;
- the monitoring of guarantees, their analysis and their valuation;
- the determination of individual impairment losses and the associated governance and validation mechanism.

In addition, for a sample of files selected on the basis of materiality and risk criteria, in particular files exposed to the consequences of the conflict between Russia and Ukraine, we carried out a credit review where we:

- took note of the latest available information on the situation of counterparties whose risk has increased significantly;
- performed independent analyses of the assumptions used and the estimates of provisions drawn up by management based on information provided by the institution and external data;
- verified that estimated impairment allowances were correctly recognized.

As part of this work, we verified that the measures granted to clients in the context of the crisis (moratoriums, loans guaranteed by the State, etc.) had indeed been included in the risk assessment.

We also verified the relevance of the information detailed in the notes on the impairment of customer loans and receivables, including those relating to credit risk.

### Provisions for litigation risks

#### Risk identified and main judgments

A provision is raised when it is likely that an outflow of resources embodying economic benefits will be required to settle an obligation arising from a past event, and when the amount of the obligation can be reliably estimated. In order to calculate this amount, Natixis is required to assess the probability of the risk occurring. Future cash flows are discounted where the impact of discounting is material. The recognition of a provision and determination of its amount as well as the information disclosed in the notes to the consolidated financial statements require, by their very nature, the exercise of judgment, not least because of the difficulty of estimating the outcome and financial consequences of ongoing proceedings.

We therefore considered provisions for litigation risks to be a key audit matter given the sensitivity of these provisions to the assumptions and options adopted by management.

Provisions for litigation amounted to  ${\in}532$  million at December 31, 2022.

Please refer to Notes 5.13, 5.22 and 7.17 to the consolidated financial statements for more details.

#### Assessment of complex financial instruments

#### Risk identified and main judgments

As part of its capital markets activities within the Corporate & Investment Banking division, the Natixis Group holds on its balance sheet a significant portion of financial instruments recognized at fair value.

Different approaches are used to determine market value depending on the nature and complexity of the instruments: use of directly observable quoted prices (instruments classified in Level 1 of the fair value hierarchy), valuation models with inputs that are mostly observable (instruments classified in Level 2) and valuation models with inputs that are mostly non-observable (instruments classified in Level 3).

In the case of complex financial instruments, particularly those in Level 3 and some in Level 2 of the fair value hierarchy, these approaches may include a significant amount of judgment given:

- the use of internal valuation models;
- the use of valuation inputs unobservable on the market;
- additional valuation adjustments made, to reflect certain market, counterparty or liquidity risks.

We considered the assessment of complex financial instruments to be a key audit matter due to the material nature of the exposures and the use of judgment in determining fair value and the effects of economic uncertainties.

Level 2 financial instruments accounted for an amount of €145,752 million in assets and €155,351 million in liabilities as of December 31, 2022.

Level 3 financial instruments accounted for an amount of €9,799 million in assets and €11,518 million in liabilities as of December 31, 2022.

For more details, please refer to Notes 5.6, 5.22.1 and 7.5 to the consolidated financial statements.

#### Our audit approach

We examined the identification, assessment and provisioning arrangements for litigation risks.

We took note of the status of ongoing proceedings and the main risks identified by the Natixis Group, mainly through regular discussions with management (and more specifically the Natixis Compliance Department and Legal and Taxation divisions) and by reviewing the documentation made available to us.

Our work also involved assessing the reasonableness of the assumptions and data used by management to estimate the amount of provisions recognized at the reporting date. In particular, we engaged tax law specialists to conduct a critical review of analyses of the tax risks identified by Natixis and the related provisions.

We also carried out confirmation procedures with the Natixis Group's legal advisors regarding ongoing proceedings.

Finally, we checked that the provisions thus measured were correctly recorded and verified the related disclosures in the notes to the consolidated financial statements.

#### Our audit approach

We examined the internal control procedures and frameworks within Natixis for the identification, valuation, recognition and classification of complex financial instruments, in particular those classified in Levels 2 and 3.

We tested the effectiveness of the key controls that we deemed relevant to our audit, including those relating to:

- the validation and periodic review, by the Risk division, of valuation models and related adjustments;
- the independent verification of valuation inputs;
- the determination of the main valuation adjustments;
- documenting and periodically reviewing the observability criteria used to classify complex financial instruments in the fair value hierarchy and taking into account the impacts on Day-One Profit.

We carried out these checks with the assistance of our valuation specialists, with whom we also carried out independent valuations by examining, on a sample basis, the assumptions, methodologies and market inputs of the valuation models used to estimate the main valuation adjustments as of December 31, 2022.

We also examined, on a sample basis, any variances in margin calls with Natixis' market counterparties, which helped us assess the appropriateness of the valuations.

Lastly, we verified the information presented in the notes on financial instruments as of December 31, 2022, including that relating to the impacts of the economic uncertainties on the fair value of financial instruments.

#### Deferred tax assets related to tax loss carryforwards

#### Risk identified and main judgments

The Natixis Group recognizes deferred tax assets at the reporting date in respect of tax loss carryforwards when it is considered likely that the tax entity concerned will have future taxable profits that tax loss carryforwards may be offset against, within a certain time frame (maximum of ten years).

The estimate of the ability to generate future taxable profits within this period requires the exercise of judgment on the part of management, including in developing tax business plans, based on medium-term business line plans, to justify the recognition of deferred tax assets.

As Natixis joined the BPCE tax consolidation group from January 1, 2022, the estimate of deferred taxes has been revised to take into account the future ability to offset tax losses and tax savings. This entry into the BPCE tax consolidation group is accompanied by an option formulated by BPCE for the legal mechanism known as the extended base, allowing the losses of the former Natixis Group to be offset against the profits of the companies of the tax consolidation group. This option improves the future ability to fully allocate the deficit and the tax savings related to Natixis.

We identified this issue as a key audit matter due to the sensitivity of the deferred tax assets thus recognized, to the assumptions and options used by management, as well as the judgment made by management to determine whether the tax losses carried forward can actually be used.

As of December 31, 2022, an amount of €1,338 million is recognized in Natixis' consolidated balance sheet in respect of deferred tax assets, including a portion related to tax loss carryforwards of €881 million.

Please refer to Notes 5.22 and 7.8 to the consolidated financial statements for more details.

#### Our audit approach

We acquired information on how budgetary data is compiled to estimate future taxable profits and assessed the reliability of the process of drawing up the tax business plans that are the basis of our assessment of the probability of the Group recovering its deferred tax assets by:

- examining how the last business plan used as a basis of the estimates was developed and approved;
- comparing projected results of previous fiscal years to the actual results for those fiscal years;
- assessing the reasonableness of the forecast assumptions and the inputs used by management to estimate future profits and the recoverability of recognized deferred tax assets, based on our experience and knowledge of the Natixis Group's activities and strategy.

With the help of our specialists, we verified the appropriateness of the model adopted by management to identify existing tax loss carryforwards to be used, whether through deferred tax liabilities or future taxable profits.

We examined the documentation prepared annually by the tax department in respect of deferred tax assets.

Based on projections made by management, we performed tests to check that deferred tax asset bases are properly calculated and that the right tax rates are used.

With the help of our specialists, we assessed the correct application of the new BPCE tax consolidation agreement.

Lastly, we examined the appropriateness of the information on the deferred tax assets provided in the notes to the consolidated financial statements relating to the fiscal year ended on December 31, 2022.

#### Change in recoverable value of goodwill

#### Risk identified and main judgments

As part of its development, Natixis recognized goodwill on the assets side of its consolidated balance sheet, corresponding to the difference between the acquisition price of the companies acquired and the fair values of the identifiable assets and liabilities assumed at the date of acquisition.

This goodwill is specifically monitored by its allocation to dedicated cash-generating units (CGUs) by comparing its net carrying amount and its recoverable amount, which is determined by discounting the future cash flows when it corresponds to the value in use.

We considered that the valuation of recoverable value of goodwill was a key point of our audit because of the judgment by management involved in the determination of this recoverable amount, in particular with regard to the choice of valuation methods used and the main assumptions taken into account in the calculations (in particular the assumptions regarding the growth rate of the projected cash flows from the medium-term plans of the business lines and the discount rates), but also given the current context of economic uncertainties.

Goodwill recorded on the balance sheet amounted to  ${\ensuremath{\varepsilon}}3,\!496$  million at December 31, 2022.

For more details, please refer to Notes 2.5.4, 5.22.3 and 7.13 to the consolidated financial statements.

#### Our audit approach

We reviewed the processes and controls implemented by Natixis to identify any objective indications of impairment and assess the need for goodwill impairment.

We then carried out, with the help of our business valuation experts, a critical review of the methods used to implement the methodology with regard to IAS 36 and we assessed the calculation of the recoverable amount of the various CGUs.

We thus verified:

- the relevance of the valuation methods selected by Natixis with regard to market practices;
- the consistency of cash flow projections with management's latest estimates and their reasonableness in the context of economic uncertainties;
- the consistency of the main assumptions (growth rate, discount rate, etc.) by comparison with external market data;
- the validity of the calculations made by the Natixis Group by performing our own arithmetical checks.

We also carried out analyses of the sensitivity of the valuations to a change in the main assumptions.

Lastly, we examined the appropriateness of the information provided in the notes to the consolidated financial statements relating to the fiscal year ended on December 31, 2022 on goodwill.

## Specific verifications

In accordance with applicable professional standards in France, we have also performed the specific verifications required by law and regulations of information about the Group disclosed in your Board of Directors' management report.

We have no matters to report as to its fair presentation and its consistency with the consolidated financial statements.

### Other verifications or information provided for by French law and regulations

#### Presentation format of the consolidated financial statements included in the annual financial report

In accordance with the professional standards on the Statutory Auditors' procedures relating to the annual and consolidated financial statements presented using the European Single Electronic Format, we have also verified compliance with this format defined by Commission Delegated Regulation (EU) No. 2019/815 of December 17, 2018 in the presentation of the consolidated financial statements included in the annual financial report mentioned in I of Article L.451-1-2 of the French Monetary and Financial Code, prepared under the responsibility of the Chief Executive Officer. In the case of consolidated financial statements, our procedures include verifying that the markup of these financial statements complies with the format defined by the aforementioned regulation.

On the basis of our work, we concluded that the presentation of the consolidated financial statements included in the annual financial report complies, in all material respects, with the European Single Electronic Format.

Due to the technical limitations inherent in the macro-tagging of consolidated financial statements using the single European electronic reporting format, the content of certain tags in the notes to the financial statements may not be reproduced in the same way as the consolidated financial statements attached to this report.

#### Appointment of the Statutory Auditors

We were appointed as Statutory Auditors of NATIXIS S.A. by your General Shareholders' Meeting on May 24, 2016 for PricewaterhouseCoopers Audit and on May 24, 2022 for Mazars.

As at December 31, 2022, PricewaterhouseCoopers Audit was in its seventh year of appointment without interruption and Mazars in its first year.

#### Responsibilities of management and those charged with governance for the consolidated financial statements

Management is responsible for the preparation and fair presentation of the consolidated financial statements in accordance with International Financial Reporting Standards as adopted by the European Union, and for such internal control as management determines is necessary to enable the preparation of consolidated financial statements that are free from material misstatement, whether due to fraud or error.

In preparing the consolidated financial statements, management is responsible for assessing the Company's ability to continue as a going concern, disclosing, as applicable, matters related to going concern and using the going concern basis of accounting unless it is expected to liquidate the Company or to cease operations.

The Audit Committee is responsible for monitoring the financial reporting process and the effectiveness of internal control and risk management frameworks and, where applicable, the General Inspection of procedures for preparing and processing accounting and financial information.

The consolidated financial statements have been approved by the Board of Directors.

#### Statutory Auditors' responsibilities for the audit of the consolidated financial statements

#### Objectives and audit approach

Our role is to issue a report on the consolidated financial statements. Our objective is to obtain reasonable assurance about whether the consolidated financial statements as a whole are free from material misstatement. Reasonable assurance is a high level of assurance, but is not a guarantee that an audit conducted in accordance with professional standards will always detect a material misstatement when it exists. Misstatements can arise from fraud or error and are considered material if, individually or in the aggregate, they could reasonably be expected to influence the economic decisions of users taken on the basis of these financial statements.

As specified in Article L.823-10-1 of the French Commercial Code, our statutory audit does not include assurance on the viability of the Company or the quality of management of the affairs of the Company.

As part of an audit conducted in accordance with professional standards applicable in France, the Statutory Auditor exercises professional judgment throughout the audit.



In addition:

- identifies and assesses the risks of material misstatement of the consolidated financial statements, whether due to fraud or error, designs and performs audit procedures responsive to those risks, and obtains audit evidence considered to be sufficient and appropriate to provide a basis for his opinion. The risk of not detecting a material misstatement resulting from fraud is higher than for one resulting from error, as fraud may involve collusion, forgery, intentional omissions, misrepresentations, or the override of internal control;
- obtains an understanding of internal control relevant to the audit in order to design audit procedures that are appropriate in the circumstances, but not for the purpose of expressing an opinion on the effectiveness of the internal control;
- evaluates the appropriateness of accounting policies used and the reasonableness of accounting estimates and related disclosures made by management in the consolidated financial statements;
- assesses the appropriateness of management's use of the going concern basis of accounting and, based on the audit evidence obtained, whether a material uncertainty exists related to events or conditions that may cast significant doubt on the Company's ability to continue as a going concern. This assessment is based on the audit evidence obtained up to the date of his audit report. However, future events or conditions may cause the Company to cease to continue as a going concern. If the Statutory Auditor concludes that a material uncertainty exists, there is a requirement to draw attention in the audit report to the related disclosures in the consolidated financial statements or, if such disclosures are not provided or inadequate, to issue a qualified opinion or a disclaimer of opinion;

- evaluates the overall presentation of the consolidated financial statements and assesses whether these statements represent the underlying transactions and events in a manner that achieves fair presentation;
- obtains audit evidence regarding the financial information of persons or entities included in the scope of consolidation that he/she considers sufficient and appropriate to express an opinion on the consolidated financial statements. The Statutory Auditor is responsible for the direction, supervision and completion of the audit of the consolidated financial statements as well as for the opinion expressed about those statements.

#### Report to the Audit Committee

We submit a report to the Audit Committee which includes in particular a description of the scope of the audit and the audit program implemented, as well as the results of our audit. We also make it aware, when appropriate, of any significant weaknesses we have identified in the internal control framework in terms of procedures for preparing and processing accounting and financial information.

Our report to the Audit Committee includes the risks of material misstatement that, in our professional judgment, were of most significance in the audit of the consolidated financial statements of the current period and which are therefore the key audit matters, that we are required to describe in this report.

We also provide the Audit Committee with the declaration provided for in Article 6 of Regulation (EU) No. 537/2014, confirming our independence within the meaning of the rules applicable in France such as they are set in particular by Articles L.822-10 to L.822-14 of the French Commercial Code and in the French Code of Ethics for Statutory Auditors. Where appropriate, we discuss any risks to our independence and the related safeguard measures with the Audit Committee.

Neuilly-sur-Seine and Paris-La Défense, March 23, 2023

The Statutory Auditors

PricewaterhouseCoopers Audit

Emmanuel Benoist

Audit Mazars

Emmanuel Dooseman Olivier Gatard

## 5.3 Pro forma financial information

### Description of the transfer/disposal of certain business lines and activities to BPCE during the first quarter of 2022

Groupe BPCE's simplification project initiated in the first quarter of 2021, at the same time as Natixis' delisting, mainly provided for the transfer of Insurance and Payments activities to BPCE S.A. and the reorganization of support and IT functions involving the transfer to BPCE of employees and operating resources.

In accordance with the negotiation protocol signed between BPCE S.A. and Natixis on September 22, 2021:

 Natixis contributed, on March 1, 2022 the shares it held in the Insurance and Payments entities to holding companies wholly owned by BPCE and received in exchange shares in these holding companies. At the end of the Extraordinary General Shareholders' Meeting of March 22, 2022, these shares were then distributed to BPCE and to the holders of free Natixis shares whose vesting period had expired and which were still in a lock-up period at the date of distribution.

BPCE also subscribed to a capital increase of  $\leq 1,701$  million to enable Natixis to develop its business lines and comply with regulatory ratios;

On March 1, 2022, Natixis sold its stake in Natixis Immo Exploitation to BPCE. This sale was part of a project to create a shared service center (Workplace "SSC") within BPCE S.A. bringing together all of the real estate-related expertise and including the transfer of employees to BPCE S.A.

## Impact of transfer/disposal transactions on Natixis' consolidated financial statements at December 31, 2022

From an accounting standpoint, the loss of control of the entities of the Insurance and Payments divisions was considered effective in January 2022 after the conditions precedent to the completion of the transactions were lifted and, for the sake of simplicity, the entities concerned were removed from the scope of consolidation on January 1, 2022.

The contribution/distribution transaction for the Insurance and Payments business lines was recorded at actual value in Natixis' consolidated financial statements, involving:

- a reduction in shareholders' equity (share capital and consolidated reserves) of €3,650 million;
- the recognition of a capital gain of €985.3 million representing the difference between the actual value of the entities and their accounting cost price after taking into account the effects related to the compensation of tax losses due to the exit from the Natixis tax consolidation group of the companies concerned. It is presented on the line "Income from discontinued operations" of the consolidated income statement at December 31, 2022.

At the same time as the aforementioned distribution, Natixis carried out a  $\leq$ 1.7 billion capital increase which was fully subscribed by BPCE.

In addition, the sale of NIE to BPCE for a price of  $\xi$ 54.7 million did not generate any significant income (excluding the tax effect).

## Comparative financial information - Construction assumptions

All of the pro forma items presented below are purely illustrative. Due to their nature, they deal with a hypothetical situation and therefore do not represent the actual results of Natixis, but are intended to provide comparable information.

#### Pro forma income statements at December 31, 2022

The pro forma income statement is based on the income statement published at December 31, 2022, restated for the following items:

- the €985.3 million capital gain resulting from the contribution/distribution of the Insurance and Payments business lines;
- the residual contribution of the Payments business line for activities at Natixis S.A.;
- residual expenses of IT teams and support functions that were transferred on March 1, 2022. The first two months of payroll costs for fiscal year 2022 were replaced by invoicing by BPCE for services rendered to Natixis, in the form of contributions to the central institution (recognized as a deduction from NBI) or group service/functions (recognized as operating expenses).



#### Pro forma income statement

	31/12/2022 Reported	Restated items	31/12/2022 Pro forma
(in millions of euros)	(1)	(2)	(1)-(2)
Interest and similar income	4,398		4,398
Interest and similar expenses	(3,090)		(3,090)
Fee and commission income	4,916		4,916
Fee and commission expenses	(1,041)		(1,041)
Net gains or losses on financial instruments at fair value through profit or loss	1,987		1,987
Gains and losses on financial assets at fair value through other comprehensive income	49		49
Net gains or losses resulting from the derecognition of financial instruments at amortized cost	(52)	_	(52)
Net income from Insurance activities	0		0
Income from other activities	93	38	55
Expenses from other activities	(96)		(96)
Net banking income	7,164	38	7,126
Operating expenses	(5,390)	(51)	(5,339)
Depreciation, amortization and provisions for impairment of property, plant and equipment and intangible assets	(266)		(266)
Gross operating income	1,508	(13)	1,521
Cost of risk	(287)		(287)
Net operating income	1,221	(13)	1,234
Share in income of associates	13		13
Gains or losses on other assets	31		31
Change in value of goodwill			
Pre-tax profit	1,265	(13)	1,278
Income tax	(393)	3	(396)
Profit from discontinued operations	985	985	0
Net income/(loss) for the period	1,857	976	881
o/w Group share	1,800	976	824
o/w attributable to non-controlling interests	58		58

## Segment breakdown of the pro forma condensed income statements and reconciliation with the published income statements

				31/12/2022							
(in millions of euros)	Asset & Wealth Management	Corporate & Investment Banking	Corporate Center	Total restated (1)	H20 (2)	Net income on disposal (3)	Total Pro forma (4) = (1)+ (2) + (3)	Residual items from discontinued operations (5)	Total reported (6) = (4) + (5) - (3)		
Net banking income	3,337	3,594	183	7,114	13		7,126	38	7,164		
Expenses	(2,630)	(2,469)	(498)	(5,597)	(8)		(5,605)	(51)	(5,656)		
Gross operating income	706	1,125	(315)	1,516	4		1,521	(13)	1,508		
Cost of risk	5	(252)	(40)	(287)			(287)		(287)		
Net operating income	711	872	(354)	1,229	4		1,234	(13)	1,221		
Associates	0	12	0	13			13		13		
Others	(10)	0	25	15	16		31		31		
Income before tax	701	884	(329)	1,257	21		1,277	(13)	1,265		
Profit from discontinued operations	S		985	985		(985)	0		985		
Net income (Group share)	461	651	680	1,791	18	(985)	824	(9)	1,800		

The "Restated total" column corresponds to a management view excluding the contribution of H2O to the consolidated net income up to its disposal date. The information in this column links to the note on segment information at December 31, 2021 as restated in the 2022 consolidated financial statements (see Note 8.4 Chapter [5] "Consolidated financial statements"), but it is not included in the pro

forma income statement presented in this chapter, which provides an overview of the income statement restated solely for the effects of the transfer of the Insurance and Payments business lines and the sale of the NIE entity. The pro forma income also includes the contribution of H2O to the income for the period.



## 5.4 Statutory Auditors' report on the pro forma financial information for the fiscal year ended December 31, 2022

For the attention of Mrs Stéphanie Paix Chief Executive Officer

Dear Chief Executive Officer,

In our capacity as Statutory Auditors and pursuant to Regulation (EU) No. 2017/1129 supplemented by Delegated Regulation (EU) No. 2019/980, we have prepared this report on the pro forma financial information of Natixis (the **"Company"**) relating to the fiscal year ended December 31, 2022 included in Section 5.3 of the universal registration document (the **"Pro Forma Financial Information**").

This Pro Forma Financial Information has been prepared solely for the purpose of illustrating the effect that the transfer/sale of certain business lines and activities to BPCE may have had on the Company's consolidated income statement for the fiscal year ended December 31, 2022 if the transaction had taken effect on January 1, 2022. By their very nature, they describe a hypothetical situation and are not necessarily representative of the financial position or performance that could have been observed if the transaction or event had occurred at a date prior to its actual or planned occurrence.

This Pro Forma Financial Information was prepared under your responsibility in accordance with the provisions of Regulation (EU) No. 2017/1129 and the ESMA recommendations on pro forma financial information.

It is our responsibility to express a conclusion, based on our work, in the terms required by Appendix 20, Section 3 of Delegated Regulation (EU) No. 2019/980, on the correctness of the preparation of the Pro Forma Financial Information on the basis indicated.

We performed the procedures we considered necessary to comply with the professional code of the Compagnie Nationale des Commissaires aux Comptes (France's National Association of Statutory Auditors) relating to this assignment. These procedures, which do not include an audit or a limited review of the financial information underlying the preparation of the Pro Forma Financial Information, consisted mainly in verifying that the bases on which the Pro Forma Financial Information was prepared are consistent with the source documents as described in the explanatory notes to the Pro Forma Financial Information, in reviewing the audit evidence justifying the pro forma restatements, and in consulting with the Company's management to gather the information and explanations that we deemed necessary.

In our opinion:

- the Pro Forma Financial Information has been properly prepared on the basis indicated;
- this basis is consistent with the accounting methods applied by the Company.

This report is issued solely for the purpose of filing the universal registration document with the AMF and, if applicable, the admission to trading on a regulated market, and/or an offer to the public, of the Company's financial securities in France and in the other countries of the European Union in which the prospectus approved by the AMF, would be notified and may not be used in any other context.

Neuilly-sur-Seine and Paris-La Défense, March 23, 2023

The Statutory Auditors

PricewaterhouseCoopers Audit

Emmanuel Benoist

Mazars

Emmanuel Dooseman Olivier Gatard



## **INDIVIDUAL FINANCIAL STATEMENTS** AT DECEMBER 31, 2022

6.1	Individual financial statements	5
	and notes	392
	Natixis comparative separate balance sheets	9 392
	Natixis comparative income statements	394

6.2 Statutory Auditors' report on the parent company financial statements

424

# 6.1 Individual financial statements and notes

## Natixis comparative separate balance sheets

(in millions of euros)				
See Note No	Fiscal year ended December 31	2022	2021	
	Assets			
4	Cash and balances with central banks, postal cheque accounts	41,331	43,921	
6	Government securities and equivalent	12,095	13,911	
4	Receivables from credit institutions	106,178	123,685	
5	Client transactions	126,085	118,326	
23	o/w institutional operations:	904	904	
6	Bonds and other fixed-income securities	8,424	9,361	
6	Equities and other variable-income securities	34,149	49,498	
7	Investments and other securities held long-term	161	316	
7	Investments in subsidiaries and affiliates	11,260	12,803	
11	Intangible assets	191	114	
11	Property, plant and equipment	72	95	
	Capital subscribed not paid			
7	Treasury shares	10	10	
12	Other assets	28,426	25,835	
12	Accrual accounts	9,318	5,392	
	o/w institutional operations:		7	
	TOTAL ASSETS	377,701	403,268	

See Note No.	Off-balance sheet items - Commitments received	2022	2021
36	Financing commitments	28,345	40,566
	Commitments received from banks	20,659	36,073
	Commitments received from clients	7,686	4,493
36	Guarantee commitments	33,628	20,418
	Commitments received from banks	33,628	20,418
36	Commitments on securities	6,706	6,738
36	Other commitments received	12,268	12,156

#### INDIVIDUAL FINANCIAL STATEMENTS AT DECEMBER 31, 2022 Individual financial statements and notes

See Notes No	Fiscal year ended December 31	2022	2021
	Liabilities		
13	Central banks, postal cheque accounts		
13	Debts due to credit institutions	138,777	178,313
23	o/w institutional operations:	46	46
14	Client transactions	97,772	94,977
23	o/w institutional operations:	994	1,007
15	Debt securities	64,554	54,829
16	Other liabilities	46,539	46,104
16	Accrual accounts	4,717	2,510
23	o/w institutional operations:	38	
17	Provisions for risks and other expenses	2,339	2,076
19	Subordinated debt	5,286	6,443
	Fund for general banking risks		
	Equity excluding fund for general banking risks	17,716	18,015
21	Subscribed capital	5,894	5,053
21	Issue premium	6,508	7,426
21	Reserves	1,728	1,732
20	Regulated provisions and investment subsidies		45
23	o/w institutional operations:		45
21	Retained earnings	2,838	3,204
	Net income/(loss)	748	555
	TOTAL LIABILITIES	377,701	403,268

See Note No.	Off-balance sheet items – Commitments given	2022	2021
36	Financing commitments	96,805	97,864
	Commitments given to banks	22,970	27,953
	Commitments given to clients	73,835	69,911
36	Guarantee commitments	41,658	36,972
	Commitments given to banks	6,991	7,060
	Commitments given to clients	34,667	29,912
36	Commitments on securities	6,767	6,771
36	Other commitments given	13,474	19,015



## Natixis comparative income statements

(in millions of euros)

See Notes No.	Fiscal year ended December 31	2022	2021
24	Interest and similar income	7,952	5,167
24	Interest and similar expenses	(7,473)	(4,067)
25	Income from variable-income securities	624	307
	Fee and commission income	757	801
26	Fee and commission expenses	(464)	(373)
27	Net gains/(losses) on trading book transactions	2,483	1,295
28	Net gains/(losses) on transactions on securities held for sale	(56)	110
	Other banking operating income	930	654
29	Other banking operating expenses	(1,047)	(467)
	Net banking income	3,705	3,426
	Operating expenses	(2,472)	(2,634)
	Payroll costs	(1,297)	(1,434)
	Other administrative expenses	(1,175)	(1,200)
30	Impairment, amortization and impairment of property, plant and equipment and impairment and intangible assets	(47)	(71)
	Gross operating income	1,186	720
31	Cost of risk	(143)	33
	Net operating income	1,043	753
32	Gains/(losses) on fixed assets	66	(114)
	Income before tax	1,109	639
	Non-recurring income		
33	Income taxes	(361)	(84)
20	Provisions/reversal of financing for general banking risks and regulated provisions	0	0
	NET INCOME/(LOSS)	748	555

#### Notes and annexes

Note 1	Sign	lificant events	396
	1.1	Transfer of the Insurance and Payments business lines and the Natixis Immo Exploitation entity to BPCE	396
	1.2	Natixis also transferred some functional employees to BPCE and its subsidiaries	396
	1.3	Consequences of the conflict in Ukraine	396
Note 2		ounting principles and valuation hods	397
	2.1	Advances to banks and customer loans	397
	2.2	Securities portfolio	398
	2.3	Property, plant and equipment and intangible assets	399
	2.4	Debt securities	400
	2.5	Subordinated debt	400
	2.6	Forward financial instruments (futures and options)	400
	2.7	Institutional operations	400
	2.8	Employee benefits	401
	2.9	Employee Retention and Performance plans	401
		Provisions for risks	402
	2.11	Transactions denominated in foreign currencies	402
	2.12	Integration of foreign branches	402
	2.13	Contributions to banking resolution mechanisms	402
	2.14	Non-recurring income	402
	2.15	Corporate income tax	403
Note 3	Post	t-closing events	403
Note 4	Inte	rbank and similar transactions	403
Note 5	Clie	nt transactions	403
Note 6		ds, shares and other fixed-income variable securities	404
Note 7	inve	estments in subsidiaries and affiliates, estments, other long-term investments treasury shares	
Note 8	of th in Fi	rmation concerning the crossing presholds following equity investments rench companies during fiscal r 2022	405 5
Note 9		losures concerning subsidiaries investments	406
Note 10	Trec	ısury shares – Assets	408
Note 11	Fixe	d assets	408
Note 12		rual accounts and other assets sets	409

Note 13	Interbank and similar transactions	409
Note 14	Client transactions	409
Note 15	Debt securities	410
Note 16	Accrual accounts and other liabilities - Liabilities	410
Note 17	Provisions and impairment	410
Note 18	Headcount and social liabilities (excluding Employee Retention and Performance plans)	411
Note 19	Subordinated debt	413
Note 20	Regulated provisions	414
Note 21	Share capital, issue premiums, reserves and retained earnings	414
Note 22	Transactions with subsidiaries and affiliates	415
Note 23	Statement of assets, liabilities and commitments related to the management of public procedures	415
Note 24	Interest and similar income	416
Note 25	Income from variable-income securities	416
Note 26	Commissions	416
Note 27	Trading portfolio	417
Note 28	Gains or losses on investment and similar portfolio transactions	417
Note 29	Other operating banking income and expenses	417
Note 30	Operating expenses	418
Note 31	Cost of risk	418
Note 32	Gains/(losses) on fixed assets	419
Note 33	Income taxes	419
Note 34	Geographical information	420
Note 35	Off-balance sheet - Forward financial instruments	420
Note 36	Off-balance sheet items - Commitments	421
Note 37	Foreign exchange transactions, currency loans and borrowings	422
Note 38	Jobs, resources by maturity	422
Note 39	Establishments and operations in non-cooperative states or territories within the meaning of Article 238-0A of the French General Tax Code	423

## Note 1 Significant events

### 1.1 Transfer of the Insurance and Payments business lines and the Natixis Immo Exploitation entity to BPCE

The transfer of the Insurance and Payments business lines was carried out as follows:

- contribution in kind, on March 1, 2022, respectively, of 100% of the shares of the Payments subsidiaries (i.e. NPS, Partecis and NPH) and 100% of the shares of Natixis Assurances to two holding companies wholly owned by BPCE, these contributions being remunerated by the issue of new shares in the two holding companies;
- ii. the distribution, on March 23, 2022, by Natixis to its shareholders of shares in Holding Assurance and Holding Paiements received as consideration, respectively, for the Insurance contribution and the Payment contribution; and
- iii. the acquisition by BPCE of all the shares of Holding Assurances and Holding Paiements received by the beneficiaries of free shares as a result of the exercise of the sales agreements provided for in the liquidity contracts.

At the end of the transaction, BPCE directly held all of the share capital and voting rights of Holding Assurance, renamed Assurance du Groupe BPCE, and Holding Paiements, renamed BPCE Payments.

At the same time as the aforementioned distribution, Natixis also carried out a capital increase which was fully subscribed by BPCE for approximately  $\leq 1.7$  billion.

The contributions made by Natixis to the holding companies were made at net carrying amount, as these were transactions under common control.

The free allocation to BPCE, pursuant to Article 115-2 of the French General Tax Code, of the shares received as consideration for the contributions resulted in:

- on the asset side, by the cancellation of the shares allocated for their carrying amount (in line with the treatment used for the contributions). These securities were derecognized as of the date of transfer of ownership, i.e. March 23, 2022;
- on the liabilities side, by a reduction in shareholders' equity on the "share premium" item in the amount of €1,782 million.

The transfer operation has no impact on the net income as at December 31, 2022.

The ongoing restructuring of the Payments division, initiated in 2021 to be completed on January 31, 2022, was a prerequisite for the transfer of the division to BPCE.

These transactions, and in particular the capital increases carried out in January 2022, were therefore taken into account to determine the amount of impairments to be made on NPH shares in the parent company financial statements at December 31, 2021.

The impairments amounted to -€84.8 million on the basis of a valuation of €220 million corresponding to that used in the contribution projects.

As part of this reorganization of the Payments division, it is also worth noting the recognition of an impairment in the accounts of -€92.8 million on Natixis Marco shares at December 31, 2021. The latter is linked to the cascading provisioning of Dalenys shares initially held by Natixis Belgique Investissement, itself a subsidiary of Natixis Marco, which were sold in 2021 to NPH for a price of €60 million.

In addition, Natixis sold all of the shares of Natixis Immo Exploitation (NIE) to BPCE. This transfer is part of a project to create a shared services center (Workplace "SSC") within BPCE S.A. bringing together all of the real estate-related expertise. All NIE shares were sold on March 1, 2022, followed by the transfer of the Workplace headcount.

Net income from the disposal of NIE amounted to -€20.9 million at December 31, 2022.

# 1.2 Natixis also transferred some functional employees to BPCE and its subsidiaries

Around 1,100 employees working in Natixis support functions were transferred to BPCE on March 1, 2022.

On February 15, 2022, a memorandum of understanding was signed between Natixis and BPCE and certain of its subsidiaries providing that the entities receiving these employees would assume the social obligations related to the transfer of the employees concerned, in return for payment by Natixis of the actuarial liability relating to these commitments. At the same time, the provisions made in its financial statements for these commitments were reversed, as Natixis no longer has a legal obligation to these employees. Thus, the transfer had no effect on Natixis' consolidated net income at December 31, 2022.

## 1.3 Consequences of the conflict in Ukraine

Since February 24, 2022, the 2022 fiscal year has been marked by the conflict in Ukraine. In a concerted manner, the European Union, the United States and many other states have adopted a series of unprecedented sanctions, including the freezing of the Russian Central Bank's foreign assets, the exclusion of certain Russian banks from SWIFT, the freezing of assets of many natural persons and companies, with many Western groups announcing their withdrawal from the Russian Federation. Retaliatory economic measures and sanctions have been implemented by the Russian Federation.

In this context, Groupe BPCE declared on April 13, 2022 that it had ceased all new financing activities in Russia.

This conflict is having repercussions on the Russian economy, Western economies and more generally on the global economy, with in particular significant impacts on energy and commodity prices but also a humanitarian impact due to food security risks for certain countries.

The main impacts of this conflict on the parent company financial statements at December 31, 2022 concern exposures with Russian and Ukrainian counterparties.

Loans in foreign currencies (dollars and euros) granted to Russian clients on the assets side of Natixis Moscow's balance sheet were transferred to Natixis between February 28 and March 3, 2022. Regarding the Russian counterparties, some of them were classified as non-performing for a gross exposure of eq. €145.9 million provisioned for eq. €38.5 million.

Gross collateral exposures of other Russian counterparties, classified as performing, amounted to eq.  $\notin$ 748.8 million as of December 31, 2022.

## Note 2 Accounting principles and valuation methods

Natixis' individual financial statements are prepared and presented in accordance with Regulation No. 2014-07 (amended) of the Autorité des Normes Comptables (ANC – French Accounting Standards Authority) dated November 26, 2014 relating to the financial statements of companies in the banking sector and Regulation No. 2014-03 (amended) relating to the French General Accounting Plan (PCG – Plan comptable général).

Financial statements for foreign branches, prepared in accordance with local rules, are restated in accordance with generally accepted accounting principles in France for the preparation of individual financial statements.

The financial statements for the fiscal year are presented in identical format to those for the previous fiscal year. Generally accepted accounting principles have been applied in compliance with the principle of prudence based on the following principles:

- going concern;
- consistency of accounting methods from year to year;
- independence of fiscal years.

## 2.1 Advances to banks and customer loans

Advances to banks cover all receivables other than those represented by a security, held in connection with banking transactions with credit institutions, including subordinated loans and reverse repo stock and securities. They are broken down between demand loans and deposits and term loans and time deposits.

Customer loans comprise loans to economic operators other than banks, with the exceptions of those represented by a security, and reverse repo stock and securities. They are broken down by type of loan (current accounts overdrawn, commercial loans, cash loans, equipment loans, export credit, subordinated loans, etc.).

Accrued interest is credited to the corresponding receivables item on the income statement.

Fees earned on the granting or acquisition of loans, as well as marginal transaction costs, are recognized using the effective interest rate actuarial method over the effective life of the loan. Recognition is shown as net interest income in net banking income (NBI). Fees and transaction costs to be recognized are included in the relevant outstanding loans.

Loans that have been granted on an irrevocable basis, but have not yet given rise to any transfer of funds, are included in off-balance sheet items under "Financing commitments given".

Performing and non-performing loans are identified separately.

Loans for which there is an identified credit risk, regardless of any guarantees, which makes it probable that Natixis will be unable to recover all or part of the amount owed by the counterparty under the terms and conditions of the loan agreement, are considered to be non-performing. In particular, loans that include payments over three months overdue are classified as non-performing loans.

A credit risk is recognized when a default event has been identified for these receivables, as defined in Article 178 of Regulation (EU) No. 575/2013 taking into account the EBA guidelines of September 28, 2016 and the provisions of Regulation (EU) No. 2018/1845 of the European Central Bank relating to the threshold for assessing the importance of arrears on credit obligations. The latter have specified the applicable thresholds for delinquencies with the introduction of a relative threshold and an absolute threshold, to be applied to payment arrears to identify default situations as well as the criteria for reverting to performing loans.

Loans accelerated by the lender and loans classified among non-performing loans for more than one year for which a write-off is planned are deemed to be irrecoverable.

The reversal of the effect of discounting on impairments of non-performing loans associated with the passage of time is recognized under "Interest and similar income" on the income statement.

## Specific case of loans restructured due to the financial situation of the debtor

Restructured loans correspond to loans with modified terms under which Natixis grants a concession to borrowers facing or likely to face financial difficulties. They are a combination of a concession granted by Natixis and financial difficulties experienced by the borrower.

The modified terms of restructured loans must put the borrower in a more favorable situation (e.g. suspension of interest or principal payment, extension of term, etc.) and are confirmed by the use of amendments that modify the terms of an existing contract or by the full or partial refinancing of an existing loan.

Financial difficulties are determined by observing a number of criteria such as amounts past due for more than 30 days or an at-risk rating. The restructuring of a loan does not necessarily result in the counterparty being classified in the Basel default category, as the financial difficulty is addressed before the counterparty is downgraded into the Basel default category.

#### Specific impairments and provisions

Where there is a risk of partial or total non-recovery of loans or of borrowers breaching their covenants, impairment charges (for non-performing loans) or provisions (for off-balance sheet commitments) corresponding to the amount of the probable loss are recognized on the income statement under "Cost of risk". These impairments and provisions are assessed quarterly on a case-by-case basis taking into account an analysis of the risk and available collateral.

Interest corresponding to the remuneration of impaired loans and receivables or to the reversal of the effect of discounting is recognized as interest income.

Impairment losses are calculated as the difference between the gross carrying amount of the receivable and the amounts thought to be recoverable (including flows from the realization of guarantees), discounted at the original effective interest rate for fixed-rate receivables or at the last effective interest rate determined according to the contractual terms for variable-rate receivables.

Impairments on non-performing loans covering risks carried on the asset side of the balance sheet are deduced from the assets in question.

Probable losses stemming from off-balance sheet commitments are recognized as provisions on the liability side of the balance sheet.



#### Provisions for non-specific credit risk

Financial assets that have not been assigned their own specific credit risk are included in groups of assets with similar risk characteristics. The composition of these portfolios of similar assets is based on two criteria: geographical risk and sector risk.

Portfolios are reviewed quarterly and, where appropriate, loans in sectors or countries where economic circumstances suggest problems may arise are included in the base for performing loans provisions.

Each group of assets is assessed for objective evidence of impairment based on observable data indicating a likely decrease in the estimated recoverable cash flows for that group of assets. A collective impairment in the balance sheet liabilities is taken against any group of assets showing objective evidence of impairment. Assets belonging to that group, which are subsequently specifically identified as impaired (specific risk), are removed from the collective impairment calculation base.

Provisions for geographic risk are primarily based on each country's internal rating, incorporating different parameters and indicators (political situation, performance of the economy and economic outlook, banking system situation, etc.). Calculation of the impairment loss is based on a correlation table between the internal rating and provisioning rate, with a revision to the rate allocated to a provisioning scale possible.

Provisions for sector risk are based on combinations of indexes specific to each sector (sector growth, cash held by businesses in the sector, cost of commodities, etc.). The method for calculating the impairment loss is the "expected loss" method calculated at maturity.

Loans on the watch list, for which a Basel default has been identified, are impaired collectively by sector unless they are already subject to specific impairments.

Provisions for sector and country risk are shown under liabilities in the balance sheet.

#### 2.2 Securities portfolio

Securities are, in accordance with Book II – Title 3 "Accounting treatment of securities transactions" of Regulation No. 2014-07 of the ANC, classified according to:

- their type: government securities (treasury bills and similar securities), bonds and other fixed-income securities (negotiable debt securities and interbank market instruments), shares and other variable income securities;
- the economic purpose for which they are held, into one of the following categories: held for trading, held for sale, held for investment, other long-term securities, investments in associates and investments in subsidiaries and affiliates.

The buying and selling of securities are recorded in the balance sheet at the settlement-delivery date.

In the event of a securities lending transaction, the securities loaned cease to appear on the balance sheet and a receivable representing the carrying amount of the securities loaned is recognized as an asset.

In the case of a securities borrowing transaction, the borrowed securities are recorded in the trading securities category with a matching liability corresponding to the securities debt to the lender for an amount equal to the market price of the securities borrowed on the date of borrowing. Borrowed securities (including borrowed securities that have been loaned out) are presented in the balance sheet as a deduction from the debt representing the value of the borrowed securities.

The applicable classification and measurement rules are as follows:

securities held for trading: securities that are originally bought or sold with the intention of reselling or repurchasing them in the short term, and securities held as part of a market-making operation. Securities bought or sold for the purposes of the specialized management of a trading portfolio are also classed as securities held for trading. In order to be eligible for this category, the securities must be tradable on an active market as of the date of their initial recognition and their market prices must be accessible, representing actual transactions regularly occurring in the market under normal trading conditions.

On acquisition, securities held for trading are recognized at the price paid including any accrued interest. Transaction costs are recognized in expenses.

At each balance sheet date, they are measured at market value and the grand total of any valuation difference is recognized on the income statement under the heading "Balance of transactions on securities held for trading";

 <u>securities held for sale</u>: securities which are not classified in any other category are considered as securities held for sale.

They are reported on the balance sheet at their purchase price, excluding acquisition costs. Any difference between the purchase price (excluding accrued coupons) and the redemption price is recognized in income pro rata to the remaining life of the securities.

They are valued at year-end at their lowest carrying amount or market value. Unrealized losses give rise to the recognition of an impairment loss, whose calculation factors in gains from any hedging transactions conducted. Unrealized gains are not recognized;

 <u>securities held for investment</u>: securities held for investment are dated fixed-income securities acquired with the stated intention of holding them to maturity and for which Natixis has the ability to hold them through to maturity.

They are reported on the balance sheet at their purchase price, excluding acquisition costs. Any difference between the purchase price and the redemption price is recorded in income pro rata to the remaining life of the securities.

In line with regulatory requirements, unrealized losses are not subject to impairment, unless there is a strong likelihood that the instruments will be sold before maturity due to unforeseen circumstances or if there is a risk of default by the issuer of these instruments. Unrealized gains are not recognized;

#### equity investments, investments in subsidiaries and affiliates and other long-term investments:

other long-term investments: investments made by Natixis in the form of securities, with the intention of forging lasting professional relationships and creating a special relationship with the issuing company, but without any influence over the management of the corporate entities in which investments were made due to the low percentage of voting rights held.

They are recognized at their acquisition date at the purchase price excluding acquisition costs.

They are included in the balance sheet at their lowest historical cost or value in use. Unrealized losses are subject to a provision for impairment,

 <u>equity investments</u>: investments in the form of securities that are deemed useful to Natixis' business if held for the long term.

They are recognized at their acquisition date at the purchase price excluding acquisition costs.

These securities are valued individually at their lowest value in use at the reporting date or their acquisition cost. Unrealized losses are subject to a provision for impairment,

investments in subsidiaries and affiliates: shares and other variable-income securities in related corporate entities over which Natixis exercises exclusive control, i.e. corporate entities likely to be fully consolidated in Natixis' consolidation scope.

They are recognized at their acquisition date at the purchase price excluding acquisition costs.

These securities are valued individually at their lowest value in use at the reporting date or their acquisition cost. Unrealized losses are subject to a provision for impairment.

The measurement approaches used to determine value in use are the following, as appropriate:

- the net asset method (restated or not);
- the peer comparison method;
- the discounted future cash flows (DCF) method;
- the stock market price; or
- a combination of these methods.

The DCF method is based on the establishment of business plans prepared by the management of the subsidiaries in question and approved by Natixis Senior Management. The discount rate on future cash flows is the result of:

- an average rate of return on an investment deemed to be risk-free;
- an average credit spread on the market in which the subsidiary is listed;
- an average beta as reflected in a sample of equivalent companies.
- Treasury shares: Natixis may hold treasury shares to regulate its share price under a liquidity agreement. These shares are recognized as securities held for trading and follow the same rules as other securities in this category. Moreover, treasury shares acquired through arbitraging on stock market indices are recognized as securities held for trading. Following the delisting, Natixis no longer carries out this type of transaction.

Treasury shares held for distribution to employees are classified as held for sale and follow the corresponding rules.

## Income, value adjustments and proceeds on disposal of securities portfolios are recognized as follows:

- income from variable-income securities is recognized as and when received or when the payment has been subject to a resolution at a General Shareholders' Meeting;
- income from fixed-income securities is recognized based on the accrual method;
- value adjustments and proceeds from the disposal of securities are recognized under different headings depending on which portfolio they belong to:

- under net banking income for securities held for trading and securities held for sale,
- under cost of risk for fixed-income securities in the portfolio of securities held for sale or for investment when adjustments in value relate to counterparty risk exposure,
- under net gains/(losses) on fixed assets:
- for adjustments in the value of securities held for investment (excluding impairment for risk exposure to a counterparty) when there is a high probability of disposal of such securities held for investment due to unforeseen circumstances and for all proceeds from the disposal of said securities,
- for investments in associates, subsidiaries and affiliates and other long-term securities.

Reclassifications from the "securities held for trading" to the "securities held for sale" and "securities held for investment" categories and from "securities held for sale" to "securities held for investment" are permitted in exceptional market circumstances requiring a change in strategy or when the securities in question have ceased to be tradable on an active market since their acquisition.

The regulation allows banks to sell all or part of the securities reclassified as "held for investment" if the following two conditions are met:

- the transfer was motivated by exceptional circumstances;
- the market for these securities has become active again.

Natixis has carried out no such transfers in its separate financial statements.

## 2.3 Property, plant and equipment and intangible assets

Fixed assets are recognized at acquisition cost plus directly attributable transaction costs and borrowing costs accrued during any phase of construction or installation before they come into service.

Internally-generated software is carried on the asset side of the balance sheet at its direct development cost, including outsourcing expenses and personnel costs directly attributable to its production and preparation where they meet the criteria for capitalization.

After acquisition, fixed assets are carried at cost less any cumulative impairment, amortization and impairment losses.

As soon as they are in a condition to be used by Natixis in the manner in which they are intended, fixed assets are depreciated or amortized over their estimated useful lives on a straight-line or declining balance basis when this better reflects the economic amortization/depreciation. The residual value of the asset is deducted from its depreciable or amortizable amount when it can be measured reliably.

In line with applicable accounting principles, a specific depreciation schedule is defined for each significant component of an item of property, plant and equipment which has a different useful life or is expected to consume future economic benefits differently from the item as a whole. For buildings comprising business and investment property, the following components and depreciation periods are applied:

Iand:	non-depreciable
non-destructible facades:	non-depreciable
• facades, roofs and waterproofing:	20 to 40 years
foundations and framework:	30 to 60 years
external rendering:	10 to 20 years
equipment and installations:	10 to 20 years
internal fixtures and fittings:	8 to 15 years

Other items of property, plant and equipment are depreciated over their estimated useful lives, generally between five to ten years.

Purchased software is amortized on a straight-line basis over its estimated useful life, which in most cases is less than five years. Internally-generated software is amortized over its estimated useful life, which cannot exceed 15 years.

When the fixed assets relate to a leased building, their depreciation period is made consistent with that of the leases. In particular, when Natixis decides not to renew a lease (for example under a so-called 3-6-9 lease), the period of depreciation of the fixed assets relating to the lease (e.g.: fixed fixtures and fittings) is capped at the residual term of the lease.

Depreciation/amortization periods must be reviewed annually and, where applicable, the impact of any change in estimate is recognized prospectively, in the income statement, from the date of the change.

#### 2.4 Debt securities

This line item comprises debt attributable to freely tradable securities held for sale issued by Natixis in France or in foreign countries, with the exception of subordinated instruments recognized as subordinated debt.

This line item notably includes medium-term notes, interbank market instruments, negotiable debt securities and bonds and other fixed-income securities.

Accrued interest payable relating to these issues is disclosed separately as a related payable, with an offsetting entry in the income statement.

Issue or redemption premiums on bond issues are amortized over the life of the issues in question and the related expense is recognized under the heading "interest and similar expenses" on the income statement.

### 2.5 Subordinated debt

This item covers perpetual and dated subordinated notes, which in the event of liquidation can only be redeemed after all other creditors' claims have been met. Accrued interest is credited to the corresponding receivables item on the income statement.

Where perpetual subordinated notes are treated as equivalent to amortizable securities, each periodic payment is broken down into the repayment of principal, which is deducted from the nominal amount, and interest, which is charged to the income statement under "Interest and similar expenses".

## 2.6 Forward financial instruments (futures and options)

The notional amount of these instruments is recorded off the balance sheet for internal monitoring and regulatory purposes, but is not included in the published statement of off-balance sheet items. Details for these instruments are provided in the notes.

The accounting principles applied depend on the instrument involved and the purpose of the transaction (hedging or for trading purposes).

#### Interest rate and currency trading

These transactions are carried out for four purposes:

- micro-hedging (specific hedge);
- macro-hedging (global balance sheet management);
- speculative position-taking;
- specialized management of a trading portfolio.

Gains or losses on specific hedges are recognized in the income statement on a symmetrical basis with the income and expenses of the position or transaction being hedged.

Expenses and income arising from forward financial instruments used to hedge and manage Natixis' overall interest rate risk are recognized on a prorata basis. Unrealized gains and losses are not recognized.

The accounting treatment of speculative positions is identical for interest flows. Contracts are marked to market value at each reporting date and any unrealized losses are recognized in income as provisions.

Each instrument in the final category is marked to market on an individual basis. Changes in value during the period are recognized immediately on the income statement. Valuations are adjusted for counterparty risk, the position financing cost and the discounted present value of future contractual management costs.

#### Forward foreign exchange contracts

Outright foreign currency futures or transactions hedging other foreign currency futures are measured based on the forward foreign exchange rate remaining to run on the currency in question. Differences in interest rates or premiums and discounts associated with hedged foreign currency futures are recognized in stages as interest expense or income over the effective term of the transaction.

#### Options (interest rate, currency and equity) and futures

The notional amount of the underlying instrument of each option or futures contract is recognized with a distinction being made between hedging and trading contracts.

For hedging transactions, income and expenses are recognized in income on a symmetrical basis with the income and expenses of the hedged items.

For non-hedging activities, positions in a class of option or forward contract are marked to market at the reporting dates. Changes in market value are recognized directly in the income statement. However, for instruments traded on over-the-counter markets, gains or losses are recognized on the income statement only upon settlement of these transactions, without effect on the potential setting aside of provisions for the net risk incurred over the life of the instrument.

#### 2.7 Institutional operations

#### Until December 31, 2022

In accordance with Article 41 of the Amending Finance law for 1997 (No. 97-1239 of December 29, 1997), amended by Article 121 of the Amending Finance law for 2008 (No. 2008-1443 of December 30, 2008), Article 5 of the Amended Finance law for 2014 (No. 2014-1655 of December 29, 2014) and the agreement signed with the French State on December 24, 2019, Natixis manages certain public procedures on behalf of the French State, mainly consisting of loans and grants to foreign States conferred within the framework of Public Development Aid, non-concessional loans to foreign States, grants to the French "Fund for Private Sector Aid and Studies" and the stabilization of interest rates for export credits guaranteed by the State. The related transactions, some of which may be guaranteed by the State, are recognized separately in the financial statements. The State and other related creditors have a specific right over the Natixis assets and liabilities allocated to these public procedures. The bank's assets and liabilities relative to these operations are identified on the balance sheet under each of the headings concerned with these operations.

#### As at January 1, 2023

In accordance with Article 151 of the Finance Act for 2023 of December 30, 2022, and published in the Official Journal on December 31, 2022, these activities carried out by Natixis, as an agent of the French State, were transferred to Bpifrance Assurance Export on January 1, 2023.

However, forward financial instruments entered into before December 31, 2022 by Natixis in its own name and on behalf of the French State to hedge the latter's interest rate risk (resulting from the interest rate stabilization procedure for export credits) are not transferred. Natixis remains responsible for managing these contracts until the end of the last contract on September 29, 2036.

#### 2.8 Employee benefits

Employee benefits are recognized in "Payroll costs".

They fall into four categories:

**"Short-term benefits"** including salaries, social security contributions, annual leave, employee profit-sharing, incentive plans, top-up contributions and variable compensation payable in the 12 months after they are attributed, are expensed in the period in which the corresponding services were rendered.

**"Termination benefits"** are granted to employees upon the termination of their employment and prior to retirement. A provision is accrued for these benefits.

**"Post-employment benefits"** such as pensions, other supplementary retirement benefits applicable to the banking industry, end-of-career awards and other contractual benefits payable to retirees. Natixis distinguishes between two types of post-employment benefits:

- defined-contribution plans, which mainly consist of the social security basic pension scheme and the supplementary schemes AGIRC and ARRCO, under which an entity has no obligation to pay a specified benefit amount. Contributions paid under defined-contribution plans are expensed in the corresponding period;
- defined-benefit plans under which Natixis has a legal or constructive obligation to pay a specified benefit amount are valued and funded.

A provision is set aside for defined-benefit plans based on an actuarial assessment of the benefit obligation using the projected unit credit method. This method draws on demographic and financial assumptions. The value of plan assets is deducted from the actuarial debt. This valuation is carried out on a regular basis by independent actuaries.

Actuarial assumptions are reviewed annually. Differences resulting from changes in actuarial assumptions and experience adjustments (impact of differences between actuarial assumptions and actual experience) give rise to actuarial gains and losses.

In accordance with Recommendation No. 2013-02 of the ANC on rules for measuring and recognizing retirement and similar commitments, dated November 7, 2013 (which allowed the partial adoption of revised IAS 19 as adopted by the European Union in June 2012), Natixis chose to maintain the corridor method approach in the individual financial statements.

Under this method, Natixis does not recognize the portion of net cumulative actuarial gains and losses that is lower than the greater of (i) 10% of the present value of the defined-benefit obligation and (ii) 10% of the fair value of any plan assets at the end of the

previous reporting period. The portion of actuarial gains and losses outside the 10% corridor is therefore recognized over the average remaining working lives of the employees participating in the relevant plan.

In the event of changes to an existing plan or the implementation of a new plan, past service cost is recognized in income over the period until the benefits become vested.

Insurance contracts taken up with a party related to Natixis and intended to finance all or part of Natixis' defined-benefit plan commitments are recorded in the asset side of the balance sheet as "Other assets".

The amount recognized as a provision in the balance sheet represents the present value of the obligation under defined-benefit plans at the closing date:

- minus any past service cost not yet recognized in income;
- plus or minus any unrecognized actuarial gains or losses in accordance with the corridor principle arising from:
  - experience adjustments linked to demographic variables,
  - changes in actuarial assumptions,
  - change in discount rate,
  - differences between expected returns on plan assets and reimbursement rights and their actual returns;
- minus the market value of plan assets at the closing date.

The annual payroll costs recognized in respect of defined-benefit plans consist of:

- rights vesting for beneficiaries over the period;
- the financial cost corresponding to unwinding the discount on the commitment;
- the expected return on plan assets;
- the amortization of actuarial gains and losses and past service costs;
- the effects of plan curtailments and settlements.

"Other long-term benefits", including long-service awards and deferred compensation paid in cash and in cash indexed to a valuation formula that does not represent fair value (see Note 2.9), as part of the Employee Retention and Performance Plans. Other long-term benefits are measured using an actuarial method identical to that used for defined post-employment benefits, with the exception of actuarial gains and losses for which the corridor method does not apply and the cost of past services that are recognized directly as expenses.

The estimated amount of the expense related to cash-settled variable compensation, subject to the employee's continued service in accordance with the Employee Retention and Performance Plans, is recognized over the vesting period.

### 2.9 Employee Retention and Performance plans

Natixis allocates plans to certain categories of its employees. These plans are settled in two ways: in shares or in cash indexed to the share price or to a valuation formula.

All of these plans are contingent on satisfying service and/or performance requirements.

## Cash-settled employee deferred variable compensation plan indexed to the value of the Natixis share

Cash-settled plans indexed to the share price give rise to the recognition of a payroll expense that is measured taking account of changes to the fair value of the share price on the balance sheet date and the likelihood of satisfying performance and/or service requirements. Where a service requirement exists, the calculated expense is recognized on a straight-line basis over the vesting period. When no service requirement exists, the expense is recognized immediately as a debt. The latter is then remeasured at each closing date taking into account the performance condition and any changes in the value of underlying shares.

Changes to the terms and conditions of a cash-settled employee deferred variable compensation plan indexed to the value of the Natixis share which would lead to the latter being reclassified as an employee deferred variable compensation plan settled in shares would trigger, when the plan stipulates the allocation of existing shares, the derecognition of the debt recorded for the initial plan indexed to the value of the Natixis share and the recognition of a liability as a provision for the new employee deferred variable compensation plan settled in shares. The difference between the recognition of the new plan and the derecognition of the preexisting debt is taken directly to profit and loss. When the plan provides for the allocation of new shares, only the derecognition of the debt recorded for the initial plan indexed to the value of the Natixis share is taken to profit and loss.

#### Deferred variable compensation plan settled in cash indexed to a valuation formula not representative of the fair value of the Natixis share

Following the delisting of the Natixis share on July 21, 2021, the Employee Retention and Performance Plans payable in indexed cash (for their components not yet vested) were modified: their payment is now indexed according to a formula based on the price of the simplified tender offer for Natixis shares ( $\notin$ 4) and the change in Groupe BPCE's net income (Group share). As these plans are not representative of the fair value of the share, they are equivalent to "Other long-term benefits". The principles are similar to those provided for cash-settled plans indexed to share value.

### 2.10 Provisions for risks

A provision for risks is a liability of uncertain timing or amount. A liability is a present obligation arising from past events, the settlement of which is expected to result in an outflow of resources embodying economic benefits that can be reliably measured.

The amount recognized as a provision should be the best estimate of the expenditure required to settle the present obligation at the closing date. This amount is discounted when the effect of discounting is material. Provisions are reviewed at each closing date and adjusted if necessary. Provisions recognized on the balance sheet, other than provisions to cover employee benefits and sector and country risks, mainly concern provisions for restructuring, provisions for disputes, procedures, fines and penalties and provisions for other risks.

Natixis is audited for prior years. The points proposed for correction about which Natixis disagrees are contested in a reasoned manner and, in application of the above, a provision is recorded for the estimated risk.

## 2.11 Transactions denominated in foreign currencies

Off-balance sheet receivables, debts and commitments denominated in foreign currencies are converted to euros at the going exchange rate at the balance sheet date through the revaluation of foreign exchange positions. The difference between amounts resulting from the valuation of euro-denominated foreign exchange positions and amounts reported in equivalent euro-denominated foreign exchange positions is recorded in the income statement.

However, exchange differences relating to institutional operations are recognized under accrual accounts.

### 2.12 Integration of foreign branches

The financial statements of foreign branches, prepared in accordance with local rules, are restated in accordance with generally accepted accounting principles in France, translated into euros when the functional currency is not the euro and included in Natixis' financial statements after the elimination of intra-group transactions.

Items from the balance sheet and income statement are translated at the end of the reporting period.

The difference arising from the translation of foreign branches' capital allocations are recorded in the accrual accounts.

## 2.13 Contributions to banking resolution mechanisms

The procedure for setting up the deposit and resolution guarantee fund was changed by a French Ministerial Order dated October 27, 2015. Contributions under the deposit guarantee and resolution fund may be paid in the form of shareholder or association certificates and cash guarantee deposits that are recognized as assets on the balance sheet and contributions (non-refundable contributions in the event of voluntary withdrawal of approval) recognized in profit or loss.

Directive No. 2014/59/EU (BRRD – Bank Recovery and Resolution Directive) which establishes the framework for the recovery and resolution of banks and investment firms and Regulation (EU) No. 806/2014 (SRM Regulation) established the introduction of a resolution fund as of 2015. In 2016, this fund became a Single Resolution Fund (SRF) between the member States participating in the Single Supervisory Mechanism (SSM). The SRF is a resolution financing mechanism available to the resolution authority (Single Resolution Board). The latter may use this fund when implementing resolution procedures.

In accordance with Delegated Regulation No. 2015/63 and Implementing Regulation No. 2015/81 supplementing the BRRD Directive on ex ante contributions to financing mechanisms for resolution, the Single Resolution Board set the level of contributions to the Single Resolution Fund for 2022. The contributions paid to the fund may be made in the form of cash guarantee deposits which are recorded as assets on the balance sheet (up to a maximum of 15% of the contributions called up) and contributions recognized in the income statement.

### 2.14 Non-recurring income

Non-recurring income and expense items are determined based on their amount, their unusual nature with respect to current operations, and the likelihood of the events in question repeating.

#### 2.15 Corporate income tax

Due to additional contributions, the corporate tax rate used to calculate the expense payable for the fiscal year was 25.83% for France. Applicable local corporate tax rates were used for foreign branches.

## Note 3 Post-closing events

No subsequent event occurred.

## Note 4 Interbank and similar transactions

(in millions of euros)	2022	2021
Cash, postal cheque accounts and central banks	41,331	43,921
Receivables from credit institutions*	106,178	123,685
Sight	5,020	4,929
Term deposits	101,158	118,756
Interbank and similar transactions	147,509	167,606
* o/w subordinated loans	0	0
o/w reverse repurchase agreements	27,452	34,592
o/w accrued interest	244	34

Non-performing loans amounted to €30 million at December 31, 2022, compared with €24 million as at December 31, 2021. At December 31, 2022, as at December 31, 2021, Natixis had no irrecoverable loans due from credit institutions.

As at December 31, 2021, provisions for non-performing loans amounted to - $\pounds$ 24 million.

The change in interbank transactions from 2021 onwards includes the setting up of term loans and borrowings with Groupe BPCE amounting to €47 billion as of December 31, 2022 (€54.2 billion as of December 31, 2021) in order to meet the requirements of the Net Stable Funding Ratio (NSFR), which became mandatory as of June 30, 2021. These Money Market transactions are entered into with separate exercise notice periods between lending transactions and borrowing transactions in order to enable Natixis to comply with a minimum ratio of 100%.

## Note 5 Client transactions

(in millions of euros)	2022	2021
Current accounts overdrawn	2,450	1,925
Commercial loans	769	526
Other customer loans	122,866	115,875
Cash and consumer credit	38,405	35,742
Equipment loans	5,535	6,192
Export credit	2,449	2,427
Home loans	2	2
Reverse repurchase agreements	57,574	50,703
Subordinated loans	17	1,234
Other loans	18,884	19,575
Client transactions	126,085	118,326
o/w accrued interest	401	124

The amount of perpetual subordinated loans totaled  $\in$ 17 million as at December 31, 2022 versus  $\in$ 812 million as at December 31, 2021.

Restructured loans as defined in Note 1 amounted to  $\leq$ 1,276 million in performing loans, before impairment, as at December 31, 2022 versus  $\leq$ 518 million as at December 31, 2021. The amount after impairment amounted to  $\leq$ 1,202 million at December 31, 2022 versus  $\leq$ 509 million as at December 31, 2021.

Restructured loans as defined in Note 1 recorded as non-performing or irrecoverable loans amounted to €1,016 million before impairment at December 31, 2022 versus €1,809 million as at December 31, 2021. The amount after impairment amounted to €586 million at December 31, 2022 versus €1,404 million as at December 31, 2021.

Non-performing loans amounted to  $\leq 2,504$  million at December 31, 2022 versus  $\leq 3,382$  million as at December 31, 2021 (of which  $\leq 135$  million at December 31, 2022 relating to irrecoverable loans versus  $\leq 181$  million as at December 31, 2021).

Provisions for non-performing loans totaled - $\in$ 1,131 million at December 31, 2022 versus - $\in$ 1,375 million as at December 31, 2021 (of which - $\notin$ 123 million at December 31, 2022 versus - $\notin$ 168 million as at December 31, 2021 relating to provisions for irrecoverable loans).

At December 31, 2022, there were no receivables eligible for refinancing from the Banque de France or the European Central Bank as at December 31, 2021.

# **Note 6** Bonds, shares and other fixed-income and variable securities

		202	2			202	21	
(in millions of euros)	Securities held for trading	Securities held for sale	Securities held for investment	Total	Securities held for trading	Securities held for sale	Securities held for investment	Total
Government securities and equivalent <sup>(b)</sup>								
Gross value (a)	7,978	3,152	1,025	12,155	8,327	5,126	457	13,910
Premiums/discounts	0	(74)	(4)	(78)	0	(26)	0	(26)
Accrued interest	2	14	2	18	2	25	0	27
Impairment	0	0	0	0	0	0	0	0
Net carrying amount	7,980	3,092	1,023	12,095	8,329	5,125	457	13,911
Bonds and other fixed-income securities <sup>(b) (c)</sup>								
Gross value <sup>(a)</sup>	2,762	5,456	265	8,483	3,609	5,512	236	9,357
Premiums/discounts	0	(42)	0	(42)	0	2	0	2
Accrued interest	0	22	1	23	0	16	0	16
Impairment	0	(40)	0	(40)	0	(14)	0	(14)
Net carrying amount	2,762	5,396	266	8,424	3,609	5,516	236	9,361
Equities and other variable-income securities (b) (d)								
Gross value	33,325	861	0	34,186	48,020	1,478	0	49,498
Accrued interest	0	0	0	0	0	0	0	0
Impairment	0	(37)	0	(37)	0	0	0	0
Net carrying amount	33,325	824	0	34,149	48,020	1,478	0	49,498

(a) For these categories of securities, the gross values shown in the "Securities held for sale" and "Securities held for investment" columns are the redemption value

(b) Of which securities loaned for €42,487 million at December 31, 2022 versus €32,420 million as at December 31, 2021.

(c) Of which bonds and other listed fixed-income securities for €7,808 million at December 31, 2022 versus €8,535 million as at December 31, 2021.

(d) Of which shares and other listed variable-income securities for €32,610 million at December 31, 2022 versus €49,344 million as at December 31, 2021.

Financial instruments not listed on active markets, recognized in short-term investments, trading securities and investment securities, represented an amount of  $\in$ 2,155 million at December 31, 2022.

For the first time on December 31, 2020, Natixis applied ANC Regulation No. 2020-10 of December 22, 2020, amending ANC Regulation No. 2014-07 specifically as regards the presentation of securities loans on the balance sheet. This change consists in presenting under "Other liabilities", the debt representing the securities borrowed, less the value of the securities borrowed (classified as trading securities on the balance sheet) and the value of the securities borrowed that have been loaned out (also classified as trading securities on the balance sheet).

#### Transfers of securities between categories

There were no transfers of securities between categories in 2021 or 2022.

#### Unrealized capital gains and losses in the investment portfolio

(in millions of euros)	2022	2021
Government securities and equivalent		
Unrealized capital gains	21	37
Unrealized capital losses	0	(26)
Bonds and other fixed-income securities		
Unrealized capital gains	26	10
Unrealized capital losses	(54)	(29)
Equities and other variable-income securities		
Unrealized capital gains	5	74
Unrealized capital losses	(36)	(14)

## **Note 7** Investments in subsidiaries and affiliates, investments, other long-term investments and treasury shares

(in millions of euros)	2022	2021
Investments	96	97
Outstanding	99	99
Current account advances	0	0
Translation adjustments	1	1
Impairment	(4)	(3)
Securities loaned	0	0
Other long-term investments	65	218
Outstanding <sup>(a)</sup>	78	230
Current account advances	0	0
Translation adjustments	0	0
Impairment	(13)	(12)
Securities loaned	0	0
Accrued interest	0	1
INVESTMENTS AND OTHER SECURITIES HELD LONG-TERM	161	316
Investments in subsidiaries and affiliates	11,260	12,803
Outstanding <sup>(b)</sup>	11,498	13,205
Current account advances	0	6
Translation adjustments	53	65
Impairment <sup>(c)</sup>	(290)	(473)
Securities loaned	0	0
Accrued interest	0	0
INVESTMENTS IN SUBSIDIARIES AND AFFILIATES	11,260	12,803
Treasury shares	10	10
Securities held for trading	10	10
Securities held for sale	0	0
Securities loaned	0	0
TREASURY SHARES	10	10

(a) Including the disposal of Coface S.A. for €155 million.

(b) The main movements in 2022 concern the Transfer of the Payments and Insurance activities (-€1,835.25 million):

Natixis Assurances for -€1,497 million;

■ Natixis Payment Holding for -€239 million;

Natixis Payment Solutions for -€64 million;

Natixis Immo Exploitation for -€34 million;

Partecis for -€1.25 million,

And on the other hand,

• Natixis North America capital increase for a positive  ${\in}70$  million ;

■ Natixis North America capital increase for a positive €57 million ;

■ Sale of Natixis Interépargne shares for -€57 million ;

■ Natixis Investment Managers' capital increase for a positive €30 million.

(c) The main changes during 2022 related to:

The reversal of provisions following the disposal of Natixis Payment Holding shares for a positive €153 million and of Partecis for a positive €1.25 million;

■ Natixis Wealth Management with a reversal of provision for a positive €22 million;

Contango with a reversal of provision for a positive €9.8 million;

Contango with an additional provision of -€6.9 million.

# **Note 8** Information concerning the crossing of thresholds following equity investments in French companies during fiscal year 2022

The table below was drawn up in accordance with the provisions of Article L.247-1 of the French Commercial Code

Breach of threshold of 5% of share capital		% as at 31/12/2022	Number of shares as at 31/12/2022
COFIMAGE 29	Not rated	73%	2,932

#### Disclosures concerning subsidiaries and investments Note 9

Articles L.233-233 and R.123-123 of the French Commercial Code

	Listed/ no Listed		•	Shareholders' equity than share capi (in thousands or	ital (A)	Share of share capital at 31/12/2022 (in %)	
Companies or groups							
A - BREAKDOWN OF INVESTMENTS WITH A GROSS VALUE OF OVER 1% OF THE REPORTING COMPANY'S CAPITAL							
- Subsidiaries and investments (holdings in excess of 10%)							
NATIXIS INVESTMENT MANAGERS 43 AV PIERRE MENDES FRANCE 75013 PARIS	nc	241,783	EUR	4,942,692	EUR	100.00%	
NATIXIS Marco 47 QUAI D'AUSTERLITZ 75013 PARIS	nc	700,119	EUR	(92,223)	EUR	100.00%	
NATIXIS TRUST 51 AVENUE John F. KENNEDY L-1855 Luxembourg	nc	609,865	EUR	141,287	EUR	100.00%	
NATIXIS WEALTH MANAGEMENT 115 RUE MONTMARTRE 75002 PARIS	пс	166,118	EUR	149,361	EUR	100.00%	
NATIXIS NORTH AMERICA LLC 1251 Avenue of the Americas New York, NY 10020	пс	2,526,579	USD	(554,055)	USD	100.00%	
NATIXIS JAPAN SECURITIES CO., Ltd. 1-11-1, MARUNOUCHI, CHIYODA-KU TOKYO 100-6226	пс	18,000,000	JPY	3,841,979	JPY	100.00%	
NATIXISINNOV 47 QUAI DAUSTERLITZ 75013 PARIS	nc	150,060	EUR	3,909	EUR	100.00%	
IMMEUBLE EL KSAR – ZONE D'AFFAIRES MERCURE – LOT 34/35 BAB EZZOUAR 16311 ALGER	nc	20,000,000	DZD	1,377,316	DZD	100.00%	
NATIXIS Pfandbriefbank AG Im Trutz Frankfurt 55 D-60322 Frankfurt am Main	nc	120,000	EUR	5,500	EUR	100.00%	
CONTANGO TRADING S.A. 30 AV PIERRE MENDES FRANCE 75013 PARIS	nc	13,325	EUR	0	EUR	100.00%	
DF EFG3 LIMITED Maples Corporate Services Limited of PO Box 309, Ugland House, Grand Cayman, KY1-1104	nc	105,720	USD	7,068	USD	100.00%	
NATIXIS ASIA LIMITED LEVEL 72 INTERNATIONAL COMMERCE CENTER 1 AUSTIR ACOD WEST KOWLOON	nc	574,912	HKD	145,760	HKD	100.00%	
B - TOTAL DISCLOSURES ON OTHER SUBSIDIARIES AND INVESTMENTS*							
21 – In French companies (aggregate)							
22 – In foreign companies (aggregate)							

Of which subsidiaries and investments not covered under paragraph A.
 (A) Excluding net income/(loss).
 (a) Fiscal year 2021.

### INDIVIDUAL FINANCIAL STATEMENTS AT DECEMBER 31, 2022

Individual financial statements and notes

Carrying	amount of shares held	Loans and advances granted and not reimbursed	Amounts of guarantees, endorsements and others guarantees	NBI or revenue excl. Tax last fiscal year <sup>(a)</sup>	Profit or loss of last financial year <sup>(a)</sup>	Dividends collected in 2022
	(in thousands of euros)	(in thousands of euros)	(in thousands of euros)	(in thousands of euros)	(in thousands of euros)	(in thousands of euros)
Gross	Net					
				61,168	828,507	
				9,248	9,227	
				3,239	4,002	
				89,003	17,025	
				(13,756)	(33,246)	
				8,656,311	5,022,624	
				(253)	(272)	
				9,707,640	2,798,101	
				27,056	3,170	
				25,430	(6,875)	
				(9,163)	(9,168)	
				19,644	9,178	
232,705	226,684					20,367
208,653	173,368					7,042

6



## Note 10 Treasury shares - Assets

In 2022, there was no purchase or sale of treasury shares. At December 31, 2022, as at December 31, 2021, Natixis held 2,461,581 shares representing 0.07% of the share capital.

## Note 11 Fixed assets

		2022		2021				
(in millions of euros)	Gross	Impairment and amortization	Net	Gross	Impairment and Gross amortization I			
Operating fixed assets	2,156	(1,894)	262	2,066	(1,857)	209		
Intangible assets	1,512	(1,321)	191	1,426	(1,312)	114		
Property, plant and equipment	644	(573)	71	640	(545)	95		
Non-operating fixed assets	1	0	1	1	(1)	0		
Intangible assets	0	0	0	0	0	0		
Property, plant and equipment	1	0	1	1	(1)	0		
INTANGIBLE ASSETS	1,512	(1,321)	191	1,426	(1,312)	114		
PROPERTY, PLANT AND EQUIPMENT	645	(573)	72	641	(546)	95		

	01/01/2022	Acquisitions	Transfers	Others	31/12/2022
Gross value					
Operating intangible assets	1,426	86	0	0	1,512
Goodwill	864	0	0	0	864
Software	474	2	0	0	476
Other intangible assets	88	84	0	0	172
Operating property, plant and equipment	640	10	(11)	5	644
Land and buildings	207	4	(2)	1	210
Other property, plant and equipment	433	6	(9)	4	434
Non-operating property, plant and equipment	1	0	0	0	1
Land and buildings	1	0	0	0	1
Other property, plant and equipment	0	0	0	0	0
TOTAL	2,066	96	(11)	5	2,156

	01/01/2022	Charges	Reversals	Others	31/12/2022
Depreciation and amortization					
Operating intangible assets	(1,312)	(11)	0	0	(1,321)
Goodwill	(862)	0	0	0	(862)
Software	(448)	(11)	0	0	(459)
Other intangible assets	0	0	0	0	0
Operating property, plant and equipment	(545)	(36)	11	(3)	(573)
Land and buildings	(159)	(19)	2	2	(174)
Other property, plant and equipment	(386)	(17)	9	(5)	(399)
Non-operating property, plant and equipment	0	0	0	0	0
Land and buildings	0	0	0	0	0
Other property, plant and equipment	0	0	0	0	0
TOTAL	(1,857)	(47)	11	(3)	(1,894)

## Note 12 Accrual accounts and other assets – Assets

(in millions of euros)	2022	2021
Options	7,313	8,205
Settlement accounts	6	21
Miscellaneous debtors	20,586	17,102
Inventory accounts and similar	521	507
OTHER ASSETS	28,426	25,835
Collection accounts	0	0
Adjustment accounts	7,013	3,858
Gains on financial instruments	204	129
Deferred charges and prepayments	310	330
Accrued income	518	277
Other accrual accounts	1,273	798
ACCRUAL ACCOUNTS	9,318	5,392

## Note 13 Interbank and similar transactions

(in millions of euros)	2022	2021
Central banks, postal cheque accounts		
Debts due to credit institutions*	138,777	178,313
Sight	13,452	10,998
Term deposits	125,325	167,315
Interbank and similar transactions	138,777	178,313
* o/w repurchase agreements	27,219	44,853
* o/w accrued interest	337	0

The change in interbank transactions from 2021 onwards includes the setting up of term loans and borrowings with Groupe BPCE amounting to  $\notin$ 47 billion as of December 31, 2022 ( $\notin$ 54.2 billion as of December 31, 2021) in order to meet the requirements of the Net Stable Funding Ratio (NSFR), which became mandatory as of June 30, 2021. These Money Market transactions are entered into with separate exercise notice periods between lending transactions and borrowing transactions in order to enable Natixis to comply with a minimum ratio of 100%.

## Note 14 Client transactions

(in millions of euros)	2022	2021
Special savings accounts	2	35
Sight	0	0
Term deposits	2	35
Other debts*	97,770	94,942
Sight	29,932	26,140
Term deposits	67,838	68,802
Client transactions	97,772	94,977
* o/w repurchase agreements	59,128	58,114
* o/w accrued interest	143	11



## Note 15 Debt securities

(in millions of euros)	2022	2021
Interbank market securities and marketable debt instruments	39,926	33,040
Bonds	24,628	21,789
DEBT SECURITIES	64,554	54,829
o/w non-amortizable share premiums	273	275

## Note 16 Accrual accounts and other liabilities – Liabilities

(in millions of euros)	2022	2021
Miscellaneous creditors	17,957	14,751
Securities transactions	22,092	24,628
o/w trading securities, other liabilities on securities	22,084	24,622
o/w accrued interest	8	6
Sold options	6,484	6,715
Securities transactions settlement accounts	6	10
OTHER LIABILITIES	46,539	46,104
Unavailable accounts	6	22
Adjustment and suspense accounts	1,565	270
Losses on financial instruments	472	340
Deferred income and prepayments	46	20
Accrued charges	1,174	805
Other accrual accounts	1,454	1,053
ACCRUAL ACCOUNTS	4,717	2,510

## Note 17 Provisions and impairment

(in millions of euros)	01/01/2022	Charges	Reversals	Translation adjustments	Others	31/12/2022
Provisions for impairment deducted from assets	(1,909)	(493)	962	(54)	0	(1,494)
From banks	(24)	0	1	0	0	(23)
Clients	(1,375)	(463)	759	(53)	0	(1,132)
Investments	(3)	(6)	4	0	1	(4)
Other long-term investments	(12)	(1)	1	0	(1)	(13)
Investments in subsidiaries and affiliates	(473)	(7)	190	0	0	(290)
Misc. securities and debtors	(22)	(16)	7	(1)	0	(32)
Provisions recognized in liabilities	2,076	827	(600)	38	(2)	2,339
Employee benefits	370	85	(141)	2	(5)	311
Off-balance sheet commitments	38	62	(80)	0	0	20
Country risk	283	166	(139)	1	0	311
Specific credit risk	0	1	0	0	0	1
Provisions for litigation	425	7	(10)	28	0	450
Sector risk	244	47	(76)	6	0	221
Forward financial instrument risk	28	(8)	(3)	0	0	17
Others	688	467	(151)	1	3	1,008

(in millions of euros)	01/01/2021	Charges	Reversals	Translation adjustments	Others	31/12/2021
Provisions for impairment deducted from assets	(1,896)	(661)	654	(35)	29	(1,909)
From banks	(30)	0	6	0	0	(24)
Clients	(1,404)	(426)	507	(60)	8	(1,375)
Investments	(7)	(1)	7	0	(2)	(3)
Other long-term investments	(17)	(2)	37	0	(30)	(12)
Investments in subsidiaries and affiliates	(363)	(210)	47	0	53	(473)
Misc. securities and debtors	(75)	(22)	50	25	0	(22)
Provisions recognized in liabilities	2,021	554	(532)	42	(9)	2,076
Employee benefits	296	134	(56)	0	(4)	370
Off-balance sheet commitments	35	48	(45)	1	(1)	38
Country risk	325	59	(102)	1	0	283
Specific credit risk	1	0	(1)	0	0	0
Provisions for litigation	453	6	(66)	30	2	425
Sector risk	297	75	(135)	7	0	244
Forward financial instrument risk	56	(3)	(25)	0	0	28
Others	558	235	(102)	3	(6)	688

# **Note 18** Headcount and social liabilities (excluding Employee Retention and Performance plans)

#### Changes in headcount

	31/12/2022	31/12/2021
Technical staff	2,952	2,640
Managers	3,841	4,802
NUMBER OF EMPLOYEES	6,793	7,442

#### Post-employment benefits and other long-term benefits

#### Main actuarial assumptions

	2022					202	21	
	Post-employment Other long-term defined-benefit plans employee benefits			t-employment -benefit plans		er long-term yee benefits		
By type of obligation	Supplementary pension benefits and other	End-of-career awards	Long-service awards	Other benefits	Supplementary pension benefits and other	End-of-career awards	Long-service awards	Other benefits
Discount rate	3.72%	3.71%	3.64%	3.66%	0.86%	0.75%	0.55%	0.70%
Expected return on plan assets	3.72%	2.83%			0.86%	2.86%	0.00%	

Salary increase rates are calculated by grade based on a constant population and a three-year average. At December 31, 2022, this average (gross of inflation) was 2.96%, compared with 2.68% as at December 31, 2021.

The remaining average working lives of employees, for all plans, was 11.0 years versus 11.5 years as at December 31, 2021.

#### Employee benefits, plan assets and separate asset obligations

(in millions of euros)	31/12/2022	31/12/2021
Gross benefit obligation	453	552
Fair value of plan assets	(212)	(245)
Fair value of separate assets	(28)	(64)
NET OBLIGATION	213	243



### Breakdown of net obligation by plan type

			2022					2021		
	Post-emp defined- plai	benefit	Other lo employee	ng-term benefits		Post-emp defined- pla	benefit	Other lor employee		
(in millions of euros)	Supple- mentary pension benefits and other	End-of- career awards	Longs- ervice awards	Other benefits	Total	Supple- mentary pension benefits and other	End-of- career awards	Long- service awards	Other benefits	Total
Benefit obligation as at January 1										
Net obligations recognized	33	26	33	180	272	35	28	33	115	211
Unrecognized actuarial gains and losses	(21)	(12)	(2)	1	(34)	6	(8)	(2)	2	(2)
Unrecognized past service cost	0	2	3	0	5	1	6	3	0	10
Total net obligation as at January 1	12	16	34	181	243	42	26	34	117	219
Benefits paid over the period	(2)	3	(1)	(39)	(39)	(3)	(9)	(1)	(33)	(46)
Benefits vested over the period	1	6	3	76	86	1	8	3	66	78
Interest cost	1	1			2	1				1
Expected return on plan assets, gross	(6)	(3)	0	0	(9)	(4)	(3)	0	0	(7)
Change in management fees	0	0	0	0	0	0	0	0	0	0
Payments to the fund during the period	0	0	0	0	0	0	0	0	0	0
Payment fees	0	0	0	0	0	0	0	0	0	0
Plan amendments recognized over the period	0	0	0	0	0	0	3	0	0	3
Actuarial gains and losses recorded over the period	0	(1)	(7)	0	(8)	0	0	(1)	0	(1)
Other items	3	(24)	(6)	(17)	(44)	3	0	0	32	35
Change in obligation taken to income	(3)	(18)	(11)	20	(12)	(2)	(1)	1	65	63
Other items (change in consolidation scope, etc.)	0	0	0	0	0	0	0	0	0	0
Other changes recognized	0	0	0	0	0	0	0	0	0	0
Actuarial gains and losses on benefit obligations	(29)	(34)	(6)	(3)	(72)	(13)	(5)	(1)	(1)	(20)
Actuarial gains and losses on return on plan assets	44	0	0	0	44	(15)	0	0	0	(15)
Other actuarial gains and losses	0	4	0	0	4	0	1	0	0	1
Change in actuarial gains and losses not recognized	15	(30)	(6)	(3)	(24)	(28)	(4)	(1)	(1)	(34)
Plan amendments over the period	(1)	0	0	0	(1)	0	0	0	0	0
Other items	0	(1)	0	0	(1)	0	(1)	0	0	(1)
Other changes not recognized	(1)	(1)	0	0	(2)	0	(1)	0	0	(1)
Benefit obligation as at December 31										
Net obligations recognized	30	8	23	200	261	33	26	33	180	272
Unrecognized actuarial gains and losses	(7)	(40)	(1)	(3)	(51)	(21)	(12)	(2)	1	(34)
Unrecognized past service cost	0	1	2	0	3	0	2	3	0	5
TOTAL NET OBLIGATION AS AT DECEMBER 31	23	(31)	24	197	213	12	16	34	181	243

## Note 19 Subordinated debt

(in millions of euros)	2022	2021
Dated subordinated debt	2,956	4,076
Subordinated notes	106	226
Subordinated loans	2,850	3,850
Perpetual subordinated debt	2,306	2,344
Participating loans	0	0
Subordinated notes	972	1,466
Subordinated loans	1,334	878
Accrued interest	24	23
	5,286	6,443

Debt representing 10% of the total amount of subordinated debt:

Date of issue	Maturity date	Cur- rency	Amount of issue	Frequency of coupon	Rate and duration before first redemption date	Rate after first redemption date	2022	2021	Liabilities convertible into equity	Condition of subordination (next higher rank)
14/06/2021	14/06/2031	EUR	900,000,000	Quarterly	€STR + 133 bp	€STR + 133 bp	900,000,000.00	900,000,000.00	Non- convertible	SNP
13/12/2021	14/03/2033	EUR	900,000,000	Quarterly	€STR + 156 bp	€STR + 156 bp	900,000,000.00	900,000,000.00	Non- convertible	SNP
25/02/2016	25/02/2028	EUR	300,000,000	Quarterly	E3M + 292 bp	E3M + 292 bp	300,000,000.00	0.00	Non- convertible	SNP
06/12/2018	06/12/2030	EUR	300,000,000	Quarterly	E3M + 223 bp	E3M + 223 bp	300,000,000.00	0.00	Non- convertible	SNP
20/10/2020	20/10/2035	EUR	350,000,000	Annually	0.01388	0.01388	350,000,000.00	0.00	Non- convertible	SNP
29/07/2015	29/07/2027	EUR	1,000,000,000	Quarterly	Euribor 3M + 230 bp	No redemption clause	0.00	1,000,000,000.00	Non- convertible	Unsecured creditors

#### Perpetual deeply subordinated notes

Natixis issued perpetual deeply subordinated notes which offer unit-holders fixed rate or variable rate compensation and which may be redeemed at the end of a set period and then at each coupon anniversary date. In the event of non-redemption at the end of this period, for some of these issues, a variable coupon indexed to the Euribor or Libor will be paid.

The contractual conditions of deeply subordinated notes state that the issuer may suspend (in whole or in part) the payment of interest, as non-paid coupons are not deferred.

Due to the existence of a loss-absorption clause, the nominal value of the securities may be reduced in the event of regulatory capital inadequacy to serve as a new basis for determining coupon amounts. The original nominal value may however be reconstituted under certain conditions.

In the event of the liquidation of Natixis and regardless of any reduction to the securities' original nominal value, unit-holders will bear their securities at their original nominal value.

#### Redeemable subordinated debt

Redeemable subordinated debt issued by Natixis includes mediumor long-term loans or securities equivalent to ordinary subordinated debt. They are redeemable before the contractual maturity date in the event of liquidation of the issuer, and rank after other creditors but before holders of loans or non-voting shares.

Following approval by the banking supervisory authority and at the initiative of the issuing company, redeemable subordinated debt may be subject to early redemption through repurchasing on the stock market, or over the counter in the case of private debt, as of a date set in the issue notice or purchase agreement or in the event of changes to current tax and regulatory rules. In all cases, these redemptions are subject to the approval of the banking supervisory authorities.



## Note 20 Regulated provisions

(in millions of euros)	Revaluation reserve for depreciable fixed assets	Provisions for investment	Accelerated depreciation	Public funds assigned	Total
As at January 1, 2021	0	0	0	2	2
Charges	0	0	0	0	0
Reversals	0	0	0	0	0
Others	0	0	0	43	43
Activity in 2021	0	0	0	43	43
BALANCE AS AT DECEMBER 31, 2021	0	0	0	45	45
As at January 1, 2022	0	0	0	45	45
Charges	0	0	0	0	0
Reversals	0	0	0	0	0
Others	0	0	0	(45)	(45)
Activity in 2022	0	0	0	(45)	(45)
BALANCE AS AT DECEMBER 31, 2022	0	0	0	0	0

# Note 21 Share capital, issue premiums, reserves and retained earnings

(in millions of euros)	Share capital	lssue premium	Legal reserve	General reserve	Long-term capital gains regulated reserve	Other reserves	Retained earnings	Total
As at January 1, 2021	5,050	7,426	533	1,200	0	2	3,250	17,461
Appropriation of 2020 earnings							(46)	(46)
Free share allocation	3			(3)				0
Activity in 2021	3	0	0	(3)	0	0	(46)	(46)
BALANCE AS AT DECEMBER 31, 2021	5,053	7,426	533	1,197	0	2	3,204	17,415
As at January 1, 2022	5,053	7,426	533	1,197	0	2	3,204	17,415
Appropriation of 2021 earnings							555	555
Dividend payment							(921)	(921)
Free share allocation	4			(4)				0
Increase in Transfer capital for the Insurance and Payments business lines	837							837
Increase in issue premiums and transfers of the Insurance and Payment business lines		864						864
Insurance and Payment business lines transfers		(1,782)						(1,782)
Incorporation of reserves				2		(2)		0
Activity in 2022	841	(918)	0	(2)	0	(2)	(366)	(447)
BALANCE AS AT DECEMBER 31, 2022	5,894	6,508	533	1,195	0	0	2,838	16,968

At December 31, 2022, the share capital was composed of 3,684,053,471 shares, each with a nominal value of  $\leq$ 1.60. All shares confer the same rights on their holders, except for treasury shares, which have no voting rights.

The capital increase in fiscal year 2021 corresponds to the allocation of 2,006,829 free shares to certain Natixis employees as part of the Employee Retention and Performance plans.

The capital increase in fiscal year 2022 corresponds to the allocation of 2,743,346 free shares to certain Natixis employees as part of the Employee Retention and Performance Plan (ERPP).

The General Shareholders' Meeting of March 22, 2022 decided on an exceptional distribution of share premiums in kind through the delivery of shares and a cash increase through the issue of 523,351,794 ordinary shares linked to the transfer of the Insurance and Payment business lines to BPCE.

The General Shareholders' Meeting of May 24, 2022 decided to allocate all other reserves to the general reserve item.

## Note 22 Transactions with subsidiaries and affiliates

(in millions of euros)	2022	2021
Assets		
Advances to banks	83,835	96,945
Customer loans	36,310	37,337
Bonds and other fixed-income securities	2,709	4,037
Equities and other variable-income securities	3,379	3,028
Liabilities		
Amounts due to credit institutions	92,283	119,262
Customer deposits	18,783	20,470
Debt securities	375	322
Subordinated debt	3,807	5,300
Off-balance sheet		
Financing commitments given to:		
banks	131	3,302
clients	13,026	9,776
Guarantees provided on behalf of		
banks	1,661	3,706
clients	7,245	6,517

Under Article 1124-61 of Regulation No. 2014-07 on transactions between related parties, Natixis has no additional information to disclose, since these transactions are either excluded from the reporting scope (wholly-owned subsidiaries), or entered into under normal market conditions.

# Note 23 Statement of assets, liabilities and commitments related to the management of public procedures

(in millions of euros)	2022	2021
Client transactions	904	904
Other asset accounts	0	7
TOTAL ASSETS	904	911
Interbank and similar transactions	46	46
Client transactions	994	1,007
Other liabilities	38	0
Public funds assigned	0	45
TOTAL LIABILITIES	1,078	1,098

## Note 24 Interest and similar income

(in millions of euros)	2022	2021
Interest and similar income	7,952	5,167
Interbank transactions	3,431	1,150
Client transactions	2,969	2,015
Bonds and other fixed-income securities	156	151
Other interest and similar income	1,396	1,851
Interest and similar expenses	(7,473)	(4,067)
Interbank transactions	(3,097)	(1,108)
Client transactions	(1,833)	(755)
Bonds and other fixed-income securities	(1,275)	(1,095)
Other interest and similar expenses	(1,268)	(1,109)
	479	1,100

Of which -€198 million in interest expense on subordinated debt at December 31, 2022 versus -€159 million as at December 31, 2021.

Negative interest on assets is presented under "Interest and similar expenses"; negative interest on liabilities is presented under "Interest and similar income". At December 31, 2022, the negative interest on financial assets and liabilities amounted to -€283 million and €249 million respectively.

## Note 25 Income from variable-income securities

(in millions of euros)	2022	2021
Investment in subsidiaries and affiliates	600	300
Investment in associates and other long-term investments	0	0
Equities and other variable-income securities	24	7
TOTAL	624	307

## Note 26 Commissions

	20	22	2021	
(in millions of euros)	Income	Expense	Income	Expense
Client transactions	448	(4)	436	(5)
Securities transactions	2	(134)	2	(144)
Forward financial instruments	18	(50)	55	(45)
From financing and guarantee commitments	123	(108)	117	(78)
From other off-balance sheet commitments	96	(102)	114	(37)
From foreign exchange transactions	0	(15)	0	(10)
From other financial services	14	(11)	11	(9)
From payment services	38	(40)	38	(45)
Ancillary income	3	0	7	0
Others	15	0	21	0
TOTAL	757	(464)	801	(373)

## Note 27 Trading portfolio

(in millions of euros)	2022	2021
Net gains/(losses) on securities held for trading	(2,807)	9,777
Net gains/(losses) on foreign exchange transactions	63	(713)
Net gains/(losses) on forward financial instruments	5,227	(7,769)
TOTAL	2,483	1,295

# **Note 28** Gains or losses on investment and similar portfolio transactions

(in millions of euros)	2022	2021
Securities held for sale		
Gains on disposal	84	69
Losses on disposal	(101)	(25)
Net impairment (Charge)/Reversal	(39)	66
TOTAL	(56)	110

## Note 29 Other operating banking income and expenses

	2022	2	2021		
(in millions of euros)	Income	Expense	Income	Expense	
Expenses from income sharing agreements	0	(1)	0	0	
Transfers of operating banking expenses	0	(1,046)	0	(466)	
Taxes and duties allocated to NBI	0	0	0	(1)	
Other banking operating income	860	0	419	0	
Ancillary income	67	0	245	0	
Share of income from joint banking ventures	5	0	4	0	
Transfers of operating banking expenses	2	0	2	0	
Other miscellaneous operating revenue – Other operating expenses	1	0	0	0	
Allocation to and reversal of provisions for liabilities and charges – Other operating expenses	(5)	0	(17)	0	
TOTAL	930	(1,047)	654	(467)	



## Note 30 Operating expenses

(in millions of euros)	2022	2021
Payroll costs	(1,297)	(1,434)
Wages and salaries	(865)	(876)
Social security expenses <sup>(a)</sup>	(358)	(352)
Incentive and profit-sharing plans	(61)	(82)
Taxes on income	(48)	(70)
Rebilled expenses	21	24
Provisions for Risks and Expenses <sup>(b)</sup>	14	(78)
Other administrative expenses	(1,175)	(1,200)
Taxes and duties <sup>(c)</sup>	(269)	(186)
External services	(1,320)	(1,258)
Rebilled expenses	414	244
Depreciation, amortization and impairment of property, plant and equipment and intangible assets	(47)	(71)
Charges	(47)	(71)
TOTAL	(2,518)	(2,705)

(a) Including pension expenses of €125 million at December 31, 2022 compared with €77 million as at December 31, 2021.

(b) Including a reversal of €10 million for the Employment Protection Plan.

(c) Including a contribution of €222 million to the Single Resolution Fund (SRF) at December 31, 2022, versus €130 million as at December 31, 2021.

## Note 31 Cost of risk

(in millions of euros)	2022	2021
Cost of risk on assets	(167)	(134)
Non-performing loans:	(161)	(130)
Impairment charges	(370)	(303)
Reversals of impairment charges	542	417
Losses covered	(333)	(241)
Losses not covered	(12)	(7)
Recoveries of bad debts written off	12	4
Securities:	(6)	(4)
Impairment charges	(6)	(4)
Reversals of impairment charges	0	43
Losses covered	0	(43)
Cost of risk on liabilities	24	167
On country and sector risks:	1	103
Charges to provisions	(213)	(134)
Reversals of provisions	214	237
Risks and charges:	23	64
Charges to provisions	(68)	(54)
Reversals of provisions	91	118
TOTAL	(143)	33

## Note 32 Gains/(losses) on fixed assets

(in millions of euros)	2022	2021
Long-term investments		
Investments and other securities held long-term	65	(114)
Gains	38	13
Losses	(155)	(10)
Impairment charges	(14)	(213)
Reversals of impairment charges	194	92
Provisions for risks and other expenses	0	(1)
Reversals of provisions for risks and other expenses	2	5
Securities held for investment	1	0
Gains	1	0
Property, plant and equipment and intangible assets	0	0
TOTAL	66	(114)

## Note 33 Income taxes

(in millions of euros)	2022	2021
Tax at standard rate	(44)	(60)
Tax at reduced rate	0	0
Tax credits	4	5
Impact of tax consolidation and other items	(321)	(29)
TOTAL	(361)	(84)

#### Tax calculation

The tax consolidation agreement in force at Natixis up to December 31, 2021 was based on the principle of neutrality, whereby each subsidiary determined its tax and contributed to the Group tax as if it were not consolidated. As a result of the repurchase of Natixis shares from minority shareholders, carried out by BPCE in 2021, the Natixis tax consolidation group ended on December 31, 2021. The consequences of the end of the tax consolidation group have been recognized as of December 31, 2021. As of January 1, 2022, Natixis and its subsidiaries became members of the BPCE S.A. tax consolidation group. The tax consolidation agreement between Natixis and BPCE provides that Natixis' contribution to the tax of the BPCE S.A. tax consolidation group is equal to the tax that Natixis would have paid to the French Treasury, as the parent company of the tax group that it could have formed with its subsidiaries in the absence of BPCE S.A.'s acquisition of more than 95% control (i.e. establishment of a sub-group under Natixis agreements). In addition, due to the option to offset the losses of the former Natixis tax consolidation group according to the so-called extended base mechanism, BPCE is likely to realize tax savings that are returned to Natixis, insofar as they would not have previously impacted the calculation of Natixis' tax contribution. Lastly, the latter organizes, with its subsidiaries, the distribution of taxes and the arrangements for compensating losses within the Natixis treaty sub-group.

## Note 34 Geographical information

	2022					2021						
(in millions of euros)	France	Others Europe	North and South America	Asia	Others	Total	France	Others Europe	North and South America	Asia	Others	Total
Interest and similar income and expenses	(351)	255	277	293	5	479	269	213	381	232	5	1,100
Income from variable-income securities	624	0	0	0	0	624	307	0	0	0	0	307
Fee and commission income and expenses	29	69	142	53	0	293	146	74	151	57	0	428
Net income from investment and trading portfolio transactions	2,405	213	10	(185)	(16)	2,427	1,363	11	3	32	(4)	1,405
Other operating banking income and expenses	(68)	2	(47)	(5)	0	(118)	198	4	(16)	0	0	186
TOTAL NET BANKING INCOME	2,639	539	382	156	(11)	3,705	2,283	302	519	321	1	3,426

## Note 35 Off-balance sheet - Forward financial instruments

(in millions of euros)	Notional 2022	Notional 2021
On organized markets	260,815	305,422
Forward transactions	260,806	301,393
Options	9	4,029
Over the counter	9,392,868	7,777,598
Forward transactions	8,817,410	7,245,640
Options	575,458	531,958
INTEREST RATE INSTRUMENTS	9,653,683	8,083,020
On organized markets	5	200
Forward transactions	5	200
Options	0	0
Over the counter	339,211	268,061
Forward transactions	65,147	55,762
Options	274,064	212,299
EXCHANGE RATE INSTRUMENTS	339,216	268,261
On organized markets	128,885	121,463
Forward transactions	75,989	56,323
Options	52,896	65,140
Over the counter	203,330	184,134
Forward transactions	109,015	127,898
Options	94,315	56,236
Other instruments	332,215	305,597
o/w hedges		
<ul> <li>on interest rate instruments</li> </ul>	28,129	24,424
• on exchange rate instruments	3	3
on other instruments	3,850	3,148
o/w macro-hedges	242,510	533,370
o/w isolated open positions	5	222

#### Counterparty risk exposure

	Counterparty risk exposure <sup>(a)</sup>
Governments and central banks	12,381
Financial institutions	33,139
Others	13,976
TOTAL	59,496

(a) Exposure calculated based on current Basel 3 standards.

Information on risk management is presented in Section [3.2.4] of Chapter [3] "Credit and counterparty risks".

### Fair value of forward financial instruments

(in millions of euros)	2022	2021
Interest rate instruments		
Positive fair value	35,652	30,277
Negative fair value	35,249	26,709
Exchange rate instruments		
Positive fair value	28,439	18,624
Negative fair value	28,047	18,681
Other instruments		
Positive fair value	5,561	6,176
Negative fair value	5,284	7,015

## Note 36 Off-balance sheet items - Commitments

(in millions of euros)	2022	2021
Financing commitments	96,805	97,864
from banks	22,970	27,953
Clients	73,835	69,911
Guarantee commitments	41,658	36,972
from banks	6,991	7,060
Clients	34,667	29,912
Commitments on securities	6,767	6,771
Other commitments	13,474	19,015
TOTAL COMMITMENTS GIVEN	158,704	160,622
Financing commitments	28,345	40,566
from banks	20,659	36,073
Clients	7,686	4,493
Guarantee commitments	33,628	20,418
from banks	33,628	20,418
Commitments on securities	6,706	6,738
Other commitments	12,268	12,156
TOTAL COMMITMENTS RECEIVED	80,947	79,878

## Note 37 Foreign exchange transactions, currency loans and borrowings

(in millions of euros)	2022	2021
Spot transactions		
Currencies purchased and not received	30,728	23,548
Currencies sold and not delivered	30,809	23,486
Foreign currency lending/borrowing		
Currencies loaned and not delivered	0	0
Currencies borrowed and not received	0	0
Forward exchange		
Euros receivable/currencies deliverable	598,017	528,585
Currencies receivable/euros deliverable	620,129	562,396
Currencies receivable/currencies deliverable	301,842	293,657
Currencies deliverable/currencies receivable	301,489	293,048
Premium/discount receivable	4,518	1,762
Premium/discount payable	4,152	1,577

## Note 38 Jobs, resources by maturity

	<= 3 months	3 months	1 +	. Everne	Down at uni	To ball
(in millions of euros)	<= 3 months	to 1 year	1 to 5 years	> 5 years	Perpetual	Total
Receivables from credit institutions	28,344	56,071	11,964	9,799	0	106,178
Client transactions	83,967	6,820	26,337	8,944	17	126,085
Bonds and other fixed-income securities	6,385	1,136	3,784	1,709	0	13,013
Jobs	118,697	64,027	42,085	20,452	17	245,276
Debts due to credit institutions	48,519	22,206	64,567	3,485	0	138,777
Client transactions	88,346	4,146	1,311	3,969	0	97,772
Debt securities	34,603	7,320	5,195	17,436	0	64,554
Resources	171,468	33,672	71,073	24,890	0	301,103

## Note 39 Establishments and operations in non-cooperative states or territories within the meaning of Article 238-0A of the French General Tax Code

As of December 31, 2022, Natixis had no direct or indirect operations in non-cooperative countries or territories within the meaning of Article 230-0 A of the French General Tax Code.

#### Company financial results over the last five years (art. 133, 135 and 148 of the decree on commercial companies)

Category	2018	2019	2020	2021	2022
Financial position at year-end					
Share capital	5,040,461,747.20	5,044,925,571.20	5,049,522,403.20	5,052,733,329.60	5,894,485,553.60
Number of shares issued	3,150,288,592	3,153,078,482	3,155,951,502	3,157,958,331	3,684,053,471
Number of bonds redeemable in shares	0	0	0	0	0
Number of bonds convertible into shares	0	0	0	0	0
Overall results of effective operations					
Revenues net of tax	31,465,230,299.13	23,040,275,032.80	26,296,468,149.97	32,895,241,124.13	34,931,041,349.70
Income before tax, depreciation, amortization and provisions	1,610,377,425.74	2,205,278,559.53	369,564,682.90	526,221,628.27	700,317,846.18
Income taxes	269,538,633.33	120,723,077.77	211,515,956.27	(84,376,911.41)	(361,817,090.75)
Income after tax, depreciation, amortization and provisions	1,834,308,793.77	2,242,111,898.15	142,691,880.31	555,173,956.59	747,524,492.42
Amount of dividends distributed <sup>(a)</sup>	2,457,225,101.76	0.00	189,357,090.12	920,397,972.50	442,086,416.52
Operational result per share					
Income after tax, but before depreciation, amortization and provisions	0.60	0.74	0.18	0.14	0.09
Income after tax, depreciation, amortization and provisions	0.58	0.71	0.05	0.18	0.20
Dividend per share	0.78	0.00	0.06	0.25	0.12
Employees					
Number of employees	7,462	7,255	7,504	7,442	6,794
Total payroll costs	916,160,105.76	916,358,847.83	801,847,788.90	876,012,387.95	865,082,165.03
Social security and other employee benefits	421,145,026.49	523,163,629.26	317,843,440.76	433,842,274.88	419,385,538.01
	421,145,026.49	523,163,629.26	317,843,440.76	433,842,274.88	419,38

(a) Of which in 2018:

an ordinary dividend of €945,086,577.60;

• a special dividend of €1,512,138,524.16.

For 2021: following the Ordinary General Shareholders' Meeting of May 24, 2022.

Of which in 2022: subject to approval by the Ordinary General Shareholders' Meeting.

## 6.2 Statutory Auditors' report on the parent company financial statements

#### Fiscal year ended December 31, 2022

To the General Shareholders' Meeting

NATIXIS S.A. 7, promenade Germaine Sablon 75013 PARIS

## Opinion

In compliance with the assignment entrusted to us by your General Shareholders' Meeting, we carried out the audit of the annual financial statements of NATIXIS S.A. for the fiscal year ended December 31, 2022, as appended to this report.

In our opinion, the annual financial statements give a true and fair view of the assets and liabilities and of the financial position of the Company for the past fiscal year and of the results of its operations for the year then ended in accordance with French accounting principles.

The opinion expressed above is consistent with the content of our report to the Audit Committee.

### **Basis for Opinion**

#### Audit Framework

We conducted our audit in accordance with professional standards applicable in France. We believe that the audit evidence we have obtained is sufficient and appropriate to provide a basis for our opinion.

Our responsibilities under those standards are further described in the "Statutory Auditors' responsibilities for the audit of the financial statements" section of our report.

#### Independence

We conducted our audit engagement in compliance with the independence rules applicable to us, for the period from January 1, 2022 to the date of our report and in particular we did not provide any services that are prohibited under Article 5(1) of Regulation (EU) No. 537/2014 or under the French Commercial Code or the French Code of Ethics (code de déontologie) for Statutory Auditors.

## Justification of assessments -Key audit matters

In application of the provisions of Articles L.823-9 and R.823-7 of the French Commercial Code pertaining to justification of our assessment, we bring to your attention key points of the audit as they pertain to the risk of material misstatement which, in our professional judgment, were the most important for the audit of the annual financial statements for the fiscal year, as well as the responses we have provided to these risks.

These assessments are made in the context of the audit of the consolidated financial statements taken as a whole and the formation of our opinion expressed above. We do not provide a separate opinion on specific items of the annual financial statements.

## Impairment of client transactions on an individual basis

#### Risk identified and main judgments

Client transactions include loans distributed to economic agents other than credit institutions, with the exception of those represented by a security and securities received under reverse repurchase agreements evidenced by securities or other instruments. When there is a risk of partial or total non-recovery of receivables, impairments are recognized up to the probable loss. These impairments are assessed quarterly on a case-by-case basis taking into account an analysis of the risk and available collateral. Impairment losses are calculated as the difference between the gross carrying amount of the receivable and the amounts thought to be recoverable (including flows from the realization of guarantees), discounted at the original effective interest rate for fixed-rate receivables or at the last effective interest rate determined according to the contractual terms for variable-rate receivables.

The conflict between Russia and Ukraine since February 24, 2022, due to its direct consequences and the resulting sanctions, has had consequences on the world economy, with significant impacts on energy and commodity prices that are likely to affect the repayment capacity of some borrowers. This return of inflation was accompanied by the end of accommodating monetary policies with a rise in key rates during the fiscal year, which impacts growth estimates for the coming years.

The determination of individual impairment allowances for non-performing loans requires a significant amount of judgment, particularly in terms of identifying impairment and calculating the impairment loss to be recognized.

We considered individual impairment to be a key audit matter as it is an area where estimation plays a significant role in the preparation of the financial statements, particularly in the context of economic uncertainties.

Receivables due from clients amounted to €126,085 million at December 31, 2022, of which €2,504 million in non-performing loans. The cost of risk on non-performing receivables amounted to €161 million at December 31, 2022.

Please refer to paragraph 1 of Note 2, and to Notes 5 and 31 of the notes to the financial statements for more details.

#### Our audit approach

Our work was adapted to take account of changes in risk and the increased degree of uncertainty. We appreciated the relevance of the internal Natixis control framework and in particular its adaptation to the uncertain macro-economic environment.

We evaluated the design and tested the effectiveness of the key controls put in place by Natixis, in particular those related to:

- the identification of indicators of impairment (such as past-due payments) and the counterparty rating process;
- the classification of exposures as non-performing;
- the monitoring and valuation of guarantees;
- the determination of individual impairment losses on non-performing loans and the associated governance and validation mechanism.

In addition, for a sample of files selected on the basis of materiality and risk criteria, in particular files exposed to the consequences of the conflict between Russia and Ukraine, we carried out a credit review where we:

- took note of the latest available information on the situation of sensitive and non-performing counterparties;
- performed independent analyses of the assumptions used and the estimates of provisions drawn up by management based on information provided by the institution and external data;
- verified that estimated impairment allowances were correctly recognized.

We also verified the relevance of the information detailed in the notes on impairment of customer loans and receivables.

## Provisions for litigation and other risks

#### Risk identified and main judgments

A provision for risks is a liability of uncertain timing or amount. A liability is a present obligation arising from past events, the settlement of which is expected to result in an outflow of resources embodying economic benefits that can be reliably measured. The amount recognized as a provision should be the best estimate of the expenditure required to settle the present obligation at the closing date. Provisions are reviewed at each closing date and adjusted if necessary.

The assessment of the resulting legal and compliance (including tax) risks reflects management's estimates as of the reporting date.

The recognition of a provision and determination of its amount as well as the financial information disclosed require, by their very nature, the exercise of judgment, not least because of the difficulty of estimating the outcome and financial consequences of ongoing proceedings.

We therefore considered provisions for legal and non-compliance risks to be a key audit matter given the sensitivity of these provisions to the assumptions and options adopted by management.

Provisions for litigation and other risks amounted to €1,458 million at December 31, 2022. For more details, please refer to paragraph 10 of Note 2 and Note 17 of the notes to the financial statements.

#### Our audit approach

We examined the identification, assessment and provisioning arrangements for litigation and other risks.

We took note of the status of ongoing proceedings and the main risks identified by Natixis, including through regular discussions with management (and more specifically Natixis' Legal, Compliance and Tax Departments) and by reviewing the documentation made available to us.

Our work also involved assessing the reasonableness of the assumptions and data used by management to estimate the amount of provisions recognized at the reporting date. In particular, we engaged tax law specialists to conduct a critical review of analyses of the tax risks identified by Natixis and the related provisions.

We also carried out confirmation procedures with Natixis' legal advisors regarding ongoing proceedings.

Finally, we checked that the provisions thus measured were correctly recognized and verified the related disclosures in the notes to the annual financial statements.

## Valuation of financial instruments not quoted on an active market

#### Risk identified and main judgments

As part of its capital market activity within the Corporate & Investment Banking division, Natixis holds on its balance sheet a significant portion of financial instruments that are not quoted on an active market, including €2,155 million recognized in short-term investment securities, transactions and investments.

The determination of the market value of these financial instruments is based on valuation techniques that include a significant amount of judgment in the choice of methodologies and data used.

We considered financial instruments not quoted on an active market to be a key audit matter due to the material nature of the exposures and the use of judgment in determining the market value.

Financial instruments not listed on active markets are broken down into Government securities and equivalent, receivables due from credit institutions and transactions with clients.

Please refer to paragraphs 1 and 2 of Note 2, and to Notes 4, 5, 6, 27 and 28 to the financial statements for more details.

#### Our audit approach

We examined the internal control procedures and frameworks within Natixis for the identification, valuation and accounting of financial instruments not quoted on an active market.

We tested the effectiveness of the controls that we deemed relevant to our audit, including those relating to:

- the validation and periodic review, by the Risk division, of valuation models and related adjustments;
- the independent verification of valuation inputs;
- the determination of the main valuation adjustments, as well as the value adjustments made.

We carried out these checks with the assistance of our valuation specialists, with whom we also carried out independent valuations by examining, on a sample basis, the assumptions, methodologies and models used to estimate the main valuation adjustments as at December 31, 2022.

We also examined, on a sample basis, any variances in margin calls with Natixis' market counterparties, which helped us assess the appropriateness of the valuations.

## Specific verifications

We also performed, in accordance with professional standards applicable in France, the specific verifications required by French law and regulations.

### Information given in the management report and in the other documents on the financial position and the financial statements provided to shareholders

We have no matters to report as to the fair presentation and the consistency with the financial statements of the information given in the management report of the Board of Directors and in the other documents on the financial position and the annual financial statements provided to shareholders with the exception of the item below.

The fair presentation and the consistency with the annual financial statements of the information relating to payment terms mentioned in Article D.441-6 of the French Commercial Code leads us to make the following observation: as indicated in the management report, this information does not include banking transactions and related transactions, as your Company considers that they do not fall within the scope of information to be reported.

#### Information on corporate governance

We certify the existence, in the section of the management report of the Board of Directors devoted to corporate governance, of the information required under Articles L.225-37-4, L.22-10-10 of the French Commercial Code.

## Other verifications or information provided for by French law and regulations

# Format of the annual financial statements included in the annual financial report

In accordance with professional standards on the Statutory Auditors' procedures relating to the annual and consolidated financial statements presented using the single European electronic information format, we have also verified compliance with this format defined by the European delegated regulation No. 2019/815 of December 17, 2018 in the presentation of the annual financial statements included in the annual financial report mentioned in I of Article L.451-1-2 of the French Monetary and Financial Code, prepared under the responsibility of the Chief Executive Officer.

On the basis of our work, we conclude that the presentation of the annual financial statements included in the annual financial report respects, in all material respects, the single European electronic information format.

### Appointment of the Statutory Auditors

We were appointed as Statutory Auditors of NATIXIS S.A. by your General Shareholders' Meeting on May 24, 2016 for PricewaterhouseCoopers Audit and on May 24, 2022 for Mazars.

As at December 31, 2022, PricewaterhouseCoopers Audit was in its seventh year of appointment without interruption and Mazars in its first year.

## Responsibilities of management and those charged with governance for the annual financial statements

Management is responsible for the preparation and fair presentation of the annual financial statements in accordance with French accounting principles and for such internal control as management determines is necessary to enable the preparation of annual financial statements that are free from material misstatement, whether due to fraud or error.

In preparing the annual financial statements, management is responsible for assessing the Company's ability to continue as a going concern, disclosing, as applicable, matters related to going concern and using the going concern basis of accounting unless it is expected to liquidate the Company or to cease operations.

The Audit Committee is responsible for monitoring the financial reporting process and the effectiveness of internal control and risk management framework and, where applicable, the General Inspection of procedures for preparing and processing accounting and financial information.

The annual financial statements have been approved by the Board of Directors.

# Statutory Auditors' responsibilities for the audit of the annual financial statements

### Objectives and audit approach

Our role is to issue a report on the financial statements. Our objective is to obtain reasonable assurance about whether the financial statements as a whole are free from material misstatement. Reasonable assurance is a high level of assurance, but is not a guarantee that an audit conducted in accordance with professional standards will always detect a material misstatement when it exists. Misstatements can arise from fraud or error and are considered material if, individually or in the aggregate, they could reasonably be expected to influence the economic decisions of users taken on the basis of these financial statements.

As specified in Article L.823-10-1 of the French Commercial Code, our statutory audit does not include assurance on the viability of the Company or the quality of management of the affairs of the Company.

As part of an audit conducted in accordance with professional standards applicable in France, the Statutory Auditor exercises professional judgment throughout the audit. In addition:

- identifies and assesses the risks of material misstatement of the financial statements, whether due to fraud or error, designs and performs audit procedures responsive to those risks, and obtains audit evidence considered to be sufficient and appropriate to provide a basis for his opinion. The risk of not detecting a material misstatement resulting from fraud is higher than for one resulting from error, as fraud may involve collusion, forgery, intentional omissions, misrepresentations, or the override of internal control;
- obtains an understanding of internal control relevant to the audit in order to design audit procedures that are appropriate in the circumstances, but not for the purpose of expressing an opinion on the effectiveness of the internal control;
- evaluates the appropriateness of accounting policies used and the reasonableness of accounting estimates and related disclosures made by management in the annual financial statements;

- assesses the appropriateness of management's use of the going concern basis of accounting and, based on the audit evidence obtained, whether a material uncertainty exists related to events or conditions that may cast significant doubt on the Company's ability to continue as a going concern. This assessment is based on the audit evidence obtained up to the date of his audit report. However, future events or conditions may cause the Company to cease to continue as a going concern. If the Statutory Auditor concludes that a material uncertainty exists, there is a requirement to draw attention in the audit report to the related disclosures in the annual financial statements or, if such disclosures are not provided or are inadequate, to issue a qualified opinion or a disclaimer of opinion;
- evaluates the overall presentation of the financial statements and assesses whether these statements represent the underlying transactions and events in a manner that achieves fair presentation.

#### Report to the Audit Committee

We submit a report to the Audit Committee which includes in particular a description of the scope of the audit and the audit program implemented, as well as the results of our audit. We also make it aware, when appropriate, of any significant weaknesses we have identified in the internal control framework in terms of procedures for preparing and processing accounting and financial information.

Our report to the Audit Committee includes the risks of material misstatement that, in our professional judgment, were of most significance in the audit of the annual financial statements of the current period and which therefore constitute key audit matters, which we are required to describe in this report.

We also provide the Audit Committee with the declaration provided for in Article 6 of Regulation (EU) No. 537/2014, confirming our independence within the meaning of the rules applicable in France such as they are set in particular by Articles L.822-10 to L.822-14 of the French Commercial Code and in the French Code of Ethics for Statutory Auditors. Where appropriate, we discuss any risks to our independence and the related safeguard measures with the Audit Committee.

Neuilly-sur-Seine and Paris-La Défense, March 23, 2023

The Statutory Auditors

PricewaterhouseCoopers Audit Emmanuel BENOIST Audit Mazars Emmanuel Dooseman Olivier Gatard





# ACCOUNTABILITY REPORT ENVIRONMENTAL AND SOCIAL RESPONSIBILITY 2022

7.1	Strategic outlines and organization	420
	of the ESR policy	432
7.1.1	Strategic pillars of ESR	432
7.1.2	ESR governance	434
7.1.3	ESR commitments	434
7.1.4	Contribution to the Sustainable Development Goals (SDGs)	435
7.1.5	Dialog with stakeholders	437
7.2	Business line contributions	
	to green and sustainable	
	growth	439
7.2.1	Sustainable growth: financing	
	the transformation in society	440
7.2.2	Financing the energy transition	
	and combating climate change	444
7.2.3	Preserving natural capital	450
7.3	Managing environmental,	
	social and governance risks	454
7.3.1	Incorporating ESG criteria in financing operations and investments	454
7.3.2	Duty of vigilance	456
7.3.3	Climate risks	458
7.3.4	Publication under the requirements of Article 8 of the regulation establishing taxonomy 2020/852	459

7	7.4	Managing our direct	
		environmental impact	460
7	7.4.1	Sustainable real estate	460
7	7.4.2	Digital sustainability	461
7	7.4.3	Promoting sustainable mobility	462
7	7.4.4	Management of resources	463
7	7.4.5	Developing green spaces	465
7	7.4.6	Waste reduction and sorting	465
7	7.4.7	Carbon footprint management	466
7	7.4.8	Responsible purchasing	467
7	7.5	Human Resources	
		management and employee	
		commitment	469
7	7.5.1	Human Resources and diversity	
		management	469
7	7.5.2	Employee engagement	477
_			
1	7.6	Reporting frameworks	101
		and methodology	481
		Methodological notes on indicators	481
		List of subsidiaries included in the ESR	
		reporting framework	483
_	7.7	Moderate assurance report	
		by one of the Statutory	
		Auditors on the verification	
		of a selected social	
			_
		and environmental information	
		as at December 31, 2022	485

# 7.1 Strategic outlines and organization of the ESR policy

# 7.1.1 Strategic pillars of ESR

As a significant player in the financing of the economy, Natixis intends to play a role in the transition to sustainable development and, through its business lines, contributes to creating value for all of its internal and external stakeholders.

ESR was one of the levers of the New Dimension strategic plan (2018-2020), and Natixis' ambition has been strengthened as part of the new plan by 2024, with the stated desire to strengthen our ambition to the energy transition and sustainable finance with a "Net Zero" alignment objective as part of Groupe BPCE's NZBA<sup>(1)</sup> commitment.

This commitment is accompanied by ambitious objectives in all Natixis business lines and functions:

 assert our status as financial partner of choice for our clients for their energy transition strategy, drawing on the expertise of our Green & Sustainable Hub, with an aim of multiplying Natixis CIB's Green Revenues<sup>(2)</sup> by 1.7 by 2024;

- positioning ESG at the heart of our Asset Management activities, with an ambition to manage half of our assets under management (AUM) in Art 8, 9<sup>(3)</sup> and equivalent by 2024;
- measuring and steering the climate impact internally by continuing to deploy the "Green Weighting Factor", and also by enabling public sector decarbonization trajectories to be monitored as part of Groupe BPCE's NZBA;
- offering our clients SRI finance solutions focused on natural and social capital;
- operate at a higher level of corporate responsibility, in particular for our direct impacts on the environment, with a 20% reduction in carbon footprint per employee.

# Our Social and Environmental Responsibility policy is focused on three key priorities



- (2) Green revenues: revenues from the Green and Sustainable Hub, from the Renewables sector and from clients and Green Weighting Factor dark green and medium green transactions.
- (3) Funds referred to as Article 8 or Article 9 within the meaning of Regulation (EU) No. 2019/2088 on information relating to sustainable development in the financial services sector (known as SFDR).

<sup>(1)</sup> Net Zero Banking Alliance, an international initiative aiming for carbon neutrality by 2050. Groupe BPCE has been a signatory since July 2021.

### Our key performance indicators for 2022

	RISK	DIRECT IMPACT TO ENVIRONMENT	SOCIAL	SOCIETAL
ASSET MANAGEMENT Share of assets under management in Art 8 and 9 <sup>(7)</sup>	Number of transactions analyzed by the ESR Risk team	Energy consumption per occupant in France <sup>(6)</sup>	Training hours per employee <sup>(6)</sup>	Number of employees involved in solidarity initiatives
36.7%	<b>450</b> υs. 365 in 2021	<b>3.35 Kwh</b> us. 2.43 Kwh in 2021	<b>17.3 hours</b> υs. 20.1 hours in 2021	<b>More than 1,500</b> υs. 2,300 in 2021
FINANCING Green Weighting Factor <sup>(2)</sup>	Share of assets most exposed to climate risk transition <sup>(4)</sup>	Share of supply of renewable electricity in France	Percentage of women among Company leaders <sup>(7)</sup>	
<b>27% Green</b> us. 24% in 2021		in France	31%	
<b>33%</b> Neutral <i>vs. 33% in 2021</i> <b>40%</b> Brown	<b>3.9%</b> us. 6.4% in 2021	<b>98%</b> υs. 93% in 2021	51%	
us. 44% in 2021 Share of renewable energies <sup>(3)</sup>	Amount of exposure to fossil fuels <sup>(5)</sup>	Carbon footprint Scope: France <sup>(6)</sup>	Share of employees working remotely <sup>(8)</sup>	
<b>80%</b> υs. 89% in 2021	€3.4bn us. €4.7bn in 2021	<b>5.99 TCO2eq/FTE</b> US. 6.84 TCO2eq/FTE in 2021	<b>90.1%</b> ບร. 87.1% in 2021	

 Percentage of assets under management 8 and 9 of affiliates (under EU SFDR Regulation) of Natixis Investment Managers (NIM). This Natixis indicator is published in Groupe BPCE's NFPS, which is reviewed by an independent third party (ITP) to provide a conclusion of moderate assurance.
 Environmental impact of the bank balance sheet rated by the Green Weighting Factor methodology excluding the financial sector, sovereigns and Global Markets (Natixis CIB scope). This Natixis indicator is published in Groupe BPCE's NFPS, which is reviewed by an independent third party (ITP) to provide a conclusion of moderate assurance.

(3) Share of renewable energies in the financing of electricity projects in the portfolio. This Natixis indicator is published in Groupe BPCE's NFPS, which is reviewed (a) Share of reference energies in the infancing of electricity projects in the polition. This Nativis indicator is published in Globpe Brocks in the Steween by an independent third party (ITP) to provide a conclusion of moderate assurance.
 (4) Percentage of outstandings rated "Dark Brown" under the Green Weighting Factor methodology (excluding the financial sector, Global Markets and sovereign).

(5) Amount of exposure to oil and gas from production and exploration activities.

(6) Employees on permanent and fixed-term contracts in the managed scope in France. This Natixis indicator was reviewed by a Statutory Auditor, providing a conclusion of moderate assurance.

(7) Percentage of women in the "Ambassador Leaders" circle. This Natixis indicator was reviewed by a Statutory Auditor, providing a conclusion of moderate assurance.

(8) Percentage of employees on permanent contracts with a remote working agreement at the end of 2022. Scope managed in France. This Natixis indicator was reviewed by a Statutory Auditor, providing a conclusion of moderate assurance.

# 7.1.2 ESR governance

Natixis ESR strategies and achievements are overseen at Board level by a dedicated ESR Committee, and validated at the executive level by an ESR Sponsors Committee that brings together senior executives from Natixis' business lines and functions around the Senior Management Committee.

To feed its thinking and steer the implementation of its strategy, ESR now relies on two steering Committees: one dedicated to internal ESR impacts and employee engagement, the other to sustainable business development and the management of ESR risks in our business lines.

At Natixis, ESR is managed by a dedicated department reporting directly to the General Counsel in charge of compliance, legal, sustainability, governance & regulatory affairs, a member of the Senior Management Committee. It is made up of 9 permanent employees who work with the support of a network of ESR correspondents in all business lines and functions, in France and in the various international platforms. With regard to the development of sustainable finance, the experts of the Green & Sustainable Hub (GSH) are also supported by a network of "Green Captains" within Corporate & Investment Banking.

In addition, to mobilize more broadly, in recent years Natixis has been increasing its training and awareness-raising sessions on sustainable development issues, for example with events on sustainable development weeks, or the deployment of a training portal dedicated to ESR. This year, it was enriched with training sessions targeting sustainable finance for all Natixis CIB employees and a dedicated module for identified employees in the Natixis CIB and Natixis IM business lines wishing to improve their skills on sustainability topics. In 2022, a group of volunteer employees wishing to take part in Natixis' ESR action plan was launched, the "ESR Runners".

Lastly, the ESR team works in close coordination with Groupe BPCE Sustainable Development Department, both in defining and monitoring strategic guidelines and in reporting consolidated ESR data at Group level. In 2022, the Sustainable Finance Center was created. Composed of experts in sustainable finance, and reporting to the Group's CSR Team, its missions are to propose initiatives to the Group's companies in terms of sustainable finance, to manage their implementation in the various business lines and to define the associated measurement tools, standards and policies.

# 7.1.3 ESR commitments

Natixis' ESR strategy is based on a set of international agreements and consultations within the banking industry, including:

- the United Nations Global Compact;
- the United Nations Principles for Responsible Investment (UN-PRI);
- the Principles for a Responsible Banking Sector (PRB);
- the Equator Principles;
- the OECD Guidelines for Multinational Enterprises;
- the Green Bond Principles and the Social Bond Principles (ICMA);
- the Climate Bonds Initiative;
- the Carbon Disclosure Project (CDP);
- the Diversity Charter;
- the Responsible Purchasing Policy;
- the Act4nature international policy.

Lastly, since 2021, Groupe BPCE has been a signatory of the GFANZ (Glasgow Financial Alliance for Net Zero) and Mirova is a member of the Net Zero Asset Managers Initiative.

# 2022 KEY EVENT

# Groupe BPCE sets its targets for reducing carbon emissions in energy sector financing by 2030

As part of its membership of the Net Zero Banking Alliance and in accordance with its ambition to align the trajectory of its portfolios with the objective of carbon neutrality by 2050, at the end of December 2022, Groupe BPCE published its intermediate targets for the energy sectors by 2030. The carbon intensity of the activities financed by Groupe BPCE in the electricity production sector will be below 138 gCO<sub>2</sub>e/kWh (target of the Net Zero Emissions scenario by 2050 according to the International Energy Agency) by 2030. In addition, Groupe BPCE will reduce by 30 % between 2020 and 2030, the carbon emissions from the end-use of the Oil and Gas (O&G) production activities it finances.

# 7.1.4 Contribution to the Sustainable Development Goals (SDGs)

Adopted in 2015 by the UN's 193 Member States at the sustainable development Summit in New York, the SDGs have become the benchmark for measuring progress by governments and private companies, including banks.

In this respect, Natixis has identified 13 SDGs to which its current contribution is set to expand in the years to come, through financing and investments or in its own daily operations.

The following table provides some examples.

	IN OUR BUSINESS LINES	IN OUR OPERATIONS and our solidarity programs
1 <sup>ND</sup> POVERTY <b>市</b> :市中市	Leader in solidarity asset management in favor of job creation and access to accommodation for people in need	Specific wage measures for the lowest salaries Engaging with associations to support the most disadvantaged people
3 GOOD HEALTH AND WELL-BEING	Exclusion of financing and investments in the tobacco industry Structuring of a Sanofi product to offer better access to drugs in low-income countries	Employee health monitoring and medical coverage Numerous initiatives to promote quality of life at work
4 QUALITY EDUCATION	Partner of the EDHECinfra Research Chair	Training programs to support the employability of employees Mentoring and coaching of young people with various associations, transfer of skills as part of the Congé Solidaire® with the Planète Urgence association
	Participation of Ostrum and Mirova in the "30% Club Investor Group" to promote gender equality in SBF120 governing bodies	Programs to ensure gender equality within the company Support of the association UN Women to develop the economic independence of women
6 CLEAN WATER AND SANITATION	Preservation of water resources with the "Sustainable ambition" product combining green bond with "Water & Ocean" index and the "Water" strategy of Thematics in asset management.	Partnership with the NGO "Actions contre la faim" for the construction of wells in rural communities in Liberia
7 AFFOREMALE AND CLEAN ENERGY	Major player in financing renewable energies in France and worldwide	Supply of "green" electricity and local production of renewable energy in our buildings Partnership with the NGO "Electriciens Sans Frontières", for the installation of solar panels in health centers
8 BEEENT HIGH AND ECONOMIC GROWTH	Issue of a social bond for CADES Relaunch label for the Dynamic Employment Integration funds managed by Mirova	Over 13,000 employees, more than 50% of whom work internationally, the majority employed locally Use of STPA companies and integration companies for certain services



	IN OUR BUSINESS LINES	IN OUR OPERATIONS and our solidarity programs
11 SUSTINAABLE CITIES	Financing of sustainable infrastructure (clean transport, green buildings) Management of the "Smart Cities" fund by DNCA	Environmental certifications of Natixis buildings in France and internationally Infrastructure developed in our buildings for active transport (bicycle parking) and electric vehicles (recharging stations)
12 RESPONSIBLE AND PRODUCTION AND PRODUCTION	Support for the circular economy in real estate and construction by AEW Strategy on the theme of the subscription economy developed by Thematics AM	Waste reduction, reuse of IT equipment and furniture Collection of games, toys, books with the Rejoué association Integration of social and environmental criteria in our purchases
13 CLIMATE	Internal Green Weighting Factor mechanism Exclusion of financing in the coal, oil, shale gas and oil deriving from oil sands	Real estate master plan and energy sobriety plan to reduce the energy consumption of buildings Mobility plan and travel policy to reduce the impact of transport
14 LEFE RELOW WARTER	"Althelia Sustainable Ocean Fund", dedicated to protecting oceans <sup>(1)</sup>	Beach or river clean-up operations by employees Partnership with the 7 <sup>th</sup> Continent Expedition association, which fights against plastic pollution in the oceans
15 UPE ON LAND	"Land Degradation Neutrality Fund" <sup>(2)</sup> , dedicated to neutrality in terms of land degradation Financing integrating criteria linked to natural capital	Development of green spaces in buildings Support from the Terre de Liens association to help farmers settle down and develop sustainable agriculture
17 PARTNERSHIPS FOR THE GOALS	UNEP Finance Impact – Principles for Responsible Banking and Act4nature international, Taskforce on Nature related Financial risk and Disclosure	Partnership with Paris Climate Action Biodiversity and member of Les Deux Rives circular district.

(1) https://www.mirova.com/en/funds/unlisted/3766/althelia-sustainable-ocean-fund

(2) https://www.unccd.int/land-and-life/land-degradation-neutrality/impact-investment-fund-degradation-neutrality/impact-investment-fund-degradation-neutrality/impact-investment-fund-degradation-neutrality/impact-investment-fund-degradation-neutrality/impact-

### 2022 KEY EVENT

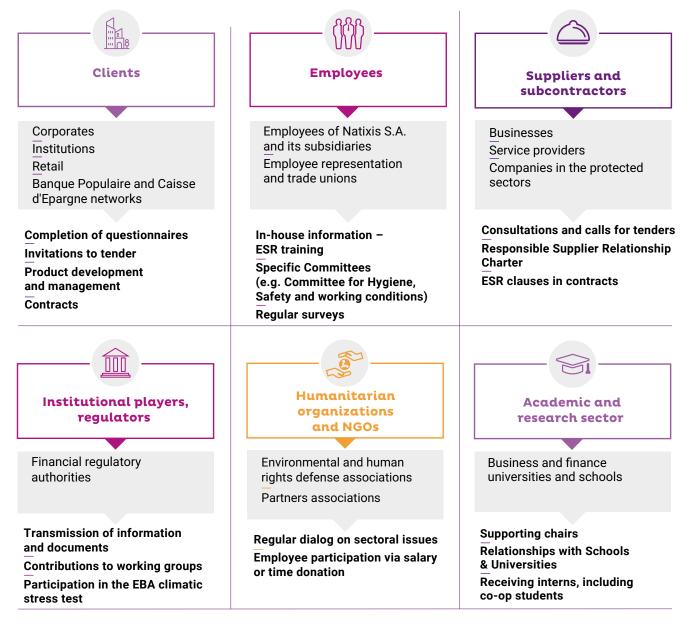
# Natixis drafted the report "PDBs' catalytic role in achieving the UN SDGs" with the International Development Finance Club

As part of the COP27 in Sharm El-Sheik, the International Development Finance Club (IDFC) published the report "PDBs' catalytic role in achieving the UN SDGs"\*. Natixis CIB was mandated by the IDFC in October 2021 to develop a "SDG alignment framework" for Public Development Banks. This report, written by Natixis' Green & Sustainable Hub, proposes a set of principles and provides guidance on the integration of the SDGs into the internal functioning and management of IDFC members, and more broadly into their activities.

\* https://www.idfc.org/wp-content/uploads/2022/12/cib-etude-green-hub-web-1dec-144dpi-compressed.pdf

# 7.1.5 Dialog with stakeholders

In the course of its business, Natixis has dealings with various stakeholders, including but not limited to:





### 2022 KEY EVENT

# Natixis CIB maintains an active dialog with the ICMA SLB International Capital Market Association - Sustainability Linked Bond<sup>(1)</sup> working group

In 2022, Natixis CIB co-chaired the ICMA SLB working group, composed of 150 members (investors, issuers and subscribers). The purpose of this working group is to propose guidance on how to identify, select and use "Key Performance Indicators" to structure "Sustainability-Linked Bonds". The purpose was to provide additional recommendations to market participants, arrangers, issuers and investors, in their design and assessment of SLBs with a sectoral entry point, in order to improve clarity and integrity.

As co-chair of this working group, Natixis CIB wishes to actively contribute to the establishment of robust market standards and thus increase market integrity. Natixis CIB will remain involved in the working group in 2023, to pursue this objective and bring new orientations to the SLB market.

#### RECOGNIZED EXPERTISE IN SUSTAINABLE FINANCE

The expertise of Natixis CIB's teams has long been recognized, with new awards for the "Green and Sustainable Hub" in 2022. For example, Natixis CIB was awarded the Investment Bank of the Year Award for "sustainability" and Investment Bank of the Year for sustainable bonds by The Banker (full list on the website https://gsh.cib.natixis.com/). In addition, the "Green Weighting Factor" internal management tool was also recognized several times, by being referenced in key reports in 2022 such as:

- The Perrier report<sup>(2)</sup>, commissioned by the French Ministry of Finance, which cites the "Green Weighting Factor". The report lists several market initiatives on transition and the climate and two of its recommendations make explicit reference to the GWF.
- The Green Weighting Factor, which is identified as a relevant tool for measuring the consistency of climate investments in the latest IPCC report<sup>(3)</sup>.

(1) International Capital Market Association – Sustainability-Linked Bond.

(2) Page 95 https://www.vie-public.fr/rapport/284351-rapport-perrier-place-financiere-de-paris-pour-la-transition-climatique

(3) Page 2 and 524 section climate finance https://report.ipcc.ch/ar6wg3/pdf/IPCC\_AR6\_WGIII\_FinalDraft\_FullReport.pdf

# 7.2 Business line contributions to green and sustainable growth

Natixis' business lines develop innovative financial products and services that serve the environmental and social objectives of its clients and, consequently, its own ESR ambitions.

These business lines rely on recognized teams at both Natixis CIB and Natixis IM.

Within Natixis CIB, the Green & Sustainable Hub (the Green Hub) works with each business line, providing expertise to clients and developing sustainable cross-asset financing and investment solutions to help them achieve their objectives and support them in their transitions. The Green Hub brings together a variety of experts located in France and abroad and is active in market associations contributing to the development of market standards such as the ICMA and the LMA (Loan Market Association). It also participates in regulatory bodies such as ESMA and EFRAG.

The multi-affiliate structure of Natixis IM also makes it possible to serve these transition objectives, the majority of which are signatories of the Responsible Investment Principles (PRI) and have integrated consideration of ESG criteria in their investment analysis and their decision-making processes. Some of its affiliates offer social or sustainable impact investment funds targeting themes focused on specific ESG issues, such as water management, job creation, smart cities or climate change (see below).

In line with this priority, Natixis has set itself the following objectives in its 2021-2024 strategic plan:

- multiplication of the Green Revenues of Natixis CIB by 1.7 by 2024;
- positioning of ESG at the heart of our Asset Management activities, with the aim of managing half of our AUM in Art. 8, 9 and equivalent<sup>(1)</sup>.

In addition, in 2022 Groupe BPCE set a target for reducing carbon emissions related to the financing of oil and gas production/extraction activities by  $2030^{(2)}$ .

	2022	2021	2020
Asset Management <sup>(3)</sup>			
Share of assets under management classified in Articles 8 and 9 $^{(1)}$	36.7%	33.4%	nc
Amounts invested in sustainable bonds <sup>(4)</sup>	€30.5bn	€24.3bn	€18.5bn
Amounts invested in natural capital strategies <sup>(5)</sup>	€534m	€458m	€467m
Corporate & Investment Banking			
Green Weighting Factor (portfolio environmental impact) <sup>(6)</sup>	Green : 27% Neutral : 33% Brown: 40%	Green: 24% Neutral: 33% Brown: 43% (pro-forma)	Green: 22% Neutral: 35% Brown: 43% (pro-forma)
Sustainable loans (part subscribed by natixis) <sup>(7)</sup>	€12.8bn	€6.24bn	€3.40bn
Sustainable bond issues (natixis arranged portion)	€12.1bn	€18.57bn	€11.95bn
Financing of the renewable electricity sector			
Renewable energy production financed (in %)	80%	89%	87%
Installed capacity of projects financed during the year	6.8 GW	6.8 GW	6.5 GW

(1) Percentage of assets under management 8 and 9 of Natixis Investment Managers (NIM) affiliates. This Natixis indicator was reviewed by an independent third party (ITO) in Groupe BPCE's NFPS, providing a conclusion of moderate assurance.

(2) https://newsroom.groupebpce.fr/
(2) % of total accept update segment (2022) (1.070 hillion (2021) (1.070) (1.070 hillion (2021) (1.0

(3) % of total assets under management (2022: €1,078 billion/2021: €1,245 billion).

(4) Including the long-term bonds of Ostrum AM, Mirova and DNCA.

(5) Mirova Natural Capital Strategies.

(6) % of total CIB gross exposures excluding financial sector, Global Markets and sovereigns at pro forma 2020 including changes in scope and methodology hedging carried out in 2021 (see Section 7.2.2 of this document). This Natixis indicator was reviewed by an ITP in Groupe BPCE's NFPS, providing a conclusion of moderate assurance.

(7) Annual production excluding securitization.



# 7.2.1 Sustainable growth: financing the transformation in society

# 7.2.1.1 Socially responsible investment

The affiliates of Natixis IM offer a range of solutions built on the conviction that ESG criteria can play an important role in identifying potential risks, seizing opportunities and generating returns for investors. Three levels of ESG criteria are available in the investment strategies applied by fund managers:

- responsible investment: systematic and binding integration of ESG criteria in the investment process (research, selection, portfolio construction, etc.) with the aim of ESG performance and improvement of the risk/return profile, while being accompanied by an active shareholding policy. These assets under management include assets qualified in Article 8<sup>(1)</sup>;
- sustainable investment: systematic and restrictive integration of ESG criteria in the investment process (research, selection, portfolio construction, etc.) while being accompanied by an active shareholding policy. This integration takes place through sustainable investments in economic activities that contribute to an environmental and/or social objective and in companies that follow good governance practices with ESG criteria. These assets under management include assets qualified in Article 8 and Article 9;
- impact investing: an investment strategy that enables the achievement of environmental and societal challenges, in line with international reference frameworks such as those defined by the United Nations SDGs. This strategy is based on the pillars of intentionality, additionality and impact measurability as defined by reference standards such as the IFC (Operating Principles for Impact Management), the GIIN (Global Impact Investing Network), Finance for Tomorrow, etc. These assets under management include assets qualified in Article 9<sup>(1)</sup>.

Two other classifications, which can be found in the aforementioned categories, allow to further detail these strategies:

- thematic investment: investment strategy focused exclusively on specific thematic sectors or industries. These thematic strategies may include responsible, sustainable or impact investment approaches as defined above, as long as they aim at a targeted theme (i.e. biodiversity, climate transition, social inequality, etc.);
- certification: funds certified by recognized third parties (the French SRI label, Greenfin, Finansol, Febelfin, LuxFlag ESG, Nordic Swan EcoLabel, FNG Siegel).

The European SFDR (Sustainable Finance Disclosure Regulation) has been in force since 2021. This regulation on "the publication of information on sustainability in the Financial Services sector" aims to ensure greater transparency and requirements around financial products presented as sustainable by investment companies. It proposes a new classification of investment products that claim to be virtuous from an environmental and socially responsible point of view.

The regulation defines three types of products<sup>(2)</sup>:

 so-called "Article 9" investments, which have a sustainable investment objective;

- so-called "Article 8" investments, which declare the consideration of social and/or environmental criteria;
- so-called "Article 6" investments that do not have a sustainable investment objective and do not claim to take ESG criteria into account. These are all other investments that are neither "Article 8" nor "Article 9".

Natixis IM supports the transparency objective of this regulation and has put in place a governance system to ensure the integration of best practices by affiliates and alignment and compliance with the regulation for the products they offer within the European Union.

In 2022, Natixis IM, which groups the expertise of around twenty affiliate Asset Management companies around the world and ranks among the world's biggest asset managers (nearly  $\leq$ 1,078 billion in assets under management as at December 31, 2022), pursued its pledge to take ESG issues into consideration in the investment models developed by its affiliates. The integration of ESG criteria is thus progressing throughout the management of Natixis IM's affiliates. As a result, Natixis IM funds qualified under Article 8<sup>(1)</sup> totaled nearly  $\leq$ 367 billion, and those qualified under Article 9<sup>(1)</sup> nearly  $\leq$ 30 billion at December 31, 2022.

In addition, all of Natixis Wealth Management's expertise (financial management, real estate, Private Equity) includes ESG strategies according to the SFDR classification, Article 8 or 9<sup>(1)</sup>. These represent more than 75% of the product and service offerings recommended by Natixis Wealth Management. In comparison, only 55% of distributable products and services in France reach this level of classification.

In 2022, Natixis Wealth Management (NWM) promoted the "Mirova Environment Acceleration Capital" fund to its private clients. MEAC is an impact Private Equity fund. This fund is classified as Article 9<sup>(1)</sup> under the SFDR regulations. MEAC invests in growth-phase companies with innovative solutions and technologies, mainly located in Europe (up to 20% outside Europe).

Traditionally reserved for institutional clients, in exchange for a minimum subscription of  $\in 100,000$  and capital investment over 10 to 12 years, NWM clients were able to access this opportunity.

### **Exclusion policies**

Some of Natixis' affiliates apply exclusion policies for sectors and issuers that do not respect certain human rights and fundamental principles of corporate responsibility. Dorval, DNCA, Ostrum AM, Mirova, Seeyond, Thematics AM and Ossiam are implementing these commitments in their investments, in full compliance with their fiduciary duties towards their clients. The following are excluded:

- controversial weapons;
- tobacco;
- companies deemed the worst offenders (which do not observe the principles of the United Nations Global Compact or the OECD Guidelines for Multinational Enterprises);
- blacklisted countries (those on the FATF list or under embargo).

<sup>(1)</sup> Within the meaning of EU Regulation 2019/2088 on information relating to sustainable development in the financial services sector, known as SFDR

<sup>(2)</sup> Definition taken from the French Financial Markets Authority (Autorité des marchés financiers - AMF) website

### Voting and engagement policies

A company's performance may be improved by the investments it makes in its employees, clients, communities and the environment. Thus, Natixis IM considers that the consideration of ESG factors and the impact of a company's activities on society, climate change and ecological ecosystems in the analysis process leads to better informed investment decisions and higher financial returns. This goes beyond simply excluding companies with unsustainable or unethical practices, and selecting impactful projects and companies driving change. A sustainable and responsible investment strategy also includes engagement and voting policies aligned with these objectives.

In this respect, the consideration of climate risks is explicitly mentioned in the voting policies of many affiliates such as Mirova, Ostrum, DNCA and Ossiam. Dorval and AEW Europe also closely monitor the greenhouse gas emissions of portfolio companies.

Our affiliates also take other environmental themes into account, such as biodiversity (Mirova, Ostrum, Thematics, DNCA), energy consumption (AEW), waste management (Thematics, DNCA) and water management (DNCA).

With regard to social issues, several affiliates seek to promote diversity (Mirova, Ossiam, AEW, MV Credit, Seventure, Flexstone Partners, Vauban IP). In the United States, where diversity is also a major issue, the LoomisSayles voting policy promotes the publication of data on diversity for the companies involved.

Other social aspects such as fair compensation and in particular the gender gap (Mirova, DNCA, Ostrum) are also highlighted. The social climate within companies, health and safety, the human factor and working conditions in the supply chain, the impact on local communities, but also the protection of consumer rights (cybersecurity management and personal data) are also important factors taken into account by affiliates in their voting policies.

Thus, the use of engagement and voting are part of sustainable and responsible management practices in order to encourage portfolio companies to help resolve some of the environmental and social issues, to position themselves to benefit from the macro-economic transitions that may arise and to mitigate the ESG risks to which the Company is exposed.

Unlike exclusion, engagement and voting therefore enable NIM's affiliates to contribute to the progress of the companies in the portfolio on environmental and social issues.

Our role as active investors is to hold companies and management teams accountable for their actions and their impact on their ecosystem and to work actively with companies to strengthen strategies and investments taking into account climate issues, environmental and societal issues in order to boost the Company's performance.

Thus, our relationships with our clients, with portfolio companies and our active participation in coalitions and international initiatives enable our Group, both at the level of Natixis IM and our affiliates, to promote our convictions and our vision. in terms of sustainable investment and on the international stage.

### Distribution of assets under management of Natixis IM and its affiliates in 2022

The allocation of the assets of our funds is established according to the methodologies in force to date and in accordance with the management processes. These methodologies are subject to change.

		Funds classified under the Sustainable Finance Disclosure Regulation (SFDR) 31/12/2022				Labeled funds (1)		
List of NIM affiliates <sup>(2)</sup>	Total outstandings (in billions of euros)	Article 6 <sup>(3)</sup>	Article 8 (4)	Article 9 <sup>(5)</sup>	Amount of assets under management in Art. 8 and 9 (in billions of euros)	% of assets under management in Art. 8 and 9/total outstandings	Amount of assets under management (in billions of euros)	% of assets under management
Harris Associates		3.9						
Loomis Sayles	264.3	9.8	6.9		6.9	2.6%	0.4	0.2%
AEW	29.6							
Vaughan	12.8	1.0						
Gateway	8.1							
Alpha Simplex	7.7							
NIM Solutions US	33.8							
WCM	67.6		1.6		1.6	2.3%		
Ostrum AM	373.6	85.8	285.4		285.4	76.4%	68.4	18.3%
Seeyond	7.3	3.2	4.1		4.1	56.7%	2.7	37.1%
Mirova	27.2		0.7	23.6	24.3	89.3%	16.0	59.0%
Dorval	1.3	0.2	1.1		1.1	84.7%	1.1	84.7%
Ossiam	7.8	4.8	2.9		2.9	37.9%	1.1	14.3%
DNCA Finance	27.9	3.0	23.7	1.1	24.8	89.1%	16.8	60.2%
Vega IM	11.6	3.2	7.7		7.7	65.9%	3.8	32.2%
AEW Europe	37.9	20.3	15.5	0.0	15.5	40.7%	1.6	4.1%
Thematics	2.7		1.8	0.9	2.7	99.1%	2.0	73.0%
IML	2.9							
Natixis IM Singapore Limited	0.3	0.1	0.2		0.2	65.3%		
Seventure Partners	0.9	0.9	0.0	0.0	0.0	1.8%		
Naxicap Partners	6.8	6.4	0.4		0.4	5.7%		
Flexstone Partners	5.4	1.6	0.3		0.3	6.4%		

# Funds classified under the Sustainable Finance Disclosure Regulation (SFDR)

		31/12/2022						Labelea funas (%		
List of NIM affiliates <sup>(2)</sup>	Total outstandings (in billions of euros)	Article 6 <sup>(3)</sup>	Article 8 <sup>(4)</sup>	Article 9 <sup>(5)</sup>	Amount of assets under management in Art. 8 and 9 (in billions of euros)	% of assets under management in Art. 8 and 9/total outstandings	Amount of assets under management (in billions of euros)	% of assets under management		
Vauban	7.4		7.4		7.4	100.0%				
MV Credit	4.4	4.4								
Solutions International	40.6	30.0	7.2	3.3	10.5	25.9%	5.6	13.7%		
TOTAL	1,078.8	178.8	366.9	29.3	396.3	36.7%	119.4	11.1%		

(1) Examples of labels in Europe: SRI Label (France), FNG-Siegel (Switzerland, Austria and Germany), Green Fin, LuxFLAG (Luxembourg), Febelfun QS.

(2) For all affiliates, the assets reported in the SFDR classification are only the assets distributed in the European Union.

(3) Concerns financial products that do not promote environmental and/or social characteristics and that do not have a sustainable investment objective and that do not meet the definition of Articles 8 and 9.

(4) Concerns products that promote, among other characteristics, environmental and/or social characteristics or a combination of these characteristics, provided that the companies in which the investments are made apply good governance practices, i.e. the integration of ESG criteria in investment decisions.

(5) Concerns financial products that pursue a sustainable investment objective assessed through indicators.

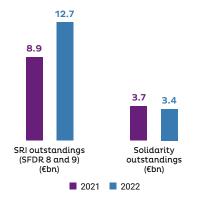
# 7.2.1.2 Solidarity investment

Natixis offers a range of SRI and solidarity-based employee savings schemes via Natixis Interépargne, a pioneer in responsible, solidarity-based employee savings. Natixis Interépargne was the first company to offer its clients responsible and solidarity employee share ownership plans (FCPE).

Natixis Interepargne has embedded sustainability in employee & retirement saving schemes in France with more than €3.5 billion AUM that positions it as a leading player in this category <sup>(1)</sup> in assets. Assets under custody account for 26.9% of this market in France, valued at €13.1 billion by the Association Française de la Gestion Financière (AFG).

In addition, Natixis Interépargne offers more than 3.2 million savers who trust it the opportunity to invest in SRI and Solidarity funds managed by Natixis Investment Managers International.

# Evolution of Natixis Interépargne solidarity and SRI company savings<sup>(2)</sup>



The amount of solidarity-based employee savings schemes outstandings has grown rapidly, more than doubling<sup>(3)</sup> from €6.2 billion to more than €13 billion between the end of 2016 and June 2022. At Natixis Interépargne, the Impact SRI "Rendement Solidaire" fund has accumulated more than €1 billion in outstandings, a sign of the attractiveness of this type of fund. Employee savings schemes remain the leading contributor to solidarity-based finance with 57.5%<sup>(4)</sup> of solidarity-based loans contributed via this method of savings.

I abeled funds (1)

Natixis Interépargne's savings inflows and Mirova's portfolio management expertise combine to provide financing for sustainable and solidarity-based projects. Projects such as these are developed by investing in companies that strictly observe ESG criteria, or by allocating resources to entities in the social and solidarity-based economy.

Mirova's "Insertion Emplois Dynamique" fund, which was launched in 1994, was one of the first solidarity-based "90/10" funds dedicated to job creation in France. The solidarity allocation (10% of assets) finances structures with a positive social impact across the country in conjunction with France Active, while the equity allocation (90% of assets) has invested since 2014 in listed companies planning to create jobs in France over three years, based on analysis performed by Mirova.

This fund was awarded the "Relance" label launched in October 2020 by the French Treasury: this label aims to direct French savings towards investment vehicles that support the economic recovery plan unveiled by the French Government following the COVID-19 crisis. In 2022, the fund had close to €1 billion in assets under management. The "Impact Actions Emploi Solidaire FCPE" marketed by Natixis Interépargne, feeder of the IED fund, actively contributes to the collection of the IED fund with outstandings of more than €150 million at the end of 2022.

Mirova manages €5.4 billion in solidarity-based assets and remains the leading savings manager in solidarity investment.

(4) Source: Barometer of solidarity-based finance FAIR - La Croix - 2022-2023 edition.

<sup>(1)</sup> AFG figures at 30/06/2022.

<sup>(2)</sup> Any fund that mentions a management policy under the label in question in its legal documentation is considered to be "labeled".

<sup>(3)</sup> Source: AFG figures.

# 7.2.1.3 Social impact financing

So-called sustainable bonds raise funds that may only be used to finance or refinance a series of green or social projects (only social projects for so-called social bonds).

The projects financed by social bonds and sustainable bonds include vital infrastructures such as access to clean water, access to basic services like education and healthcare and maintaining or developing employment.

The volume of social bonds issued in 2022 represents an amount of US $152 \text{ billion}^{(1)}$ .

The market is slowing down and remains modest in size compared to the sustainable bond market, representing only around 11%.

This decrease in the social bonds compartment (around -40%) is mainly due to the decrease in funding requirements post-Covid-19.

In 2022, Natixis took part in the arrangement for the issue of 10 "social bonds" transactions with a total size of US\$18.8 billion. The portion arranged by Natixis CIB amounted to US\$3.5 billion, thanks to the joint work of the DCM (Debt Capital Market) and the "Green Hub" origination teams in 2022.

## 2022 KEY EVENT

# Sustainability-linked bond Sanofi

In 2022, Sanofi, the leading French biopharmaceutical company, issued a bond indexed to a sustainable development indicator (Sustainability-linked bond). Natixis acted as Joint Global Coordinator and Joint Sustainability Structurer for this transaction.

The Sustainability-linked bond is based on a social KPI: the supply by Sanofi Global Health (SGH) of essential drugs to fight against non-communicable diseases in low-income countries. The goal is to provide treatment to 1.5 million patients by the end of 2026 from 2022.

On April 26, 2022, the Caisse d'Amortissement de la Dette Sociale (CADES), the State agency responsible for the financing and amortization of the French social debt, issued an historic  $\in$ 5 billion in 10-year social bonds.

Natixis participated in the transaction as Sustainability Advisor and Joint Bookrunner. The proceeds of the sale will be used to finance or refinance social expenses eligible for the Social Bond Framework. Thanks to this operation, CADES achieved 40% of its financing target of €40 billion for 2022.

In the Asset Management business line, dedicated funds also aim to have a positive social impact.

Thus, the Mirova "Insertion Emploi Dynamique" fund invests both in listed equities and in the solidarity economy. It aims to support job creation in France across its entire investment spectrum: the equity segment (90%) invests in listed companies with dynamic job creation in France. The solidarity pocket (10% maximum), in collaboration with France Active, finances social utility structures in France.

The Ostrum Global Sustainable Transition Bonds fund has several objectives, including preserving local economies, reducing the carbon footprint, promoting social impact and preserving ecosystems. The fund's investment process applies a proprietary methodology that analyzes and rates securities, in terms of both the projects financed and the issuers. This rating is enhanced by a new indicator called the "Fair Transition Index", which pays particular attention to the best practices of issuers in social matters, as well as in terms of regional development.

#### 2022 KEY EVENT

# Natixis supports the Institut Pasteur and the ecological transition with "Opportunité Juin 2022"

In June 2022, Natixis Wealth Management successfully marketed an investment product structured by Natixis CIB to finance or refinance renewable energy projects, including a donation to the Institut Pasteur to support its "Explore program". The "June 2022 Opportunity" investment product is a green debt security to support the ecological transition. The amounts invested will be used to finance or refinance projects for photovoltaic parks or hydraulic power plants, wind turbines and biomass recovery, meeting strict eligibility and traceability criteria and in accordance with the methodology validated by VigeoEiris.

It also includes a charitable dimension, since Natixis CIB made a donation of 0.20% of the total shares invested to the Institut Pasteur – exempt from tax benefits.



# 7.2.2 Financing the energy transition and combating climate change

# 7.2.2.1 Green Weighting Factor: an innovative solution to measure and steer the temperature of the financing portfolio

## Alignment of Corporate & Investment Banking's financing portfolios on a carbon neutral trajectory

Natixis CIB continues to roll out the Green Weighting Factor (GWF), its proprietary model for measuring and managing its climate impact. It has strengthened the methods used to color its portfolio and its credit decisions and extended its scope of coverage, namely 91% of financing activities. The Green Weighting Factor will feed into the measurement of decarbonization targets and sectoral objectives defined by Groupe BPCE as part of the NZBA.

The operational management framework for Natixis CIB's climate trajectory will now be based on two complementary and interdependent indicators: the Green Weighting Factor, an internal steering tool to guide operational financing decisions and, externally, the monitoring of public sector decarbonization trajectories at Groupe BPCE level as part of its NZBA commitment.

After the acquisition of the minority interests of Natixis by BPCE in 2021, it is naturally at Groupe BPCE level that the external decarbonization targets are defined and communicated according to the framework proposed by the NZBA, in order to adapt to market practices and contribute to the collective effort of harmonization and comparability of climate-related efforts within the banking sector.

### GWF in a few words

Since 2018, Natixis CIB has chosen to make the management of its climate trajectory an operational issue. Natixis CIB was the first bank in the world to actively measure and manage the climate impact of its financing portfolios.

Thus, it has developed the Green Weighting Factor tool. The GWF makes it possible, on a rating scale composed of seven colors ranging from dark brown to dark green, to determine the climate performance while taking into account the risk of the most material non-climate environmental externalities (water, waste, biodiversity, pollution) of all its financing outside the financial sector<sup>(1)</sup>.

The GWF Color Rating of each transaction is the result of a life cycle approach: the assessment, therefore, covers Scope 1 to Scope 3 (upstream and downstream) greenhouse gas emissions for all

high-impact sectors, as well as the decarbonizing power of companies' products and activities (reduced and/or avoided emissions for their clients). Thus, the calculations and projections carried out as part of Groupe BPCE's NZBA commitment will be based on the data used in producing the GWF.

This assessment is carried out on a granular basis for each of the financing exposures on the balance sheet for all banking products (loans, guarantees, sureties, documentary credits) regardless of their maturity, in all geographies and all business sectors with the exception of the financial sector and administrations. At the end of 2022, the coverage ratio of the GWF scope ( $\in$ 124 billion in balance sheet exposures) was 91% (vs. 77% in 2020).

The choice to use a seven-color scale is due to Natixis CIB's desire to assess the granularity and progressiveness of transition dynamics for all players. The nuances and differentiation of treatment made possible by these seven levels help Natixis CIB in its main vocation in terms of climate change: to support its clients and the economies in which it operates in the various stages of their transition, taking into account the various starting points, paces and momentum.

The assessment methodology distinguishes between:

- non-dedicated financing (when the purpose of the transaction is not specific) for which a dynamic analysis is carried out of each client according to its emissions (induced, reduced and avoided), decarbonization strategy, future trajectory and exposure to negative environmental non-climate externalities. These assessments are carried out by Carbone 4 Finance on the basis of public and non-public data;
- dedicated financing (projects, assets, products or commodities). The rating is determined by a decision tree specific to each sector/technology, developed in collaboration with the external firms, Icare by BearingPoint and Quantis.

The valuation methodologies of our portfolio are constantly evolving, and have not yet stabilized. Thus, they are based on changes and improvements made to the scope of coverage, adaptation to changes in science or market standards, and an increase in the quality of available data.

(1) The exclusion of the financial sector from the outset is due to the lack of granular public information allowing a robust detailed analysis of the climate performance on all relevant scopes of the sector's players. Major changes in ESG disclosure regulations may change this position in the coming years.

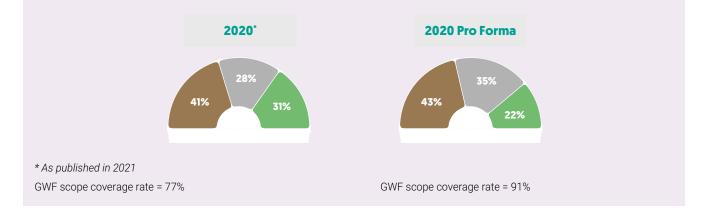
#### 2020 PRO FORMA

Deeply rooted in an approach of rigor and innovation, Natixis CIB has gradually supplemented the GWF tool by taking into account changes in market standards. Over the last two years, the implementation of this active steering has resulted in:

- an adjustment to the metric: transition from risk-weighted assets (RWA) modeling and steering to exposure-based steering;
- scope adjustments: extension of the scope of financing covered by the GWF (Acquisition, Export, SECM, etc.), extension of the client coverage rate, exclusion of the scope of market activities;
- methodological adjustments: continuous improvement process to identify the purpose of financing and adapt to initial feedback based on the availability and quality of the data in particular.

All of these changes and a more detailed analysis of our portfolio resulted in the calculation of a pro-forma of the 2020 starting point.

Pro forma Color mix of the 2020 GWF color scope vs. announcements in 2021:



# The GWF, a steering tool at the heart of Natixis CIB

The GWF has gradually become the operational steering tool for the decarbonization of the Corporate & Investment Banking financing portfolio.

As part of the implementation of global and decentralized steering governance, it is at the heart of the implementation of the various levers and tools of its transition plan: from fueling the strategic dialogue with our clients, to credit decision-making at the transactional level, strategic and commercial planning, capital allocation, active management of our portfolio, management of our risk appetite to frameworks for assessing the individual performance of the financing origination teams.

Since its operational launch in 2019, the GWF has been at the origin of a cultural transformation within Natixis CIB, making the steering of the climate trajectory of our financing a challenge for all.

### GWF serving carbon neutrality

In line with its commitment to align the trajectory of its portfolios with the objective of carbon neutrality by 2050, Groupe BPCE joined the Net Zero Banking Alliance (NZBA) initiative in 2021. This approach involves the setting of decarbonization targets for nine sectors framed by methodologies recommended by the NZBA in order to ensure a minimum of comparability between players.

These sectoral targets are communicated in greenhouse gas (CO2e) emissions reduction targets, expressed in physical carbon intensity or absolute emissions over the emission scopes considered most relevant for each of the sectors concerned. The recommended carbon footprint indicators can also be compared to Net Zero market scenarios.

The Green Weighting Factor, and in particular the climate performance component, has largely contributed to the definition of decarbonization targets for the electricity production and upstream oil and gas activities. The GWF contains the data needed to calculate or estimate the carbon footprint indicators recommended by the NZBA.

In order to adapt to market standards and contribute to the collective effort of harmonization and comparability, Natixis CIB has decided to replace the communication of its initial objectives expressed in color and temperature mix for 2024 with NZBA sector targets by 2030.

Thus, the operational steering framework for Natixis CIB's climate trajectory will now be based on two complementary and interdependent frameworks: the Green Weighting Factor, an internal steering tool to guide operational financing decisions and, externally, the monitoring of public sector decarbonization trajectories under the NZBA. These two flagship frameworks are supplemented by operational monitoring of certain key transition drivers for Natixis CIB.



### Change in Natixis CIB's color mix



\* See dedicated box.

The change in the color mix over 2020-2022 above shows the significant increase in the "green" portion of the portfolio to the detriment of the "brown" portion.

This change in 2020/2022 was fueled, in particular, by the deployment of a proactive strategy for financing activities in the oil and gas sectors with: the almost complete phase-out of shale oil and gas in the United States, the gradual rebalancing of our hydrocarbon mix towards more gas and less oil, the gradual reduction of our exposure to national or major oil companies that are least committed to a transition process. On the green side, the period saw a significant increase in our outstandings on renewable energies and transition metals.

2022 was a peculiar year. The geopolitical context has disrupted the challenges of energy sovereignty, at the same time as the extreme volatility of the price of commodities has been reflected in the financing and/or hedging needs of our clients in order to ensure the continuity of their operations and security of supply in Europe, in an environment of controlled risks.

Also, the maturity and finesse of analysis acquired during these first active steering exercises encourage us to take better account of economic and geopolitical realities, on which the pace of our transformation is highly dependent.

The decarbonization trajectory of our balance sheet must, therefore, take into account exogenous factors of a geopolitical, macro-economic and technological nature. In this context, our priority transition lever lies in the targeted allocation of our capital, when setting up new financing ("new production"), to activities or assets undergoing transformation, or which are by nature low-carbon (see section "NZBA indicators").

Our objectives in respect of NZBA commitments, particularly in oil and gas, as well as the close monitoring of technological developments at scale and in particular the development of green hydrogen, are all factors favoring the continued pursuit of our objectives.

The momentum initiated between 2020 and 2022 allows us to reaffirm our long-term ambition of Net Zero alignment by 2050, as evidenced, in particular, by the deployment of our interim NZBA commitments by 2030.

# 7.2.2.2 Financing and investment in renewable energy

Between 2022 and 2027, global renewable electricity production capacity is expected to increase by 2,400 gigawatts (GW), the equivalent of China's electricity output today. Photovoltaic capacity is expected to triple over this period, making it the leading source of electricity production in the world. Wind capacity is expected to double. In Europe, by 2027, installed renewable capacity is expected to be twice that of the last five years. The United States, China and India are also accelerating. China should thus account for half of the new capacity installed in the coming years (source: Renewable Energy Market Outlook for 2022 and 2023, IAE, May 2022).

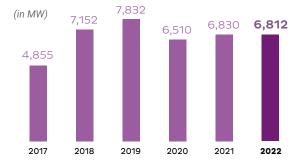
In 2022, Natixis once again positioned itself as a leading player in renewable energy financing. Natixis ranks fourth in the world ranking of MLA banks in infrastructure financing in renewable energy (*source IJGlobal*).

Natixis CIB financed twenty-five new projects in 2022 representing an installed capacity of 6,812 MW for a total amount arranged by Natixis of  $\notin$ 2.2 billion:

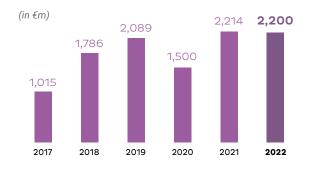
- nine onshore wind farms with a total capacity of 3,890 MW;
- fifteen PV and concentrated solar power projects with a capacity of 2,922 MW;
- one green hydrogen project.

Renewable energy accounted for more than 80% of total new financing granted by CIB in the electricity production sector in 2022.

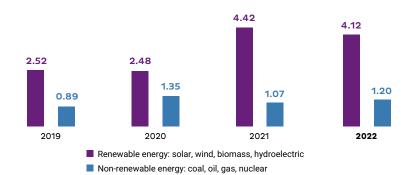
# Total installed capacity of renewable energy projects financed by Natixis per year



Amount arranged by Natixis for renewable energy projects per year

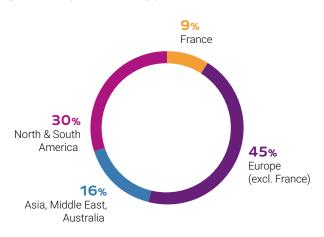


# Portfolio exposure to renewable and non-renewable energies per year (in billions of euros)

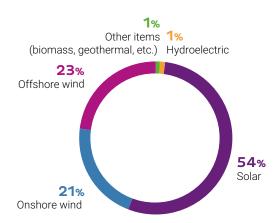




# Regional breakdown of the renewable energy portfolio (% of outstandings)



# Sector breakdown of the renewable energy portfolio (% of outstandings)



Natixis IM finances renewable energy via the investment funds proposed by its affiliates.

In September 2022, Mirova announced that it had completed the fund raising for Mirova Energy Transition 5\* (MET 5), its fifth equity investment fund in energy transition infrastructures, at  $\in$ 1.6 billion. With this fundraising, Mirova continues its growth and reaffirms its positioning as a major European player in renewable energy, storage and low-carbon mobility.

At the end of 2022, assets under management for its renewable energy transition infrastructure funds represented nearly €2 billion. Mirova has invested in more than 330 projects for a total of more than 6.5 GW of installed production capacity across Europe and Asia.

\* MIROVA ENERGY TRANSITION 5 is a Société de Libre Partenariat (SLP) under French law, open to subscription by eligible investors as defined in its regulations. Mirova is the Asset Management company. This fund is not subject to approval by a supervisory authority. Capital loss risk, market risk, industrial and public counterparty risk, credit risk, liquidity risk, project risk, operational risk, compliance risk, legal and regulatory risk, financial risk, network risk electricity, valuation risk, transaction flow risk.

https://www.mirova.com/fr/news/mirova-termine-levee-cinquieme-fonds-infrastructures-transition-energetique

## 2022 KEY EVENT

# Acquisition of SunFunder by Mirova

In June 2022, Mirova announced the acquisition of SunFunder, a specialist in clean energy and climate investments in emerging markets, which finances renewable energy projects in Africa and Asia.

SunFunder has completed investments of more than \$165 million in 58 companies that deploy clean energy and has helped to improve access to solar energy for more than 10 million people, mainly in East and West Africa, before extending its expertise to other emerging markets, including South-East Asia.

# 7.2.2.3 Financing and investment in sustainable mobility and cities

Natixis is a benchmark bank in the financing of sustainable infrastructure, such as real estate projects recognized for their environmental performance, or the development of low-carbon modes of transport.

## Sustainable Real estate

In 2022, Natixis CIB's teams confirmed their positioning on the financing of sustainable transactions, with a total of 14 operations completed.

In real estate Asset Management, AEW CILOGER continued its efforts to certify its portfolio assets in 2022. Its buildings received BREEAM on construction, LEED existing building, HQE in use, BREEAM in use, BBCA (low-carbon building) or BEPOS (positive energy building) certification. In 2022, seven funds took part in the assessment of the Global Real Estate Sustainability Benchmark (GRESB), which covers both environmental (measures to reduce the environmental footprint) and social (stakeholder relations and social impact of activities) and governance (policies and procedures). Seven funds were awarded the Green Star level in 2022, showing an improvement in the rating compared to 2021, including one logistics fund that achieved the five-star level and was ranked first in its category in Europe. In addition, AEW obtained the SRI real estate label in 2022 for four new funds.

## Sustainable mobility

Mobility is crucial to human development. Moving goods and people allows access to goods and services, in particular housing, employment, healthcare, education and culture. However, this has an impact on climate change, air quality, the use of fossil fuels, biodiversity, and health. Transport growth projections expect the number of air passengers to double by 2040 and that there will be nearly 2 billion vehicles in circulation by 2050. Natixis is committed, through its financing and investment activities, to supporting sustainable, low carbon transport solutions.

### 2022 KEY EVENT

# Support for sustainable mobility in Australia

Natixis CIB participated in the financing of Reliance Rail's "Green and Sustainability-Linked Loan", an Australian railway project. This operation is one of the first on the Asia-Pacific market, to be certified both "green" (certified by the Climate Bond Initiative according to its low-carbon transport criteria) and also "sustainability-linked". A distinguishing feature of Reliance Rail's Green & Sustainability Linked Loan (GSLL) is that any margin savings must be used exclusively to finance sustainability improvements rather than to reduce net financing costs.

In October 2022, SNCF S.A., the French public company leader in the mobility business, issued a Green Bond of €500 million with a five-year maturity, in which Natixis participated as Joint Bookrunner.

The proceeds of the transaction will finance eligible green investments in accordance with SNCF's Green Bond Framework. The framework was initially created to develop investments in French rail infrastructure and was extended in 2021 to rolling stock, making it the first green bond program covering both infrastructure and operations. Eligible green projects are self-financed projects supporting zero-emission transport as they support optimal use of rail transport.

## 7.2.2.4 Green bonds and green loans

Green bond issuers undertake to use the funds raised to finance projects with a positive impact on the environment. Unlike traditional bonds which can finance all the issuer's activities, a green bond finances traceable investments to improve environmental performance such as energy efficiency, renewable energy, sustainable transport or water management. In 2022, the green and sustainable finance market is still dynamic with a volume of issues of more than US\$1.3 trillion in related debt instruments (loans, bonds and securitizations). However, this volume was down for the first time compared to the previous year (around 30%), in line with the market. As of the end of 2022, the green bonds market totaled US\$522 billion<sup>(1)</sup>.

NCIB arranged 54 green bond issues, for a total arranged amount of \$53.8 billion, confirming a solid positioning in this market, and support for new markets and technical innovations.

Thus, in Mexico, Natixis CIB acted as "Sole Sustainable Structuring Advisor" on the first sustainable bonds of the local Treasury. Issued with a syndicate of several banks and maturities of two and six years for a total of MXN 20 billion pesos (US\$980 million). This is the fourth time that Mexico has entered the sustainable bond market and it is the first time that Natixis CIB has acted in a local currency issue in Latin America.

This transaction is intended to encourage sustainable investment in Mexico and is part of the federal government's strategy to achieve the United Nations Sustainable Development Goals. In addition to meeting these criteria, this new instrument also aims to improve the pricing process, liquidity, depth and sustainable local market development.

### **2022 KEY EVENT**

# Financing of a non-intermittent renewable energy production project

In 2022, Natixis CIB completed its first renewable financing in India, as part of the RTC (Round-the-Clock) Renew project.

This project – the first of its kind – aims to bridge the gap in renewable energy production, by combining several sources of electricity, generated by solar and wind energy, distributed in three different states of India. With a total capacity of 1,300 MW, the project will produce 400 MW of electricity 24 hours a day.

# 7.2.2.5 Development of innovations for a low-carbon transition

Structured solutions based on the indices developed since 2015 have been proposed with innovative forms – structured notes, Green Bonds and Equity-linked Bonds – to meet the need for investment in sectors contributing to the energy and ecological transition with a range of solutions for both retail and institutional investors in different geographical regions.

### **2022 KEY EVENT**

# Implementation of a new tool, ESG and Climate Portfolio Clarity

In 2022, Natixis IM International Solutions set up ESG and Climate Portfolio Clarity, a platform for analyzing portfolios in terms of exposure to both physical and transition climate risks.

The Portfolio Clarity tool enables:

- carbon footprint management;
- the comparison and analysis of climate scenarios (transition risks and physical risks);
- analysis of exposure to the most impactful assets;
- the identification of solutions for the energy transition and alignment with the Green Taxonomy.



In addition, Natixis IM International Solutions has deployed an advisory service to help clients align their strategic allocation and portfolios with a Net Zero trajectory according to the following four steps:

- an assessment of the portfolio's exposure to climate risks using the ESG + Climate Portfolio Clarity tool;
- the implementation of a consistent asset allocation with a net zero objective;
- a selection of investment solutions to achieve return, risk and climate objectives aligned with clients' commitments and financial requirements;
- a reporting platform enabling clients to communicate on their trajectory and commitments.

Another innovation in 2022: Natixis CIB is supporting the sustainable development of the hydrogen sector through financial innovation and expertise to channel capital in the sector.

To meet this ambition, Natixis CIB has adopted a threefold sectoral approach:

- 1/ invest to build solid industry expertise through the establishment of a working group of more than 20 people across the CIB worldwide to monitor industry macro trends and identify opportunities;
- 2/ ensure active and visible institutional commitment, for example through our membership of the Hydrogen Council or the European Clean Hydrogen Alliance;
- 3/ establish a strategic dialog with industry leaders and key stakeholders worldwide.

In May 2022, Natixis CIB was also part of the pool of banks that refinanced the revolving syndicated credit line of Orano, a company specializing in the nuclear fuel cycle including mining, conversion, enrichment, recycling, logistics, engineering and dismantling. The strategic dialog with Orano made it possible to structure this €800 million credit line by including ESG issues. This operation is part of the Company's "raison d'être" and targets its objectives of combating global warming by promoting access to and development of low-carbon electricity.

# 2022 KEY EVENT

# IPO of Haffner Energy

Natixis CIB led the IPO of Haffner Energy as Global Coordinator & Bookrunner. Haffner Energy is a company specializing in the design, construction and marketing of technologies combining the production of green hydrogen and carbon capture.

Natixis' CIB's teams supported the Company in maximizing its sustainability commitment and claiming its positive contribution from the HYNOCA hydrogen technology from a carbon footprint point of view, as well as its ESR performance profile. They notably advised Haffner on the life cycle analysis of their technology and their ESG rating, helping them to demonstrate the product carbon footprint and the integration of ESG risks at the Company level.

### 2022 KEY EVENT

# Launch of the Paris-Aligned benchmark

In the continuation of its climate indices, Natixis worked with the Singapore Exchange to launch the EU Paris-Aligned Benchmark equity index.

Defined by the European Commission, the component selection criteria make it possible to constitute a consistent basket of shares with a temperature trajectory below 2°C. Among the various commitments of the index, it should be noted that its carbon intensity must:

- be 50% below the reference universe
- post a 7% year-on-year decrease.

This index will be offered to individual and institutional investors.

# 7.2.3 Preserving natural capital

The Earth is now facing an unprecedented mass extinction of living species: more than 60% of wild animal populations have disappeared in the last 40 years. One million animal and plant species are threatened with extinction out of the estimated 8 million on the planet. Natixis aims to act to preserve natural capital.

## 2022 KEY EVENT

# Participation in a conference on sustainable finance in Singapore

In May 2022, a France-Singapore conference on sustainable finance was organized at the ESSEC Business School and co-organized by the French Embassy in Singapore, Banque de France and the Monetary Authority of Singapore. Natixis CIB hosted the first panel on the impact of biodiversity on the economy and the financial sector, as well as on the role of nature-based solutions.

All of Natixis' Financing and Asset Management business lines have been involved in cross-functional discussions on biodiversity issues for several years. Natixis was the first bank involved in the act4nature international initiative to communicate individual SMART commitments.

# 7.2.3.1 The act4nature commitment

Natixis has made a series of concrete, measurable and time-bound commitments to preserve biodiversity and natural capital through its various business lines, Asset & Wealth Management and Corporate & Investment Banking. By making these commitments, Natixis is gradually including biodiversity at the heart of its ESR framework and its relationship with its clients.

Details of Natixis' individual commitments are available at the act4nature  ${\sf website}^{(1)}.$ 

Aware that reducing its indirect impact is an important lever for contributing to the preservation of natural capital, Natixis integrates biodiversity in its discussions with all its clients and stakeholders. This approach is part of a more global action to support its clients in their environmental transition.

### Participation of Natixis and Mirova in the Taskforce on Nature-related Financial risk and Disclosures

Natixis, through its subsidiary Mirova, is part of the steering group of the Taskforce on Nature related Financial Disclosures (TNFD) initiative, whose work began in 2021 and are set to last for two years. The TNFD is the result of a partnership between the Natural Capital Finance Alliance (NCFA), the United Nations Development Program (UNDP) and the World Wide Fund for Nature (WWF), with the support of the British government. On the same model as the Taskforce on Climate-related Financial Disclosures (TCFD), but making it possible to extend to nature-related issues, the TNFD will offer a framework to meet the measurement and data needs of banks in order to help them better understand dependencies and their impacts on nature. The TNFD is intended to support the financial market transition by providing organizations with a framework to report nature-related risks and to act according to their evolution, to divert global financial flows from activities that are negative for nature and redirect them towards activities that are positive for nature.

This working group will have to address several issues:

- data accessibility: unlike climate data (mainly GHG emissions) held by companies, data related to natural capital requires access to larger databases (government, NGOs, universities, etc.);
- spatiality: risks related to nature are specific to their location, and the locations of a company's assets are generally not disclosed;
- materiality: nature is a public good and is currently used free of charge by companies. Risks related to nature are therefore rarely taken into account in financial decision-making. The working group will have to consider the possibilities of integrating this materiality through regulations, changes in terms of reporting or responsibility.

Once adopted, the TNFD will enable banks to manage the indirect impact of their investment and financing operations on nature, to reduce financial flows with a negative impact while promoting those with a positive impact.

# 7.2.3.2 Consideration of biodiversity in financing

The Green Weighting Factor Initiative introduced in September 2019 now evaluates the impact of financing solutions on biodiversity in relevant sectors as well as the impact of dedicated financing solutions (project or asset financing) on Key Biodiversity Areas.

ESR screening is a tool that integrates the financing granting process. It makes it possible to identify, assess and monitor environmental, social and governance (ESG) risks throughout the client onboarding and credit approval processes for Natixis CIB's corporate clients. Biodiversity is one of the 16 risk dimensions proposed for study in in-depth analyses by the analysts of the E&S ("Environmental & Social") Risk team.

Natixis already incorporates an in-depth analysis of the impact on biodiversity in its project financing activities and in 2022 it will continue to step up its recognition of natural capital preservation in all its activities.

In accordance with the Equator Principles, Natixis requires its clients to examine all the risks and potential impacts of their projects from an environmental, social, health and safety perspective and to take all the necessary steps to minimize and correct the potential impacts. Protecting biodiversity is an integral part of these requirements. The quality of the client's impact studies and management systems is also taken into account when assessing the project. The assessment is generally performed by an independent consultant and it pays particular attention to the preservation of natural and critical habitats, in compliance with the regulations applicable to the project. For projects located in non-designated countries, additional action is required to meet the conditions set by the International Finance Corporation.

Mining activities to extract, recycle and transform commodities have a significant impact on natural capital and biodiversity. For this reason, Natixis works with its clients to plan, avoid, reduce and offset the impact of these activities at each stage in the investment process. For each transaction, the Energy & Natural Resources (ENR) team ensures that its clients observe the practices required in the sector (including the Equator Principles) and Natixis' internal policies.

### **2022 KEY EVENT**

# Revolving credit indexed to climate and biodiversity criteria for EDF

Natixis Corporate & Investment Banking (Natixis CIB) and EDF signed a revolving credit facility of  $\notin$ 300 million at the end of December, the cost of which will be indexed to two key performance indicators (KPIs) of the EDF group in terms of sustainable development, reflecting the EDF group's main environmental commitments: (i) 50% reduction in direct CO<sub>2</sub> emissions by 2030 compared to 2017. (ii) The rate of completion of Group-wide actions included in the international act4nature program.

For the first time, this transaction is in line with the shared biodiversity ambitions of EDF and Natixis CIB, which are both signatories of the voluntary schemes: "Entreprises Engagées pour la Nature" and "act4nature international".

(1) https://natixis.groupebpce.com/wp-content/uploads/2022/08/act4nature\_engagements\_individuels\_natixis\_fr.pdf

# 7.2.3.3 Thematic investment in natural capital

In response to the depletion of natural capital and land degradation as global issues (relating to food security, human life and ecosystems), the **Land Degradation Neutrality (LDN) Fund** is an example of the type of innovative public-private partnerships needed to finance the SDGs. The Fund was created by the United Nations and Mirova as a source of transformative capital bringing together public and private investors to fund triple bottom line (economic, social and financial) projects that contribute to Land Degradation Neutrality. The LDN Fund will invest in three crucial sectors: sustainable agriculture, sustainable forestry, and other projects such as green infrastructure or ecotourism as opportunities arise. The LDN Fund aims to generate positive environmental and socioeconomic impacts alongside financial returns. By addressing land degradation, the LDN Fund aims to deliver the following benefits:

- land degradation neutrality;
- climate change mitigation;
- climate change adaptation;
- improved livelihoods;
- improved biodiversity.

**The LDN Fund** aims to contribute through investments to the sustainable management of 350,000 hectares of land around the world, to reduce  $CO_2$  by 25 Mt, and to create or improve jobs for over 70,000 people.

The Land Degradation Neutrality fund completed fundraising in 2021. In 2022, its assets were allocated to three new investments representing a commitment of over \$38 million:

- Atlas Fruits (Morocco): to support the development of Company A to implement sustainable practices in the citrus fruit production sector in Morocco, with a particular focus on water resources management.
- Aloe Agroflorestal (Brazil): a partnership between Mirova and the French group SLB to develop land restoration projects, with a focus on the use of biochar. This first investment in Brazil aims to restore up to 2,000 hectares of degraded land through sustainable forestry practices.
- Kennemer Food (Philippines): supporting the implementation of sustainable agroforestry practices in the cocoa and fruit sectors in the Philippines, in partnership with more than 19,000 independent producers.

Mirova has invested \$9.5 million to help Komaza increase forest cover in Kenya. Komaza is an innovative forestry platform for smallholders that offers sustainable and scalable nature-based solutions to combat climate change.

Mirova designs solutions for public and private investors wishing to invest in nature-based solutions. One such is Agre Group, is a major producer of natural ingredients for the pharmaceutical, cosmetics, food and beverage industries. Mirova invested \$10 million to enable the implementation of sustainable land management practices in Madagascar in partnership with thousands of smallholder farmers.

Unhealthy oceans threaten all life on earth and have a particularly strong impact on small island nations and vulnerable coastal communities. Decades of poor management have led to the over-exploitation and degradation of ocean resources, in particular fish stocks and coral reef ecosystems. Improving the management of these natural resources can enhance productivity and operational efficiency and generate attractive returns for all stakeholders.

The Althelia Sustainable Ocean Fund (SOF) managed by Mirova, invests in companies that harness the ocean's natural capital sustainably, build resilience in coastal ecosystems and create sustainable economic growth. SOF holds a mixed portfolio of assets in the sustainable marine products sector, the circular economy and conservation. The fund focuses on emerging markets and small island nations. Launched in 2018, Mirova completed the fundraising in 2020, which will reach \$132 million. The last impact report was published in July 2022.<sup>(1)</sup>

# Development of structured products with natural capital themes

The solutions structured on the climate indices developed since 2015 have been offered in innovative formats – Structured Notes, Repack, Equity-linked green bond – to meet the need for investment in the energy and ecological transition sectors. The offer is offered to retail savers as well as institutional investors. At the end of 2022, more than €1.8 billion in green bonds had been distributed, including €1.3 billion by the Banque Populaire banks and the Caisses d'Epargne through unit-linked sustainable life insurance.

# 7.2.3.4 Development of the circular economy

The concept of a "circular" economy, based on maintaining the usefulness and value of materials and products over time, appears to be an increasingly attractive alternative to our current linear economic model of "manufacture, produce, consume, throw away".

In 2022, Natixis supported two innovative projects in favor of the circular economy, with Carrefour and Devialet.

Devialet is an acoustic engineering company operating at the intersection of luxury and cutting-edge technology. By combining unparalleled sound quality with a sleek, modern design, Devialet's engineers are setting a high standard for innovation in audio engineering.

In July 2022, Devialet signed an agreement for a first loan linked to sustainability criteria of  $\notin$ 15 million. Natixis participated in the transaction as Sustainable Development Coordinator and Documentation Officer.

This credit is linked to three sustainability objectives, aligned with the key environmental and social issues identified by Devialet:

- employee satisfaction, improving human capital and employee well-being;
- reduced energy consumption, with average electricity consumption at idle in all Devialet speakers connected;
- circular economy, with electronic subsystems reused or recycled from returned products.

The credit margin will be adjusted annually depending on whether or not these targets are met.

To support the development of the circular economy, Carrefour, the French group and one of the world leaders in food distribution, issued a Sustainability-Linked Bond in October 2022, in which Natixis took part as Global Coordinator.

(1) https://www.mirova.com/en/ideas/althelia-sustainable-ocean-fund-sof-impact-report-2021

As part of its Sustainability-Linked Bond Framework, published in June 2021 and updated in May 2022 Carrefour included new objectives in terms of climate action and responsible consumption and production. The KPIs selected for the obligations concern the circular economy and respectively include sustainable development performance targets of 21,500 tons of packaging avoided by 2027 (cumulative since 2017) and a reduction in food waste by 55% by 2027 (versus 2016). Both KPIs are expected to be analyzed on December 31, 2027.

Lastly, Natixis' subsidiary, AEW chairs the Circolab non-profit association created in February 2018 to promote the circular economy in the construction and real estate sector and in particular to encourage the reuse of materials via various initiatives: publication of reuse guidelines, promotion of best practices, development of shared tools, creation of an ecosystem of real estate sector players. Circolab currently has around 70 members (public and private sector contracting authorities, construction firms, building materials manufacturers, project managers, and associations). Several working groups have been created, including one to estimate the goodwill in buildings that are part of the circular economy, during their construction or renovation. Much work has been carried out to define best practices for buildings in operation, the integration of reuse in Building Information Modeling (BIM), and the possible goodwill of circular buildings. In June 2022 the 1<sup>st</sup> circular economy trophy was launched for students to raise awareness of this issue. Several large schools took part, including ESTP, Arts et Métiers, Centrale, Ponts et Chaussées, INSA, etc. The trophy was awarded by a professional jury, after approximately 100 students had worked for four months, in four cases, to explore different dimensions of the circular economy.



# 7.3 Managing environmental, social and governance risks

# 7.3.1 Incorporating ESG criteria in financing operations and investments

Environmental, Social and Governance (ESG) risks are factored into financing and investment activities as part of a global approach involving the business lines, the ESR Department and the control functions. The approach includes drafting and applying ESR policies in the most sensitive sectors, determining excluded sectors, and assessing and monitoring ESG risks on transactions and counterparties using various tools and processes.

# Implementation of ESR policies in sensitive sectors

ESR policies have been drawn up and included in the risk policies applied by the business lines working with the most sensitive sectors. These policies cover the following sectors:

**The coal industry**, responsible for around 45% of human emissions, is the leading source of rising global temperatures.

Since 2015, Natixis CIB has made a commitment to not to support companies developing new coal-fired power plants, thermal coal mines, any port and rail infrastructure projects and any equipment or facilities related to thermal coal. In addition, Natixis CIB prohibits any general purpose financing of companies whose business is more than 25% derived from thermal coal. Natixis is committed to gradually reducing its exposure to thermal coal to zero by 2030 for its activities in the European Union and OECD countries and for its activities in the rest of the world by 2040. This schedule is aligned with the International Energy Agency (IEA) sustainable development Scenario.

Ten Natixis Investment Managers management companies have also implemented an exclusion policy in the coal sector. These companies do not invest in companies where more than X% of revenue comes from coal-fired power plants and/or thermal coal mines. This threshold varies between 0% and 25% depending on the Asset Management company.

With regard to the oil and gas industries, since 2017, Natixis has committed to stop providing financing for the exploration and production of oil sands and oil in the Arctic region.

### 2022 KEY EVENT

# Oil and gas policy update

In 2022, Natixis CIB continued to withdraw from activities with the highest emissions by updating its oil and gas policy. Corporate & Investment Banking is extending the scope of its investment commitment in the Arctic beyond oil production and exploration by adding gas to the new restrictions, in accordance with the Arctic Monitoring and Assessment Program (AMAP). Only projects located in the Norwegian Sea, the western Shetlands and Barents Sea will be maintained, given their high environmental standards and low operational carbon footprint.

This commitment to protect the Arctic upholds the position already adopted by Ostrum and Mirova, which, since 2016, have headed a group of investors having signed a declaration calling for the Arctic region to be protected against oil exploration activities, and for the adherence to national commitments to combat climate change in this particularly hydrocarbon-rich area of the world.

Since February 2023, Natixis CIB has decided to strengthen its exclusion policy in the oil sector and will not participate in any dedicated facility to finance oil upstream greenfield single asset projects.

Ten Natixis Investment Managers management companies have also implemented an exclusion policy in the oil and gas sector. These companies do not invest in companies where more than X% of revenue comes from unconventional oil and gas. This threshold varies between 0% and 25% depending on the Asset Management company.

The defense sector: Natixis CIB prohibits financing, investment and offering of services to companies involved in manufacturing, storing or trading anti-personnel mines and cluster bombs. This policy extends the scope of weapons subject to exclusion and sets specific criteria for carrying out operations, in particular relating to export and import countries.

Twelve Natixis Investment Managers management companies have also implemented an exclusion policy for companies involved in anti-personnel mines and cluster munitions.

The tobacco sector: Natixis has undertaken to cease all financing and investment in tobacco producers, wholesalers and traders, as well as manufacturers of tobacco products. In relation to this commitment, Natixis published a detailed sectoral policy in relation to tobacco that applies to the financing, investment and services activities of Natixis.

Twelve Natixis Investment Managers management companies have also implemented an exclusion policy in the tobacco sector. These companies do not invest in companies where more than X% of the revenue comes from the tobacco industry. This threshold varies between 0% and 10% depending on the Asset Management company.

### Other industries

Natixis CIB has internal ESR policies for the nuclear, mining & metals, and palm oil sectors. These apply to financing operations and cover the following issues:

- nuclear: compliance with the strictest international security rules (IAEA, etc.), reliability of technologies, demonstration by the host country and the operator of their capacity to control and operate their nuclear industry, based on specific criteria;
- mining and metals: compliance with international mining industry standards as well as the IFC (World Bank) environmental & social performance criteria;
- palm oil: traceability and compliance with best practices and applicable standards.

# Risk management in project financing and dedicated financing

As a signatory of the Equator Principles, since 2011, Natixis CIB applies a market methodology recognized by member banks and institutions and aimed at assessing the environmental and social risks of financed projects and risk management by clients, regardless of their business sector. Since October 2020, Natixis CIB has applied the amended version of the Principles (EP IV Amendment). More comprehensive criteria in terms of respect for human rights (in particular the rights of indigenous communities) and analysis of physical climate and transition risks are required.

## Strengthened corporate assessment

The financing process is supplemented by an in-depth analysis of the ESG impacts for each corporate client via the "ESR Screening" tool. This tool makes it possible to identify, assess and monitor environmental, social and governance (ESG) risks throughout the client onboarding and credit approval processes for CIB's corporate clients. ESR Screening has two levels of assessment:

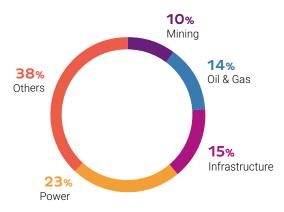
- during the KYC (Know Your Client) process, each client company is assigned a level of vigilance based on an ESR questionnaire covering four areas (controversies to which the client may be exposed, sectors in which the client operates, maturity of the risk management framework and type of business relationship with Natixis);
- during credit approval process, clients identified as most at risk are subjected to in-depth analysis (16 risk dimensions covering ESG factors are taken into account and analyzed according to their materiality). The findings are communicated to the decision-making authorities.

All of these measures, including ESR policies in the most sensitive sectors, the application of the Equator Principles to project financing and the assessment of ESG risks as part of ESR screening, enable the Natixis CIB to comply with the legislative obligations of the law on the duty of vigilance.

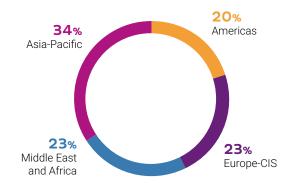
# Overview of financing transactions over the last three years

Managing environmental and social risks across Natixis' financing business lines involves analyzing clients and transactions to ensure they comply with its ESR policies and exclusion commitments, analyzing transactions according to the Equator Principles or other evaluation methods, and analyzing controversial issues that its clients may run into. Over the last three years, 1,039 (including 450 in 2022) such transactions have been managed in this way, with the following sector breakdown:

# Breakdown of the transactions reviewed by sector (2020-2022)



# Breakdown of the transactions reviewed by geographic area (2020-2022)



# 7.3.2 Duty of vigilance

The French law on the duty of vigilance requires Natixis to prepare, publish and implement a duty of vigilance action plan containing reasonable vigilance measures that can identify and prevent the risks of violating human rights and basic freedoms, harming the environment, and endangering occupational health and safety, that are associated with the activities conducted by Natixis as well as its subsidiaries, subcontractors and suppliers with which an established commercial relationship is maintained, when these activities are concerned by this relationship.

When drawing up its vigilance plan, the following issues<sup>(1)</sup> were identified:

Human rights and fundamental freedoms	Discrimination, infringement of equality, of respect for private and family life, of the right to strike, of freedom of assembly and association as well as infringement of freedom of opinion.
Health and safety of people	Decent working conditions, compensation, social protection, forced labor, child labor, health risk, harm to workers' safety and unequal access to health.
Environment	Damage to the fight against global warming and biodiversity, the risk of pollution (water, air, soil), waste management, preservation of natural resources.

This vigilance plan launched in 2017 covers Natixis employees in its own locations, as well as suppliers during purchases of products and services made by BPCE purchases on behalf of Natixis. In addition, the procedures to be carried out as part of the bank's financing operations are strengthened each year.

Particular attention is paid to climate risks, shown in section [7.3.3].

Lastly, Natixis' Compliance Department has adapted the bank's whistleblowing system to take new regulations into account (including, in particular, the duty of vigilance, but also the Sapin II law).

# Duty of vigilance in Natixis' operations

The environmental risks associated with Natixis' operations are discounted as its business is not liable to generate serious adverse impacts on the environment. Furthermore, the bank already applies strict environmental regulations in Europe and the United States, and has launched several initiatives to limit its impact on the environment (e.g. certified buildings, reduced use of resources, waste management, eco-friendly business travel, etc.).

Regarding **the risks incurred by Natixis employees and service providers in terms of human rights**, the decision was made to extend efforts in areas deemed most important in view of Natixis' businesses: working conditions, prevention of discrimination, and personal safety.

(1) these "issues" are classified here according to the risk of major infringement, but this does not exclude other infringements.

These issues are already strictly governed by a number of regulations in France (representing more than 50% of Natixis employees) including labor law, the personal and property safety policy, and the Professional Risk Assessment Document. It should be noted that since 2021, new agreements have also been signed within the scope of France (relating in particular to remote working, employee savings schemes, profit-sharing and supplementary health guarantees).

Internationally, the working conditions of Natixis employees comply with or improve local regulations at the various sites under corporate governance. With regard to salaries, compensation surveys are regularly conducted to verify their competitiveness in their reference market.

Overall, maternity leave is more favorable than local regulations. In 2021 in France, beginning on July 1, paternity and childcare leave was increased from 11 to 25 days for a single birth and from 18 to 32 days for multiple births. Natixis has decided, in line with its actions in favor of parenthood and professional equality, to finance this leave in full. Internationally, it is planned to roll out a similar measure before the end of 2024, namely paternity and childcare leave (also called second parent leave in some countries) of a minimum of four weeks. This deployment will be decided by each of the entities and will be done in accordance with local regulations and in addition to them.

The safety and security of Natixis' employees and service providers are of vital importance. In 2019, the Groupe BPCE Security Department in Paris rolled out solutions for all its offices focused on three major aspects: early warning, self-assessment and travel security.

Early warning systems are essential to be able to anticipate and respond quickly to risks and dangerous situations. To allow this, security managers can now access an early warning system on the internet that analyzes safety and security risks arising from geopolitical events.

The self-assessment and compliance framework used for the past three years has been reviewed and rationalized. Its use was extended from France to all offices.

The safety of world travel, supported by International Security, is strengthened through an application bringing together all travel agencies and offering training adapted to each trip, immediate assistance in emergency situations and also geopolitical analysis.

The safety function, whose objective is to ensure better coordination of actions and costs, has been consolidated through the operational Committees.

In addition, employee training topics are essential. An augmented reality course is in place to better immerse learners in risky situations and teach them the right reactions to have. It was completed in 2022 by training in high-rise buildings in virtual reality.

Likewise, the protection of property and people relies on well-established practices. A building safety risk analysis is underway and training against malicious acts is in place since 2022.

# Duty of vigilance in Natixis' purchasing

In 2017, Natixis participated in a joint initiative involving several French Banking and Insurance companies and signed the Responsible Purchasing Charter. The aim of the charter is to encourage the suppliers of the signatory banks to implement duty of vigilance measures as part of their overall ESR approach. The charter sets a series of commitments that both parties are required to observe, based largely on the basic principles of the United Nations Global Compact in the areas of human rights, working conditions, the environment and anti-corruption<sup>(1)</sup>.

Regarding the enforcement of the duty of vigilance law, Natixis and BPCE Procurement took part in a concerted effort in the banking and insurance sector to map out ESR risks in purchasing activities, involving three other banking groups.

Presented to the Purchasing and ESR functions in 2018 and associated with a vigilance plan, it makes it possible to identify and prioritize ESR risks and to prioritize the risks to be monitored with suppliers, by purchasing category (142 in 2022). It also takes into account risk related to countries in which most of the added value of the product and service is realized.

Based on this mapping, BPCE Procurement estimated the number of very high- or high-risk purchasing categories at 47. This includes structural work, servers, real estate work, IT storage, waste recycling, merchandising and vehicles.

Based on the risk assessment work, mitigation measures are applied: for high- and very high-risk purchasing categories, suppliers must answer a questionnaire specific to each category and communicate the actions taken to mitigate the risks and prevent serious breaches. This action plan is assessed by BPCE Procurement and generates a rating that is significantly integrated into the supplier's overall rating. Depending on the results, a progress plan is drawn up with the suppliers selected and must be reviewed six months later.

For purchases made directly by Natixis, an equivalent process was implemented in 2020 as part of the new Know Your Supplier procedure (KYS). For all purchases of more than fifty thousand euros in a sensitive category, this process is now followed for purchases made in France and in international platforms.

BPCE Procurement has provided training to familiarize the procurement and ESR functions with the mechanism. 100% of BPCE Procurement buyers responsible for these procurement categories have received training.

# Managing risks in our financing operations

For several years now, Natixis has addressed the human rights and environmental risks incurred by some of its financing operations, most notably by applying the Equator Principles for project financing or specific policies for sensitive sectors.

In addition, the ESR Department has implemented with the business lines, the Compliance and Risk divisions a solution to identify, assess, and monitor corporate clients' environmental, social and governance (ESG) risks (see Section [7.3.1]).

# Whistleblowing system

The whistleblowing system forms an integral part of Natixis' Code of Conduct and is based on a company-wide policy which sets the minimum standard to be applied throughout Natixis. It is accessible to any person holding a current employment contract with Natixis, as well as employees of external companies (Natixis suppliers or subcontractors).

# 7.3.3 Climate risks

As a financial institution and major economic player, Natixis is exposed to climate risk in the running of its operations and business lines. Taking into account this climate risk is a key issue in its financing and asset management business lines.

# Establishment of processes to identify, quantify and manage climate-related risks

Within the operational scope: As part of the risk management framework, Natixis annually assesses its resilience to extreme climate risks (example scenarios: storms, heat waves, Seine floods, etc.) for its activities in France and internationally. The impacts of these scenarios are reflected in the measurement of a VaR (Value at Risk) taking into account external data, the quality of the BCP (Business Continuity Plan) and insurance policies.

Natixis has gradually rolled out several tools to assess and manage the exposure of **CIB activities**. This approach will be strengthened in the coming years, in particular by completing the risk quantification and physical risk monitoring framework.

Natixis has chosen to exclude from its financing and investment activities sub-sectors or borrowers that do not meet its appetite for climate-related risks. Exclusion lists for the coal and oil and gas sectors have been implemented (see Section [7.3.1]).

- Natixis assesses the effects of its transactions on the climate by assigning a climate rating either to the asset or project financed, or to the borrower in the case of general purpose financing. This "Green Weighting Factor color rating" takes into account all significant environmental externalities, such as water use, pollution, waste and biodiversity. This proprietary tool integrates transition risk into the bank's financing operations. Based on the Green Weighting Factor rating, an internal capital allocation mechanism links the amount of internal capital allocated to each transaction (analytical credit RWA) to its positive or negative impact on the climate and the environment. All loans with a green color rating receive a discount of up to 50% in their weighted assets, while the weighting of loans with a negative impact on the climate and the environment is increased by up to 24%.
- Since October 2020, Natixis has applied the fourth version of the Equator Principles (EP IV Amendment), which reinforces the integration of climate change in the environmental impact analysis of major projects (see Section [6.5.1]). The borrower is therefore required to: 1) assess the physical risks associated with climate change for most projects, 2) carry out an assessment of the risks of climate transition and an analysis of greenhouse gas intensive alternatives for projects with CO<sub>2</sub> equivalent emissions of at least 100,000 tons per year in total. Depending on the risks identified and the nature of the associated impacts, mitigation measures are requested from the client. They are covered by specific clauses in the financial documentation ("covenants").
- In 2020/2021, Natixis deployed ESR Screening, a complementary tool to identify, assess and monitor the environmental, social and governance (ESG) risks of its corporate clients. This tool makes it possible to identify the clients most at risk and analyze them in depth. Climate transition and physical risks are fully integrated into the mechanism.

All of these tools are integrated into the processes and systems of Corporate & Investment Banking. In particular, they are used to provide qualitative analysis to the Credit Committee and to formulate an opinion on how climate risks affect the borrower's risk profile. They may result in a positive, conditional (contractual conditions, action plans, restrictions) or negative opinion. The primary objective is to engage in constructive dialog with the highest-risk counterparties.

In Asset & Wealth Management: Natixis Investment Managers has identified climate-related risks as a major issue and continues to strengthen their integration into the development of its business lines.

Thus, Natixis Investment Managers and its affiliated asset management companies have strengthened their ranges of products with environmental impact or including environmental objectives.

Most NIM affiliates have a framework for measuring the climate risks of their portfolios managed on behalf of their investors, highlighting the environmental issues associated with their various management offers. Some of the most advanced affiliates on the subject have also developed dedicated non-financial research capabilities and integrate these criteria into their investment decision-making models. Lastly, Natixis IM measures, using a uniform methodology, and consolidates, on the basis of an aggregated view of inventories, a set of risk indicators quantifying the footprint, carbon intensity and implicit average temperature of the various portfolios of its management companies.

# 7.3.4 Publication under the requirements of Article 8 of the regulation establishing taxonomy 2020/852

The European taxonomy is a methodology for assessing a company's activities in relation to environmental objectives, and more specifically in its currently defined version, climate change mitigation and adaptation.

The Natixis publication is consolidated in Groupe BPCE's extra-financial statement (see section [2.3.7] European taxonomy indicators on sustainable activities).

For the 2022 publication exercise, the objective is to identify the so-called "eligible" activities, i.e. products or services that can potentially (but not necessarily) contribute to mitigating or adapting to climate change. For financial institutions, a ratio measuring the balance sheet portion of assets eligible for taxonomy is to be published.

# 7.4 Managing our direct environmental impact

	2022	2021	2020	2019
Energy consumption (in kwh per person) <sup>(1)</sup>	3.35	2.43	2.61	2.91
Energy consumption from renewable sources in France (in %)	98	93	92	92
Paper consumption per workstation (in kg per workstation)	1.9	3.0	6.1	12.3
Distance traveled by plane (in km per fte)	1,962	483	421	2,630
Percentage of electric and hybrid vehicles in the vehicle fleet (in %)	33	32	20	15
Carbon footprint (in tco2eq/fte)	5.99	6.84	7	7.92

(1) Change in energy consumption (see Section [7.4.4.1]).

In line with its policy of recognizing ESR in its business lines, for over 10 years, Natixis has implemented a continuous improvement approach for its direct impact on the environment related to its internal operations. These impacts are very significant given the nearly 13,600 Natixis employees present in nearly 40 countries.

Reducing our direct impact on the environment is one of the levers of the Natixis strategic plan for the protection of biodiversity and the fight against climate change, with the aim of reducing our carbon footprint per FTE by 20% between 2019 and 2024. This ambition is based on a target of a 40% reduction in energy consumption and a 10% reduction in the impact of digital technology.

This policy is broken down into seven themes: sustainable real estate, responsible digital technology, the promotion of sustainable mobility, resource management (energy and paper), responsible purchasing, waste management and revegetation.

# 7.4.1 Sustainable real estate

Particular attention is paid to Natixis and BPCE Community buildings, with implementation and monitoring of environmental certifications, reducing consumption and energy supply to buildings.

Natixis and its subsidiaries in France account for **131,449**  $m^2$  of operating premises and **6,489** workstations. The real estate master plan contributes to the rationalization of the real estate portfolio and reduces our environmental impact. This rationalization is made possible by the implementation of the Flex Office and by the deployment of remote working for almost all employees.

# Creation and monitoring of certifications

As part of the implementation of the Real Estate Master Plan, one of the objectives is to occupy only buildings with the highest environmental standards and quality of life as certified by reference labels (HQE<sup>(1)</sup>, BBC<sup>(2)</sup>, HPE<sup>(3)</sup> or BREEAM<sup>(4)</sup>, LEED<sup>(5)</sup> or WELL<sup>(6)</sup>), in terms of both their construction and their operation.

At the end of 2022, Natixis and the BPCE Community in Paris had eight certified buildings representing an area of 44,674 m<sup>2</sup>.

The BPCE towers, the new headquarters of Groupe BPCE, is the largest project registered in France whose construction has **WELL Platinum** certification for meeting the highest standards in terms of the comfort, health and well-being of users, and **LEED Platinum**, **HQE Exceptional** and **Effinergie+ labels** demonstrating exceptional energy performance.

In addition, as part of the move into the BPCE towers, BPCE and Natixis have initiated a process of **Osmoz certification** of facilities, a new quality of life at work certification.

### 2022 KEY EVENT

# BPCE towers: the Group's new head office

Since June 2022, this new head office will house employees from Natixis and the BPCE Community. Located close to the Seine, the two towers – 180 meters and 39 floors for the East tower and 122 meters and 27 floors for the West tower – cover more than 90,000 m<sup>2</sup> dedicated office space, and will accommodate more than 6,000 workstations.

The project was carried out with high ESR requirements, including:

- environmental certifications at the most ambitious levels;
- massive reuse of office furniture and IT equipment;
- a bicycle park with more than 600 spaces;
- a zero waste approach with the elimination of plastic objects and coffee capsules;
- outdoor planting (around a hundred trees on the gazebo) and indoors;
- ambitious ESR criteria in all calls for tenders, weighted at 20%.

(1) HQE - High Environmental Quality

- (2) BBC Low Consumption Building.
- (3) HPE High Energy Performance.

(5) LEED - Leadership in Energy and Environmental Design.

<sup>(4)</sup> BREEAM - Building Research Establishment Environmental Assessment Method.

<sup>(6)</sup> WELL - Building Standard framework for well-being in the workplace.

**Internationally,** Natixis also has numerous offices with environmental certifications (BREEAM  $^{\rm (4)}$ , LEED  $^{\rm (5)}$ , WELL  $^{\rm (6)}$ , both in terms of construction and operation.

Natixis' head offices in Boston, New York and Frankfurt have the LEED  $^{\rm (5)}$  Gold environmental label.

In Madrid, Natixis occupies a BREEAM certified building.

Natixis' offices in Dubai and Hong Kong have LEED Platinum certification for their construction and have obtained Gold LEED & WELL  $^{(1)}$  operating certificates.

# 7.4.2 Digital sustainability

Groupe BPCE and Natixis have taken account of the environmental and social impacts of digital technology by including a Responsible Digital component in their strategic plan for 2024. For Natixis, responsible digital technology is one of the major challenges of the internal ESR component, with an **objective to reduce its carbon footprint by 10% by 2024**.

Relying on Groupe BPCE's Responsible Digital division, set up in 2020, Natixis contributes to this objective through control of its IT equipment, digital eco-design and employee awareness.

### 2022 KEY EVENT

## Carbon scoring of IT equipment

BPCE IT teams carried out the carbon scoring of inventoried IT equipment (over 90% finalized). The integration of fleet carbon scores now makes it possible to:

- measure and share the carbon footprint of IT equipment within Groupe BPCE in partnership with manufacturers;
- take into account the carbon scoring of equipment during calls for tenders;
- share the scoring in equipment catalogs for the Group's institutions.

# Control of IT equipment

Employee IT equipment is the main challenge in the optimization of social and environmental impact. Multiple actions have been taken to control this impact:

- promote responsible digital purchasing: A questionnaire to assess the level of environmental and social responsibility is sent to our suppliers when purchasing IT equipment;
- prioritize the reuse of IT equipment when moving to new premises. When moving to the new offices in the Paris region, 70% of monitors were reused;
- extend the life of equipment: The lifespan of PCs has been extended from three to four years, and that of smartphones from two to three years. Monitors are kept as long as they are functional;

encourage the reuse of equipment at the end of its life cycle: Natixis France encourages the reuse of its equipment at the end of its life cycle, either by selling it to reuse channels via the Bocage workshops, or by making one-off donations directly to targeted associations.

It should be noted that measures to optimize the IT infrastructure are also in place at Natixis' international platforms: the extended laptop lifespan now also includes Natixis Dubai and Natixis New York, with a four-year guarantee to promote their repair.

The reduction in the number of printers is also a trend that is confirmed internationally.

To support the rollout of remote working, IT equipment (mainly monitors) has been subsidized by Natixis since 2021 for employees working from home.

# Responsible eco-design: Green by Design

In order to raise awareness and put in place concrete solutions on the subject of Eco-design, a Green by Design community was initiated in 2021 within Natixis.

Web **eco-design training** sessions were offered to employees with technical profiles.

A concrete application of eco-design was carried out with the digital sobriety audit on one of the Natixis solutions (Natixis Interépargne website and mobile application).

# Employee awareness - Tech for good

The success of the Responsible Digital transformation is based on raising awareness among as many employees as possible about Responsible Digital Services, and training the IT professions to implement best practices on a daily basis:

The "Green Project Scoring", a methodology for calculating the GHG emissions of IT projects that can be used as early as the scoping phase of a product or service, was launched at Natixis. This eco score is in the process of being qualified with a view to rolling it out across the BPCE Community.

**Digital Tool** – an awareness-raising tool in the form of a participatory workshop on the impacts of digital technology – is offered to all employees, as well as a **digital MOOC officer** to go further in understanding the issues.

Lastly, Natixis took part in European and global awareness-raising campaigns on digital waste during the **Cyber World Clean Up Day**, when employees are invited to clear their mailboxes or directories, or applications on their phones.

Collection boxes for personal mobile phones and waste electrical and electronic equipment were made available to employees in several Natixis buildings in Paris. Personal IT equipment was thus recovered to give it a second life or to upgrade its materials.



# 7.4.3 Promoting sustainable mobility

# Mobility plan

Since 2018, Natixis and the BPCE Community have set up an inter-company mobility plan applicable to nearly 18,000 employees in the Paris region. It has made it possible to reduce or optimize employees' commuting and inter-site travel with the adoption of transport that has less impact on greenhouse gas emissions, air quality or noise pollution. In addition, plans have been drawn up in Natixis' regional offices and initiatives to support soft transport are being developed internationally.

## Support cycling

The buildings in the Paris region are accessible by bicycle with cycle paths being developed and Natixis subsidizes up to 60% of subscriptions to public bicycle rental offers.

To support the growing use of bicycles observed in particular since the health crisis, Natixis and the BPCE Community are deploying secure parking spaces for bicycles in the Paris region. More than 1,000 parking spaces were available at the end of 2022. These bicycle parking facilities are open to all employees, along with access to changing rooms.

A shared fleet of 15 self-service electric bicycles is available to encourage employees to engage in environmentally-friendly travel between the various sites in Charenton le Pont and the 13th arrondissement in Paris. After a successful test period, the number of bicycles and terminals will be doubled in 2023.

Internationally, the Frankfurt and New York platforms have also set up bicycle parks for employees.

To support bicycle users, in 2022 Natixis offered bicycle service workshops in several buildings in the Paris region, where more than 200 employees had their bicycles serviced.

# Encourage remote working and remote work to reduce travel

The deployment of remote working, which was already in place for the majority of Natixis employees in France, accelerated in 2022: 90.1% of employees on permanent contracts had signed an amendment to remote working at the end of 2022 (compared to 87.1% at the end of 2021). On average, these employees worked remotely for eight days per month.

## Facilitate the use of electric vehicles

Each year, Natixis continues to install electric recharging terminals in the car parks of its buildings. The number of spaces for electric vehicles increased significantly in 2022 with the opening of the new, very well-equipped Tours Duo/BPCE site: at the end of 2022 there were 231 spaces (compared to 133 spaces in 2021).

# Support the use of public transport and carpooling

Natixis encourages its employees to use public transport, which is well established near its Paris region sites, and reimburses up to 60% of transport costs.

In 2021, Natixis Interépargne, whose offices are located in Caen, initiated a partnership with the national carpooling platform BlablaCarDaily. This flagship action and travel plan was carried out in consultation with two other companies in the Caen region: Crédit Agricole de Normandie and Ramsay Générale de Santé. The three companies combined have around 130 regular active participants. In Natixis, around 10 carpoolers registered via the app. They have already traveled several thousand kilometers since 2021, with an estimated impact reduction of +/- 830 KeqCO<sub>2</sub>.

## Vehicle fleet

Under its Car Policy, Natixis selects more eco-friendly vehicles in terms of both  $CO_2$  and particulate emissions.

At the end of 2022, Natixis had 194 company and service vehicles, 65 of which are electric and plug-in hybrid vehicles. The share of these in the car fleet increased significantly, rising to 33% of the fleet in 2022, compared to 15% in 2019.

The average  $CO_2$  emissions rate for the Natixis vehicle fleet was 105 g/km in 2022.

Internationally, fleet renewal also incorporates these new environmental constraints: since 2021, Porto has acquired a fleet of electric vehicles.

# Business travel policy

In 2022, business travel resumed sharply after two years of little travel due to the health crisis.

Compared to the 2019 reference year, however, the trends per FTE are downward for rail (-22%) and airplanes (-25%).

Business travel data (in km)	2022	2021	2020	2019
Train (total) in km	3,847,648	2,665,983	2,157,105	7,853,749
Train in km per FTE	584	264	211	753
Travel by air <i>(total)</i> in km	12,918,536	4,873,865	4,302,819	27,441,201
Plane in km per FTE	1,962	483	421	2,630

Natixis' business travel policy has set out rules ensuring the safety and comfort of employees during business trips, while contributing to the policy of optimizing costs and managing the environmental impact of these trips. This policy applies to Natixis and its subsidiaries, excluding Financial investments in France. The subsidiaries and branches abroad establish travel rules that are consistent with the Group's Worldwide Travel policy. This notably includes rules on business travel that has an environmental impact:

 when a destination can be reached by both rail and air, trains are now compulsory for a number of destinations in France and Europe (depending on journey time);

- economy class is compulsory for domestic flights, flights between European countries and intercontinental flights of less than four hours;
- the use of taxis and the reimbursement of mileage expenses are governed by rules on specific use (approval by manager, exceptional circumstances);
- Natixis also prefers that its employees use green taxis (hybrid vehicles) for business travel.

# 7.4.4 Management of resources

The Workplace Department managing Natixis' Real Estate ensures optimum resource management by closely managing the various resources used: **energy** (electricity, heating and cooling utilities), **water** and **paper**.

Each building it manages has a budget for energy consumption, which is monitored on a monthly basis.

# 7.4.4.1 Energy consumption and renewable energy supply

### Managing energy consumption

Reducing energy consumption is part of Natixis' strategic plan with a target of -40% in consumption per workstation between 2019 and 2024. It involves implementing the real estate master plan and reducing the volume of space occupied, and rolling out various measures to reduce our energy consumption:

- the Technical Building Management system (BMS) to closely monitor the use of lighting, heating, cooling and air (automatic switching off of lights and air conditioning, optimization of heating and cooling consumption with better consideration of the outside temperature);
- a **re-lamping** policy with the use of LED light bulbs; installation of automatic sensor lighting systems in communal areas.

### **2022 KEY EVENT**

# Groupe BPCE energy sobriety plan

In a context marked by the acceleration of climate change and the war in Ukraine, Groupe BPCE launched an energy sobriety plan to which Natixis is part. This collective scheme aims to reduce the Group's energy consumption by 10% by 2024.

This plan provides for concrete actions implemented in the Group's companies, including:

- limiting the temperature of the premises;
- the temporary closure of certain buildings (15 days in winter);
- measures to optimize energy consumption in data centers.

It is also accompanied by awareness-raising among employees through communication and information actions reminding them, on an individual basis, of everyday eco-friendly practices to consume less and better.

## Scope: Natixis France

Energy	2022	2021	2020	2019
Energy consumption: electricity, heating and cooling of office buildings (in mwh)	26,155	34,512	34,556	39,345
Energy consumption per m <sup>2</sup> of usable rented office space (in mwh)	0.20	0.16	0.14	0.16
Energy consumption per person (in mwh)	3.35	2.43	2.61	2.91

In France, energy consumption decreased in 2022 due to the reduction in the scope of consolidation, with the disposal of the Insurance and Payments activities on March 22, 2022 and the transfer of part of the support functions to BPCE S.A. on March 1, 2022.

In relative terms, 2022 was marked by an increase in consumption per square meter of leasable area and per person. This trend is due to the concentration of the new scope on Natixis CIB and Natixis IM, whose activities (e.g. trading floors) consume more energy. In addition, in 2022, the old buildings continued to be occupied and to consume energy while the installation in the new buildings – in particular BPCE towers – had begun. Thus, the benefit of the real estate master plan has not yet been observed.



### Scope: Natixis international

Electricity consumption (in mwh)	2022	2021
EMEA	3,364	3,078
Americas	2,676	4,011
APAC	1,418	1,789

Electricity consumption in the APAC zone decreased following the rationalization of workspaces (-18% occupied spaces), relamping (LED lighting) and the outsourcing of the data center.

In the EMEA region, the 9% increase is mainly due to consumption at the Porto office, which has a company restaurant and increased its leasable area.

### Renewable energy supply

In addition to its ambition to reduce energy consumption, Natixis has set the objective of a 100% renewable energy supply, both in France and internationally.

In France, 98% of the electricity in the buildings occupied by Natixis comes from renewable energy sources.

Internationally, Natixis' buildings in London, Boston, Porto, Milan and Frankfurt are supplied 100% with electricity from renewable sources, and the other platforms are mobilized around the same objective.

### Local renewable energy production

In France, several actions enable self-consumption energy for some buildings.

In Paris, 1,500  $m^2$  of photovoltaic panels installed on the roofs of the BPCE towers, the new head office of Groupe BPCE, contribute to the building's electricity consumption.

In Charenton, solar carpets installed in the Freedom 2 building are used to heat the building's domestic water.

# 7.4.4.2 Managing paper consumption

The commodity used the most at Natixis is **paper** (reams, envelopes, desktop publishing, internal and external printouts, etc.).

Internationally, the offices in New York, Madrid and Milan and Porto exclusively use **paper deriving from 100% recycled paper**.

In France, 100% of paper used is sustainable forest management-certified (FSC certification<sup>(1)</sup>).

## Scope: Natixis France - letterhead paper and paper reams.

Paper	2022	2021	2020	2019
Total paper consumption (in tons)	15	42	81	166
Energy consumption per person (in kg)	1.9	3.0	6.1	12.3

In France, paper consumption by occupant has fallen considerably, by 84% between 2019 and 2022.

This decrease in internal paper consumption is linked to the introduction of multifunction badge printers, the widespread use of remote working and employee awareness-raising actions.

# 7.4.4.3 Water consumption management

We observed a recovery in water consumption in 2022, returning to levels seen before the health crisis. An initiative has been launched to reduce this consumption, in particular with leak warning systems, and the recovery of rainwater for use in the toilets of the BPCE towers.

### Scope: Natixis France - Drinking water consumption.

Drinking water	2022	2021	2020	2019
Consumption (in m <sup>3</sup> )	39,914	47,673	58,169	67,483
Water consumption per person (in m <sup>3</sup> )	5.11	3.36	4.39	4.99

(1) 0FSC: Forest Stewardship Council.

# 7.4.5 Developing green spaces

As a signatory of the Paris Climate Action Biodiversity Pact and the Act4Nature charter, Natixis is committed to preserving and promoting biodiversity in its business lines and operations, and to raising employee awareness of this issue.

There are consequently four **collaborative vegetable gardens** in the Natixis buildings in Paris, Porto and Charenton-le-Pont, where employees can meet, garden and learn about urban agriculture and biodiversity. These productive green spaces have been designed to respect the principles of circularity and sustainability, drawing inspiration from permaculture. Thus, some of the biowaste from the Company canteen is used as compost, the plantations are organic, and the garden furniture comes from reuse. Every month, events are provided by external experts in urban agriculture. Open houses and the distribution of harvests made it possible to raise the awareness of employees other than the gardeners.

In the garden of the *Freedom 2* building in Charenton, a biodiversity assessment is carried out every two years to measure the biodiversity gains made possible by the creation of a pond, wild meadows, nesting boxes, insect hotels, diversified plantations, and a wildlife passage. *Urbanescence*, specializing in urban biodiversity, studies the impact of these actions on flora, fauna and soil macrofauna. The diagnosis establishes a non-exhaustive list of the main species observed on site and formulates ecological issues for each type of space, proposing pro-biodiversity measures in the landscaping of the garden.

In Porto, the urban garden is maintaining its vegetable production with 45 kg of vegetables produced thanks to employee gardeners. The entire production of Natixis' collaborative vegetable garden was donated to local institutions for the benefit of disadvantaged people.

In Frankfurt, for several years, Natixis has been co-financing an **apple orchard** of heritage local species in the Hesse region. This area is a refuge for many animal and plant species, and feeds endangered birds, insects and wild bees. It thus contributes to the preservation of biodiversity in the region.

In addition to these gardens, Natixis has four **beehives** located on one of the terraces of its Parisian buildings. These beehives produced **45 kg of local honey** (i.e. 400 jars distributed to Natixis employees and clients as well as to charities). These beehives offer the opportunity to raise employee awareness of biodiversity loss issues and the issue of pollination.

Finally, in 2022, *The Biodiversity Fresco* raised awareness of the issues among Mirova employees during immersive participatory workshops.

In Madrid, to celebrate World Nature Day, Natixis joined the CREDA initiative, helping volunteers build a sensory garden that will be used to teach children about biodiversity.

# 7.4.6 Waste reduction and sorting

Natixis' waste reduction policy is based on the principle of the five Rs: refuse, reduce, reuse, return to the earth, recycle.

# Waste reduction and reuse

Natixis has been taking action for several years to reduce the waste it generates. Natixis' waste reduction policy is based on the principle of the five Rs: refuse, reduce, reuse, return to the earth, recycle. Its objective is to **remove all single-use items**, an objective included in Natixis' new Strategic Plan for 2024.

Since 2019, all **plastic and disposable cups** for water fountains have been removed from buildings in France and internationally, saving 3.5 million cups per year.

The process has continued since 2020 with the elimination of **plastic water bottles**, already widespread internationally but still ongoing in France and New York.

Lastly, since 2021, always with the aim of reducing its waste at source, Natixis has been working to gradually replace its coffee machines using **disposable capsules** by coffee bean machines. The process initiated in France has already been completed in the Frankfurt, Madrid, Porto, London, Moscow and Dubai offices.

### 2022 KEY EVENT

## Zero waste approach

The zero waste approach initiated by Natixis came to fruition in 2022 with the move into the new WELL spaces, with alternatives offered, in particular in the BPCE towers:

- elimination of all disposable plastic cups;
- elimination of plastic bottles with the installation of water fountains;
- elimination of disposable capsules with the offer of coffee beans;
- removal of disposable containers for take-out meals with the introduction of deposit schemes.

These schemes will be gradually rolled out across all Natixis buildings and the BPCE Community, in France and internationally.

As part of the management of the Natixis and BPCE Community real estate portfolio, a process of reusing and upgrading furniture has been undertaken. Internal reuse is favored, particularly for the seats and desks which are massively reused as part of the new facilities.

When the buildings were vacated at the end of 2022, some furniture in good condition but not usable internally was sold to Natixis employees and the BPCE Community. The proceeds of the sale will be donated to the Red Cross to support the victims of the war in Ukraine.

# Waste sorting

In France, waste sorting at Natixis is based on the following actions:

- sorting and recycling of paper, cardboard, plastic (bottles), metal (cans) and glass through centralized collection points in all buildings;
- collection and special disposal of used ink cartridges, batteries and fluorescent and neon tubes;
- sorting and recycling of plastic pens and office supplies;
- recovery and recycling of cigarette butts by specialized channels: Natixis Investment Manager France has renewed its contract with the Cy-clope for cigarette butt collectors near the Éléments building;
- collection and reuse or recycling of personal mobile phones or other personal waste electrical and electronic equipment in four buildings.

### Scope: Natixis France

Volume of waste (in tons)	2022	2021	2020	2019
Paper, envelopes and cardboard sorted	129	179	242	352
Other sorted CIW (plastic, aluminum, etc.)	11	19	12	10
Unsorted CIW	123	195	266	689
Waste electrical and electronic equipment (WEEE)	4	14	11	10
TOTAL	267	407	531	1,061

The global amount of waste has decreased in the last four years while the part of sorted waste has grown.

The production of paper waste continued to decline in 2022 compared to previous years, in line with the decline in printing.

Professional WEEE decreased in 2022, due to the massive reuse of  $\ensuremath{\mathsf{IT}}$  equipment.

It should be noted that IT equipment that is not reused internally is passed on to associations or sectors specializing in reuse and recycling.

# 7.4.7 Carbon footprint management

Every year, Natixis measures the carbon footprint for Natixis France.

Since 2021, in order to better take into account the new uses related to remote working, Natixis France's carbon footprint includes monitors subsidized by the Company and the additional energy costs for days worked remotely, linked to theoretical consumption at home.

### Natixis France carbon footprint

<b>Carbon footprint</b> (in tons of $co_2$ equivalent)	2022	2021	2020	2019
Energy	1,672	2,550	2,151	3,638
Procurement	27,007	45,971	51,095	58,003
Travel	5,401	6,057	4,977	9,557
Fixed assets	4,781	8,802	7,652	6,552
Other items	547	5,630	5,706	4,207
TOTAL	39,408	69,009	71,581	81,957
Tons of $CO_2$ equivalent per person (FTE)	5.99	6.84	7	7.92

The carbon footprint per FTE is down by 12% between 2021 and 2022, 24% since 2019.

Despite a recovery in energy consumption and air travel, this trend is due to the development of remote working, a decrease in the impact of purchases and fixed assets (square meters occupied and IT equipment). In addition, since 2019, on a French and international scope, Natixis Investment Managers and its distribution platforms have measured its carbon footprint related to its direct impacts every year, using the Greenhouse Gas Protocol (GHG) method.

#### Carbon emission reduction plans

Based on calculated carbon emissions, a carbon action plan has been implemented in three main areas:

- buildings: the rationalization of its real estate portfolio implemented as part of the real estate master plan and the sobriety -10% plan reduces energy consumption (electricity, heating and cooling);
- travel: for commuting, Natixis promotes the use of public transport and active mobility, the widespread use of remote working supported by the use of robust and adapted digital tools;
- IT: managing the impact of digital technology through a responsible digital policy and actions.
- Food: knowing that **agriculture** is responsible for 25% of greenhouse gases worldwide, Natixis is also committed to the food issue. Every day, a vegetarian dish is already offered to employees on the menu of the different Company restaurants.

Natixis Porto conducted a series of **workshops to raise awareness** of healthier and more environmentally friendly food. Around a hundred employees received boxes containing everything they needed to cook a complete vegan meal. The meals were organic, from local producers, and had no plastic packaging.

#### **2022 KEY EVENT**

# My Green Footprint: a measurement tool to support employees in their environmental transition!

Natixis has made an individual tool available to all its employees in France and internationally measuring their **environmental footprint at work**: My Green Footprint.

Thanks to My Green Footprint, employees can quickly check the carbon impact of their practices in relation to work: commuting, lunch, energy consumption, IT equipment, printing, business trips by train and plane on the basis of reported or automatically retrieved data. Through simulation games and tips, they have concrete courses of action to reduce their impact.

This tool will be gradually rolled out within the BPCE Community and Group companies.

Every year since 2016, Ostrum Asset Management has offset 100% of its direct carbon emissions through several external avoidance projects in partnership with Eco Act. This approach by avoiding emissions makes it possible to have a direct and immediate effect. For example, in Eritrea, the borehole rehabilitation project enables us to supply local populations with drinking water through the repair of boreholes. Families no longer have to burn firewood to purify water, which limits emissions from deforestation and combustion.

Lastly, Natixis contributes to the development of carbon sinks by financing Planète Urgence's Environment and Development program in Madagascar. The "Tapia" project combines the reforestation of the tapia forest, the training of local communities in income-generating activities (silkworms – honey – agroforestry) and the environmental awareness of students and teachers.

Similarly, in Porto, awareness-raising actions on reforestation were carried out with donations to employees of 54 native trees planted locally in Portuguese forests.

#### 7.4.8 Responsible purchasing

The responsible purchasing policy is a strategic and operational lever for the implementation of the BPCE and Natixis ESR policy. The main objective of the policy is to promote more eco-friendly products and services that provide guarantees and added value at the social and societal levels.

Broader objectives are also pursued through this policy:

- assessing Natixis' suppliers using social and environmental responsibility criteria related to their products or services;
- promoting official environmental certifications and eco-designed products;
- encouraging suppliers to be more transparent in describing the environmental characteristics of their products.

This policy is based on a number of tools, including a responsible purchasing framework updated in 2021, specifying the criteria applicable by category of products and services.

In this new version of the responsible purchasing framework, the ESR criteria have been reviewed in many purchasing categories, with the systematic search for options to replace the purchase of new equipment (internal reuse, purchase of refurbished equipment, etc.) and increased requirements for mandatory criteria (reference labels, respect for human rights).



These criteria were included in all purchases made for the work environment and offices program (furniture, works, catering, IT equipment, etc.) with a weighting of 20% of the ESR score in the selection of suppliers.

#### 2022 KEY EVENT

#### Responsible purchasing as part of the WELL program

The WELL program has redefined our working environment with a set of new equipment and services. ESR criteria were included in all calls for tenders related to the program, with a weighting of 20% in the score awarded to suppliers. Specific criteria by category of purchase were applied, for example:

- IT equipment: obligation for suppliers to specify the carbon footprint of their equipment, choice of eco-labeled products;
- furniture: obligation to provide the origin of the wood, limit pollutant emissions and choice of certified products;
- household appliances: partly purchased as reconditioned from work integration companies;
- catering: development of a range of vegetarian/organic/local/seasonal products, fight against food waste.

Recourse to local producers, supplier best practices in relation to production sites (actions to limit their energy consumption and reduce their waste).

Consideration of social criteria: working conditions and safety of employees, management of gender balance and diversity and employing people with disabilities.

# 7.5 Human Resources management and employee commitment

#### 7.5.1 Human Resources and diversity management

With nearly 13,600 employees, a presence in nearly 40 countries and more than 50% of its revenues generated outside France, Natixis aims to be a leading employer worldwide.

Natixis is developing a positive and responsible HR policy based on skills development and the quality of the employee experience. Natixis is particularly committed to creating an inclusive work environment where everyone can have an impact and increase their expertise.

#### 7.5.1.1 Changes in headcount

The Natixis headcount changed following the disposal of Insurance and Payments activities on March 22, 2022 and the transfer of some support functions to BPCE S.A. on March 1, 2022. In this context, the "Support departments and others" presented in previous years were thus divided between Corporate & Investment Banking and the Head Office. The divestments and reorganizations by divisions influenced all the indicators presented in this document in 2022 (2020 and 2021 were not subjected to a review).

#### Natixis Worldwide headcount under contract

Natixis Worldwide means the entire accounting consolidation scope of Natixis and its subsidiaries worldwide, including financial investments (Natixis Algérie).

	Να	Natixis Worldwide						
Breakdown by division	2022	2021	2020					
Corporate & Investment Banking	6,520	3,525	3,617					
Asset & Wealth Management	5,496	5,244	5,155					
Insurance		2,193	2,058					
Payments		1,256	1,143					
Head Office	158	5,024	4,933					
Natixis Porto	1,416							
Total, excluding Financial investments	13,590	17,242	16,906					
Financial investments <sup>(a)</sup>	827	801	772					
TOTAL NATIXIS WORLDWIDE	14,417	18,043	17,678					

(a) Natixis Algérie.

Regional breakdown (in %) (excluding Financial investments)	2022	2021	2020
France <sup>(a)</sup>	51.5%	65.3%	66.6%
EMEA	19.0%	13.0%	11.9%
Americas	22.0%	16.4%	16.4%
APAC	7.5%	5.2%	5.1%

(a) Including French overseas departments and territories.

The 14,417 contracts in the Natixis Worldwide scope correspond to 14,030 FTE\* (financial management figures).

The breakdown by division of these 14,030 FTEs is as follows: Corporate & Investment Banking: 6,304; Asset & Wealth Management: 5,370; Head Office and others: 109; Natixis Porto: 1,428; Financial investments (Natixis Algérie): 819.



#### Headcount - staff under contract ("managed" scope)

The "managed" scope<sup>(1)</sup> covers all of Natixis and its subsidiaries around the world that apply its HR Policies. The indicators refer to this scope.

			Managem	ent scope		
	20	)22	20	021	20	20
Breakdown by division	France <sup>(a)</sup>	International	France <sup>(a)</sup>	International	France <sup>(a)</sup>	International
Corporate & Investment Banking	3,992	2,093	1,222	1,935	1,341	1,948
Asset & Wealth Management	2,448	648	2,401	633	2,279	605
Insurance	-	-	2,129	64	1,995	63
Payments	-	-	747	-	690	-
Head Office	158	-	3,957	1,067	4,202	731
Natixis Porto	-	1,416				
	6,598	4,157	10,456	3,699	10,507	3,347
	10,	755	14,1	155	13,8	354

Regional breakdown (in %)	2022	2021	2020
France <sup>(a)</sup>	61.3%	73.9%	75.8%
EMEA	22.6%	14.9%	12.9%
Americas	7.7%	5.6%	5.8%
APAC	8.4%	5.6%	5.5%

(a) Including French overseas departments and territories.

Due als descus of the address of the	France EMEA							North and South America Asie				Asia-Pacific Total			ıl Worldwide	
Breakdown of headcount (in number of contracts)	2022	2021	2020	2022	2021	2020	2022	2021	2020	2022	2021	2020	2022	2021	2020	
Headcount under contract	6,598	10,456	10,507	2,429	2,104	1,782	823	798	801	905	797	764	10,755	14,155	13,854	
o/w permanent employment contracts (as a %)	98.1	97.3	97.5	98.8	97.8	98.0	100.0	100.0	100.0	98.3	96.7	97.9	98.4	97.5	97.7	
Men (as a %)	53.8	49.1	50.2	61.7	63.1	65.9	65.5	65.5	65.5	54.9	54.5	54.3	56.6	52.4	53.4	
Women (as a %)	46.2	50.9	49.8	38.3	36.9	34.1	34.5	34.5	34.5	45.1	45.5	45.7	43.4	47.6	46.6	

		France			EMEA			h and S merico		Asia-Pacific			Total Worldwide		
Hires/departures <sup>(a)</sup>	2022	2021	2020	2022	2021	2020	2022	2021	2020	2022	2021	2020	2022	2021	2020
Total new hires	893	1,305	940	821	687	457	153	118	62	298	189	100	2,165	2,299	1,559
% Permanent employment contracts	77.4	63.5	60.3	95.7	91.3	92.1	100	100	100	97	88.9	90.0	88.4	75.8	73.1
Total departures (permanent and fixed-term employment contracts, transfers to BPCE*)	1,848	1,395	938	452	378	182	136	127	69	185	156	86	2,621	2,056	1,275
o/w resignations	242	209	159	367	265	111	102	106	42	107	130	63	818	710	375
o/w layoffs	91	121	145	21	58	34	15	14	14	37	13	15	164	206	208

(a) Including transfers of the activities outside the managed scope. Excluding internal restructuring operations. Excluding mobility.

Transfers to BPCE of part of the support functions held by BPCE S.A. on March 1, 2022 represent nearly 900 employees.

The conversion of fixed-term employment contracts to permanent employment contracts are included under both new hires (permanent employment contracts) and departures (fixed-term employment contracts).

		North and South France EMEA America													
Part-time	2022	2021	2020	2022	2021	2020	2022	2021	2020	2022	2021	2020	2022	2021	2020
Part-time workers (as a% of headcount) <sup>(a)</sup>	7.5	9.0	9.2	2.4	2.9	3.9	0.2	0.4	0.4	0.1	0.1	0.1	5.2	7.1	7.5
o/w women (in %)	88.3	87.5	87.7	79.3	83.9	82.6	100	100	100	100	100	100	87.4	87.4	87.4

(a) Excluding pre-retirees.

(1) Managed Scope means all Natixis and its subsidiaries\*\* worldwide for which personal data is available in HR Information Systems. This headcount forms the basis of the HR indicators for ESR. \*\* Companies in which Natixis directly or indirectly holds at least a 50% interest.

# 7.5.1.2 Attracting talent and positioning itself as an employer of reference

In line with its ambition to be a leader in sustainable finance and to provide the best financial solutions to its clients, Natixis must be able to attract the best talent and meet their expectations in a competitive environment. This means offering an ever more positive experience to candidates, challenging its recruitment practices and developing its visibility with specific audiences.

#### 7.5.1.2.1 Developing our attractiveness

Natixis was awarded the Top Employer France label for the sixth year in a row. This label certifies the quality of the Company's HR and managerial practices and its commitment to providing a fulfilling working environment for its employees.

Natixis once again received the HappyTrainees label, awarded by ChoosemyCompany, based on the opinions of students who have completed an internship or work-study program in its teams (recommendation rate of 91%).

In addition to the multiple actions on social networks and specialized job boards such as Jobteaser, Natixis focused on developing its image as a responsible employer through a new series of testimonials dedicated to ESR and susstainable finance on the "Welcome to the Jungle" platform or by supporting an exclusive documentary on the future of work entitled "Work In Progress".

#### 2022 KEY EVENT

#### Talent for the Planet Forum

Natixis took part in the first event focusing on the jobs and training of tomorrow taking into account the ecological and societal transformation organized by the AEF Info Group and PRODURABLE. This was an opportunity for Natixis to position itself as a leader in sustainable finance by involving its experts in round tables and conferences on various topics such as the impact of decarbonization on our economy, the role of finance in the ecological transition, and the development of green professions.

#### 7.5.1.2.2 Targeting juniors via specific actions

In 2022, Natixis welcomed more than 400 work-study students, 600 interns and more than 30 VIE students. Natixis also pursued a policy of recruiting juniors.

Differentiating actions have been put in place to attract young talent:

- Corporate & Investment Banking Graduate Program: The program enables young recruits to discover Natixis Corporate & Investment Banking by working successively for different business lines, teams and countries over a period of four to five years. This program offers a personalized training course ("Banking School"), including skills and expertise development and support from a mentor.
- Graduate Challenge Natixis Investment Managers: The third round took place in 2022 in full digital format with students from French and international schools. Mentored by Natixis Investment Managers employees, 12 teams of students virtually managed, under real conditions, an ESG multi-asset investment portfolio simulated over a period of three months. The winning team, represented by the University of Bordeaux, made a donation to the French Red Cross.

 Junior Day Global Market: In collaboration with the Recruitment teams, the Global Market business lines organized a face-to-face event, inviting around a hundred students from partner schools to come and find out about market finance professions, speak with experts and apply for jobs.

#### 7.5.1.2.3 Strengthening school relations

Very active with students, Natixis has been developing special relationships with partner schools for many years to promote opportunities in its various business lines. In 2022, Natixis took part in nearly 40 recruitment forums and events. Natixis has also been involved in research, in particular financing a Chair in "Business analytics and future Banking" at École Polytechnique and HEC, which allows students to discuss real cases with Natixis experts.

## 7.5.1.2.4 Continuously adapting our recruitment resources and tools

Natixis has adapted its resources and processes to deal with the increasing volume of positions to be filled in 2022 and with a competitive and tight market for certain functions. For example, tools that rely on artificial intelligence have been deployed to help recruiters make more detailed, objective and exhaustive selections and save time in the selection phase.

Natixis has also renewed its recruitment practices, for example by launching its co-opting platform (I-COOPT). Accessible to all Natixis employees in France, with bonuses ranging from  $\notin$ 1,000 to  $\notin$ 2,000 for each new hire, this has attracted new talent thanks to employee mobilization.

#### 7.5.1.3 Developing the employability of employees and supporting the acquisition of new skills

Supporting transformation and designing the best solutions for its clients requires being able to maintain teams at the highest level of expertise and allocate the right skills at the right time and in the right place. This is why Natixis has invested since 2020 in an ambitious program (Jobs In Motion) to anticipate skills needs, develop employees through mobility and train them for new jobs. With the aim of doubling the mobility rate by 2024, Natixis has made professional development a key to individual and collective success. At Natixis, everyone must be able to strengthen their know-how, broaden their scope of action and develop new skills, particularly in the field of digital technology and sustainable development.

#### 7.5.1.3.1 Facilitating internal mobility

With more than 1,000 movements in 2022 and a 52% increase in the mobility rate between 2019 and 2022, the effectiveness of Natixis' actions to support employees in their mobility project has proven its worth; such as the "Mobility Pact", which lays down clear rules known to all, whether you are a manager, HR Business Partner or employee. In this pact, mobility is, for example, encouraged every three years and everyone is free to apply for a new position whenever they wish.

Natixis has also launched multiple support programs – speed job meetings with managers, online personality tests, mapping of promising professions, CV workshops and interviews, career forum, etc. More than 1,300 employees took part in these events offered by the recruitment teams. Employees are offered a "becoming an active player in their career" training, as well as skills assessments.

#### 7.5.1.3.2 Training for the jobs of the future

Faced with the transformation of skills, Natixis has undertaken a proactive training program for the jobs of the future. With the Step Up Academy, employees have the opportunity to move into a profession that is completely different from their own and to benefit from a tailor-made training course. Each training course is designed with the manager. Through the implementation of 70 different types of courses, over 400 employees were trained in the fields of the future: Tech, Data, project management, ESR, process management, etc.

#### **2022 KEY EVENT**

#### Deployment of the "Jimmy" smart platform to all Natixis employees worldwide

To support this new dynamic and this change in culture around skills, a new platform called Jimmy, using artificial intelligence and big data was launched in 2021 with the start-up Neobrain.

After a successful pilot, all Natixis employees worldwide, on permanent employment contracts and work-study contracts, were able to access this new HR solution in 2022; everyone can now self-assess their skills and obtain job or trainings offers adapted to their profile.

For HR teams and internal recruiters, Jimmy is a powerful match-making tool, making it possible to bring together open positions and internal skills pool more effectively.

		France		Total Worldwide					
	2022	2021	2020	2022	2021	2020			
Number of internal transfers <sup>(a)</sup>	754	1,053	808	1,011	1,216	860			
Rate of job openings filled $^{(b)}$ through internal transfers (in %)	52.4	56.0	58.8	34.6	41.1	43.0			
Internal transfer rate (in %) <sup>(c)</sup>	11.3	11.4	8.1	9.4	9.8	6.6			
Mobility rates Internal transfer rate (in %)	13.2	11.0	8.6	18.0	18.1	14.9			

(a) Mobility in the geographic area.

(b) Employee mobility rate for the geographic area.

(c) Incoming mobility in the geographic area with regard to all recruitment and inward mobility in the geographical area.

2020 and 2021: the figures presented include headcount transferred to BPCE in 2022.

#### **2022 KEY EVENT**

#### Awards for the Jobs in Motion program

At the beginning of 2022, Natixis received the "Digital HRD Prize" and the "HR Innovation Prize" awarded by the ANDRH for its program JobsInMotion and its Artificial Intelligence solution "JIMMY".

https://www.andrh.fr/article/le-prix-du-drh-numerique-sous-les-lumieres-de-lespace-niemeyer#

#### 7.5.1.3.3 Anticipating skills needs

In order to identify the resources and skills that the Company will need in the coming years to achieve its development ambitions, in 2022, Natixis continued to roll out its SWP methodology (Strategic Workforce Planning), a responsible approach to anticipating skills needs, both in terms of quality and quantity.

#### 7.5.1.3.4 Developing talents

To meet the growing expectations of employees in terms of professional development, Natixis endeavors to design and offer rewarding career paths. To do this, Natixis relies on a comprehensive talent management program, which enables it to identify talents and potentials, to empower and to develop them. As a real performance lever, it also ensures succession for key Company positions and the steering of its commitments achievements, particularly in terms of diversity and inclusion. Employees benefit from the support of the HR teams and their managers in managing their careers. They have at least two opportunities to look at their professional future during the year:

- Individual Development Interview to discuss their career development and training needs. In 2022, 86% of Natixis employees had the opportunity to discuss with their managers. This figure is an increase of 6% compared to 2021;
- annual performance review to take stock of their performance and set their objectives for the following year. Managers are also encouraged to collect cross-feedback to enrich their view of the individual performance of employees (more than 13,000 requests made in 2022).

Through talent reviews and career Committees, managers and HR teams also anticipate succession, prepare future career steps and contribute to each employee's individual development plan.

To support the development of potentials and leaders, Natixis rolls out several development programs each year: the Natixis Leadership Program and the Development Journey Program. The aim is to promote the talents of the Company and encourage them to take on greater responsibilities.

The Purple Academy, the internal university dedicated to leadership development, offers programs to support leaders in their role as catalysts of transformation and promote the sharing of a common leadership model. Dedicated training programs, inspirational conferences, workshops and coaching sessions are offered to help them develop their own practices, as well as the performance and commitment of their employees.

#### 7.5.1.3.5 Developing a learning culture

In a context of transformation (regulatory, technological, economic) and of strong commitment to the energy transition, the expected skills are evolving

To support this movement and enable employees to remain at the highest level of expertise, Natixis is implementing an active training policy, promoting continuous learning. In 2022, 90% of employees completed at least one training course, i.e. around 17 hours of training per person per year.

Natixis has developed a multi-modal offer with a wide range of content accessible to all via a digital platform: the Learning Hub.

The overall approach to training, built in line with the ambitions of the 2024 strategic plan, is based on six key objectives:

- ensure skills development which are necessary to support the transformations of business lines and support the employability of employees, in particular through Step Up Academy courses (see above):
- strengthening our employees' ESG knowledge: from awareness-raising to more in-depth knowledge. In 2022, Natixis enrolled nearly 200 specifically identified employees for the CFA Institute's ESG investment certificate with personalized support.
- meet the challenges of digital transformation and new ways of workina:
- develop leadership that empowers and support development of the managerial role to support employee engagement;
- enhance English language skills to further the Company's international growth;
- facilitate employee mobility

Specific training courses have been launched on topics central to the Company's strategic challenges, such as finance, tech and data, language learning and "soft skills".

Training	2022
Number of employees trained	7,471
Number of training hours	129,096
% Hour of E-learning training	23.1%
Percentage of employees trained**	89.7%
Average number of training hours per employees trained	17.3
Number of employees having taken one or more training courses leading to a qualification	291
Breakdown of training hours by area	Ratio
Office and IT	6.5%
Languages	9.3%
General training	20.6%
Personal and professional efficiency, Human Resources	15%
Management	5.5%
Risks and regulations	24.3%
Business line	23%
Training leading to a diploma/certificate	8.1%
Other training	8.2%

TOTAL

Consolidated figures as at 07/02/2023, representing at least 90% of hours of training received during the year.

Number of women trained/total employees trained

\*\* Number of employees trained/headcount present or retired during the period in question. The number of employees present for the period 2022 is 8,333.

In order to develop widely a more learning corporate culture, the Learning teams are working to implement innovative tools that enable employees to learn more regularly and in a more fun way.

All Natixis employees have access to the online resources of the LinkedIn Learning platform, including several thousand open access courses on business, technological and personal development topics.



100.0%



#### 2022 KEY EVENT

#### Use of virtual reality to train employees

Natixis innovates in training methods by developing the use of virtual reality. As part of the relocation of 9,000 employees to the BPCE towers, a new immersive and experiential training course made it possible to acculturate all employees to safety rules in a limited time thanks to virtual reality.

The spaces in the Learning Villages have been designed to allow and encourage fun, varied, collaborative and individual training experiences, combining masterly and exchanges, and give pride of place to innovation: a recording studio available for filming and creating digital training, auditorium, virtual reality lab, modular spaces for workshops. After the successful opening of a 1st space in 2021, the Group is continuing their development. The opening of a 2nd space was carried out in December 2022 and a 3rd learning village is planned for early 2023.

#### 7.5.1.4 Supporting new ways of working

In a changing world, with new employee expectations (flexibility, autonomy, mobility), Natixis encourages work-life balance through the development of remote working, tools that promote collaborative working and modern, functional workspaces. Everything is designed to promote quality of life at work and make it a positive lever for attraction and retention.

In 2022, a large proportion of Natixis employees moved into BPCE towers. In total, 9,000 employees will work in hybrid mode in these new flex-office spaces. A specific support program (WELL) has been set up to support employees.

		France	
Remote working (Managed scope in France)	2022	2021	2020
Employees on permanent contracts benefiting from remote working $(in \%)$	90.1	87.1	79.2

# 7.5.1.5 Building an inclusive working environment

Natixis has set itself the goal of building a respectful and inclusive work environment that capitalizes on the diversity of its employees and allows everyone to be heard, valued and have an impact. This ambition is driven by an approach that is both global and local, systemic and managed. The target set is to have at least 35% of women in all leadership circles, and to train 100% of leaders on inclusive leadership, by 2024.

#### 7.5.1.5.1 Promoting gender diversity and professional equality

For several years, Natixis has set up a proactive diversity policy around three main areas:

- the representation of women in the most male-dominated business lines;
- access to positions of responsibility;
- equal pay.

		France	
	2022	2021	2020
Percentage of women among management level staff	43.7	45.1	43.6
Percentage of women among employees receiving promotions	50.9	54.3	56.4
Percentage of women among employees granted individual pay increases	52.7	57.2	59.2
Percentage of women among employees who received training	45.5	50.6	49.5

Natixis has a professional equality index of 86 points.

Professional equality also involves the prevention of sexist acts and sexual harassment. The creation of a dedicated and trained network, the creation of a page on the Intranet and the awareness-raising actions rolled out over the last two years all help in this direction. Natixis management supports the WINN network (Women in Natixis Network) which aims to promote gender diversity in Natixis management in France and internationally. This association is open to men. In 2022, the WINN network celebrated its 10th anniversary.

Human Resources management and employee commitment

	France EMEA					North and South America				Asia-Pacific			Total Worldwide		
	2022	2021	2020	2022	2021	2020	2022	2021	2020	2022	2021	2020	2022	2021	2020
% of women in the headcount	46.2	50.9	49.8	38.3	36.9	34.1	34.5	34.3	34.5	45.1	45.5	45.7	43.4	47.6	46.6
% of women in the leadership circle (Senior Leaders)													37.0		
% of women in the leadership circle (Ambassador Leaders)													31.0		
% of women in SMC (Senior Management Committee)													67.0	33.3	36.4

The Leadership Circles have been redefined to take into account the new organization. Now, beyond the SMC, two groups have been defined: Senior Leaders and Ambassador Leaders. As of December 31, 2022, these groups counted 277 employees. The indicators related to the Leadership circles are only monitored on a worldwide basis.

#### **2022 KEY EVENT**

#### Discover the finance professions, through a new edition of the event: "Women in Finance"

In 2022, around sixty students, from undergraduate to Master's level, were able to speak with Natixis employees in France and abroad thanks to a digital platform. The students were able to project themselves through role models and get career advice. They were also able to discover jobs in finance in which women are under-represented.

#### 7.5.1.5.2 Developing the integration and job retention of people with disabilities

Natixis has been committed for over 10 years to the employment of people with disabilities. Dedicated trainings and specific support are offered by the disability mission, which relies on a network of 15 disability officers.

Each year, Natixis raises awareness among its employees during the European Week for the Employment of People with Disabilities. Natixis also took part in several specialized job forums such as Hello Handicap, ESSEC Open Forums, Forum Hand' IGS and Sciences PO Paris Corner TH.

#### 2022 KEY EVENT

# Rollout of two flagship actions to promote the inclusion of people with disabilities

Natixis has signed up to the Agefiph charter "I act for the inclusion of people with disabilities in the digital professions" in relation to several objectives:

- build on the success of the Tremplin program developed with Simplon and the EA DSI, training 10 people with disabilities in IT Development business lines;
- confirm our commitment to the employment of people with disabilities.

During the European Week for the Employment of People with Disabilities in 2022, Natixis took part for the first year in the national "Duo Day" operation, which aims to promote, through a mentoring program, the daily life and behind the scenes of our employees' jobs to people with disabilities. For this first launch, 12 pairs were set-up.

#### 7.5.1.5.3 Developing inclusion more broadly

Natixis also aims to ensure equal rights and treatment for all employees, regardless of their sexual orientation or gender identity.

Natixis is committed to including LGBTQIA+ communities and a number of concrete and complementary initiatives have been carried out in this regard, in particular a first awareness-raising campaign on homophobia and lesbophobia on the occasion of Pride Month in June 2022.

# 7.5.1.6 Adapting our compensation policy to the challenges ahead

Natixis' compensation policy is structured in such a way as to promote employee engagement over the long term and increase the Company's employer appeal, while discouraging excessive risk-taking. Each year, Natixis conducts a study comparing its compensation levels to the external market in a bid to remain competitive.

The compensation policy strictly complies with regulations in Natixis' countries and sectors of operation, including the CRD V, the French law on the separation and regulation of banking activities, AIFMD, UCITS V and MiFID II.



It also meets transparency requirements vis-à-vis its external stakeholders, such as the ACPR, the ECB and the AMF, as well as internal stakeholders.

A compensation logbook gives Natixis employees in France an individualized view of their salary, additional forms of compensation, social security coverage, and employee savings schemes for the previous year.

The compensation policy is centered on three components and reflects both individual and collective performance:

Fixed compensation reflects, at the individual level, the skills, responsibilities and expertise expected for a position, as well as the role and importance of duties in the organization.

Variable compensation is granted where applicable, based on the achievement of individual and collective targets. Pursuant to the various regulations in force, and to encourage performance over the long term, a significant portion of variable compensation granted to employees identified as risk-takers in the meaning of CRD may be deferred (from 40% to 60% for the highest amounts).

Natixis also encourages its employees in France to contribute to collective performance via incentives, profit-sharing and employee savings mechanisms (employee savings schemes and collective pension plan).

The compensation policy also incorporates the fundamental objectives pursued by Natixis in terms of equality in the workplace

and non-discrimination. In this respect, Natixis ensures equal treatment in terms of compensation by allocating a specific annual budget of 0.2% of fixed salaries for this purpose. Natixis has also strengthened its mechanism for managing, analyzing and reducing, where applicable, the overall compensation gap between women and men during the annual compensation review campaign.

Natixis also places great importance on the compensation of junior and senior employees.

Information on the compensation policy, especially for employee categories whose professional activities have a significant impact on Natixis' risk profile, is set out in the annual report on compensation policies and practices published each year.

ESR criteria are factored into Natixis' compensation policy through:

- The inclusion of Natixis' ESR strategy when determining the variable annual compensation of the Chief Executive Officer and the members of the Senior Management Committee;
- A single profit-sharing "participation" agreement including ESR criteria;
- Specific ESR objectives embedded in some collective incentive "intéressement" agreement of Natixis' subsidiaries;
- A systematic selection of ESR-labelled funds or embedding ESR criteria in our company savings plans "Plan d'Epargne Salariale" and "Plan d'Epargne retraite collectif".

		France	
Management scope France	2022	2021	2020
Average gross annual compensation of employees on permanent employment contracts <sup>(a)</sup> (excluding profit-sharing, profit-sharing and contribution to the Company savings plan) ( <i>in thousands of euros</i> )	125.8	88.5	88.4
Average profit-sharing bonus (in thousands of euros)	4	2	2.8 <sup>(b)</sup>
Average incentive bonus (in thousands of euros)	6.8 <sup>(c)</sup>	4.9	5.0 <sup>(b)</sup>
Average gross employer contribution paid in respect of the Company savings plan (PEE) and the collective pension plan (PERCO) ( <i>in thousands of euros</i> )	3.3 <sup>(c)</sup>	3.3	3.2 <sup>(b)</sup>

Note: The overall contribution amount paid in 2022 <sup>(b)</sup> totaled €27.49 million (€36.64 million in 2021 and €35.76 million in 2020).

(a) Average gross annual compensation is calculated based on full-time permanent headcount.

(b) Excluding Specialized Financial Services division (SFS), disposed on 01/04/2019 (amounts paid in 2020 for 2019)

(c) Excluding Payments and Insurance divisions sold on 01/03/2022.

	France		
Natixis consolidated scope as stipulated in the profit-sharing agreements	2022	2021	2020
Profit-sharing bonuses (in millions of euros)	46.8	23.6	35.3
Incentive bonuses (in millions of euros)	59.3	59	63.8

Note: the profit-sharing amounts ( $\leq 126$  million in 2022,  $\leq 138$  million in 2021) indicated in Chapter 5, Note 6.7 "General operating expenses and depreciation and amortization" are calculated for the statutory scope.

#### 7.5.1.7 Building sustainable employer-employee communications

At a time when the Company and its business lines must support major transformation, Natixis is committed to developing quality employer-employee communications with its employee representatives.

Collective negotiations carried out in recent years bear witness to this desire to build a Group-wide employment framework for the various Natixis entities in France, which today is based on:

- a homogeneous framework for the Social and Economic Committee (CSE);
- compensation measures, through a single Natixis Employee Savings Plan, a supplementary collective pension plan (Percol), a profit-sharing mechanism, and consistent salary measures;
- measures to strengthen the deployment of remote working (introduction of new remote working formats and access to an equipment platform with partial subsidy from the employer);

- the same complementary healthcare insurance for all Natixis France employees;
- measures to address employees with disabilities, including a Group-wide policy covering the professional integration and retention of employees with disabilities, and an allocation for children with disabilities.

With regard to talent and skills management, an agreement on the management of jobs and career paths applicable to Groupe BPCE companies was signed in 2022. It defines measures promoting generational balance, the skills development policy, support for professional mobility, the terms of application of mobility leave as well as the positioning of the GEPP as a dimension of social dialog and consultation. In addition, an agreement on the career path of employee representatives was also signed this year and provides for specific measures relating to the career paths of employee representatives and their career development.

In 2022, new agreements were signed, in line with this approach and relating in particular to the following topics:

- remote working;
- Group profit-sharing for the 2022 fiscal year;
- value Sharing Bonus and salary measures for the year 2023;
- additional guarantees in relation to the reimbursement of healthcare expenses.

In addition, several agreements were signed in 2022 within Natixis' French companies on subjects negotiated within each of the business lines and which take into account their specificities.

#### 7.5.2 Employee engagement

#### 7.5.2.1 ESR awareness

A growing number of Natixis employees are mobilizing around major ESR issues, such as the fight against climate change, the protection of biodiversity and the development of solidarity projects. In order to support this growing demand for commitment, provide a better understanding of the Company's ESR strategy and encourage support for projects, numerous awareness-raising and training actions are offered each year.

#### Training offer

Natixis offers its employees a wide range of training courses in the various areas of ESR. Since 2021, a dedicated "Sustainability Training" page was created on the internal HR training portal, which brings together the Company's existing resources to understand the challenges of ESR and sustainable finance and master the tools in place at Natixis: face-to-face training, e-learning, videos, reports, etc.

Built with the Natixis business lines and functions to guide employees who wish to learn about these topics, this page is regularly updated with new resources in this area. In addition to this offer, awareness-raising sessions on specific topics have been widely extended: the climate event was offered to around a hundred employees in 2022, in France and abroad (Madrid, Porto, Dubai) and also the ocean fresco, the biodiversity fresco and digital sustainability events.

Lastly, in conjunction with the HR department, ESR was selected as the theme of the Step Up Academy, the internal university that trains employees in the professions of the future. 37 employees took this course in 2022.

#### 2022 KEY EVENT

#### Launch of the Climate School

Open to all Group employees, the educational program launched at the end of 2022 will enable Natixis employees to acquire and share a common knowledge base on the climate and the ecological transition.

Designed in collaboration with scientists and a large network of experts, it offers unprecedented scientific, fun and educational content.

After the launch of the first season at the end of 2022, two new seasons will be offered in 2023.



#### Weeks dedicated to Sustainable Development

For many years, Natixis has been participating in the various flagship ESR events: European Sustainable Development Week (SEDD), European Mobility Week (SEM) and European Week for Waste Reduction (SERD). These actions are deployed in France and internationally.

In 2022, more than twenty events were offered to employees during these thematic weeks, in several formats such as webinars on payroll donations or solidarity days, climate training sessions, vegetarian meals, challenges in commuting to work by bicycle or open houses to discover the company's collaborative vegetable gardens.

#### Networks of committed employees

The ESR Department and its network of correspondents rely on communities of volunteer employees who wish to contribute to the management of change in the Company and to share best practices on sustainable development issues internally. They participate in various communities created on the internal social network (and in particular the ESR yammer) to share their achievements, projects and ideas on environmental protection, cycling, zero waste, diversity and social inclusion, etc.).

It should be noted that in 2022, Natixis launched the ESR Runners network, which complements other communities created in the various entities, such as the LEAFS network (Employee Resources group focus on Environment) developed by Natixis IM, which has around 30 members across the United States, the United Kingdom and France.

#### 2022 KEY EVENT

## Creation of the ESR Runners network

Launched on the occasion of the 2022 Sustainable Development Weeks, this community of volunteer employees aims to strengthen Natixis' action plan for the ecological and solidarity transition, with a mobilization around the following missions:

- identify and carry out concrete actions, in coordination with the ESR team or its correspondents;
- help to get other employees on board;
- disseminate ESR locally and globally;
- report on bottlenecks and successes.

Initiated with around fifty employees in France and abroad, this network is set to expand in 2023.

# 7.5.2.2 Commitments to solidarity-related projects

Natixis is involved in many solidarity projects by supporting the mobilization of its employees, who are increasingly willing to get involved in meaningful and useful projects for society.

Several schemes are offered in the Company in France and abroad, in partnership with numerous non-profit organizations (NGOs, local associations) to allow the involvement of each person according to their availability and their commitment wishes. Since 2013, Natixis has allowed its employees to take humanitarian leave (Congé Solidaire<sup>®</sup>) to support the non-profit association Planète Urgence. The missions concern the protection of biodiversity, socio-educational support for young people and the reinforcement of the skills of adults in various fields. As part of the health crisis, missions were offered in France or remotely. More than 150 missions have been supported since the beginning.

In addition, in 2022, Natixis supported the "Environment and Development" program carried out by Planète Urgence in Madagascar, which aims to strengthen the capacity of community organizations in several areas of the country to protect their ecosystems, improve their livelihoods and increase their resilience.

Since 2019, Natixis has offered its employees in France a simple and participative generosity scheme: Payroll rounding. They can support one of five associations: Action Against Hunger, Terre de Liens, France Alzheimer, UN Women and Sports in the City. The monthly microdon is deducted directly from the pay slip and Natixis doubles the amount of employee donations. Three years after its launch, nearly €200,000, including the Company's contribution, were paid to the five beneficiary associations. In the United States, a similar payday donation initiative generated \$490,000 donated to charities with 86% employee participation compared to a national average of 32%.

Lastly, several mentoring or sponsorship schemes are offered to the employees to support the education and integration of young people. Natixis supports the Nos Quartiers ont du Talent (NQT) association and Natixis Investment Managers has initiated a partnership with the Sport dans la Ville association. Since 2022, Natixis Foundation has expanded these programs through the support of young people supervised by the Unis-Cité, Sport dans la Ville and Télémaque associations, which work for equal opportunities and awareness of environmental protection among young people. Natixis Foundation organized face-to-face and remote coaching workshops to enable these young people to practice for job interviews.

#### 2022 KEY EVENT

#### The Young Talents de Sport dans la Ville program

In September, 14 young people from the association's Young Talents program took part in the second iteration of the VIE Forum in Paris. With the support of the Natixis Foundation and with the aim of helping them plan an international career, students from priority neighborhoods met representatives of Natixis and a dozen partner companies of the association to apply for positions in VIE after receiving coaching in English by our employees.

In the United States, young people in the Young Talents program were also invited to the offices of our affiliate partner Harris Associates in Chicago, and spent time in New York at Natixis CIB Americas and in Boston at Natixis Investment Managers. Employees interacted with groups, with a focus on exploring various careers in Financial Services.

#### Natixis Foundation

In 2020, Natixis Foundation – corporate foundation was created. Natixis Foundation will thus support projects and actions of general interest that come under both environmental protection and solidarity, with a goal of lasting impact. Its raison d'être is to facilitate the commitment of all Natixis employees to a fair transition.

In its first two years of operation, Natixis Foundation paid particular attention to selecting and implementing regional actions or projects, in France and abroad, with the support of Natixis employees. They got involved by proposing actions as part of the foundation's first call for employee projects, voting for projects, and co-constructing them.

In 2021 Natixis Foundation defined three priority areas of action: the professional integration of young people and education, the circular economy and biodiversity. Thus, in 2022, the Natixis Foundation supported the professional integration of young people through biodiversity protection missions, in partnership with the Unis-Cité association, through environmental protection awareness-raising missions in partnership with the associations Télémaque, Sport dans la Ville, Pour Un Sourire d'enfant and the make.org endowment foundation; helping the most disadvantaged while combating food waste, in partnership with the associations Linkee and Banco Alimentare; helping people with professional reintegration via the refurbishment of toys, in partnership with the Reioué association. improving the quality of biodiversity in rural and mountain areas, in partnership with the Fondation Terre de Liens and with the Mountain Wilderness France association, research projects on water and plastic pollution coupled with the awareness-raising of young people of the association Expedition 7<sup>e</sup> Continent.

In line with the health challenges related to the COVID-19 crisis, two projects were selected by employees in December 2020 and are supported by the foundation: improving healthcare conditions in four rural African villages through equipment producing water and solar energy, in partnership with the NGO Électriciens Sans Frontières, and the construction and rehabilitation of wells in rural communities in Liberia, in partnership with the NGO Action contre la Faim. In fact, access to water improves hygiene conditions and practices (including barrier gestures) in rural communities and promotes the development of local agriculture.

#### Solidarity week

In November 2022, the Company organized for the first time a global week dedicated to solidarity engagement with its employees all over the world. Natixis employees were able to mobilize for causes such as the fight against exclusion, protection of the environment, support for education and young people, support for health and people with disabilities, and environmental protection.

#### 2022 KEY EVENT

#### Natixis Solidarity Days

After the success of the pilot operation launched in 2021, Natixis extended its solidarity days program with a solidarity day offered by the Company. In France, more than 250 employees spent a day holding various workshops in around twenty associations, and a toy collection was organized for the benefit of the Rejoué association. In addition, solidarity days were organized in many international locations, for example in London and Boston.

#### Solidarity team building

In 2022, Natixis launched a solidarity team-building pilot scheme, bringing employees together as a team within an association with financial support from the Natixis Foundation, carrying out useful activities in relation to disadvantaged people. Teams were welcomed by the Rejoué association, which thanks to the work of people in integration schemes gives toys new life, Parti Poétique, which develops activities around the themes of Nature-Culture-Food in an urban farm in Saint-Denis near Paris, and provides food aid to the most vulnerable local residents, and lastly the Télémaque association, which connects Natixis employees and young people from disadvantaged neighborhoods in relation to a treasure hunt on biodiversity.

#### International humanitarian aid

Faced with the unprecedented situation in Ukraine, the principle of a Group-wide solidarity initiative was announced for the benefit of civilians affected by the conflict. Natixis contributed €1 million, of which €250,000 was contributed by the Natixis Foundation. Thanks to the joint effort of all Groupe BPCE companies, nearly €5 million will be donated to the French Red Cross.

#### International solidarity

In all its international offices, Natixis establishes partnerships with general-interest associations and mobilizes employees support for solidarity-based projects. In 2022, several initiatives were created and once again, there was considerable mobilization.

#### In the EMEA region:

In Milan, the branch continued to support the Dynamo Camp association for disabled children and the Banco Alimentare, for which around fifteen volunteers dedicated an entire day to sorting food and preparing parcels to distribute to people in need. In addition, a second-hand collection was organized for Humana people to people and 106 kilos of clothes were donated.



In Madrid, around thirty employees, whose contributions are supplemented by the Company, make monthly donations to the food bank, Economato.

In Porto, a multitude of actions were organized in 2022 alongside several local charities and international NGOs. The team organized fundraising campaigns and time donations, such as mentoring for young people, collecting and distributing meals and making Christmas kits. The Porto subsidiary also took part in Solidarity Week at Natixis in November with donations of various products distributed to five associations.

In Dubai, two actions were carried out: a donation of employee toys to the Emirates Red Crescent and 300 Iftar meals distributed at Labor Camp during Ramadan.

Within the North and South America platform partnerships that began several years ago were also continued:

In New York, several local and international associations are supported through financial donations or employee mobilization actions.

In Boston, as part of the annual "Natixis Employees Giving Campaign", Natixis supports its employees' initiatives by organizing two weeks of fundraising for various charities supported by Natixis Investment Managers and its affiliates. 70% of employees took part in this operation, thanks to which more than US\$490,000 was donated to the associations supported. In addition, in 2022, a fundraising campaign was conducted in support of Ukraine. Employee mobilization actions were also offered, for example with the Winthrop and Sport dans la Ville associations

Finally **in the Asia-Pacific region**, Natixis continues to develop its contribution to solidarity operations and to mobilize employees from various locations.

It renewed its partnership with the association PSE (Pour un Sourire d'enfant) with a new multi-party three-year contract to support the creation of an eco school with Natixis Foundation, Natixis CIB and Natixis Investment Managers.

In Japan, a new partnership was launched with HandsOn Tokyo and finally in Singapore, a fundraising campaign with a matching company contribution was carried out to support the One Million Tree association.

# 7.6 Reporting frameworks and methodology

The information in this document covers the 2022 fiscal year. The reporting period considered is one full calendar year, running from January 1 to December 31.

Environmental information relating to the direct impact of Natixis relates to the scope of Natixis France, with the exception of certain information collected from international locations.

Social information covers the Natixis scope managed in France and internationally, with the exception of the presentation of the Natixis Worldwide headcount, which is presented in the accounting consolidation scope.

The managed scope covers all of Natixis and its subsidiaries around the world whose HR information systems contain data on employees by name. This headcount forms the basis of the HR indicators for ESR. This scope excludes Financial investments. The list of entities in this scope is presented below.

Outside France, the inclusion of entities depends on the relevance of indicators with respect to social and environmental regulations and their ability to integrate monitoring tools or deliver information.

Indicators are broken down by geographic area.

The **Natixis Worldwide** (number of permanent and fixed-term contracts) scope covers all of Natixis and its subsidiaries around the world, including Financial investments and entities within the accounting consolidation scope (Natixis Algérie).

The following changes in scope took place in 2022:

- In the managed scope:
- Newly consolidated entities:
  - Corporate & Investment Banking division:
    - Natixis Asia Limited Seoul Branch (15 employees as at 31/12/2022).
    - Natixis Chile Rep Office (1 employee as at 31/12/2022).
  - Asset & Wealth Management division:
    - AEW Europe LLP Spanish Branch (5 employees as at 31/12/2022).
    - Mirova SunFunder East Africa Limited (18 employees as at 31/12/2022).
    - Mirova SunFunder East Asia Limited (1 employee as at 31/12/2022).
    - Mirova SunFunder Inc. (1 employee as at 31/12/2022).
    - MV Credit SARL (18 employees as at 31/12/2022).

#### Exit from the scope of the following entities:

- <u>Corporate & Investment Banking division</u>:
   NONF
- Asset & Wealth Management division:
  - Alliance Entreprendre: business transfer and merger with Naxicap Partners on 01/04/2022.
  - Mirova Natural Capital Brazil: exit from the managed scope on 01/09/2022.
  - Vauban Infrastructure Partners: exit from the managed scope on 01/05/2022.
  - Vauban Infrastructure Luxembourg SARL: exit from the managed scope on 01/05/2022.

#### Methodological notes on indicators

#### HEADCOUNT

The headcount includes all employees who have an active employment contract with a Natixis legal entity (managed scope). Interns, apprentices and beneficiaries of a VIE (International Volunteer Program) assignment are not considered. Expatriates and seconded employees are accounted for in their entity of origin. In general, headcount is expressed in number of contracts, unless otherwise indicated in the case of FTE (in which case this indication would be specified).

Hires include external recruitment to positions with permanent employment contracts or fixed-term employment contracts, the conversion of all other types of contracts (work-study placements, internships, VIE, etc.) into permanent employment contracts or fixed-term employment contracts, and conversions of fixed-term employment contracts into permanent employment contracts.

Departures include external departures of employees with permanent employment contracts or fixed-term employment contracts and conversions from fixed-term employment contracts to permanent employment contracts.

The following changes were made to the calculation methods in order to align the indicators published in this document with those used to monitor Natixis' Human Resources policies: departures to Groupe BPCE or new arrivals from Groupe BPCE are no more recognized as external recruitments or departures, but as mobility. Contractual terminations under are taken into account and recognized in redundancies. Mobility includes changes of functions, changes of assignment, changes of assignment and function, to which have been added expatriations and made available, and transfers from Groupe BPCE.

The Leadership circles have been redefined to take into account the new organization. This was the subject of a decision by the Senior Management Committee on March 10, 2022. These positions meet a certain number of criteria (hierarchical, for example) and only concern employees on permanent contracts within a Natixis Worldwide scope. The ratio is calculated as the number of women in a Leadership circle divided by the number of Ambassadors Leaders positions, excluding vacant positions.

#### THE CARBON FOOTPRINT

To calculate the carbon footprint, Natixis uses a tool made available to all Groupe BPCE entities. This tool was designed on the basis of ADEME's Bilan Carbone® methodology (and is also compatible with most international methodologies). Details of the methodology are provided in a carbon footprint assessment guide distributed to users by Groupe BPCE.

**Reporting scope**: the scope covered is Natixis and its subsidiaries in France.

**Reporting period**: The published data cover the period from January 1 to December 31, 2022. If the data are not exhaustive for the period, it is possible to carry out calculations on the order of magnitude, depending on the FTE and/or the surface area occupied.

**Clarification concerning the unit**: Greenhouse gas (GHG) emissions are measured in kgCO<sub>2</sub>e (kilograms of CO<sub>2</sub> equivalent) and its multiples (tons, grams). This means that all GHGs (including non-CO<sub>2</sub> emissions) are converted and expressed in a single unit, the kg (or ton) of CO<sub>2</sub> equivalent.

In calculating the carbon footprint per FTE, FTEs are the average headcount over the year of employees on permanent and fixed-term contracts, within the managed scope.

**Calculation principle**: Emissions are estimated by calculation, from so-called activity data (e.g. energy consumed, number of km traveled,  $\in$ k of purchases, etc.) and emission factors according to the formula: activity data \* emission factors = GHG emissions.

**Emission factors**: Emission factors (EF) are ratios used to estimate the amount of greenhouse gases emitted based on each activity data. These ratios are based on market approaches that induce a degree of uncertainty, which can represent up to 60%.

#### Examples:

- The EF of electricity (in kgCO2e/kWh) is used to calculate the quantity of GHG emitted/kWh of electricity consumed.
- The EF of paper (in kgC02e/ton) is used to calculate the quantity of GHG emitted/ton of paper consumed.

All the emission factors available in Groupe BPCE's GHG assessment tool are regularly updated in order to be consistent with the extraction of data from the ADEME carbon database.

It should be noted that expenses for "Financial information on market activities" (Bloomberg, PII, etc.) are classified as "intellectual services" and that travel agency fees are not taken into account in expenses.

**Emission scopes**: The carbon footprint produced covers three scopes of emissions:

- Scope 1: the entity's direct emissions, generated by the combustion of fossil fuels (oil, gas, fuel oil) in buildings or vehicles controlled by the company
- Scope 2: indirect emissions generated by the purchase or production of electricity, heat (steam) or cooling.
- Scope 3: all other indirect emissions of the entity, generated by purchases, travel (business, home-work, clients and visitors), waste, freight services, upstream energy, etc.

### List of subsidiaries included in the ESR reporting framework

#### Natixis France (managed scope)

#### Natixis International (managed scope)

Division	Business line	Company	Division	Business line	Company
Asset & Wealth	Private Equity	Flexstone Partners SAS	Asset & Wealth	Private Equity	Flexstone Partners SARL
Management		Naxicap Partners	Management	Asset Management	Mirova Luxembourg SAS
		Seventure Partners			Mirova Sweden Branch
		MV CREDIT SARL			Mirova US
	Asset Management	Mirova			Natixis IM Australia Pty
		Natixis Investment Managers			Limited Natixis IM Beijing
		Natixis Investment Managers International			Natixis IM Hong Kong Limited
		Natixis Investment Managers P1			Natixis IM International, LLC
		Natixis TradEx Solutions			Natixis IM LUX
		Ostrum Asset Management			Natixis IM Mexico, S.
		Seeyond			de R.L. de C.V
		Thematics Asset Management			Natixis IM Middle East, a branch of Natixis IM UK Limited
		MV CREDIT SARL			Natixis IM S.A. Oficina de
	Real Estate Asset Management	AEW			Representación (Colombia Natixis IM S.A., Korea
	Wealth Management	Natixis Wealth Management			Representative Office
		TEORA			Natixis IM S.A., Zweigniederlassung Deutschland
		VEGA Investment Managers			Natixis IM Securities
	Social Engineering	Natixis Interépargne			Investment Consulting (Taipei) Co., Ltd.
	MAD NSA	Natixis S.A.			Natixis IM UK Limited
	employees – AWM division subsidiaries				Natixis IM Uruguay S.A.
Corporate & Investment Banking		Natixis S.A.			Natixis IM, Switzerland Sàr Geneva
		Natixis Coficiné			Natixis Investment
GFS Head Office		Mediastone Partners Natixis S.A.			Managers International Hong Kong Limited
					Natixis Investment Managers Japan Co., Ltd.
					Natixis Investment Managers Singapore Limited
					Natixis Investment Managers, LLC
					Mirova SunFunder East Africa Limited
					Mirova SunFunder East Asia Limited
					Mirova SunFunder Inc.
					Mirova UK
					Natixis Investment

Natixis Investment Managers International, Dutch branch

Natixis Investment Managers, Nordics filial



Asset & Wealth					Company
	Asset Management	Natixis Investment	Corporate &		Natixis – Singapore – DBL
Vanagement		Managers International, Succ en España	Investment Banking		Natixis Australia Proprietary Limited
		Natixis Investment Managers International, succ Italiana			Natixis Bangkok Representative Office
	Real Estate Asset	AEW Central Europe/Czech	Central Europe/Czech	Natixis Beijing Branch	
	Management	Republic			Natixis Belgique Investissements S.A.
		AEW Central Europe Sp z o o			Natixis S.A. Brazil Banco
		AEW Europe Global LUX			Múltiplo Natixis Buenos Aires
		AEW Europe Italian Branch			Representative Office
		AEW Europe LLP			Natixis Canada Branch
		AEW Europe SARL			Natixis Chile Rep Office
		AEW Invest GmbH			Natixis Colombia
		AEW Dutch Branch			Representative Office
		AEW Europe LLP Spanish Branch			Natixis Dubai Branch
		AEW UK Investment			Natixis Frankfurt Branch
		Management LLP		Natixis Hong Kong Branch	
	Wealth Management	Natixis Wealth Management Luxembourg			Natixis Jakarta Representative Office
Natixis Porto		NATIXIS - SUCURSAL EM			Natixis Japan Securities Co., Ltd.
		PORTUGAL			Natixis Labuan Branch
					Natixis Lima Representative Office
					Natixis London Branch
					Natixis Madrid Branch
					Natixis Mexico Representative Office
					Natixis Milan Branch
					Natixis Moscow Bank (ZAO)
					Natixis Mumbai Representative Office
					Natixis New York Branch
					Natixis North America LLC
					Natixis Pfandbriefbank AG
					Natixis Saudi Arabia Inves Co.
					Natixis Shanghai Branch
					NATIXIS STRUCTURED ISSUANCE SA

Natixis Taipei Branch

Chamonix Partners Capital Management LLC

Natixis Asia Limited Seoul Branch

# 7.7 Moderate assurance report by one of the Statutory Auditors on the verification of a selected social and environmental information as at December 31, 2022

#### For the attention of the Chief Executive Officer

In our capacity as Statutory Auditors of Natixis S.A. (hereinafter the "Company") and following the request made to us, we carried out a review to enable us to express a moderate assurance on the environmental and social information selected by the Company and presented in Section 7 "Environmental and social responsibility report for 2022" of the universal registration document prepared for the fiscal year ended December 31, 2022, i.e.:

- Natixis' carbon footprint assessment for the France scope as of December 31, 2022 expressed in tons of CO<sub>2</sub> equivalent per average Full-Time Equivalent (FTE);
- Natixis' headcount worldwide as of December 31, 2022 in number of contracts for employees on fixed-term and permanent employment contracts;
- Total hires and departures in 2022 in France for employees on fixed-term and permanent employment contracts;
- Percentage of women represented in Natixis' "Ambassador Leaders" circle as of December 31, 2022;
- Number of training hours per employees on permanent and fixed-term employment contracts trained in France in 2022;
- Percentage of employees on permanent employment contracts in France benefiting from a remote working agreement at December 31, 2022.

#### (hereinafter "the Information")

This Information has been prepared in accordance with the methodology used by the Company (hereinafter the "Guidelines"), the significant elements of which are presented in Section 7.6 "Reporting frameworks and methodology" of the universal registration document for the fiscal year ended December 31, 2022 and are prepared as part of a voluntary process by the Company.

Our assurance engagement does not extend to information relating to prior or subsequent periods or to any other information, in particular qualitative information, published in the Company's universal registration document, nor to other disclosures related to the non-financial data.

#### Conclusion of moderate assurance

Based on the procedures we have implemented, as described in the section entitled "Nature and scope of the work", and the information we have collected, we have not identified any significant anomaly that would call into question the fact that the Information has been prepared in accordance with the Guidelines, in all material aspects.

We do not express any assurance on information relating to prior periods, subsequent periods or any other information appearing in the Company's universal registration document or any other disclosures related to the non-financial data.

We also point out that it is not our responsibility to verify and carry out procedures, and in this respect do not express any assurance concerning:

- compliance with environmental regulations in France and abroad by the Company and its subsidiaries;
- the identification or assessment of current or future environmental liabilities and environmental risks.

#### **Preparation of Information**

The absence of a generally accepted and commonly used reference framework or established practices on which to evaluate and measure the Information allows the use of different but acceptable measurement techniques that may affect comparability between entities and in the time.

Consequently, the Information must be read and understood with reference to the Guidelines, the significant elements of which are presented in Section 7.6 of the universal registration document and available on the website or on request at the Company's registered office.

# Limitations inherent in the preparation of the Information

The Information may be subject to uncertainty inherent to the state of scientific or economic knowledge and the quality of the external data used. Some data are sensitive to the methodological options, assumptions or estimates used in their preparation and presented in Section 7 of the universal registration document.

#### Company's responsibility

The Company's management is responsible for:

- selecting or establishing appropriate criteria and procedures to prepare the Guidelines;
- preparing the Information in accordance with the Guidelines;
- putting in place the internal controls that it deems necessary for the preparation of information that does not contain significant anomalies, whether these are due to fraud or error.

#### Statutory Auditor's responsibility

The conclusion expressed in this report relates only to the Information and not to the whole of Section 7 of the universal registration document.

We are responsible for:

- planning and carrying out the engagement in order to obtain a moderate assurance as to the absence of material misstatements in the Information, whether due to fraud or error;
- expressing an independent conclusion, based on the procedures we have implemented and the audit evidence we have collected; and
- communicating our conclusion of moderate assurance to the Company's Chief Executive Officer.

As it is our responsibility to form an independent conclusion on the Information as prepared by the Company, we are not authorized to be involved in the preparation of such Information, as this could compromise our independence.

#### Applicable professional standards

We performed a moderate assurance engagement in accordance with ISAE 3000 (revised) "Assurance engagements other than audits or reviews of historical financial information" published by the International Auditing and Assurance Standards Board (IAASB).

#### Independence and quality control

Our independence is defined in the provisions of Article L.822-11 of the French Commercial Code and in our Code of Ethics.

We have also complied with the requirements of the Code of Ethics for Professional Accountants published by the International Ethics Standards Board for Accountants (IESBA Code), which are based on the fundamental principles of integrity, objectivity, professional competence and due diligence of confidentiality and professional conduct.

In addition, we apply the ISQM1 - International Standard on Quality Management and have thus set up a quality control framework that includes documented policies and procedures to ensure compliance with legal and regulatory texts, ethical rules and professional standards.

Our work was carried out by an independent and multidisciplinary team including specialists in social, environmental and societal information. We are solely responsible for the conclusion of our insurance.

#### Nature and scope of the work

It is our responsibility to plan and carry out our work to cover the non-financial information covered by this report that may contain material misstatements. The work performed is based on our professional judgment.

As part of our mission of moderate assurance on the Information, we have:

- assessed the appropriateness of the Guidelines with regard to their relevance, completeness, reliability, neutrality and comprehensibility;
- verified the implementation of a process for the collection, compilation, processing and control aimed at ensuring the completeness and consistency of the Information;
- conducted interviews with the relevant departments at the Company's head office and with a selection of contributing entities in order to analyze the deployment and application of the Guidelines;
- implemented analytical procedures to verify the calculations made and the correct consolidation of the data collected and the consistency of their changes;
- carried out detailed tests on the basis of surveys or other means of selection, consisting of verifying the correct application of definitions and procedures and reconciling the data with the supporting documents. This work was carried out on a selection of contributing entities<sup>(1)</sup> covering between 44% and 83% of the consolidated data selected for these tests.

(1) Loomys & Sayles, Mirova SunFunder East Africa Limited, Natixis Algérie, Natixis Interépargne, Natixis Investment Managers, Natixis Japan Securities Co. Ltd., Natixis Shanghai Branch, Natixis S.A., VEGA Investment Managers, depending on the tested data. The procedures carried out under moderate assurance are less extensive than those required for reasonable assurance both with regard to the risk assessment procedures, including the understanding of internal control, and the procedures implemented in response to the risk assessment. As a result, the level of assurance obtained in a moderate assurance engagement is less than the assurance that would have been obtained had it been a reasonable assurance engagement.

Paris-La Défense, March 23, 2023 One of the Statutory Auditors,

Mazars

Emmanuel Dooseman

Olivier Gatard





8

# **LEGAL AND GENERAL** INFORMATION

8.1	Legal notices and practical information relating to Natixis	490
8.2	Natixis bylaws	491
8.3	Distribution and change in share capital and voting rights	496
8.3.1	Distribution of share capital as of December 31, 2022	496
8.3.2	Distribution of share capital as of February 28, 2023	497
8.3.3	Share capital as of March 1, 2023	497
8.3.4	Changes in the shareholder base ouer the past three years	497
8.3.5	Changes in Natixis' share capital over the last five fiscal years	497
8.3.6	Other information concerning Natixis' share capital and securities	499
8.3.7	Potential authorized capital	499
8.3.8	Shareholder voting rights	501
8.3.9	Dividend distribution policy	501
8.4	Statutory Auditors' special report on related-party agreements	502

8.5	Combined General Shareholders' Meeting of 2023	509
8.5.1	Terms and conditions of attendance by shareholders at General Shareholders' Meetings	509
8.5.2	Combined General Shareholders' Meeting of May 23, 2023 - Agenda	509
8.6	Person responsible for the universal registration document and the annual financial report	510
8.7	Statement of responsibility for the universal registration document	510
8.8	Documents available to the public	510
8.9	Cross-reference table of the universal registration document	511

# 8.1 Legal notices and practical information relating to Natixis

Corporate name: NATIXIS

Trading name: NATIXIS

The Company did not change its name or means of identification during the fiscal year.

Address: 7 promenade Germaine Sablon - 75013 PARIS - FRANCE

Registration No. (first page of the bylaws): 542 044 524 RCS PARIS, FRANCE

Legal form: Joint stock company with a Board of Directors

Registration date: 30/07/1954

Term of the Company: until 09/11/2093

Corporate purpose (Article 2 of the bylaws): The corporate purpose, in France and elsewhere, comprises:

- the conduct of all banking business and related businesses as per the banking law;
- the provision of all investment services as defined in the French Monetary and Financial Code;
- the performance of the specific assignments entrusted by the French State in the economic and financial area, in the framework of special agreements;
- the performance of all brokerage business;
- the acquisition of interests in companies, groups or associations with a direct or indirect connection with the activities referred to above; as well as
- the execution of all private and commercial transactions.

LEI: KX1WK48MPD4Y2NCUIZ63

Website: https://natixis.groupebpce.com

Parent company: BPCE

# 8.2 Natixis bylaws

These bylaws are up to date as of March 1, 2023.

#### Natixis

A joint stock company with a Board of Directors with share capital of  ${\tt { €5,894,485,553.60.}}$ 

Registered office: 7 promenade Germaine Sablon - 75013 PARIS 542 044 524 RCS PARIS

#### Chapter I: Form of the Company – Name – Registered office – Term – Corporate purpose

## Article 1 – Legal form – Name, registered office and term

Natixis is a joint stock company (société anonyme) with a Board of Directors. It is governed by the regulations pertaining to commercial companies, by the provisions of the French Monetary and Financial Code (Code monétaire et financier) and by these bylaws.

The name of the Company is "Natixis".

The Company's registered office is in Paris (13th), 7 promenade Germaine Sablon. It may be transferred in France by simple decision of the Board of Directors, which must be ratified by the next Ordinary General Shareholders' Meeting, and to any other place by decision of the Extraordinary General Shareholders' Meeting. In the event of a transfer decided by the Board of Directors, it is authorized to amend the bylaws accordingly.

The term of the Company, created on November 20, 1919, was increased to ninety-nine years beginning on November 9, 1994, unless it is extended or dissolved early.

#### Article 2 - Corporate purpose

The corporate purpose, in France and elsewhere, comprises:

- the conduct of all banking business and related businesses as per the banking law;
- the provision of all investment services as defined in the French Monetary and Financial Code;
- the performance of the specific assignments entrusted by the French State in the economic and financial area, within the framework of special agreements;
- the performance of all brokerage transactions;
- the acquisition of interests in companies, groups or associations with a direct or indirect connection with the activities referred to above; and
- the execution of all private and commercial transactions.

#### Chapter II: Share capital – Shares – Payments

#### Article 3 - Share capital

The share capital is set at  ${\tt $$5,894,485,553.60$}$  divided into 3,684,053,471 fully paid-up shares of  ${\tt $$$$$$$1.60 each.}$ 

#### Article 4 – Form and transfer of shares

The Company's shares must be in registered form.

The shares are freely tradable. They are registered in share accounts and are transferred according to the terms provided for by law and regulations in force.

The transfer of shares is made, with regard to third parties and the Company, by a transfer order signed by the transferor or its agent. The transfer is recorded in these registers.

#### Article 5 - Indivisibility of shares

The shares are indivisible from the Company's perspective.

Joint owners are required to be represented to the Company by a single person chosen among them or by a sole proxy.

### Article 6 – Rights and obligations attached to the shares

Except for the rights which may be granted to preferred shares, if any were created, each share entitles its owner to a share in the ownership of the Company's assets which is proportional to the number of shares issued.

Shareholders shall be liable for losses only to the extent of their contributions to the Company's share capital.

The rights and obligations attached to a share follow it. Ownership of a share implies, by the operation of law, acceptance of the Company's bylaws and of the resolutions voted by the General Shareholders' Meeting.

#### Article 7 - Modification of the capital

The share capital may be increased, amortized or reduced by all procedures and according to all means authorized by law and regulations.

The new shares subscribed will be paid-up according to the decisions voted by the General Shareholders' Meeting or the Board of Directors. Failure to pay up the shares is sanctioned under the conditions stipulated by the regulations in force.

# Chapter III: Administration and control of the Company

#### Section I: Board of Directors

#### Article 8 - Structure of the Board of Directors

The Company is managed by a Board of Directors, consisting of at least three (3) and no more than eighteen (18) directors, subject to the departures stipulated by law in the event of a merger.

The directors are appointed by the Ordinary General Shareholders' Meeting. However, the Board has the right, in the event of the vacancy of one or more seats, due to death or resignation, to appoint replacements temporarily, by co-option, each for the period remaining in their predecessor's term, subject to ratification by the next General Shareholders' Meeting.

When it has been established, in accordance with the regulations in force, that the percentage of the capital owned by employee shareholders exceeds the threshold established by law, a director is appointed by the Ordinary General Shareholders' Meeting from among the candidates designated for this purpose by the Supervisory Board of company collective investment fund(s). The director appointed in this capacity is not taken into account in calculating the maximum number of directors referred to in the first paragraph of this Article.

The director appointed in this capacity sits on the Board of Directors and is entitled to vote. He or she is subject to the same rights and obligations as the Company's other directors. The number of directors who are over the age of 70 shall not exceed one-third of the number of directors in office. When this percentage is exceeded, the oldest of the directors leaves office at the end of the next Ordinary General Shareholders' Meeting.

Directors are appointed for a term of four (4) years. They may be re-elected. A director's duties end at the end of the Ordinary General Shareholders' Meeting convened to approve the financial statements for the past fiscal year, held the year during which his or her term expires.

#### Article 9 - Chairman of the Board of Directors

The Board of Directors elects a Chairman, who must be an individual, selected from among its members. The Chairman is elected for the duration of his term as director and may be re-elected.

He determines the Chairman's compensation.

The Board of Directors may, on the proposal of the Chairman, elect one or more Vice-Chairpersons from among its members.

The Chairman's duties end at the latest at the end of the Ordinary General Shareholders' Meeting convened to approve the financial statements for the past fiscal year during which the Chairman reached the age of sixty-five.

The Chairman is responsible for convening the Board of Directors. He organizes and conducts its work, on which he reports to the General Shareholders' Meeting. He sees to the smooth operation of the Company's bodies and makes sure in particular that the directors are able to perform their duties.

#### Article 10 - Meetings of the Board of Directors

**10.1** The Board of Directors convenes as often as the Company's interests and legal and regulatory provisions so require, upon notice from its Chairman either at the registered office or at any other location indicated in the notice, which may be sent by email.

The Board may also be convened by the Chairman at the request of at least one-third of the directors, or at the request of the Chief Executive Officer, on the basis of a specific agenda. The Chairman is bound by the requests made in this manner.

The notice of meeting is made by any means; it may be verbal and without delay. Notices of meetings shall include the detailed agenda for the meeting.

Prior to the meeting, and with sufficient notice, the directors must be given the information they need to make an informed decision.

Board Meetings are chaired by the Chairman of the Board of Directors or, in his absence, by the oldest director or by one of the Vice-Chairpersons, as the case may be.

The Board of Directors may appoint a Secretary, who may or may not be selected from among its members.

Decisions are taken by a majority of the members present or represented (or deemed to be present if videoconferencing is used). In the event of a tie, the vote of the Chairman of the meeting is the casting vote, except for the appointment of the Chairman of the Board of Directors.

The Board may validly deliberate only if at least half of its members are present (or deemed present if videoconferencing is used).

The Board of Directors establishes Internal Rules which may stipulate that, except for adopting decisions concerning the preparation of the annual financial statements and the management report as well as for preparing the consolidated financial statements and the Group's management report, the directors who participate in the Board Meeting by videoconference or by using telecommunication means, under the conditions permitted or required by law and the regulations in force, are deemed present for calculating the quorum and the majority.

Minutes of Board Meetings shall be prepared, and copies or extracts thereof shall be issued and certified in accordance with the law.

**10.2** In accordance with the regulations in force, certain decisions of the Board of Directors may be taken by written consultation.

The written consultation is sent by the Chairman of the Board of Directors or, at his or her request, by the Secretary of the Board of Directors to each director by any means of communication, including electronic, enabling proof of sending to be established.

The author of the written consultation communicates to all the directors the agenda of the consultation, the text of the proposed deliberations, accompanied by the documents necessary for the vote, as well as the deadline for responding to the dispatch of said documents. This response time is assessed on a case-by-case basis by the author of the consultation depending on the decision to be made, the urgency or the reflection time required to express the vote.

In the absence of a response within the time limit, the director is considered absent for the calculation of the quorum.

Decisions may only be adopted if at least half of the directors have cast their vote, by any written means, including electronically, by a majority of the members participating in this consultation.

The decisions thus taken are the subject of minutes, kept under the same conditions as the other decisions of the Board of Directors. The minutes are submitted for approval at the next meeting of the Board of Directors. The Secretary of the Board will record the status of the directors' votes in the body of the minutes at the end of each of the proposed deliberations.

#### Article 11 - Powers of the Board of Directors

11.1 The Board of Directors determines the orientations of the Company's activity and sees to the implementation thereof, in accordance with its corporate interest, taking into account the environmental and social issues associated with its activity. Within the limits of the corporate purpose and the powers expressly granted by law or these bylaws to General Shareholders' Meetings, the Board concerns itself with any matter relating to good business practice and governs the business of the Company through its deliberations. The Board of Directors performs the controls and checks it deems appropriate.

The Chairman or the Chief Executive Officer is required to provide each director with all the documents and information necessary for the performance of their duties.

On the proposal of its Chairman, the Board of Directors may decide to create Committees within the Board responsible for reviewing issues which the Board itself or its Chairman submits to them for their examination and opinion. It determines the structure and powers of these Committees, which conduct their activities under its responsibility.

- **11.2** In addition to the operations referred to by law and the regulations in force, the Internal Rules of the Board of Directors will determine the decisions which will be subject to the prior approval of the Board of Directors.
- **11.3** The Board of Directors is qualified to decide or authorize the issuing of bonds and all other financial instruments representing debt securities.

The Board of Directors may delegate to any person of its choosing the necessary powers to complete, within a period of one year, the issue of such financial instruments and to draw up the procedures.

The designated persons report to the Board of Directors under the conditions determined by the latter.

#### Article 12 - Compensation of Board Members

The General Shareholders' Meeting may grant the directors a fixed annual sum as compensation for their activities. The Board of Directors distributes this amount freely among its members.

The Board may also allocate special compensation to the directors in the cases and conditions provided by law.

#### Section II: Senior Management

#### Article 13 - Senior Management procedures

The Company's Senior Management is the responsibility of either the Chairman of the Board of Directors, or that of another individual appointed by the Board of Directors bearing the title of Chief Executive Officer.

The choice between these two methods of Senior Management is made by the Board of Directors under the conditions of quorum and majority referred to in Article 10.

The shareholders and third parties are informed of this choice under the conditions defined by the legal and regulatory provisions in force.

When the Company's Senior Management is handled by the Chairman of the Board of Directors, the following provisions concerning the Chief Executive Officer will apply to the Chairman of the Board of Directors who will take on the title of Chairman and Chief Executive Officer.

#### Article 14 - Chief Executive Officer

The Board of Directors may appoint a Chief Executive Officer from among the directors or outside their ranks.

The Chief Executive Officer is vested with the broadest powers to act in all circumstances on the Company's behalf. He or she exercises those powers within the limits of the corporate purpose and subject to the powers expressly reserved for General Shareholders' Meetings and the Board of Directors by law and to the provisions and restrictions stipulated by the Internal Rules. He or she represents the Company in its relations with third parties.

The Board of Directors determines the compensation and term in office of the Chief Executive Officer, which shall not exceed that of his or her term as director when he or she is a Board Member.

The Chief Executive Officer may be dismissed by the Board of Directors at any time.

The Board of Directors may limit the powers of the Chief Executive Officer. However, the limitation of these powers is not binding to third parties.

The Chief Executive Officer may delegate a portion of his/her powers to any corporate officer of his/her choosing, with or without the option of substituting one for another.

#### Article 15 - Deputy Chief Executive Officers

On the proposal of the Chief Executive Officer, the Board of Directors may appoint one to five natural persons selected from among the directors or outside their ranks, in charge of assisting the Chief Executive Officer, with the title of Deputy Chief Executive Officer.

In conjunction with the Chief Executive Officer, the Board of Directors determines the scope and duration of the powers conferred upon the Deputy Chief Executive Officers. They have the same powers with respect to third parties as the Chief Executive Officer.

When a Deputy Chief Executive Officer is a director, his/her term in office shall not exceed his/her term on the Board.

Deputy Chief Executive Officers may be dismissed at any time by the Board of Directors on the proposal of the Chief Executive Officer.

The compensation of the Deputy Chief Executive Officer(s) is determined by the Board of Directors.

#### Article 16 - Liability of corporate officers

Corporate officers are liable vis-à-vis the Company or third parties, either for breaches of the legal or regulatory provisions governing joint stock companies, or for breaches of these bylaws, or for misconduct in their management, under the conditions and subject to the penalties stipulated by the laws in force.

#### Section III: Control

#### Article 17 – Non-voting members

The Ordinary General Shareholders' Meeting may appoint one or more non-voting members.

Non-voting members are appointed for a term of four (4) years. A non-voting member's duties end at the end of the Ordinary General Shareholders' Meeting convened to approve the financial statements for the past fiscal year, held in the year during which his/her term expires. Non-voting members may be re-elected and may be dismissed by the General Shareholders' Meeting.

Non-voting members receive the same information as the directors, and are convened to all meetings of the Board of Directors. They sit on the Board of Directors in an advisory capacity.

They may be appointed temporarily by the Board of Directors subject to the ratification by the next General Shareholders' Meeting.

They may receive compensation, the amount of which is determined by the Board of Directors.

#### Article 18 - Statutory Auditors

One or more Principal Statutory Auditors and, if applicable, one or more Deputy Statutory Auditors, are appointed by the Ordinary General Shareholders' Meeting in accordance with the law. They are vested with the duties and powers conferred upon them by the laws in force.

#### Chapter IV: General Shareholders' Meetings

#### Common provisions

#### Article 19 – General Shareholders' Meetings

Shareholders' decisions are taken at Ordinary or Extraordinary General Shareholders' Meetings.

#### Article 20 - Notices

Meetings are convened by the Board of Directors or, failing this, under the conditions set by the regulations in force.

#### Article 21 – Admission to General Shareholders' Meetings – Powers

General Shareholders' Meetings include all the shareholders whose securities have no outstanding payments due.

The right to participate in General Shareholders' Meetings is subject to registration of the shares in the registered share accounts held by the Company or in a shared electronic registration system on the second business day preceding the meeting at midnight, Paris time (D-2).

Shareholders may always be represented at General Shareholders' Meetings by another shareholder, by their spouse or by the partner with whom they have entered into a civil solidarity pact, under the conditions set by law and regulatory provisions.

Shareholders may vote by post or by proxy in accordance with the legal and regulatory provisions in force.

The Board of Directors may organize, under the conditions provided for by the law and the regulations in force, the participation and the vote of the shareholders in the meetings by videoconference or by means of telecommunication allowing their identification. If the Board of Directors decides to exercise this option for a given meeting, this decision shall be mentioned in the notice of meeting. Shareholders participating in meetings by videoconference or by any of the other means of telecommunication referred to above, depending on the choice of the Board of Directors, are deemed to be present for the calculation of the quorum and majority.

The proxy or vote cast before the meeting by any telecommunications means identifying the shareholder, as well as the receipt that is issued for it, will be considered irrevocable written documents that are enforceable in all cases, with the stipulation that in the event of the disposal of shares before the second business day preceding the meeting at midnight, Paris time, the Company will, as a result, invalidate or change, depending on the case, the proxy or vote cast before that date and time.

#### Article 22 - Agenda

The agenda is drafted by the author of the notice of meeting.

One or more shareholders, representing at least the required portion of the share capital and acting on the conditions and within the deadlines determined by law, are entitled to request, by registered mail with acknowledgment of receipt, or by email, the entry of draft resolutions onto the meeting's agenda.

#### Article 23 – Conduct of General Shareholders' Meetings

General Shareholders' Meetings are chaired by the Chairman of the Board of Directors, or in the event of his absence, by one of Vice-Chairpersons, or by a director appointed by the General Shareholders' Meeting.

Scrutineers' duties are performed by the two attending shareholders holding the highest number of shares who accept this position.

A register of attendance is kept in accordance with the regulations in force. General Shareholders' Meetings vote on the quorum and majority conditions stipulated by law.

#### Article 24 – Voting rights

The voting rights attached to shares are proportional to the percentage of capital they represent and each share gives the right to one vote.

#### Article 25 - Minutes

Decisions of the General Shareholders' Meeting are recorded in minutes entered into a special register and signed by the officers of the meeting.

Minutes are drafted and copies or extracts of proceedings are issued and certified in accordance with the regulations in force.

Following the Company's dissolution and during its liquidation, these copies or extracts are certified by one or more of the liquidators.

#### Article 26 - Right to information

All shareholders are entitled to receive, under the conditions and on the dates stipulated by law, the documents necessary to enable them to make an informed decision on the Company's management and control.

The nature of the documents and the terms and conditions for their dispatch or availability are determined by law and regulations.

#### Ordinary General Shareholders' Meetings

#### Article 27 - Date of the meeting

Shareholders are convened annually to an Ordinary General Shareholders' Meeting by the Board of Directors, prior to the end of the fifth month following the close of the fiscal year, on the date, at the time and at the location stated in the notice of the meeting.

#### Article 28 - Prerogatives

The Ordinary General Shareholders' Meeting, which must be held annually, hears the management report drafted by the Board of Directors and presented by its Chairman, as well as the report by the Statutory Auditors and any other reports stipulated in the regulations.

It discusses, approves, rejects or adjusts the financial statements and determines the profit to be distributed.

It appoints the directors, the non-voting members and the Statutory  $\ensuremath{\mathsf{Auditors}}$  .

It votes on all proposals entered onto the agenda.

#### Extraordinary General Shareholders' Meetings

#### Article 29 - Prerogatives

The Extraordinary General Shareholders' Meeting may be convened at any time either by the Board of Directors or pursuant to any legal provision. It may amend any of the provisions of these bylaws. In particular, it can increase or reduce the share capital, extend the Company's duration or decide its early dissolution. However, it cannot change the Company's nationality or increase the shareholders' commitments.

#### Chapter V: Fiscal year – Parent company financial statements – Appropriation and distribution of earnings

#### Article 30 - Fiscal year

The Company's fiscal year begins on January 1 and ends on December 31.

### Article 31 - Inventory - Annual financial statements

Furthermore, at the end of each fiscal year, an inventory is drafted of the Company's various assets and liabilities and accounting documents imposed by both the laws governing companies and by banking regulations.

All these documents are placed at the disposal of the Statutory Auditors according to legal and regulatory provisions.

#### Article 32 – Earnings for the fiscal year – Dividends

From the earnings of each fiscal year, minus any losses carried forward as the case may be, at least 5% is levied to create the legal reserve. This levy ceases to be mandatory when said reserve reaches a sum equal to one-tenth of the share capital. It must be resumed when this reserve falls below one-tenth.

The balance of the earnings constitutes, along with any retained earnings, the distributable profit of which the Ordinary General Shareholders' Meeting disposes freely in the framework of the laws in force, and which it can carry forward, or place on reserve, or distribute partially or entirely, on the proposal of the Board of Directors. The Ordinary General Shareholders' Meeting may also decide to distribute sums levied from retained earnings or from the reserves at its disposal; in such case, the decision expressly references the reserve items from which the levies are made.

The Ordinary General Shareholders' Meeting may offer an option to the shareholders, for all or a part of the dividend distributed, between payment of the dividend in cash or in shares. In this second option, payment will take place through the allocation of Company shares in accordance with the applicable legal and regulatory provisions.

Under the legal conditions in force, the Board of Directors may decide to pay interim dividends in cash or in shares.

The General Shareholders' Meeting - or the Board of Directors in the case of an interim dividend - may decide that all or part of the distribution of the dividend, interim dividends, reserves, premiums or retained earnings, will be carried out by delivery of assets in kind, including financial securities. In all cases, the General Shareholders' Meeting may decide that rights forming fractional shares shall not be negotiable or transferable. In particular, it may be decided that, when the share of the distribution to which the shareholder is entitled does not correspond to a whole number of the unit of measurement used for the distribution, the shareholder will receive the whole number of the immediately-lower unit of measurement supplemented either by a cash payment or a right to a fraction of the unit of measurement transferable under the conditions provided for by the General Shareholders' Meeting - or the Board of Directors in the event of an interim dividend.

The annual dividends are paid at the dates established by the Board of Directors within a period of nine months following the close of the fiscal year.

#### Chapter VI: Dissolution - Liquidation

## Article 33 – Shareholders' equity below one-half of the share capital

If, due to losses recognized in the accounting documents, the Company's shareholders' equity falls below one-half of the share capital, the Board of Directors is required, within four months following the approval of the financial statements having revealed these losses, to convene the Extraordinary General Shareholders' Meeting in order to decide whether it is fitting to dissolve the Company early.

Should the Board of Directors fail to convene the General Shareholders' Meeting, the Statutory Auditors may do so.

#### Article 34 - Dissolution - Liquidation

At the Company's expiry, or in the event of early dissolution, the General Shareholders' Meeting determines the liquidation method, on the proposal of the Board of Directors and subject to the legal requirements in force, and appoints one or more liquidators whose powers it determines.

#### **Chapter VII: Disputes**

#### Article 35 - Disputes

Any dispute arising among the shareholders concerning the performance of these bylaws shall be submitted to the courts having jurisdiction where the Company has its registered office.

# 8.3 Distribution and change in share capital and voting rights

#### 8.3.1 Distribution of share capital as of December 31, 2022

#### 8.3.1.1 Share ownership table

As of December 31, 2022, Natixis' main shareholders are as follows:

	% capital	% uoting rights
BPCE	99.83%	99.90%*
Employee shareholding**	0.10%	0.10%
Treasury shares	0.07%	0.00%
Free float	0.00%	0.00%

\* The percentage of voting rights takes Natixis' treasury shares into account.

Employee shareholding includes shares held by the beneficiaries (employees, executive corporate officers and former employees of the Company) under certain free share allocation plans that are subject to lock-up obligations or a fiscal holding period (as defined in Natixis' response document filed with the AMF on April 15, 2021) at the closing date of the Offer. These locked-up shares were the subject of put and call options under liquidity agreements between the beneficiaries of the free share allocation plans and BPCE. Locked-up shares held by Laurent Mignon (Chairman of the Board of Directors until December 2, 2022) and for which a liquidity agreement has been concluded with BPCE, are also recorded in the "Employee shareholding" section.

#### 8.3.1.2 Treasury shares held by Natixis

Given the squeeze-out on July 21, 2021 carried out by BPCE on the Natixis shares not held by BPCE and the delisting of Natixis shares from the regulated market of Euronext Paris on the same day, the Natixis share buyback program ended. In this respect, the liquidity contract with Oddo BHF was terminated on July 9, 2021, prior to the squeeze-out.

As the allocation of treasury shares to liquidity agreement has now lost its purpose, the Board of Directors proposed, at its meeting of August 3, 2021, to reallocate these shares to a new objective: the coverage of free share plans granted to employees and executive directors whose rights are currently vesting. This new objective is in line with the objectives approved by the Natixis General Shareholders' Meeting of May 28, 2021 and in the framework of the regulations applicable to the share buyback program in unlisted companies. The Board's decision to reallocate treasury shares was ratified by the Combined General Shareholders' Meeting of March 22, 2022.

At December 31, 2022, Natixis held 2,461,581 of its own shares, or 0.07% of its share capital. In accordance with the regulations in force, these shares have no dividend rights or voting rights.

During the 2022 fiscal year, Natixis did not carry out any treasury share buyback transactions.

With regard to the buyback program implemented during the 2021 fiscal year and now inapplicable, (i) the description of the said program is set out in section 8.3.9 of the 2021 universal registration document.

#### 8.3.1.3 Employee shareholding

As of December 31, 2022, the percentage of share capital held by employees was 0.10%.

Employee shareholding includes shares held by the beneficiaries (employees, executive corporate officers and former employees of the Company) under certain free share allocation plans that are subject to lock-up obligations or a fiscal holding period (as defined in Natixis' response document filed with the AMF on April 15, 2021) at the closing date of the simplified public exchange offer initiated by BPCE on February 9, 2021 on Natixis securities. These shares were covered by liquidity agreements concluded between the beneficiaries and BPCE, in order to guarantee the liquidity of the free shares, in the interests of shareholders.

As such, BPCE has granted each beneficiary a firm and irrevocable promise to purchase followed by a firm and irrevocable promise to sell by the concerned beneficiary for all free shares in the process of vesting or not available under the conditions provided for by the liquidity agreement (as detailed in Natixis' response document filed with the AMF on April 15, 2021).

BPCE will eventually become the owner of the concerned free shares as of their respective availability date.

#### 8.3.1.4 Share ownership by members of management and supervisory bodies

The holding of Natixis shares by directors and corporate officers, whether natural persons or legal entities, is not material.

#### 8.3.2 Distribution of share capital as of February 28, 2023

According to the Prospectus Regulation, as of February 28, 2023, Natixis' main shareholders were as follows:

	% capital	% uoting rights
BPCE	99.84%	99.91%*
Employee shareholding**	0.09%	0.09%
Treasury shares	0,07%	0.00%
Free float	0.00%	0.00%

\* The percentage of voting rights takes Natixis' treasury shares into account.

\*\* Employee shareholding includes shares held by the beneficiaries (employees, executive corporate officers and former employees of the Company) under certain free share allocation plans that are subject to lock-up obligations or a fiscal holding period (as defined in Natixis' response document filed with the AMF on April 15, 2021) at the closing date of the Offer. These locked-up shares were the subject of put and call options under liquidity agreements between the beneficiaries of the free share allocation plans and BPCE. Locked-up shares held by Laurent Mignon (Chairman of the Board of Directors until December 2, 2022) and for which a liquidity agreement has been concluded with BPCE, are also recorded in the "Employee shareholding" section.

#### 8.3.3 Share capital as of March 1, 2023

The share capital amounts to €5,894,485,553.60 as of March 1, 2023, divided into 3,684,053,471 fully paid-up shares of €1.60 each.

#### 8.3.4 Changes in the shareholder base over the past three years

The table below shows changes in the Company's share capital over the last three fiscal years.

	3	1/12/2022		З	1/12/2021		3.	1/12/2020	
	Number of shares	% capital	% voting rights	Number of shares	% capital	% voting rights	Number of shares	% capital	% voting rights
BPCE	3,677,965,192	99.83%	99.90%	3,150,897,741	99.78%	99.86%	2,227,221,174	70.57%	70.66%
Employee shareholding	3,626,698	0.10%	0.10%	4,599,009	0.14%	0.14%	97,166,403	3.08%	3.08%
Treasury shares	2,461,581	0.07%	0.00%	2,461,581	0.08%	0.08%	4,014,663	0.13%	0.00%
Free float	0	0.00%	0.00%	0	0.00%	0.00%	827,549,262	26.22%	26.26%

# 8.3.5 Changes in Natixis' share capital over the last five fiscal years

The table below shows changes in the Company's share capital over the last five fiscal years.

	Number of shares at the start of the fiscal year	Number of shares created during the fiscal year	Number of shares at the end of the fiscal year	Share capital (in euros)
2018	3,137,360,238	12,928,354	3,150,288,592	5,040,461,747.20
2019	3,150,288,592	2,789,890	3,153,078,482	5,044,925,571.20
2020	3,153,078,482	2,873,020	3,155,951,502	5,049,522,403.20
2021	3,155,951,502	2,006,829	3,157,958,331	5,052,733,329.60
2022	3,157,958,331	526,095,140	3,684,053,471	5,894,485,553.60



The table below gives details on the value of share premiums for each corporate action.

Fiscal year	Heading	Number of shares	Share capital (in euros)	Share premium on capital increases (in euros)
2013	As of January 1	3,086,214,794	4,937,943,670.40	
	Free share allocations	5,640,766	9,025,226	
	Shares issued in respect of the capital increase reserved for employees	8,439,630	13,503,408	10,127,556
	As of December 31	3,100,295,190	4,960,472,304.00	
2014	As of January 1	3,100,295,190	4,960,472,304.00	
	Free share allocations	6,261,106	10,017,769.60	
	Shares issued in respect of the capital increase reserved for employees	9,951,325	15,922,120	24,291,184.33
	As of December 31	3,116,507,621	4,986,412,193.60	
2015	As of January 1	3,116,507,621	4,986,412,193.60	
	Free share allocations	3,114,520	4,983,232	
	Shares issued in respect of the capital increase reserved for employees	8,505,624	13,608,998.40	31,428,280.68
	As of December 31	3,128,127,765	5,005,004,424	
2016	As of January 1	3,128,127,765	5,005,004,424	
	Free share allocations	957,368	1,531,788.80	
	Shares issued in respect of the capital increase reserved for employees	7,989,447	12,783,115.20	13,390,313.18
	As of December 31	3,137,074,580	5,019,319,328	
2017	As of January 1	3,137,074,580	5,019,319,328	
	Free share allocations	285,658	457,052.80	
	As of December 31	3,137,360,238	5,019,776,380.80	
2018	As of January 1	3,137,360,238	5,019,776,380.80	
	Free share allocations	945,549	1,512,878.40	
	Shares issued in respect of the capital increase reserved for employees	11,982,805	19,172,488	40,765,502.61
	As of December 31	3,150,288,592	5,040,461,747.20	
2019	As of January 1	3,150,288,592	5,040,461,747.20	
	Free share allocations	2,789,890	4,463,824	
	As of December 31	3,153,078,482	5,044,925,571.20	
2020	As of January 1	3,153,078,482	5,044,925,571.20	
	Free share allocations	2,873,020	4,596,832	
	As of December 31	3,155,951,502	5,049,522,403.20	
2021	As of January 1	3,155,951,502	5,049,522,403.20	
	Free share allocations	2,006,829	3,210,926.40	
	As of December 31	3,157,958,331	5,052,733,329.60	
2022	As of January 1	3,157,958,331	5,052,733,329.60	
	Free share allocations	2,743,346	4,389,353.60	
	Shares issued in respect of the capital increase reserved for employees	523,351,794	837,362,870.40	
	As of December 31	3,684,053,471	5,894,485,553.60	

# 8.3.6 Other information concerning Natixis' share capital and securities

#### Form and transfer of shares (Chapter II, Article 4 of the bylaws)

The shares of the Company are in registered form.

They are registered in share accounts and are transferred according to the terms provided for by law and regulations.

# Securities not conferring rights to the share capital

On November 25, 1985, Banque Française du Commerce Extérieur, Natixis' predecessor, issued 140,000 non-voting shares with a par value of FRF 5,000 (€762.25). The coupon is payable annually on November 25. Redemptions are at the initiative of the borrower.

As of December 31, 2022, 46,438 non-voting shares were outstanding.

#### Stock subscription option

No stock options were granted by the Company in fiscal years 2009 to 2022.

#### Natural or legal persons exercising or potentially exercising control over Natixis

As the main shareholder of Natixis, BPCE assumes the responsibilities provided for by banking regulations.

The application of the Afep-Medef corporate governance code rules and the rules set out for members of the Board of Directors prevent the risk of abusive exercise of control.

#### Other information on the capital

In fiscal year 2022, Natixis did not pledge any of its shares.

### 8.3.7 Potential authorized capital

# Current delegations and financial authorizations and use by the Board of Directors

As of the date of this document, the Board of Directors of the Company has the following delegations and financial authorizations granted to it by the General Shareholders' Meeting.

Date of GM	Resolution No.	Purpose of authorization	Amount authorized	Duration	Date used	Amount used
28/05/2021	20	To reduce share capital by canceling treasury shares	10% of the share capital	26 months	None	None
28/05/2021	24	To issue shares and/or securities that give access to the capital of the Company or entitling holders to the allotment of debt securities as remuneration for contributions in kind involving capital stock or securities that give access to capital, with cancelation of preferential subscription rights	10% of the share capital <sup>(a)</sup>	26 months	None	None
28/05/2021	26	To increase the number of securities to be issued in the event of capital increases with or with cancelation of preferential subscription rights	15% of the initial issue <sup>(b)</sup>	26 months	None	None
22/03/2022	13	To increase the share capital by issuing shares and/or securities that give access to the capital of the Company or entitle holders to the allotment of debt securities, with preferential subscription rights maintained	€1bn <sup>(c)</sup>	26 months	None	None
22/03/2022	14	To increase the share capital by issuing shares with cancelation of preferential subscription rights	€500m <sup>(c) (d)</sup>	18 months	None	None
22/03/2022	16	To increase the share capital through the capitalization of reserves, retained earnings, share premiums or other items	€1bn <sup>(c) (d)</sup>	26 months	None	None

(a) Amount deducted from the overall ceiling set in resolution No. 21 of the General Shareholders' Meeting of May 28, 2021 (€1.5 billion) and the ceiling decided in resolution No. 22 of said General Shareholders' Meeting (€500 million).

(b) Amount deducted from the ceiling set in resolution No. 21 of the General Shareholders' Meeting of May 28, 2021 (€1.5 billion). For each issue, ceiling equal to the limit provided for under regulations in force on the issue date (currently, 15% of the initial issue).

(c) Maximum nominal amount

(d) Amount deducted from the overall ceiling set in resolution No. 13 of the General Shareholders' Meeting of March 22, 2022 (€1 billion).

#### Special report on transactions carried out in under the provisions of Articles L.225-197-1 to L.225-197-3 of the French Commercial Code during the fiscal year 2022

In accordance with the provisions of Article L.225-197-4 of the French Commercial Code, the transactions carried out pursuant to Articles L.225-197-1 to L.225-197-3 on free shares for employees and corporate officers of the Company are described in this report.

No free shares were allocated in 2022.

The items below are provided for additional information.

#### Free shares in vesting period

The table below details the free shares granted during the vesting period in previous years.

Date of GM	24/05/2016 (20 <sup>th</sup> resolution)	24/05/2016 (20 <sup>th</sup> resolution)	28/05/2019 (25 <sup>th</sup> resolution)
Date of Board of Directors' meeting (grant date)	13/04/2018	12/04/2019	10/04/2020
Total number of shares granted <sup>(a)</sup>	3,389,678	2,600,406	3,598,382
Vesting date (definitive allocation) <sup>(b)</sup>	01/03/2020 <sup>(c)</sup> 01/03/2021 13/04/2021 13/04/2023	01/03/2021 <sup>(c)</sup> 01/03/2022	01/03/2022 <sup>(c)</sup> 01/03/2023

(a) Details of the shares allocated to executive corporate officers are provided in section 2.3.5 (AMF table No. 10).

(b) Subject to compliance with the presence and performance conditions defined in the plan regulations.

(c) Scheduling of the shares' vesting for beneficiaries.

#### Free shares in the holding period delivered during the fiscal year 2022

The information below details the free shares in the holding period following the definitive acquisition of the shares by the beneficiaries recorded during fiscal year 2022 by decision of the Chief Executive Officer.

Pursuant to the authorization granted by the Combined General Shareholders' Meeting of May 24, 2016 in its 20<sup>th</sup> resolution, the Board of Directors decided, at its April 12, 2019 meeting, to award a total of 2,600,406 bonus shares to certain employees of Natixis and its subsidiaries, and to the corporate officer of Natixis in respect of the 2019 Plan. The vesting period for the last tranche of this award expired on March 1, 2022. Pursuant to the authorization granted by the Combined General Shareholders' Meeting of May 28, 2019 in its 25<sup>th</sup> resolution, the Board of Directors decided at its April 10, 2020 meeting to award a total of 3,598,382 bonus shares to certain employees of Natixis in respect of the 2020 Plan. The vesting period for the first tranche of this award also expired on March 1, 2022.

As a result, **by decision of March 1, 2022**, the Chief Executive Officer, by virtue of the powers granted to him by the Board of Directors, acknowledged the share capital increase by capitalization of reserves in the amount of  $\notin 2,577,505.60$  via the issue of 1,610,941 new shares with a par value of  $\notin 1.60$  each in respect of the 2019 Plan, and in the amount of  $\notin 1,811,848.00$  via the issue of 1,132,405 new shares with a par value of  $\notin 1.60$  each in respect of the 2020 Plan, thereby increasing the Company's share capital from  $\notin 5,052,733,329.60$  to  $\notin 5,057,122,683.20$ .

#### 8.3.8 Shareholder voting rights

None of the Company's shareholders holds different voting rights.

In accordance with Article 24 of the Company's bylaws, the voting rights attached to shares are proportional to the percentage of capital they represent and each share gives the right to one vote.

#### 8.3.9 Dividend distribution policy

In 2021, the European Central Bank lifted the restrictions it had placed on the distribution of dividends.

With the exception of fiscal years 2019 and 2020, the Company has, in recent years, distributed a dividend representing more than 50% of net income Group share.

For fiscal year 2020, given the limitations imposed by the supervisor, in this case compliance with the limit of 20 basis points of the CET 1 ratio as at December 31, 2020, the Board of Directors proposed to the General Shareholders' Meeting of May 28, 2021 the distribution of a dividend of six cents per share, representing the amount of €189,329,805 for fiscal year 2020.

The General Shareholders' Meeting of May 24, 2022 approved the distribution of a dividend of 25 cents per share representing an amount of  $\notin$  920,397,972.00 for the 2021 fiscal year.

For the fiscal year 2022, considering the financial situation and outlook of Natixis and subject to:

- i. the existence of a distributable profit at the closing date of the 2022 financial statements;
- ii. Natixis' compliance with its regulatory ratios, taking this distribution into account; and
- iii. obtaining the prior approval of the supervisor and the absence of a subsequent recommendation by which the regulator would ask banks not to pay any dividends,

the Board of Directors proposes to the General Shareholders' Meeting of May 23, 2023 the distribution of a dividend of 12 cents per share, representing a maximum amount of  $\notin$ 442,086,416.52 for fiscal year 2022, assuming that there were no treasury shares at that date, and without taking into account, where applicable, shares to be created subsequently.

In respect of previous years (2017 to 2021), Natixis has distributed the following dividends:

(in euros)	For the 2021 fiscal year	For the 2020 fiscal year	For the 2019 fiscal year*	For the 2018 fiscal year	For the 2017 fiscal year
Net dividend per share	0.25	0.06	N/A	0.78	0.37
Pay-out ratio	61%	N/A	N/A	64%	74%

\* Given the COVID-19 pandemic, and in line with the ECB recommendations of March 27, 2020, the Company did not distribute dividends in 2019.

# 8.4 Statutory Auditors' special report on related-party agreements

General Shareholders' Meeting called to approve the financial statements for the fiscal year ended December 31, 2022

To the General Shareholders' Meeting NATIXIS S.A.

7, promenade Germaine Sablon

75013 PARIS

In our capacity as your Company's Statutory Auditors, we hereby submit our report on related-party agreements.

We are required to inform you, on the basis of the information provided to us, of the key features, terms and conditions as well as the reasons justifying the relevance for the Company of the contractual agreements that have been indicated to us or that we may have identified in the performance of our assignment. It is not our role to comment whether they are beneficial, or to ascertain the existence of any other agreements. It is your responsibility, in accordance with Article R.225-31 of the French Commercial Code (Code de commerce), to assess the benefits resulting from these agreements prior to their approval. In addition, we are required to inform you, in accordance with Article R.225-31 of the French Commercial Code, of the execution during the past fiscal year of the agreements already approved by the General Shareholders' Meeting.

We performed the procedures we considered necessary to comply with the professional code of the Compagnie Nationale des Commissaires aux Comptes (France's National Association of Statutory Auditors) relating to this assignment. Our work consisted in verifying that the information provided to us is consistent with the underlying documents from which it was extracted.

# Agreements submitted for the approval of the General Shareholders' Meeting

## Agreements authorized and entered into during the past fiscal year

We hereby inform you that we have not been advised of any agreements authorized and entered into during the past fiscal year that should be submitted to the approval of the General Shareholders' Meeting pursuant to the provisions of Article L.225-38 of the French Commercial Code.

#### Agreements not previously authorized

Pursuant to Articles L.225-42 and L.823-12 of the French Commercial Code, we inform you that the following agreements have not been subject to prior authorization by your Board of Directors.

It is our responsibility to inform you of the circumstances under which the authorization procedure was not followed.

#### 1. Tax consolidation agreement between BPCE and Natixis

On December 13, 2022, a tax consolidation agreement was signed between BPCE (as the parent company of the consolidated group) and Natixis (as a subsidiary member of the consolidated group).

This agreement was entered into following the acquisition of more than 95% of the capital of Natixis by BPCE in fiscal year 2021. As a result of this takeover, the tax consolidation group of which Natixis S.A. was until then the integral parent company will cease to exist as of December 31, 2021.

Correspondingly, Natixis and the subsidiaries of its former tax group have given their agreement to join, as of January 1, 2022, the tax consolidation group of which BPCE is the parent company.

As the head of the tax consolidation group, BPCE is the only company liable to pay corporate income tax to the French Treasury, calculated on the basis of the taxable income of the tax consolidation group as a whole. In this respect, it is entitled, under certain conditions, to use the tax losses carried forward to December 31, 2021 by the former Natixis tax consolidation group, in accordance with the legal mechanism known as the extended base.

The agreement signed on December 13, 2022 by Natixis and BPCE thus determines the contribution of Natixis to BPCE's income tax. It provides that Natixis will pay the tax that it would have paid to the French Treasury as the parent company of the tax group that it could have formed with its subsidiaries in the absence of BPCE's acquisition of more than 95% control, taking into account the profits of new tax consolidated companies, if any.

This broader basis is contractually reinforced between BPCE and Natixis, since the agreement provides for the possibility for Natixis to apply this loss carryforward to a basis that also includes the taxable profits of subsidiaries that will become members of the BPCE tax group and the Natixis S.A. tax subgroup as from January 1, 2022.

This agreement could lead Natixis to offset more tax losses against BPCE than BPCE itself will be able to offset against the total income used to calculate the tax due to the French Treasury, thereby allowing Natixis to benefit from a tax saving that BPCE will not yet have realized, for a potential amount of &85 million (&330 million of losses x 25.82% - estimate based on the ten-year tax business plan).

This agreement will be submitted for approval to the General Shareholders' Meeting of May 23, 2023.

Corporate officers concerned on the day of the transaction: Nicolas Namias (Chairman of the Board of Directors of Natixis and Chairman of the BPCE Management Board), Catherine Halberstadt (permanent BPCE representative on the Board of Natixis and member of the BPCE Senior Management Committee), and Stéphanie Paix (Chief Executive Officer of Natixis and member of the BPCE Senior Management Committee).

This agreement had no financial impact in 2022.

This agreement was not subject to prior approval by the Natixis Board of Directors due to the late timing of its signature. This agreement should have been signed before the end of the fiscal year in order to benefit from the provisions of the French Tax Code relating to the inclusion of the companies concerned within the BPCE tax consolidation scope on December 31, 2022.

## Agreements already approved by the General Shareholders' Meeting

# Agreements approved in previous fiscal years that were still being executed in the past fiscal year

In accordance with Article R.225-30 of the French Commercial Code, we were notified that the following agreements, already approved by the General Shareholders' Meeting in previous fiscal years, were still being executed in the past fiscal year.

#### 1. Re-invoicing agreement relating to the Real Estate Master Plan ("Schéma Directeur Immobilier") between Natixis, BPCE and Natixis Immo Exploitation

On December 13, 2021, the Board of Directors authorized the conclusion of a rebilling agreement relating to the Real Estate Master Plan between Natixis, BPCE and Natixis Immo Exploitation (the other Group companies intended to adhere to this agreement by means of amendment). This agreement aims to streamline the real estate sites of the BPCE community and Natixis in the Paris region and includes a project to transform working methods.

It is specified that it is in the interest of Natixis to join the joint transformation and management program for Groupe BPCE's real estate sites.

This agreement was approved by the March 22, 2022 General Shareholders' Meeting.

Corporate officers concerned on the day of the transaction: Laurent Mignon (Chairman of the Board of Directors of Natixis and Chairman of the BPCE Management Board), Catherine Halberstadt (permanent BPCE representative on the Board of Natixis and member of the BPCE Senior Management Committee), and Nicolas Namias (Chief Executive Officer of Natixis and member of the BPCE Management Board).

This agreement resulted in the recognition of expenses in the amount of  ${\tt {f15,521,604}}$  in 2022.

#### 2. Negotiation protocol relating to the transfer of the Insurance and Payments activities by Natixis to BPCE

On September 22, 2021, the Board of Directors approved the principle, terms and conditions of the project relating to the transfer of the Insurance and Payments business lines from Natixis to BPCE and authorized the conclusion by Natixis of the related negotiation protocol.

The agreement provided that this transfer would take the form of a contribution by Natixis of the entities of the Insurance and Payments divisions respectively to a Holding Assurances and a Holding Paiements wholly owned by BPCE. In consideration for these contributions, Natixis would receive new shares issued by Holding Assurances and Holding Paiements. The transaction would then be followed by the distribution of shares in Holding Assurances and Holding Paiements who are still beneficiaries of free shares during the lock-up or retention period), a General Shareholders' Meeting of Natixis must be convened to approve this distribution in kind. BPCE would then buy back the shares of Holding Assurances and Holding Paiements received by the beneficiaries of free shares, in accordance with the provisions of the liquidity contracts entered into as part of the tender offer.

The said agreement indicated that following the valuation work carried out on the Insurance and Payments scopes, reflecting the profitability of the scopes on a standalone and autonomous basis, the valuations used would be as follows (valuation with the dividend attached for 2021):  $\{2.7 \text{ billion for the Insurance business and } \{950 \text{ million for the Payments business. These valuations are supported and controlled by the multi-criteria valuation analyses carried out, and in particular by the valuations by discounting future free cash flows (DCF or DDM) deemed most relevant in the context of internal transfer of business.$ 

In addition, the agreement provided for the automatic transfer of employees located within Natixis whose functions are dedicated to the Insurance and Payments business to the benefit of Holding Assurances and Holding Paiements respectively. It also provided for the information and consultation of employee representative bodies, then, at the end of this procedure, the signing of the final documentation (notably contribution agreements, TSAs and/or service level agreements (SLAs), exit agreements).

It should be noted that the transaction was justified in the interests of Natixis and Groupe BPCE, particularly in view of the strategic plan approved by Natixis on July 7, 2021 and the fairness of the valuation of the "Insurance" and "Payments" business lines, it being specified that the proposed project completed the movement initiated by the successful creation of the SEF division within Groupe BPCE, the Insurance and the Payments business lines are now directly attached to BPCE, better able to ensure their future development in conjunction with its primary clients, which would allow the Company to refocus on its traditional core business lines by dedicating the necessary resources to them.

This negotiation agreement was approved by the March 22, 2022 General Shareholders' Meeting.

Corporate officers concerned on the day of the transaction: Laurent Mignon (Chairman of the Board of Directors of Natixis and Chairman of the BPCE Management Board), Catherine Halberstadt (permanent BPCE representative), Sylvie Garcelon, Dominique Garnier, Philippe Hourdain, Catherine Leblanc, Daniel de Beaurepaire, Dominique Duband, and Christophe Pinault.

This agreement resulted in the recognition of legal advisory expenses for an amount of  ${\small \ensuremath{\in}} 78,000$  in 2022.

#### Partnership agreement between Natixis Investment Managers, Ostrum Asset Management, Topco, La Banque Postale Asset Management, in the presence of Natixis, BPCE and La Banque Postale.

On June 23, 2020, the Board of Directors authorized the signature of a partnership agreement between Natixis Investment Managers, Ostrum Asset Management, Topco, La Banque Postale Asset Management (LBPAM), in the presence of Natixis, BPCE and La Banque Postale (LBP). The purpose of this agreement is to formalize a partnership aimed at creating a leading European player in asset management by combining, within Ostrum Asset Management, the activities and expertise of euro rate and credit management, as well as the insurance management of Ostrum Asset Management and La Banque Postale Asset Management. The agreement aims to combine, within Ostrum Asset Management, the core euro rate management activities and expertise, as well as the insurance management of Ostrum Asset Management, the core euro rate management activities and expertise, as well as the insurance management of Ostrum Asset Management and LBPAM.

This partnership agreement was signed on June 28, 2020 for a completion date no later than October 31, 2020, and was approved by the General Shareholders' Meeting of May 28, 2021.

Corporate officers concerned on the day of the transaction: Laurent Mignon, Chairman of the BPCE Management Board and Chairman of the Board of Directors of Natixis, Catherine Halberstadt, Member of the BPCE Management Board and permanent representative of BPCE at Natixis, BPCE also being a director of Natixis Investment Managers and Ostrum Asset Management, Alain Condaminas, director of Natixis and director of Ostrum Asset Management, Christophe Pinault, director of Natixis and director of Natixis Investment Managers, François Riahi, Chief Executive Officer of Natixis and member of the BPCE Management Board.

This agreement had no financial impact in 2022.

#### 4. New partnership agreements entered into by CNP Assurances, BPCE, Natixis S.A. and BPCE Vie

At its meeting of December 19, 2019, the Board of Directors authorized the following partnership agreements between CNP Assurances, BPCE, Natixis S.A. and BPCE Vie:

- a) Agreement modifying the new partnership agreements entered into by CNP Assurances, BPCE, Natixis and BPCE Vie: this agreement modifies the Memorandum of Understanding reached in 2015 and several of the new partnerships enacted to implement it. This agreement, which entered into force on January 1, 2020, provides for the extension of the initial expiration date of the existing agreements until December 31, 2030 (currently December 31, 2022) with the possibility of renewing these agreements upon each expiration for successive three-year periods until 2052, and a change to the coinsurance breakdown for collective payment protection insurance, to be shared equally (50/50) between CNP Assurances and Groupe BPCE effective from January 1, 2020;
- b) Amendment to the Tranche 1 new business reinsurance treaty, entered into by BPCE Vie and CNP Assurances, in the presence of Natixis and pertaining to the quota share reinsurance of euro-denominated guarantees issued by BPCE Vie through BPCE Vie life insurance and accumulation contracts for retirement savings, distributed by entities within the Retirement Savings scope, except for the contracts identified in Article R.342-9 of the French Insurance Code (Code des assurances).

These agreements were approved by the May 20, 2020 General Shareholders' Meeting.

Corporate officers concerned on the day of the transaction: Laurent Mignon, Chairman of the BPCE Management Board and Chairman of the Board of Directors of Natixis; Catherine Halberstadt, a member of the BPCE Management Board and permanent representative of BPCE at Natixis; Bernard Dupouy, a member of the BPCE Supervisory Board and a member of the Board of Directors of Natixis; Thierry Cahn, Vice-Chairman of the BPCE Supervisory Board and a member of the Board of Directors of Natixis; and Françoise Lemalle, a member of the BPCE Supervisory Board and a member of the Board of Directors of Natixis.

This agreement had no financial impact in 2022.

5. Sale by Natixis of the Securities & Guarantees (CECG), Leasing (Natixis ease), Factoring (Natixis Factor), Consumer Financing (Natixis Financement) and Securities Services (EuroTitres Department) businesses of its Specialized Financial Services division to BPCE ("Project Smith")

On February 12, 2019, the Board of Directors approved the conditions of Project Smith and authorized the signature of the following agreements:

- a) the agreement relating to the sale by Natixis to BPCE of all shares held by Natixis in CECG, Natixis Lease, Natixis Factor and Natixis Financement (the "Disposal Agreement");
- b) the agreement relating to the sale by Natixis to BPCE of the EuroTitres goodwill (the "EuroTitres Agreement").

The signing of the Disposal Agreement and the EuroTitres Agreement, which indicates a sale price of €2.7 billion, is in the interests of the Company, given Project Smith's strategic benefit to Natixis and the fair price. Project Smith has enabled Natixis to improve its strategic growth capacity and achieve, ahead of schedule, its 2020 target CET1 ratio of 11%. It also provides the Company with more strategic flexibility so it can accelerate the implementation of its asset-light model while consolidating its distinctive, high added-value expertise, which is light on capital and low on cost of risk.

These agreements were approved by the May 28, 2019 General Shareholders' Meeting.

Corporate officers concerned on the day of the transaction: Laurent Mignon, Chairman of the BPCE Management Board and Chairman of the Board of Directors of Natixis; Catherine Halberstadt, a member of the BPCE Management Board and permanent representative of BPCE at Natixis; Bernard Dupouy, a member of the BPCE Supervisory Board and a member of the Board of Directors of Natixis; Thierry Cahn, a member of the BPCE Supervisory Board and a member of the Board of Directors of Natixis; and Françoise Lemalle, a member of the BPCE Supervisory Board and a member of the Board of Directors of Natixis.

Corporate officers interested to the transaction: Alain Condaminas, Chief Executive Officer of Banque Populaire Occitane and a member of the Board of Directors of Natixis; Christophe Pinault, Chairman of the Management Board of Caisse d'Epargne et de Prévoyance Bretagne Pays de Loire and a member of the Board of Directors of Natixis; Sylvie Garcelon, Chief Executive Officer of Casden Banque Populaire and a member of the Board of Directors of Natixis; Philippe Sueur, a member of the Steering & Supervisory Board of Caisse d'Epargne Île-de-France and a member of the Board of Directors of Natixis; and Nicole Etchegoïnberry, Chairwoman of the Management Board of Caisse d'Epargne Loire-Centre and a member of the Board of Directors of Natixis.

This agreement had no financial impact in 2022.

#### 6. Memorandum of Understanding and agreements relating to the new partnership agreements between the CNP group and Groupe BPCE

At its meeting of August 6, 2013, the Board of Directors gave François Pérol a mandate to set up an insurance division at Natixis, and to enter into negotiations with CNP Assurances in order for the life insurance business generated by the Group to be brought in-house at Natixis Assurances.

The negotiations conducted with CNP between October 2013 and July 2014 resulted in the determination of the fundamental principles for the future partnership between BPCE, Natixis, and CNP, which were authorized by the Board of Directors on July 31, 2014.

The discussions with CNP continued, and initially resulted in a master memorandum of agreement between CNP Assurances, BPCE, and Natixis, which was authorized by the Board of Directors on November 4, 2014, and then in a Memorandum of Understanding, as well as in various specific agreements referred to in that protocol ("the New Partnership Agreements"), which were authorized by the Board of Directors on February 18, 2015, and where the main provisions are as follows:

## 6.1 Memorandum of Understanding between CNP Assurances, BPCE and Natixis

The aim of this agreement is to:

- acknowledge the non-renewal of the Current Agreements;
- determine, organize, and manage the contractual package formed by the New Partnership Agreements, for which the Memorandum of Understanding is the umbrella agreement;
- determine the term of the New Partnership Agreements, namely seven years as from January 1, 2016. At the end of this seven-year period, BPCE will be able to either extend the new partnership agreements for a period of three years as from January 1, 2023, or to purchase CNP's insurance deposit inventory. BPCE will have the option of acquiring the existing portfolio as of December 31, 2020 and CNP the option, in 2020 and 2022, of notifying BPCE of its desire to initiate discussions with a view to such sale;
- determine and organize the operation of the Partnership Monitoring Committee (and of any potential sub-committees set up by the latter); and
- more broadly, organize and manage the relations between the Parties under the Renewed Partnership.

Corporate officers concerned on the day of the transaction: François Pérol, Chairman of the BPCE Management Board, Chairman of the Board of Directors of Natixis and a member of the Board of Directors of CNP Assurances; Laurent Mignon, Chief Executive Officer of Natixis and a member of the BPCE Management Board; Daniel Karyotis, a member of the BPCE Management Board and permanent BPCE representative at Natixis; Alain Condaminas, a member of the BPCE Supervisory Board and a member of the Board of Directors of Natixis; Catherine Halberstadt, a member of the BPCE Supervisory Board and a member of the Board of Directors of Natixis; Didier Patault, a member of the BPCE Supervisory Board and a member of the Board of Directors of Natixis; Thierry Cahn, a member of the BPCE Supervisory Board and a member of the Board of Directors of Natixis; and Pierre Valentin, a member of the BPCE Supervisory Board and a member of the Board of Directors of Natixis.

#### 6.2 Agreements entered into by CNP Assurances, BPCE, Natixis, and ABP Vie (a subsidiary of Natixis Assurances)

- Quota share reinsurance treaty entered into by CNP Assurances and ABP Vie in the presence of Natixis, with a view to ABP Vie, a Natixis Assurances subsidiary, reinsuring 10% of CNP Assurances' life insurance and accumulation product inventory, distributed by the Caisses d'Epargne network until December 31, 2015, and during the interim period determined in the Protocol;
- New business (Tranche 1) reinsurance treaty entered into by ABP Vie and CNP Assurances in the presence of Natixis: quota share reinsurance by CNP Assurances of 40% of all ABP Vie's life insurance and accumulation products distributed by the Caisses d'Epargne network as from January 1, 2016;
- New business (Tranche 2) reinsurance treaty entered into by ABP Vie and CNP Assurances in the presence of BPCE and Natixis: quota share reinsurance by CNP Assurances of 90% of new business involving former CNP clients;
- Tranche 2 reinsurance matching agreement entered into by ABP Vie, CNP Assurances and BPCE in the presence of Natixis, the aim of which is to determine the procedures for handling events:
  - the provision by BPCE to CNP Assurances of the list of clients covered, in accordance with the frequencies and procedures provided for in said agreement, as from the recognition of a market shock (interest-rate shock or behavioral shock), and
  - the implementation of the tests required to ensure that the determination and information exchange mechanisms provided for in said agreement can operate properly;
- EuroCroissance matching agreement entered into by CNP Assurances, BPCE, and ABP Vie in the presence of Natixis, the aim of which is to determine the procedures for the management of events (procedures similar to those in the Tranche 2 reinsurance matching agreement).

These agreements are part of Natixis and Groupe BPCE's strategic plan and in particular the "Assurément #2016" project.

These agreements were approved by the May 19, 2015 General Shareholders' Meeting.

Corporate officers concerned on the day of the transaction: François Pérol, Chairman of the BPCE Management Board, Chairman of the Board of Directors of Natixis and a member of the Board of Directors of CNP Assurances; Laurent Mignon, Chief Executive Officer of Natixis and a member of the BPCE Management Board; Daniel Karyotis, a member of the BPCE Management Board and permanent BPCE representative at Natixis; Alain Condaminas, a member of the BPCE Supervisory Board and a member of the Board of Directors of Natixis; Catherine Halberstadt, a member of the BPCE Supervisory Board and a member of the Board of Directors of Natixis; Didier Patault, a member of the BPCE Supervisory Board and a member of the BPCE Supervisory Board and a member of the BPCE Supervisory Board of Directors of Natixis; Thierry Cahn, a member of the BPCE Supervisory Board and a member of the Board of Directors of Natixis; and Pierre Valentin, a member of the BPCE Supervisory Board and a member of the Board of Directors of Natixis.

These agreements had no financial impact in 2022.

#### 7. The "3a2" debt issuance program in the United States implemented by BPCE and amendment to the agreement relating to the guarantee granted to BPCE bondholders by the Natixis New York Branch Office on April 9, 2013

On February 17, 2013, the Board of Directors approved the guarantee given to BPCE by the Natixis NY Branch Office. This guarantee was granted in Natixis' corporate interest, in the event that BPCE re-lends all or part of the USD resources raised from Natixis. This agreement, signed on April 9, 2013, was approved by the May 21, 2013 General Shareholders' Meeting.

Moreover, on February 19, 2014, the Board of Directors authorized the amendment to this agreement, the purpose of which is to alter the sub-ceilings provided for in Article 4 of the agreement, namely: raising the total maximum nominal amount of the bonds that can be issued by BPCE under Program 3 (a)(2) each year from US\$4 billion to US\$6 billion, and raising the total maximum nominal amount of the proceeds from the bond issues under Program 3 (a)(2) that cannot be re-loaned to Natixis within 90 days of their settlement & delivery from US\$2 billion to US\$3 billion. Furthermore, BPCE may loan securities to Natixis for shorter maturities than those of the bonds, depending on Natixis' needs.

This amendment was approved at the Ordinary General Shareholders' Meeting of May 20, 2014.

Corporate officers concerned on the day of the transaction: Mr. Pérol, Chairman of the BPCE Management Board, Chairman of the Board of Directors of Natixis, Mr. Gentili, member of the BPCE Supervisory Board, Director of Natixis, Mr. Patault, member of the BPCE Supervisory Board, director of Natixis, Mr. Sueur, Vice-Chairman of the Steering and Supervisory Board of Caisse d'Epargne Île-de-France, Director of Natixis, Mr. Cahn, member of the BPCE Supervisory Board, Director of Natixis, Mr. Condaminas, Member of the BPCE Supervisory Board, Director of Natixis, Ms. Halberstadt, Member of the BPCE Supervisory Board, Director of Natixis, Mr. Valentin, Member of the BPCE Supervisory Board, Director of Natixis, Ms. Paix, Chairwoman of the Management Board of Caisse d'Epargne Rhône Alpes, Director of Natixis, BPCE represented by Mr. Karyotis, Chief Financial Officer and member of the BPCE Management Board, permanent representative of BPCE on the Board of Directors of Natixis.

The income recognized by the Natixis New York branch in respect of this agreement amounted to US\$321,726.63 for the fiscal year ended December 31, 2022.

#### 8. Agreement providing for the distribution of Natixis products and services to the regional banks acquired from HSBC by the Banque Populaire Group

On December 18, 2008, the Supervisory Board approved an agreement providing for the distribution of Natixis products and services to the regional banks acquired from HSBC by the Banque Populaire Group, pursuant to which Natixis was to be the exclusive supplier to these banks for the business lines concerned by the agreement as from 2009. The agreement also stipulated that the conditions established between Natixis and the Banque Populaire Group should apply to these banks.

This agreement was approved by the April 30, 2009 General Shareholders' Meeting.

Corporate officers concerned on the day of the transaction: Mr. Dupont, Chairman of the Management Board of Natixis, *Mr.* Tourret, Vice-Chairman of the Supervisory Board of Natixis, *Mr.* Queuille, member of the Supervisory Board of Natixis, *Mr.* Clochet, member of the Supervisory Board of Natixis, *Mr.* Gentili, member of the Supervisory Board of Natixis, *Mr.* de la Porte du Theil, member of the Supervisory Board of Natixis, *Mr.* Mettling, member of the Supervisory Board of Natixis, *Mr.* Bernard Jeannin, member of the Supervisory Board of Natixis.

These agreements had no financial impact in 2022.

#### 9. Agreements and commitments authorized by the Supervisory Board of IXIS CIB before the merger with Natixis

#### 9.1 "Click'n Trade" service and partnership agreement between IXIS CIB, CNCE and Banque Palatine

On June 6, 2007, the Supervisory Board approved a service agreement between IXIS CIB, CNCE and Banque Palatine pertaining to CNCE's transfer to Banque Palatine of the operating and technical management of the "Click'n Trade" website, with CNCE retaining ownership of the website, and remaining the forward and cash currency transactions counterparty for IXIS CIB. This agreement was entered into for an indefinite period.

This agreement had no financial impact in 2022.

## 9.2 Letters of joint and several commitment and guarantee terminated or expired

IXIS CIB (previously known as CDC Marchés and then as CDC IXIS Capital Markets) entered into a number of letters of joint and several commitments and guarantees between 1996 and 2004 with its various successive shareholders, namely the Caisse des Dépôts (CDC), CDC Finance-CDC IXIS (to which CNCE became the successor in interest following the merger dated December 31, 2004) and CNCE.

Similarly, IXIS CIB entered into letters of joint and several commitments and guarantees with its American subsidiaries, namely Natixis Municipal Products Inc. (formerly CDC Municipal Products Inc.), Natixis Derivatives Inc. (formerly CDC Derivatives Inc.), Natixis Financial Products Inc. (formerly CDC Financial Products Inc.), Natixis Funding Corp. (formerly CDC IXIS Funding Corp.) and Natixis Commercial Paper Corp. (formerly CDC IXIS Commercial Paper Corp.).

All of these letters of joint and several guarantee and commitment had expired or been terminated at the date of this report but continue to apply retrospectively to all the guaranteed transactions entered into prior to the date on which the underlying joint and several guarantees were terminated or expired, until these transactions have been fully unwound.

In the case of joint and several guarantees entered into with CDC Finance-CDC IXIS, the IXIS CIB creditors for transactions secured under these guarantees that were entered into before the expiry of the respective guarantees may, in accordance with the letter from the Chief Executive Officer of CDC dated October 12, 2004, enforce their rights directly against CDC until the maturity of the guaranteed transactions, as if this commitment had been taken out directly by CDC on behalf of the IXIS CIB creditors.

The conditions governing the payment and calculation of the fees payable by IXIS CIB in respect of the guarantees were defined in an agreement with CDC Finance - CDC IXIS and CNCE.

This agreement had no financial impact in 2022.

## 10. NSFR borrowing transactions between BPCE and Natixis

On June 23, 2021, the Board of Directors authorized the temporary implementation of open money market cross-transactions (with no maturity date) with an early redemption option with prior notice between BPCE and Natixis for an amount of approximately  $\notin$ 47 billion (equivalent to  $\notin$ 42.75 billion corresponding to Natixis' NSFR requirement) for a price of between 5 and 15 bps (with a review of the latter half-yearly depending on market conditions to date).

It should be noted that the transaction is justified with regard to the corporate interests of Natixis and Groupe BPCE in order to comply with the prudential requirements relating to the NSFR ratio and pending formal exemption authorization from the ECB and will be unwound if an NSFR exemption is granted by the regulator.

This agreement was approved by the May 24, 2022 General Shareholders' Meeting.

Corporate officers concerned on the day of the transaction: Laurent Mignon, Chairman of the Board of Directors, Catherine Halberstadt (permanent representative of BPCE on the Board of Natixis and member of the BPCE Senior Management Committee), and Nicolas Namias (Chief Executive Officer of Natixis and member of the BPCE Management Board).

In fiscal year 2022, Natixis recorded outstanding borrowings of  ${\leqslant}44,\!487,\!668,\!000$  as well as  ${\leqslant}17,\!323,\!609.75$  in accrued interest. Interest expenses amounted to  ${\leqslant}119,\!974,\!511.$ 

In fiscal year 2022, Natixis recorded outstanding loans of  $\notin$ 44,487,668,000 and accrued interest of  $\notin$ 2,605,036.94. Interest income amounted to  $\notin$ 61,042,799.68.

This agreement was downgraded following a decision of the Board of Directors on February 8, 2023.

#### 11. Compensation agreement between Natixis and Banque Palatine and amendment to the agreement

On February 10, 2016, the Board of Directors authorized the signing of a compensation agreement between Natixis and Banque Palatine designed to offset particular additional costs sustained by Banque Palatine in connection with the transfer of the investment services provided to its clients to Natixis EuroTitres and Caceis, and previously provided by a service provider outside Groupe BPCE. This agreement allows Natixis EuroTitres and Caceis to benefit from additional activity related to services rendered to Banque Palatine clients under the pricing conditions applicable to the services of Groupe BPCE entities.

On February 9, 2017, the Board of Directors authorized the signing of an amendment to the compensation agreement between Natixis and Banque Palatine originally signed on February 10, 2016, designed to offset particular additional costs sustained by Banque Palatine in connection with the transfer of the investment services provided to its clients to Natixis EuroTitres and Caceis, and previously provided by a service provider outside Groupe BPCE. This amendment changed the amount of Natixis' compensation in order to take into account an additional cost that was not anticipated by the parties when the agreement was signed. The Board of Directors of Natixis considered that the agreement allows Natixis (EuroTitres department) to benefit from additional activity related to services rendered to Banque Palatine clients under the pricing conditions applicable to the services of Groupe BPCE entities.

The final compensation was paid in July 2022 to Banque Palatine. As all payments were made in accordance with the contractual terms and conditions, this compensation protocol is no longer applicable.

The expenses recognized by Natixis in respect of this agreement amounted to  $\xi$ 345,000 for fiscal year 2022.

This agreement was downgraded following a decision of the Board of Directors on February 8, 2023.

## Related-party agreements approved in fiscal year 2022

We have also been informed of the following agreements entered into during the year, which have already been approved by the General Shareholders' Meeting of March 22, 2022, based on the special report of the Statutory Auditors of March 7, 2022.

#### 12. Contribution agreement between Kimo (Holding Assurances) and Natixis

On February 10, 2022, the Board of Directors authorized the conclusion of a contribution agreement between Kimo (Holding Assurances) and Natixis and approved all the terms and conditions, notably financial, provided for in said agreement.

As part of the repositioning of Natixis Assurances under Holding Assurances (Kimo), which is intended to be wholly-owned by BCPE, this agreement aims to enable Natixis to make a contribution in kind of 100% of the Natixis Assurances shares it holds for the benefit of Holding Assurances, the shares of Holding Assurances issued in consideration for this contribution being then intended to be distributed to Natixis shareholders, followed by the acquisition by BPCE of all the shares received from Holding Assurances by the beneficiaries of free shares in respect of the distribution as a result of the exercising of the sales agreements provided for in the liquidity contracts.

It should be noted that the transaction is justified in light of Natixis' interests, particularly in view of the fairness of the valuation of the Insurance business, it being specified that this transaction completes the movement initiated by the successful creation of the SEF division within Groupe BPCE, with the Insurance business now reporting directly to BPCE, allowing Natixis to refocus on global business lines by dedicating the necessary resources.

This agreement was approved by the March 22, 2022 General Shareholders' Meeting.

Corporate officers concerned on the day of the transaction: Laurent Mignon (Chairman of the Board of Directors of Natixis and Chairman of the BPCE Management Board), Catherine Halberstadt (permanent BPCE representative on the Board of Natixis and member of the BPCE Senior Management Committee), Sylvie Garcelon, Dominique Garnier, Philippe Hourdain, Catherine Leblanc, Didier Dousset, Dominique Duband, Laurent Roubin and Christophe Pinault.

As the contribution was made at the net carrying amount, the transfer transaction has no impact on the income statement as of December 31, 2022.

#### 13. Contribution agreement between Shiva (Holding Paiements) and Natixis

On February 10, 2022, the Board of Directors authorized the conclusion of a contribution agreement between Shiva (Holding Paiements) and Natixis and approved all the terms and conditions, notably financial, provided for in said agreement.

As part of the repositioning of the Payments Subsidiaries under Holding Paiements (Shiva), which is intended to be wholly owned by BCPE, this agreement aims to enable Natixis to make a contribution in kind of 100% of the shares of the Payments Subsidiaries that it holds for the benefit of Holding Paiements, the shares of Holding Payments issued as remuneration for this contribution being then intended to be distributed to Natixis shareholders, followed by the acquisition by BPCE of all the shares received from the company Holding Paiements by the beneficiaries of free shares in respect of the distribution as a result of the exercising of the sales agreements provided for in the liquidity contracts.

It should be noted that the transaction is justified in light of Natixis' interests, particularly in view of the fairness of the valuation of the Payments business, it being specified that this transaction completes the movement initiated by the successful creation of the SEF division within Groupe BPCE, with the Payments business unit now reporting directly to BPCE, allowing Natixis to refocus on global business lines by dedicating the necessary resources.

This agreement was approved by the March 22, 2022 General Shareholders' Meeting.

Corporate officers concerned on the day of the transaction: Laurent Mignon (Chairman of the Board of Directors of Natixis and Chairman of the BPCE Management Board), Catherine Halberstadt (permanent BPCE representative on the Board of Natixis and member of the BPCE Senior Management Committee), Sylvie Garcelon, Dominique Garnier, Philippe Hourdain, Catherine Leblanc, Didier Dousset, Dominique Duband, Laurent Roubin and Christophe Pinault.

As the contribution was made at the net carrying amount, the transfer transaction has no impact on the income statement as of December 31, 2022.

#### 14. Memorandum of understanding relating to the transfer of operating resources and employees between BPCE, BPCE Achats, BPCE Services, Albiant-IT, Natixis, Natixis Immo Exploitation and Natixis Payment Solutions

On February 10, 2022, the Board of Directors authorized the conclusion of a memorandum of understanding relating to the transfer of operating resources and employees between BPCE, BPCE Achats, BPCE Services, Albiant-IT, Natixis, Natixis Immo Exploitation and Natixis Payment Solutions and approved all the terms and conditions, including financial terms, of said agreement.

As part of the simplification of the Group's organization and the attachment of the Insurance and Payments business lines to BPCE, this memorandum of understanding aimed to organize the transfers of certain employees as well as the transfer and provision of assets and liabilities, from Natixis and its subsidiaries to BPCE and its subsidiaries, and from BPCE to BPCE Services.

It is specified that the proposed transfers of employees and operating resources and the conclusion of the memorandum of understanding were in the interest of Natixis insofar as these transfers were necessary for the disposal transactions by Natixis of the Insurance and Payments business lines for the benefit of BPCE, and consequently to the refocusing of Natixis on global business lines by dedicating the appropriate resources to them.

This memorandum of understanding was approved by the General Shareholders' Meeting of March 22, 2022.

Corporate officers concerned on the day of the transaction: Laurent Mignon (Chairman of the Board of Directors of Natixis and Chairman of the BPCE Management Board), Catherine Halberstadt (permanent BPCE representative on the Board of Natixis and member of the BPCE Senior Management Committee), Sylvie Garcelon, Dominique Garnier, Philippe Hourdain, Catherine Leblanc, Didier Dousset, Dominique Duband, Laurent Roubin and Christophe Pinault.

Net income from the disposal by Natixis under this agreement generated income of  $\notin 20,872,795.31$  in fiscal year 2022.

Neuilly-sur-Seine and Paris-La Défense, March 23, 2023

The Statutory Auditors

PricewaterhouseCoopers Audit Emmanuel Benoist Audit Mazars Emmanuel Dooseman Olivier Gatard

# 8.5 Combined General Shareholders' Meeting of 2023

# 8.5.1 Terms and conditions of attendance by shareholders at General Shareholders' Meetings

General Shareholders' Meetings are convened by the Board of Directors or, failing this, under the conditions of Article L.225-103 of the French Commercial Code. Notices of meeting are prepared in accordance with the conditions laid out in the applicable regulations (Article 20 of the bylaws). Meetings take place either at the registered office or at another location specified in the notice.

### 8.5.2 Combined General Shareholders' Meeting of May 23, 2023 -Agenda

Ordinary resolutions:

- Reports by the Board of Directors
- Reports by the Statutory Auditors
- Review and approval of the parent company financial statements for the fiscal year ended December 31, 2022
- Review and approval of the consolidated financial statements for the fiscal year ended December 31, 2022
- Appropriation of earnings for the fiscal year ended December 31, 2022 and setting of the dividend
- Approval of an agreement signed on December 13, 2022 between the Company and BPCE, pursuant to Article L. 225-42 paragraph 3 of the French Commercial Code
- Approval of the Statutory Auditors' report on related-party agreements pursuant to Articles L. 225-38 et seq. of the French Commercial Code
- Total compensation paid in 2022 to the persons covered by Article L.511-71 of the French Monetary and Financial Code
- Setting of the total annual compensation package allocated to the members of the Board of Directors
- Ratification of the transfer of the registered office
- Ratification of the appointment by co-opting of Nicolas Namias as a Director, to replace Laurent Mignon
- Ratification of the appointment by co-opting of Valérie Savani as a Director, to replace Didier Dousset
- Renewal of the term of office of Nicolas Namias
- Renewal of the term of office of BPCE
- Renewal of the term of office of Catherine Pariset
- Renewal of the term of office of Valérie Savani
- Renewal of the term of office of non-voting member Henri Proglio

Extraordinary resolutions:

- Delegation of authority to be given to the Board of Directors to decide to increase the share capital by issuing shares with cancelation of preferential subscription rights
- Cancelation of the preferential subscription rights in favor of BPCE in respect of the capital increase referred to in the previous resolution
- Delegation of authority to be given to the Board of Directors to decide on a share capital increase, through the issue of shares or securities giving access to the share capital; reserved for members of savings plans, with cancelation of preferential subscription rights in favor of the latter
- Cancelation of preferential subscription rights in favor of a category of persons in respect of the capital increase referred to in the previous resolution

Ordinary resolutions:

Powers for formalities.

# 8.6 Person responsible for the universal registration document and the annual financial report

Stéphanie Paix, Chief Executive Officer of Natixis.

# 8.7 Statement of responsibility for the universal registration document

I hereby certify that the information contained in this universal registration document is, to the best of my knowledge, true and accurate and contains no omission liable to impair its significance.

To the best of my knowledge, the financial statements were prepared in accordance with applicable accounting standards and provide a true image of the Company's assets, its financial position and its net income, and all businesses entering the scope of consolidation, and the management report presents a true picture of changes in the business, of the income and of the financial position of the Company and all the businesses included in the scope of consolidation as well as a description of all the main risks and uncertainties with which they are confronted.

Paris, March 23, 2023

Stéphanie Paix Chief Executive Officer

## 8.8 Documents available to the public

This document is available on the website https://natixis.groupebpce.com/about-us/financial-information/ and on that of the French Financial Markets Authority https://www.amf-france.org/. All regulated information as defined by the AMF (in Title II of Book II of the AMF General Regulation) is accessible on the Company's website: https://natixis.groupebpce.com

The bylaws of Natixis S.A. are reproduced in full in this document.

# 8.9 Cross-reference table of the universal registration document

#### Sections of Annex I of European Regulation No. 2017/1129

The following cross-reference table contains the sections provided for in Annex 1 (as referenced in Annex 2) of the Commission Delegated Regulation (EU) No. 2019/980 of March 14, 2019, supplementing Regulation (EU) No. 2017/1129 of the European Parliament and European Council and repealing Commission Regulation (EC) No. 809/2004, and concerns the pages of this universal registration document containing information about each of said sections.

		Page number of the 2022 universal registration document
SECTION 1	PERSONS RESPONSIBLE, THIRD PARTY INFORMATION, EXPERT REPORTS AND COMPETENT AUTHORITY APPROVAL	
Item 1.1	Person responsible	510
Item 1.2	Declaration of the person responsible	510
Item 1.3	Statement or report attributed to a person as an expert	
Item 1.4	Information sourced from a third party	
Item 1.5	Competent authority approval	
SECTION 2	STATUTORY AUDITORS	367
SECTION 3	RISK FACTORS	93 to 107
SECTION 4	INFORMATION ABOUT THE ISSUER	490
SECTION 5	BUSINESS OVERVIEW	
Item 5.1	Principal activities	4 to 7; 24 to 27; 512
Item 5.2	Principal markets	4 to 7; 339 to 343; 512
Item 5.3	Important events in the development of the issuer's business	228 to 231; 240; 242
Item 5.4	Strategy and objectives	10-11; 18-19; 431 to 480
Item 5.5	Potential dependence on patents or licenses, industrial, commercial or financial contracts or new manufacturing processes	155
Item 5.6	Basis for any statements made by the issuer regarding its competitive position	24 to 27; 227 to 237
Item 5.7	Investments	239; 512
SECTION 6	ORGANIZATIONAL STRUCTURE	
Item 6.1	Brief description of the Group and the issuer's position within the Group	4-5; 22-23
Item 6.2	List of significant subsidiaries	368 to 379
SECTION 7	OPERATING AND FINANCIAL REVIEW	
Item 7.1	Financial position	125 to 136; 140 to 147; 232 to 238; 512
Item 7.2	Net operating income	8; 232-233; 247
SECTION 8	CAPITAL RESOURCES	
Item 8.1	Information concerning the capital resources (both short term and long term)	156 to 175 . 252-253
Item 8.2	Sources and amounts of and description of the issuer's cash flows	254
Item 8.3	Information on the borrowing requirements and financing structure of the issuer	140 to 144
Item 8.4	Information regarding any restrictions on the use of capital resources that have materially affected, or could materially affect, directly or indirectly, the issuer's operations	
Item 8.5	Information regarding the anticipated financing sources needed to fulfil commitments referred to in item 5.7.2 of Annex 1	
SECTION 9	REGULATORY ENVIRONMENT	156; 159 to 165; 170 to 175
SECTION 10	TREND INFORMATION	240; 242; 258-259
SECTION 11	PROFIT FORECASTS OR ESTIMATES	
SECTION 12	ADMINISTRATIVE, MANAGEMENT AND SUPERVISORY BODIES AND SENIOR MANAGEMENT	
Item 12.1	Administrative and management bodies	30 to 82



## Page number of the 2022 universal registration

inversurregistrutt	on
docume	nt

		document
Item 12.2	Administrative, management, and supervisory bodies and Senior Management conflicts of interest	81
SECTION 13	COMPENSATION AND BENEFITS	
Item 13.1	Amount of compensation paid and benefits in kind granted	83 to 92
Item 13.2	The total amounts set aside or accrued by the issuer or its subsidiaries to provide for pension, retirement or similar benefits	347 to 354
SECTION 14	Board AND MANAGEMENT PRACTICES	
Item 14.1	Date of expiration of the current term of office	31
Item 14.2	Service contracts with members of the administrative, management or supervisory bodies	67-68
Item 14.3	Information about the issuer's Audit Committee and Compensation Committee	71-72; 76-77
Item 14.4	Statement of compliance with a corporate governance regime	32
Item 14.5	Potential material impacts on corporate governance	33 to 56
SECTION 15	EMPLOYEES	
Item 15.1	Number of employees and breakdown of persons employed	469-470
Item 15.2	Shareholdings and stock options	92; 496 to 498
Item 15.3	Arrangements for involving the employees in the capital of the issuer	401-402
SECTION 16	MAJOR SHAREHOLDERS	
Item 16.1	Shareholders owning more than 5% of the share capital or voting rights	496 to 498
Item 16.2	Existence of different voting rights	496 to 498
Item 16.3	Control of the issuer	499
Item 16.4	Arrangements, known to the issuer, the operation of which may at a subsequent date result in a change in control of the issuer	499
SECTION 17	RELATED-PARTY TRANSACTIONS	363 to 366; 512
SECTION 18	FINANCIAL INFORMATION CONCERNING THE ISSUER'S ASSETS AND LIABILITIES, FINANCIAL POSITION AND PROFIT AND LOSS	
Item 18.1	Historical financial information	247 to 379; 392 to 423
Item 18.2	Interim and other financial information	
Item 18.3	Auditing of historical annual financial information	380 to 386; 424 to 429
Item 18.4	Pro forma financial information	232 to 237; 387 to 388
Item 18.5	Dividend policy	241; 501; 509; 512
Item 18.6	Legal and arbitration proceedings	152 to 155
Item 18.7	Significant change in the issuer's financial position	240; 242
SECTION 19	ADDITIONAL INFORMATION	
Item 19.1	Share capital	414; 497; 512
Item 19.2	Memorandum and bylaws	491 to 495
SECTION 20	MATERIAL CONTRACTS	155
SECTION 21	DOCUMENTS AVAILABLE	510

Pursuant to Article 19 of Regulation (EU) No. 2017/1129, the pages of the documents referred to below are included for reference purposes:

• the parent company and consolidated financial statements for the fiscal year ended December 31, 2021, presented respectively on pages 417 to 452 and 261 to 407 and the relevant Statutory Auditors' reports, pages 453 to 457 and 408 to 416 respectively of the universal registration document filed with the AMF on March 11, 2022 under registration number D.22-0088.

The information is available at the following link:

https://natixis.groupebpce.com/about-us/financial-information/

• the parent company and consolidated financial statements for the fiscal year ended December 31, 2020, presented respectively on pages 413 to 449 and 249 to 403 and the relevant Statutory Auditors' reports, pages 450 to 454 and 404 to 412 respectively of the universal registration document filed with the AMF on March 9, 2021 under registration number D.21-0105.

The information is available at the following link:

https://natixis.groupebpce.com/about-us/financial-information/

• the parent company and consolidated financial statements for the fiscal year ended December 31, 2019, presented respectively on pages 392 to 425 and 233 to 383 and the relevant Statutory Auditors' reports, pages 426 to 430 and 384 to 391 respectively of the universal registration document filed with the AMF on March 6, 2020 under registration number D.20-0108.

The information is available at the following link:

https://natixis.groupebpce.com/about-us/financial-information/

The universal registration document is available for consultation on the French Financial Markets Authority website (www.amf-france.org) Natixis website and on the (https://natixis.groupebpce.com).

# Cross reference table for the annual financial report and the management report

	Page number of the 2022 universal registration document
Information provided in respect of Article L.451-1-2 of the French Monetary and Financial Code	385; 428
Annual financial report	
Consolidated financial statements	247 to 379
Statutory Auditors' report on the consolidated financial statements	380 to 386
Parent company financial statements	392 to 423
Statutory Auditors' report on the parent company's financial statements	424 to 429
Management report	
1. Activity report (Article L.22-10-34, Article R.225-102 and L.233-6 of the French Commercial Code)	
1.1 Situation and activity over the past year	228 to 238
1.2 Results	8; 232-233; 247
1.3 Table of financial results over the last five years	423
1.3 Key financial and non-financial performance indicators	8 to 11; 16 to 19
1.4 Analysis of results and financial position	125 to 136; 140 to 147; 232 to 238
1.5 Significant events after the end of the reporting period	259
1.6 Outlook	242
1.7 Research and development	
1.8 Principal risks and uncertainties	95 to 155
1.9 Indication of financial risks relating to the effects of climate change	454 to 459
2. Information on share buybacks (Article L.225-211 para.2 of the French Commercial Code)	
3. Labor, environmental and societal information (Article L.22-10-36 of the French Commercial Code)	431 to 480
4. Information on office locations and activities (Article 511-45 of the French Monetary and Financial Code)	368 to 379
5. Key characteristics of the internal control and risk management procedures relating to the preparation and processing of accounting and financial information	107 to 109
Report on corporate governance (annex to the management report)	
Information on governance	30 to 82
Information on compensation	83 to 92
Structure of the Company's capital	414; 497
Information required under Article L.22-10-11 of the French Commercial Code relating to factors likely to have an impact in the event of a tender offer	
Table summarizing the authorizations granted in respect of capital increases, in application of Articles L.225-129-1 and L.225-129-2 of the French Commercial Code and the use made of said powers in Fiscal year 2019	499
Pursuant to Articles 212-13 and 221-1 of the AMF's General Regulations, the universal registration document also contains the following information in respect of regulated disclosures	
Statutory Auditors' special report on related-party agreements and commitments	502 to 508
Statutory Auditors' fees	367
Statement of the person responsible for this document	510

#### Cross-reference table for the registry office

Pursuant to Article L.232-23 of the French Commercial Code, it is specified that the universal registration document contains the elements described on the following pages of this document:

	2022 universal registration document
Financial statements	
Annual financial statements	392 to 423
Statutory Auditors' report on the annual financial statements	424 to 429
Consolidated financial statements	247 o 379
Statutory Auditors' report on the consolidated financial statements	380 to 386
Management report (see the cross-reference table of the management report)	513
Proposed appropriation of net income submitted to the General Shareholders' Meeting and appropriation resolution voted on (report of the Board of Directors to the General Shareholders' Meeting on the resolutions and draft resolutions)	509



LEGAL AND GENERAL INFORMATION Cross-reference table of the universal registration document







ABCP	Asset-backed commercial paper, i.e. a marketable debt instrument backed by cash flows from a pool of underlying assets.
ABE	European Banking Authority <i>(see EBA).</i>
ABS	Asset-backed security, i.e. an instrument representing a pool of financial assets (excluding mortgage loans), its performance linked to that of the underlying asset or pool of assets.
ACPR	French Prudential Supervisory Authority. French banking and insurance supervisory body for the banking and insurance sector.
ADAM	Association for the Defense of Minority shareholders (Association de Défense des Actionnaires Minoritaires).
ADIE	Association for the right to economic initiative (Association pour le droit à l'initiative économique).
Afep-Medef	French Association of Private Sector Companies – French Business Confederation (Association Française des Entreprises Privées – Mouvement des Entreprises de France).
AFS	Available-for-sale.
AGIRC	General Association for Managers' Pension Institutions (Association Générale des Institutions de Retraite des Cadres).
ALM	Asset and liability management – Management of the financial risks borne by an institution's balance sheet (interest rate, currency, liquidity) and its refinancing policy in order to protect the bank's asset value and/or its future profitability.
АМ	Asset Management.
AMF	French Financial Markets Authority.
AML	Anti-money laundering.
AML-CTF	Anti-money laundering and counter-terrorism financing.
API	API (Application Programming Interface) is an interface that connects software, services and applications to different environments so they can connect their data.
AQR	Asset quality review involves the supervisory assessment of risks, the actual review of the quality of assets and stress tests.
ARRCO	Association for the Employee Complementary Pension Plan (Association pour le Régime de Retraite Complémentaire des Salariés).
AT1	Additional Tier 1 capital.
AUM	Assets under management.
Back office	An administrative department at a financial intermediary that performs support and post-trading functions.
Back testing	A method of comparing observed actual losses with expected losses of a model.
Bail-in	A mechanism designed to limit the use of public funds by a failing institution still in operation or in the process of liquidation. The bail-in mechanism grants power to the supervisory authorities to require certain creditors of a credit institution on the brink of failure to convert their debt into shares of the institution and/or to take a loss on their holdings. Under the European accord of June 26, 2015, in the event of capital inadequacy (due to losses), creditors holding subordinated debt, then senior creditors, then unsecured deposits by large corporates, then those of SMEs and finally those of individuals exceeding €100,000 will be bailed-in. However, secured deposits, covered bonds, employee compensation, liabilities related to the institution's vital activities and interbank liabilities with a maturity of less than 7 days should not be affected.
BALO	Bulletin des Annonces Légales Obligatoires.
Basel 1 (the Basel Accords)	A supervisory framework established in 1988 by the Basel Committee aiming to maintain the solvency and stability of the international banking system by establishing uniform minimum capital requirements for banks on the international level. It established a minimum capital adequacy ratio of 8% in relation to all the risks borne by a bank.
Basel 2 (the Basel Accords)	A supervisory framework aimed at better anticipating and limiting the risks borne by credit institutions. It focuses on banks' credit risk, market risk and operational risk. The terms drafted by the Basel Committee were adopted in Europe through a European Directive and have been applicable in France since January 1, 2008.
Basel 3 (the Basel Accords)	A new development in banking prudential standards, which incorporated the lessons of the financial crisis of 2007-2008. They complement the Basel 2 accords by reinforcing the quality and quantity of minimum capital that institutions must hold. Basel 3 also establishes minimum requirements for liquidity risk management (quantitative ratios), defines measures aimed at limiting procyclicality in the financial system (capital buffers that vary according to the economic cycle) and reinforces requirements for financial institutions deemed to be systemically important.
BCBS	Basel Committee on Banking Supervision. Institution bringing together the governors of the central banks of the G20 countries in charge of strengthening the soundness of the global financial system as well as the effectiveness of prudential supervision and cooperation between banking regulators.
ВСР	Business Continuity Plan.
BFBP	Banque Fédérale des Banques Populaires.
Bond	A portion of a loan issued in the form of an exchangeable security. For a given issue, a bond grants the same debt claims on the issuer for the same nominal value, the issuer being a company, a public sector entity or a government.

Book	Portfolio.
Bookrunner	Main runner or lead manager in the issue of new equity, debt or securities instruments.
Borrowing base lending	A means of asset financing whereby the lender is routinely informed of the value of the borrower's assets pledged as collateral.
3ps	Basis points.
Broker	Broker.
Brokerage	Brokerage.
BRRD	Banking Recovery and Resolution Directive.
A	Revenue/Board of Directors.
CAGR	Compound annual growth rate. Mean annual growth rate over a specified period.
Capital adequacy ratios	Ratio of overall capital (Tier 1 and Tier 2) to weighted risks.
Capital CET 1	Core capital including the financial institution's consolidated shareholders' equity minus regulatory deductions.
Capital CET 2	Supplementary capital mainly consisting of subordinated securities minus regulatory deductions.
CCAN	Natixis shareholders' Consultative Committee (Comité consultatif des actionnaires de Natixis).
CCF	Credit Conversion Factor.
CDO	Collateralized Debt Obligations, i.e. debt securities backed by a pool of assets which can be either bank loans (mortgages) or corporate bonds. Interest and principal payments may be subject to subordination (i.e. through the creation of tranches).
CDPC	Credit Derivatives Products Company, i.e. a business specializing in the sale of coverage against credit default through credit derivatives.
CDS	Credit default swap, i.e. insurance against credit risk in the form of a bilateral financial contract whereby the protection buyer periodically pays a premium to the protection seller, who in turn promises to compensate for any losses on a reference asset (a bond issued by a government, financial institution or company) upon the occurrence of a credit even (bankruptcy, default, deferred payment or restructuring).
CECEI	The former French Credit Institutions and Investment Firms Committee (Comité des Établissements de Crédit et des Entreprises d'Investissement), which has since been incorporated into the French Prudential Supervisory Authority (Autorité de Contrôle Prudentiel et de Résolution).
CEO	Chief Executive Officer.
CESU	Chèque Emploi Service Universel (universal service employment voucher).
ET 1	Common Equity Tier 1.
FCC	Control Functions Coordination Committee.
CFH	Cash flow hedge.
CFO	Chief Financial Officer.
CGM	Combined General Shareholders' Meeting.
CGU	Cash-generating units.
СНЅСТ	Committee for Hygiene, Safety and Working Conditions (Comité d'Hygiène, de Sécurité et des Conditions de Travail).
CIB	Corporate & Investment Banking.
CIB	Corporate & Investment Banking.
	Cooperative investment certificates.
CLOs	Collateralized Loan Obligations, i.e. a credit derivative product backed by a homogeneous pool of corporate loans.
CMBS	Commercial Mortgage-Backed Securities.
CMS	Constant maturity swap. A swap that allows the buyer to exchange a short-term interest rate for a longer-term interest rate.
CNCE	Caisse Nationale des Caisses d'Epargne.
CNIL	Commission Nationale de l'Informatique et des Libertés (an independent administrative authority protecting privacy an personal data).
Code of Conduct	The Natixis Code of Conduct (Ethics Charter) reflects Natixis' DNA. It gathers all of our rules of conduct and good practices in different areas: respect for client interests, professional ethics and accountability in relationships with colleagues, shareholders, etc. and, more broadly, with society, and protection of the reputation of Natixis and Groupe BPCE. The Code of Conduct applies to all Natixis employees, entities and affiliates over the world, across all business lines. It also applies to our suppliers and all our business partners in their dealings with Natixis.



Collateral	A transferable asset or guarantee pledged to secure reimbursement on a loan in the event that the borrower fails to meet their payment obligations.
Combined ratio	Measure of an insurance company's profitability expressed in terms of the ratio of total costs (incurred losses + expenses) divided by total revenue.
Comex	Executive Committee.
Commodities	Raw materials.
Common Equity Tier 1 ratio	Ratio of Common Equity Tier 1 (CET1) capital to risk-weighted assets. The CET1 ratio is a solvency indicator used in the Basel 3 prudential accords.
Company-controlled stock	A company's ownership share of its own equity, held via its direct or indirect control of one or more other companies. Company-controlled stock does not bestow voting rights and is not included in the calculation of earnings per share.
Core business	Core business.
Corporate	Finance company.
Cost of risk in basis points	The cost of risk in basis points is calculated by dividing the net expense of commercial risk by the outstanding loans at the beginning of the period.
Cost/Income ratio	A ratio indicating the share of net banking income (NBI) used to cover operating expenses (the Company's operating costs). It is calculated by dividing operating costs by the net banking income.
Coverage	Coverage in terms of client support.
Covered bond	A bond for which the reimbursement and payment of interest is backed by returns on a high-quality asset portfolio, often a portfolio of mortgage loans, which serves as collateral. The issuer often manages the payment of cash flows to investors (obligations foncières in France, Pfandbriefe in Germany). This product is mainly issued by financial institutions.
СР	Commercial paper. In the United States, commercial paper is a negotiable debt instrument issued by corporations on the money market.
CPI	Consumer Price Index.
СРМ	Credit Portfolio Management.
CRD	Capital Requirements Directive (EU Directive).
CRD III	An EU Directive under which the proposals of the Basel Committee were transposed in July 2010 and enacted as of December 31, 2011. In July 2009, the Basel Committee published a new set of proposals known as Basel 2.5 on the topic of market risk. The aim was to better account for default and credit migration risk on assets in the trading book (both tranched and untranched assets) and to reduce the procyclicality of value at risk.
CRD IV	A European Directive that enacts the proposals of the Basel 3 framework into French law.
Credit and counterparty risk	The risk of loss from the inability of clients, issuers or other counterparties to honor their financial commitments. Credit risk includes counterparty risk related to market transactions and securitization.
Credit default swap (CDS)	A bilateral financial contract whereby the protection buyer periodically pays a premium to the protection seller, who in turn promises to compensate for any losses on a reference asset (a bond issued by a government, financial institution or company) upon the occurrence of a credit event (bankruptcy, default, deferred payment or restructuring). This is an insurance mechanism to protect against credit risk.
Credit derivative	A financial product whose underlying asset is a credit obligation or debt security (bond). The purpose of the credit derivative is to transfer credit risk without transferring the asset itself for hedging purposes. One of the most common forms of credit derivatives is the credit default swap (CDS).
CRM	Comprehensive Risk Measure.
CRR	Capital Requirement Regulation (EU Regulation).
CVA	Credit valuation adjustment, i.e. the expected loss related to counterparty's default risk. The CVA aims to account for the fact that the full market value of the transactions cannot be recovered. The method for determining the CVA is primarily based on the use of market inputs in connection with the practices of market professionals.
CVaR	Credit Value at Risk.
Data center	Data center.
Deal of the year	Operation of the year.
Deleveraging	A reduction in banks' use of leverage, achievable by various means but primarily by a reduction in the size of the balance sheet (by selling assets or slowing down new lending) and/or an increase in equity (through recapitalization or retaining earnings). This financial adjustment process often has negative implications for the real economy, particularly due to the narrowing of the credit channel.
Derivative	A financial security or financial contract whose value changes based on the value of an underlying asset, which may be either financial (equities, bonds, currencies, etc.) or non-financial (commodities, agricultural products, etc.) in nature. This change may coincide with a multiplier effect (leverage effect). Derivatives can take the form of either securities (warrants, certificates, structured EMTNs, etc.) or contracts (forwards, options, swaps, etc.). Exchange-traded derivatives contracts are called futures.

District Court	The lower tier of the US federal judicial system.
Dodd-Frank Act	The Dodd-Frank Wall Street Reform and Consumer Protection Act, more commonly known as the Dodd-Frank Act, is the US law on financial regulation adopted in July 2010 in response to the financial crisis. Broad in scope, the text addresses a wide range of subjects: establishment of a financial stability council, treatment of systemic institutions, regulation of the most risky financial activities, regulation of derivatives markets, strengthening of the supervision of agency practices, etc. American regulators (Securities and Exchange Commission, Commodity Futures Trading Commission, etc.) are currently working on precise technical rules on these various topics.
DOJ	US Department of Justice.
DSN	Deeply subordinated notes, i.e. perpetual bonds with no contractual redemption commitment that pay interest in perpetuity. In the event of liquidation, they are repaid after other creditors (subordinated loans). These securities pay annual interest contingent on the payment of a dividend or the achievement of a specific result.
DTA	Deferred Tax Assets, arising from temporary or timing differences between accounting expenses and tax liabilities.
Dual tranches	Two tranches.
DVA	Debit Valuation Adjustment (DVA) is symmetrical to the CVA and represents the expected loss from the counterparty's perspective on liability valuations of derivative financial instruments. It reflects the impact of the entity's own credit quality on the valuation of these instruments.
EAD	Exposure at default, i.e. the value of exposure to the risk of the debtor defaulting within one year.
Earnings per share	The Company's net income (excluding returns on hybrid securities recognized as equity instruments) divided by the weighted average number of shares outstanding.
EBA	European Banking Authority (EBA). The European Banking Authority was established by EU Regulation on November 24, 2010. It took effect on January 1, 2011 in London, superseding the Committee of European Banking Supervisors (CEBS) This new body has an expanded mandate. It is in charge of harmonizing prudential standards, ensuring coordination among the various national supervisory authorities and performing the role of mediator. The goal is to establish a Europe-wide supervision mechanism without compromising the ability of the national authorities to conduct the day-to-day supervision of credit institutions.
ECAI	External Credit Assessment Institution, i.e. a credit rating agency that is registered or certified in accordance with EU Regulation, or a central bank that issues credit ratings.
ECB	European Central Bank.
EDTF	Enhanced Disclosure Task Force.
EEA	European Economic Area.
EGM	Extraordinary General Shareholders' Meeting.
EIB	European Investment Bank.
EL	Expected loss, i.e. the value of the loss likely to be incurred given the quality of the structure of the transaction and any measures taken to mitigate risk, such as collateral. It is calculated by multiplying exposure at risk (EAD) by Probability of Default (PD) and by Loss Given Default (LGD).
ELBE	Expected Loss Best Estimate (ELBE), i.e. the institution's best estimate of the expected loss for the defaulted exposure. This estimate takes into account current economic circumstances, exposure status and an estimate of the increase of the loss rate caused by possible additional unexpected losses during the recovery period.
EMEA	Europe, Middle East and Africa.
Encumbered assets	Encumbered assets are those that are capitalized as a guarantee, security or credit enhancement for any transaction.
EPP	Employment preservation plan.
Equity	An equity security issued by a corporation, representing a certificate of ownership and conferring on its possessor (the "shareholder") proportional rights in the distribution of any profits or net assets as well as a voting right at the General Shareholders' Meeting.
Equity (tranche)	In a securitization arrangement, the equity tranche refers to the tranche that bears the first losses incurred from defaults within the underlying portfolio.
ESG	Environment, Social and Governance.
ESR	Environmental and social (or societal) responsibility.
ETF	Exchange-traded fund, i.e. a type of investment fund that tracks a stock market index or asset.
EU	European Union.
EUR	Euro.
Euribor	Euro Interbank Offered Rate, the benchmark interest rate on the euro zone's money market.
European Securities and Markets Authority (ESMA)	An independent European supervisory authority located in Paris. On January 1, 2011, it replaced the Committee of European Securities Regulators (CESR). It forms part of the European System of Financial Supervision. Its expanded mandate includes the supervision of rating agencies in Europe and the development of technical standards for EU Regulations on the functioning of the financial markets (EMIR, MiFID, the "Prospectus" Directive).

9



Expected loss	See EL.
Exposure at default (EAD)	A financial institution's exposure in the event of a counterparty's default. EAD covers on- and off-balance sheet exposures. Off-balance sheet exposures are converted into balance sheet equivalents with the help of internal or regulatory conversion factors (drawdown assumption).
Fair value	The price that would be received to sell an asset or paid to transfer a liability in a standard arm's length transaction between market participants at the measurement date. Fair value is therefore based on the exit price.
Fair Value adjustment on own senior debt	An "issuer credit risk" component calculated using a discounted cash-flow model, contract by contract, including parameters such as swaps curve, and revaluation spread (based on the BPCE reoffer curve).
FBF	French Banking Federation. Professional body that brings together all banking companies in France.
FCPR	Private Equity Investment Fund (Fonds Commun de Placement à Risque).
ED	Federal Reserve System, i.e. the US central bank.
Finansol	The Finansol label was created in 1997 to distinguish solidarity savings products from other savings products for the general public.
FINREP	Financial reporting.
F-IRB	Foundation Internal Ratings-Based.
Fixed-term employment contract	Fixed-term employment contract.
FSB	Financial Stability Board, whose mandate is to identify vulnerabilities in the global financial system and to implement principles for regulation and supervision in the interest of financial stability. Its members are central bank governors, finance ministers and supervisors from the G20 countries. Its primary objective is to coordinate international efforts by national financial authorities and international standard setters in the regulation and supervision of banks. Conceived at the G20 summit in London in April 2009, the FSB is the successor to the Financial Stability Forum, which was founded in 1999 under a G7 initiative.
FTE	Full-time equivalent.
Fully-Loaded	Indicates full compliance with Basel 3 solvency requirements (mandatory from 2019).
FX	Foreign exchange.
GAAP	Generally accepted accounting principles.
GAPC	Workout Portfolio Management (Gestion active des portefeuilles cantonnés).
GBP	Pound sterling (British pound).
GDP	Gross Domestic Product.
GEC	Global Energy & Commodities.
GM	General Shareholders' Meeting.
Green bonds	A green bond is an "environmental" bond issued by an approved entity (business, local authority or international organization) to finance an eco-friendly and/or sustainability-driven project or activity. These instruments are often used in connection with the financing of sustainable agriculture, the protection of ecosystems, renewable energy and organic farming.
Greenfin	Created by the Ministry of Ecological Transition and Solidarity, the Green fin label guarantees the "green quality" of investment funds and is aimed at financial players who act in the service of the common good through transparent and sustainable practices. The label has the distinction of excluding funds that invest in companies operating in the nuclear and fossil fuels sector.
GRI	Global Reporting Initiative: An organization consisting of stakeholders and partners (businesses, audit firms, human rights, environmental protection, and labor organizations, and government representatives) which has created a joint framework for the development of sustainability reporting.
Gross exposure	Exposure before the impact of provisions, adjustments and risk reduction techniques.
G-SIBs	Global systemically important banks.
G-SIIs	Global systemically important institutions.
GWWR	General Wrong Way Risk.
Haircut	The percentage by which a security's market value is reduced to reflect its value in a stressed environment (counterparty risk or market stress). The size of the haircut reflects the perceived risk.
Hedge fund	Alternative management funds Speculative investment funds that seek to generate absolute return through a high degree of management flexibility.
Holding company	The Company that heads a corporate group.
HQE	High Environmental Quality (Haute qualité environnementale).

HQLA	High-quality liquid assets.
HRR	Head of Human Resources.
HY	High Yield.
IARD	Property and casualty insurance (Incendie, Accidents et Risques Divers).
IAS	International Accounting Standards.
IASB	International Accounting Standards Board.
IBOR	Interbank Offered Rate.
ICAAP	Internal Capital Adequacy Assessment Process, a practice required under Pillar II of the Basel Accords to ensure that firms have sufficient capital to cover all their risks.
ICMA	International Capital Market Association: Global trade organization, with de facto regulatory authority, of investment banks and securities firms participating in the international bond market.
IDA	Deferred tax assets.
IDFC	Infrastructure Development Finance Company.
IFACI	French Institute of Internal Auditing and Control (Institut Français de l'Audit et du Contrôle Internes).
IFRIC 21	International Financial Reporting Interpretations Committee (IFRIC) – IFRIC 21, adopted by the European Union in June 2014, is an interpretation of IAS 37 "Provisions, Contingent Liabilities and Contingent Assets."
IFRS	International Financial Reporting Standards.
IIRC	The International Integrated Reporting Council (IIRC) is a global coalition of businesses, investors, regulators, standard setters, accounting professionals and NGOs. All these players are convinced that corporate reporting must evolve towards communication on value creation. Developed to meet this need, the International Reference Framework structures a common set of guiding principles, key concepts and components of the Integrated Report.
IMF	International Monetary Fund.
Impact investing	Impact investing is an investment strategy that seeks to generate synergies between social, environmental and societal impact on the one hand, and a neutral or positive financial return on the other.
Incremental Risk Charge (IRC)	Incremental Risk Charge, intended to cover issuers' credit migration and default risks for a period of one year for fixed income and loan instruments in the trading book (bonds and CDS). The IRC is a 99.9% value-at-risk measure; i.e. the greatest risk after the elimination of the 0.1% worst-case scenarios.
Insurance risk	Encompasses asset and liability risks (interest rate, valuation, counterparty and forex risk) as well as risks related to the pricing of mortality risk premiums and the risks associated with life and property & casualty insurance, including pandemics, accidents and natural disasters (such as earthquakes, hurricanes, industrial accidents, acts of terrorism and military conflict).
Investment grade	A long-term rating of a counterparty or underlying issue awarded by a rating agency, ranging from AAA/Aaa to BBB/Baa3. A rating of BB+/Ba1 or below is considered non-investment grade.
IRB	Internal Ratings-Based, refers to the Internal Ratings-Based Approach, the measurement of credit risk on the basis of credit ratings as defined by EU Regulations.
IRBA	Internal Ratings-Based Approach.
IRM	Incremental Risk Measure.
IRRBB	Interest rate risk in the banking book. IRRBB designates the current or future risk to which the bank's capital and profits are exposed due to adverse interest rate fluctuations influencing positions in the banking book.
IS	Information system.
ISDA	International Swaps and Derivatives Association.
ISF	Wealth Tax (Impôt Sur la Fortune).
ISP	Investment service provider.
IWMA	Independent Wealth Management advisor.
JV	Joint Venture.
КРІ	Key performance indicator. The KPI is a quantified element that must be determined before the launch of an action, in order to assess the impact and determine the ROI (return on investment).
L&R	Loans and receivables.
LBO	Leveraged buyout.
LCR	Liquidity coverage ratio.

9

Leverage effect	The leverage effect accounts for the rate of return on shareholders' equity based on the after-tax rate of return on invested capital (return on capital employed) and the cost of debt. By definition, it is equal to the difference between the rate of return on shareholders' equity and the return on capital employed.
Leverage/leveraged financing	Financing through debt.
LGD	Loss Given Default, a Basel 2 credit risk indicator corresponding to the loss given default. It is expressed as a percentage (loss rate).
Libor	London Interbank Offered Rate.
Liquidity	In a banking context, liquidity refers to a bank's ability to cover its short-term commitments. Liquidity also refers to the degree to which an asset can be quickly bought or sold on a market without a substantial reduction in value.
Liquidity coverage ratio (LCR)	A measure introduced to improve the short-term resilience of banks' liquidity risk profiles. The LCR requires banks to maintain a reserve of risk-free assets that can be converted easily into cash on the market in order to cover its cash outflows minus cash inflows over a 30-day stress period without the support of central banks.
Loss alert	A mechanism that warns of loss.
Loss Given Default	See LGD.
Loss ratio	Total losses paid to settle claims divided by premiums paid.
.R	Leverage ratio.
TRO	Long Term Refinancing Operation. Long-term loans granted to banks by the ECB.
Market risk	The risk of a loss in value on financial instruments resulting from changes in market parameters, from the volatility of these parameters or from the correlations between these parameters. These parameters are exchange rates, interest rates and the prices of securities (equities, bonds), commodities, derivatives or any other assets, such as real estate assets.
Market stress test	Used in conjunction with internal VaR and SVaR models to assess market risk by calculating potential losses on portfolios in extreme market conditions.
Mark-to-market	A valuation method whereby a financial instrument is appraised at fair value based on its market price.
Mark-to-model	A valuation method whereby, in the absence of a market price, a financial instrument is appraised at fair value based or a financial model using observable and unobservable data.
MDA	Maximum Distributable Amount, a new provision for banks placing restrictions on their dividends, AT1 coupon and bonus payments (under a rule that tightens restrictions as banks deviate from their requirements), if the capital buffers are not met. As these buffers are on top of Pillars I and II, they apply immediately if the bank fails to comply with the combined requirements.
Mezzanine	A form of financing that is a hybrid of equities and debt. In ranking terms, mezzanine debt is subordinated to "senior debt" but still takes priority over equities.
Mid cap	Refers to mid-size market capitalization.
Middle office	A department at a financial intermediary that generally performs risk control functions.
MiFID	Markets in Financial Instruments Directive (EU Directive).
MLA	Mandated lead arranger. When placing a syndicated loan, the Company receives requests from various institutions to set up (or refinance) a syndicated loan. On the basis of these proposals, the Company chooses one (or more) bank(s) that will structure the operation.
Monoline	An insurance company that takes part in a credit enhancement operation, backing a debt security issue (e.g. in securitization transactions) with the aim of improving the issue's rating.
MREL	Minimum requirement for own funds and eligible liabilities – Ratio defined in the European Bank Recovery and Resolution Directive indicating the minimum requirement for own funds and eligible liabilities that have to be available t absorb losses in the event of resolution.
MRH	Multi-Risk Homeowners' insurance.
MTN	Negotiable medium-term notes.
МТР	Medium-term plan.
Mutual fund	Collective investment fund.
Natixis business line ROE	ROE for business lines is calculated based on normative capital to which are added goodwill and intangible assets for the business line. Capital is allocated to Natixis business lines on the basis of 10% of their Basel 3 average risk-weighter assets. Business lines receive interest on the normative capital allocated to them. By convention, the interest rate on normative capital is maintained at 3%.

Natixis leverage ratio	This ratio is calculated based on the rules set forth in the Delegated Act, without phase-in except for DTAs on tax-loss carryforwards and with the assumption of a roll-out for non-eligible subordinated notes under Basel 3 by eligible notes. Repo transactions with central counterparties are offset in accordance with IAS 32 rules without maturity or currency criteria. Leverage ratio disclosed including the effect of intra-group cancelation – pending ECB authorization.
Natixis ROE	The result used for ROE calculations is net income (Group share), less DSN interest expenses on preferred shares after tax. Equity capital is the average equity attributable to equity holders of the parent as defined by IFRS, after payout of dividends, excluding average hybrid debt, and excluding unrealized or deferred gains and losses recognized in equity (OCI).
Natixis ROTE	Natixis ROTE is calculated by taking as the numerator net income (Group share) excluding DSN interest expenses on preferred shares after tax. Equity capital is average shareholders' equity Group share as defined by IFRS, after payout of dividends, excluding average hybrid debt, average intangible assets and average goodwill.
NAV	Net asset value.
NBI	Net banking income.
NEF	A financial cooperative that offers savings and loan solutions targeting projects with a social, environmental and/or cultural purpose.
Net book value	Calculated by taking equity attributable to equity holders of the parent, restated for hybrids and capital gains on reclassification of hybrids as equity instruments. Tangible net book value is corrected for goodwill on associates, restated goodwill and restated intangible assets.
Net stable financing ratio (NSFR)	This ratio is intended to strengthen the longer-term resilience of banks through additional incentives meant to encourage banks to finance their operations using more structurally stable resources. This long-term structural liquidity ratio, applicable to a one-year period, was formulated to provide a viable structure for asset and liability maturities.
Netting agreement	A contract whereby two parties to a financial contract (forward financial instrument), securities loan or repurchase agreement agree to settle their reciprocal claims under these contracts through a single consolidated net payment, particularly in the event of default or contract termination. A master netting agreement extends this mechanism to different categories of transactions subject to different framework agreements through one all-encompassing contract.
New Deal	A strategic plan implemented by Natixis for the 2009-2012 period.
New Dimension	A strategic plan implemented by Natixis for the 2018-2020 period.
New Frontier	A strategic plan implemented by Natixis for the 2014-2017 period.
NGAM	Natixis Global Asset Management.
NPE	Natixis Private Equity.
NRE	French law on New Economic Regulations (Loi sur les Nouvelles Réglementations Économiques).
NSFR	Net Stable Funding Ratio.
OCI	Other Comprehensive Income, contains the income and expense items (including reclassification adjustments) not included in net income/loss as required or authorized by the IFRS.
OECD	Organization for Economic Cooperation and Development.
OFAC	US Office of Foreign Assets Control.
OFR	Own Funds Requirement: the amount of capital that is required to be held, i.e. 8% of risk-weighted assets (RWA).
OGM	Ordinary General Shareholders' Meeting.
Operational risks (including accounting and environmental risks)	The risk of losses or sanctions arising from the failure of internal systems or procedures, human error or external events.
ORSA	Own Risk and Solvency Assessment: As part of European efforts to reform the prudential regulation of the insurance industry, ORSA is an internal process undertaken by the institution to assess risk and solvency. It must show its ability to identify measure and manage factors that could have an impact on its solvency or financial situation.
отс	Over-the-counter.
P&L	Profit & Loss, or income statement.
P3CI	A loan covering CCIs (cooperative investment certificates).
PD	Probability of default, i.e. the likelihood that a counterparty of the bank will default within a one-year period.
PEP	Politically exposed person.
PEPP	The Pandemic Emergency Purchase Program (PEPP) is an unconventional monetary policy program launched by the European Central Bank in March 2020 to combat the economic crisis linked to the COVID-19 pandemic. It is part of the



Permanent employment contract	Permanent employment contract.
PERP	Retirement Savings Plan (Plan d'Épargne Retraite Populaire).
Personal guarantee	Represented by a surety, independent guarantee or letter of intent. In the context of a surety, the guarantor promises to repay the creditor a debtor's obligation in the event the debtor is unable to do so itself. An independent guarantee is a commitment through which the guarantor promises to pay an amount, upon first request or pursuant to agreed terms, in consideration of an obligation taken out by a third party. A letter of intent is an agreement to act or refrain from acting that is intended to support a debtor in meeting its commitment.
PFE	Own Funds Requirement: the amount of capital that is required to be held, i.e. 8% of risk-weighted assets (RWA).
Phase-in	Refers to compliance with current solvency requirements, in accordance with the transitional period for the implementation of Basel 3.
Physical risk	Refers to the financial impact of climate change, involving more frequent extreme weather conditions and gradual climate changes. Physical risk is thus categorized as "acute" if it occurs as a result of extreme events, such as floods and storms, and as "chronic" if it results from gradual changes, such as rising temperatures, rising seas, and water stress. Physical risks can have financial repercussions for organizations, such as direct damage, supply shocks (on their own assets or indirect impacts on their supply chain) or demand shocks (impacting downstream destination markets). Organizations' financial performance can also be affected by changes in water availability, supply and quality, food safety, and extreme temperature changes affecting the organizations' premises, operations, supply chain, transportation needs and employee safety.
Pillar I	Pillar I sets minimum requirements for capital. It aims to ensure that banking institutions hold sufficient capital to provide a minimum level of coverage for their credit risk, market risk and operational risk. The bank can use standardized or advanced methods to calculate its capital requirement.
Pillar II	Pillar II governs a prudential supervision process that complements and strengthens Pillar I. It includes: (i) the analysis by the bank of all its risks, including those already covered by Pillar I; (ii) the bank's estimate of its capital requirements to cover its risks; and (iii) the comparison by the banking supervisor of its own analysis of the bank's risk profile with that carried out by the latter, with a view to adapting, if necessary, its prudential action by capital exceeding the minimum requirements or any other appropriate technique.
Pillar III	Pillar III is concerned with establishing market discipline through a series of reporting requirements. These requirements – both qualitative and quantitative – are intended to improve financial transparency in the assessment of risk exposure, risk assessment procedures and capital adequacy.
Pricing	Pricing.
Probability of default	See PD.
Process	Process.
Rating	An appraisal by a credit rating agency (Moody's, Fitch Ratings, Standard & Poor's) of the creditworthiness of an issuer (company, government or other public entity) or a transaction (bond issue, securitization, covered bond). The rating has a direct impact on the cost of raising capital.
Rating agency	An organization that specializes in assessing the creditworthiness of issuers of debt securities, i.e. their ability to honor their commitments (repayment of capital and interest within the contractual period).
RBC	Risk-based capital.
Real collateral	Guarantees that may consist of assets in the form of tangible or intangible assets, movable or immovable, such as raw materials, precious metals, sums of money, financial instruments or insurance contracts.
Resecuritization	The securitization of an exposure that is already securitized where the risk associated with an underlying pool of exposures is tranched and at least one of the underlying exposures is a securitization position.
Risk appetite	The degree of risk, by type and by business line, that the institution is prepared to take on in the pursuit of its strategic objectives. Risk appetite can be expressed through either quantitative or qualitative criteria.
Risk Appetite Framework (RAF)	Document describing the interface between the organization's key processes and the implementation of the governance that puts the RAS into action.
Risk Appetite Statement (RAS)	Document setting out, in qualitative and quantitative terms, the risks that the bank is prepared to take.
Risk Assessment	Risk Assessment.
Risk weight (RW)	The percentage value by which a given exposure is multiplied, used in the calculation of the corresponding risk-weighted assets.
Risk-weighted assets	See RWA.
Risk-weighted assets (RWA)	Exposure value multiplied by its risk weight
RMBS	Residential Mortgage-Backed Security, i.e. a debt security backed by a pool of assets consisting of residential mortgage loans.

ROE (Return on Equity)	Net income (excluding returns on hybrid securities recognized as equity instruments) divided by shareholders' equity (restated for hybrid securities), used to measure the profit generated on capital.
RSSI	Head of Information Systems Security.
RTT	Compensatory time off in lieu of overtime pay (Réduction du Temps de Travail).
RW	Risk weight.
RWA	Risk Weighted Assets, or risk-weighted EAD.
3&P	Standard & Poor's.
SA (Standard Approach)	Approach used to measure credit risk as defined by EU Regulations.
Sales	Sales.
SCPI	Real estate investment trust (Société Civile de Placement Immobilier).
SEC	US Securities and Exchange Commission.
Securitization	A transaction whereby credit risk on loan receivables is transferred to investors by an entity through the issue of negotiable securities. This may involve the transfer of receivables (physical securitization) or the transfer of risks only (credit derivatives). Some securitization transactions are subordinated through the creation of tranches.
SEF	Structured Export Finance.
SEPA	Single Euro Payments Area.
SFDR	Sustainable Finance Disclosure Regulation: The EU SFDR imposes transparency rules on financial market participants and financial advisors in the EU regarding the integration of sustainability risks and the consideration of negative sustainability impacts in their investment and advisory processes.
SFEF	Société de Financement de l'Économie Française (SPV set up by the French government to refinance French banks during the financial crisis).
SFS	Specialized Financial Services.
SIFA	Société d'Investissement France Active: The investment company through which France Active receives solidarity-based savings and invests them in the Social and Solidarity-Based Economy and socially innovative companies.
Small cap	Small market capitalization.
SMC	Senior Management Committee.
SME	Small and medium-sized enterprises.
SMEs	Small and medium-sized enterprises.
SMI	Small and medium-sized industries.
Solvency	Measures the ability of a business or an individual to repay its debt over the medium to long term. For a bank, solvency reflects its ability to cope with the losses that its risk profile is likely to trigger. Solvency analysis is not the same as liquidity analysis. The liquidity of a business is its ability to honor its payments in the normal course of its business, to find new financing sources and to achieve a balance at all times between its incomings and outgoings. For an insurance company, solvency is covered by the Solvency II Directive (see Solvency II).
Solvency II	European Directive on insurance and reinsurance undertakings intended to ensure that they comply at all times with their commitments towards policyholders in view of the specific risks incurred by such businesses. It aims to achieve ar economic and prospective assessment of solvency based on three pillars – quantitative requirements (Pillar I), qualitative requirements (Pillar II) and information for the public and the supervisor (Pillar III). Adopted in 2014, it was enacted into national law in 2015 and came into force on January 1, 2016.
Spread	The difference between the actuarial rate of return on a bond and the actuarial rate of return on a risk-free loan with the same duration.
SREP	Methodology for assessing and measuring the risks for each bank. SREP gives the prudential authorities a set of harmonized tools to analyze a bank's risk profile from four different angles: business model, governance and risk management, risk to capital, and risk to liquidity and financing. The supervisor sends the bank the SREP decisions at the end of the process and sets key objectives. The bank must then "correct" them within a specific time-frame.
SRF	Single Resolution Fund.
SRI	The SRI (Socially Responsible Investment) label is a tool for choosing responsible and sustainable investments. Created and supported by the Ministry of Finance, the aim of the label is to make socially responsible investment products more visible to savers in France and Europe.
SRM	Single Resolution Mechanism.
SRM	Single Resolution Mechanism (SRM): An EU-level system to ensure an orderly resolution of non-viable banks with a minimal impact on taxpayers and the real economy. The SRM is one of the pillars of the European Banking Union and consists of an EU-level resolution authority (Single Resolution Board – SRB) and a common resolution fund financed by the banking sector (Single Resolution Fund – SRF).

9



SSM	Single Supervisory Mechanism.
Stress test	A bank stress test simulates the behavior of a bank (or group of banks) under extreme but realistic economic scenarios (i.e. worsened prospects for growth, unemployment and inflation, cumulated) to assess whether the bank's (or banks') capital reserves are sufficient to absorb such a shock.
Stressed value at risk (stressed VaR)	Like the VaR approach, stressed VaR is calculated based on a fixed econometric model over a continuous 12-month period under a representative crisis scenario relevant to the bank's portfolio, using a "historical simulation" with "one-day" shocks and a confidence interval of 99%. However, unlike VaR, which uses 260 daily fluctuation scenarios on sliding one-year period, stressed VaR uses a one-year historical window corresponding to a period of significant financial tension.
Structural interest rate and exchange rate risk	The risk of losses or impairment on assets arising from changes in interest rates or exchange rates. Structural interest/exchange rate risks are associated with commercial activities and proprietary transactions.
Structured issue/structured product	A financial instrument combining a bond product and an instrument, such as an option, providing exposure to any asse type (equities, forex, fixed-income, commodities). Such instruments may be backed by a (total or partial) guarantee on the investment. In a different context, the term "structured product" or "structured issue" can also refer to securities resulting from securitization transactions, for which a ranking of bearers is established.
Subordinated notes	Debt securities that are ranked below senior debt in terms of repayment priority.
Sustainability-Linked Bond Principles	The Sustainability-Linked Bond Principles provide guidelines for use by market participants and are intended to stimulate the provision of information necessary to enhance the capital allocation of Sustainability-Linked Bonds. They apply to all types of issuers and all types of financial market instruments.
SVaR	Stressed Value at Risk.
SVT	Government bond primary dealer (Spécialiste en Valeurs du Trésor).
Swap	An agreement between two counterparties to exchange different assets, or revenues from different assets, until a given date.
SWWR	Specific Wrong Way Risk.
Systemically important financial institution (SIFI)	Systemically Important Financial Institution (SIFI): The Financial Stability Board (FSB) coordinates the comprehensive measures intended to reduce the moral hazard and risks posed by global systemically important financial institutions (G-SIFIs) to the global financial system. These institutions meet the criteria established by the Basel Committee as outlined in "Global systemically important banks: Assessment methodology and the additional loss absorbency requirement" and are identified in a list published in November 2011. The FSB updates this list in November of each year. To date there are 29 such institutions.
Tier	Tier 1 (T1) refers to the portion of a financial institution's prudential capital that is considered to be the most solid. It includes its share capital and retained earnings allocated to reserves. The ratio of Tier 1 capital to risk-weighted assets is a solvency indicator used in the Basel 1, Basel 2 and Basel 3 prudential accords.
TLAC	Total Loss Absorbing Capacity – ratio to measure the capacity to absorb financial losses
TLTRO III	Targeted Longer-Term Refinancing Operations. In order to maintain favorable credit conditions in the euro zone and maintain an accommodating monetary policy, the Eurosystem announced on March 7, 2019 the launch of a third series of targeted long-term refinancing operations.
тмо	Average bond market rate (Taux Moyen Obligataire).
Fotal Capital Ratio	Ratio of overall capital (Tier 1 and Tier 2) to risk-weighted assets.
Frading	Trading.
Transformation risk	The risk associated with assets that are financed by liabilities with different maturities. Because banks' traditional activity is to make longer-term use of liabilities with short maturities, they naturally tend to incur transformation risk, which in turn is a source of liquidity and interest rate risks. Positive term transformation occurs when assets have a longer maturity than liabilities. Negative term transformation occurs when assets are financed by liabilities with longer maturities.
Transition risk	Refers to the financial loss suffered by an institution that may result, directly or indirectly, from the process of adjustment to a more environmentally sustainable low-carbon economy. The transition to a low-carbon economy may result in significant political, legal, technological and market changes to address climate change mitigation and adaptation requirements. Depending on the nature, speed and direction of these changes, these transition risks may present varying levels of financial and reputational risk to organizations.
Treasury stock	The equity share held by the Company, especially through the share buyback program. Treasury stock does not bestow voting rights and is not included in the calculation of earnings per share, except for securities held in association with a liquidity contract.
TRS	Total return swap, i.e. a transaction whereby two parties exchange the income generated and any change in value on two different assets over a given time period.

TUP	Total transfer of assets and liabilities (Transmission Universelle de Patrimoine)
UK	United Kingdom.
US	United States of America.
USD	US dollar.
Value at Risk (VaR)	A measure of market risk on a bank's trading book expressed as a monetary value. It allows the entity performing the calculation to appraise the maximum losses liable to be incurred on its trading book. A statistical variable, VaR is always assigned a confidence interval (generally 95% or 99%) and a specific time frame (in practice, one day or 10 days, as the trading positions involved are meant to be unwound within a few days).
Volatility	A measurement of the magnitude of an asset's price fluctuation and thus a measurement of its risk. Volatility corresponds to the standard deviation of the asset's immediate returns over a given period.
VSE	Very small enterprises.
WWF	World Wildlife Fund is an international non-governmental organization (INGO) founded in 1961, dedicated to environmental protection and sustainable development. It is one of the world's largest environmental INGOs with more than six million supporters worldwide, working in over 100 countries, and supporting approximately 1,300 environmental projects.
WWR	Wrong-way risk









PREMIUM PARTNER

Registered office: 7 promenade Germaine Sablon 75013 Paris Tel.: +33 1 58 32 30 00 **natixis.groupebpce.com** 

A joint company with a board of directors with share capital of  ${<}5.894.485.553,\!60$  542 044 524 RCS PARIS





GROUPE BPCE